[MS-OXORULE]: E-Mail Rules Protocol Specification

Intellectual Property Rights Notice for Open Specifications Documentation

- **Technical Documentation.** Microsoft publishes Open Specifications documentation for protocols, file formats, languages, standards as well as overviews of the interaction among each of these technologies.
- Copyrights. This documentation is covered by Microsoft copyrights. Regardless of any other terms that are contained in the terms of use for the Microsoft website that hosts this documentation, you may make copies of it in order to develop implementations of the technologies described in the Open Specifications and may distribute portions of it in your implementations using these technologies or your documentation as necessary to properly document the implementation. You may also distribute in your implementation, with or without modification, any schema, IDL's, or code samples that are included in the documentation. This permission also applies to any documents that are referenced in the Open Specifications.
- No Trade Secrets. Microsoft does not claim any trade secret rights in this documentation.
- Patents. Microsoft has patents that may cover your implementations of the technologies described in the Open Specifications. Neither this notice nor Microsoft's delivery of the documentation grants any licenses under those or any other Microsoft patents. However, a given Open Specification may be covered by Microsoft's Open Specification Promise (available here: http://www.microsoft.com/interop/osp) or the Community Promise (available here: http://www.microsoft.com/interop/cp/default.mspx). If you would prefer a written license, or if the technologies described in the Open Specifications are not covered by the Open Specifications Promise or Community Promise, as applicable, patent licenses are available by contacting iplq@microsoft.com.
- **Trademarks.** The names of companies and products contained in this documentation may be covered by trademarks or similar intellectual property rights. This notice does not grant any licenses under those rights.
- **Fictitious Names.** The example companies, organizations, products, domain names, e-mail addresses, logos, people, places, and events depicted in this documentation are fictitious. No association with any real company, organization, product, domain name, email address, logo, person, place, or event is intended or should be inferred.

Reservation of Rights. All other rights are reserved, and this notice does not grant any rights other than specifically described above, whether by implication, estoppel, or otherwise.

Tools. The Open Specifications do not require the use of Microsoft programming tools or programming environments in order for you to develop an implementation. If you have access to Microsoft programming tools and environments you are free to take advantage of them. Certain Open Specifications are intended for use in conjunction with publicly available standard specifications and network programming art, and assumes that the reader either is familiar with the aforementioned material or has immediate access to it.

Release: Sunday, July 31, 2011

Revision Summary

Date	Revision History	Revision Class	Comments
04/04/2008	0.1		Initial Availability.
04/25/2008	0.2		Revised and updated property names and other technical content.
06/27/2008	1.0		Initial Release.
08/06/2008	1.01		Updated references to reflect date of initial release.
09/03/2008	1.02		Revised and edited technical content.
12/03/2008	1.03		Minor editorial fixes.
04/10/2009	2.0		Updated technical content and applicable product releases.
07/15/2009	3.0	Major	Revised and edited for technical content.
11/04/2009	4.0.0	Major	Updated and revised the technical content.
02/10/2010	5.0.0	Major	Updated and revised the technical content.
05/05/2010	5.0.1	Editorial	Revised and edited the technical content.
08/04/2010	6.0	Major	Significantly changed the technical content.
11/03/2010	6.1	Minor	Clarified the meaning of the technical content.
03/18/2011	7.0	Major	Significantly changed the technical content.
08/05/2011	7.0	No change	No changes to the meaning, language, or formatting of the technical content.

Table of Contents

1	Introduction	
	1.1 Glossary	
	1.2 References	
	1.2.1 Normative References	
	1.2.2 Informative References	
	1.3 Overview	
	1.3.1 Creating, Modifying, and Deleting Rules	
	1.3.2 Retrieving Rules from the Server	
	1.3.3 Executing Client-Side Rules	
	1.4 Relationship to Other Protocols	
	1.5 Prerequisites/Preconditions	
	1.6 Applicability Statement	
	1.7 Versioning and Capability Negotiation	
	1.8 Vendor-Extensible Fields	
	1.9 Standards Assignments	. 11
_	••	
2	Messages	
	2.1 Transport	
	2.2 Message Syntax	
	2.2.1 RopModifyRules Format	
	2.2.1.1 Request Buffer	
	2.2.1.1.1 InputHandleIndex	
	2.2.1.1.2 ModifyRulesFlag	
	2.2.1.1.3 RulesCount	
	2.2.1.1.4 RulesData Array	
	2.2.1.2 Response Buffer	
	2.2.1.2.1 InputHandleIndex	
	2.2.1.2.2 ReturnValue	
	2.2.1.3 RuleData Structure	
	2.2.1.3.1 RuleDataFlags	
	2.2.1.3.2 PropertyValue Structure	
	2.2.1.3.2.1 PidTagRuleId	
	2.2.1.3.2.2 PidTagRuleSequence	
	2.2.1.3.2.3 PidTagRuleState	
	2.2.1.3.2.4 PidTagRuleName	
	2.2.1.3.2.5 PidTagRuleProvider	
	2.2.1.3.2.6 PidTagRuleLevel	
	2.2.1.3.2.7 PidTagRuleUserFlags	
	2.2.1.3.2.8 PidTagRuleProviderData	
	2.2.1.3.2.9 PidTagRuleCondition	
	2.2.1.3.2.10 PidTagRuleActions	
	2.2.1.4 Rules-Related Folder Properties	
	2.2.1.4.1 PidTagHasRules	. 16
	2.2.1.5 Rules-Related Message Properties	
	2.2.1.5.1 PidTagHasDeferredActionMessages	
	2.2.1.5.2 PidTagReplyTemplateId	
	2.2.2 RopGetRulesTable Format	
	2.2.2.1 Request Buffer	
	2.2.2.1.1 InputHandleIndex	
	2.2.2.1.2 TableFlags	. 17

2.2.2.2 Response Buffer	18
2.2.2.2.1 OutputHandleIndex	
2.2.2.2.2 ReturnValue	
2.2.3 RopUpdateDeferredActionMessages Format	
2.2.3.1 Request Buffer	
2.2.3.1.1 InputHandleIndex	
2.2.3.1.2 ServerEntryIdSize	
2.2.3.1.3 ServerEntryId	
2.2.3.1.4 ClientEntryIdSize	
2.2.3.1.5 ClientEntryId	
2.2.3.1.3 ClientEntryla	
2.2.3.2.1 InputHandleIndex	
2.2.3.2.1 Input landerndex	
2.2.4 Extended Rules Message Syntax	
2.2.4.1 Properties of an Extended Rule	
2.2.4.1.1 PidTagRuleMessageName	
2.2.4.1.2 PidTagMessageClass	
2.2.4.1.3 PidTagRuleMessageSequence	
2.2.4.1.4 PidTagRuleMessageState	
2.2.4.1.5 PidTagRuleMessageUserFlags	
2.2.4.1.6 PidTagRuleMessageLevel	
2.2.4.1.7 PidTagRuleMessageProvider	
2.2.4.1.8 PidTagRuleMessageProviderData	
2.2.4.1.9 PidTagExtendedRuleMessageActions	
2.2.4.1.10 PidTagExtendedRuleMessageCondition	
2.2.4.2 Extended Rule Actions Format	
2.2.4.3 Extended Rule Condition Format	
2.2.4.4 Named Property Information Format	
2.2.5 Rule Action Format	
2.2.5.1 Action Block Buffer Format	
2.2.5.1.1 Action Types	
2.2.5.1.2 Action Flavors	
2.2.5.1.3 Action Data Buffer Format	
2.2.5.1.3.1 OP_MOVE and OP_COPY Action Data Buffer Format	
2.2.5.1.3.2 OP_REPLY and OP_OOF_REPLY Action Data Buffer Format	
2.2.5.1.3.3 OP_DEFER_ACTION Action Data Buffer Format	
2.2.5.1.3.4 OP_FORWARD and OP_DELEGATE Action Data Buffer Format	
2.2.5.1.3.4.1 RecipientBlock Data Buffer Packet Structure	
2.2.5.1.3.5 OP_BOUNCE Action Data Buffer Format	28
2.2.5.1.3.6 OP_TAG Action Data Buffer Format	
2.2.5.1.3.7 OP_DELETE or OP_MARK_AS_READ Data Buffer Format	29
2.2.6 DAM Syntax	29
2.2.6.1 PidTagMessageClass	29
2.2.6.2 PidTagDamBackPatched	29
2.2.6.3 PidTagDamOriginalEntryId	29
2.2.6.4 PidTagRuleProvider	
2.2.6.5 PidTagRuleFolderEntryId	
2.2.6.6 PidTagClientActions	
2.2.6.7 PidTagRuleIds	
2.2.6.8 PidTagDeferredActionMessageOriginalEntryId	
2.2.7 DEM Syntax	
2.2.7.1 PidTagMessageClass	
2.2.7.2 PidTagRuleError	

Release: Sunday, July 31, 2011

2.2.7.3 PidTagRuleActionType	
2.2.7.4 PidTagRuleActionNumber	
2.2.7.5 PidTagRuleProvider	
2.2.7.6 PidTagDamOriginalEntryId	
2.2.7.7 PidTagRuleFolderEntryId	
2.2.7.8 PidTagRuleId	32
3 Protocol Details	33
3.1 Client Details	
3.1.1 Abstract Data Model	
3.1.1.1 Rules Table	
3.1.1.2 Deferred Actions Contents Table	
3.1.2 Timers	
3.1.3 Initialization	
3.1.4 Higher-Layer Triggered Events	
3.1.4.1 Processing DAMs and DEMs	
3.1.4.1.1 Processing a DAM	
3.1.4.1.2 Processing a DEM	
3.1.4.2 Retrieving Existing Rules	34
3.1.4.3 Adding, Modifying, or Deleting Rules	
3.1.4.3.1 Adding, Modifying or Deleting Standard Rules	35
3.1.4.3.2 Adding, Modifying or Deleting Extended Rules	35
3.1.4.3.3 Public Folder Rules Considerations	
3.1.4.3.4 Client-Specific Rule Metadata Storage	
3.1.4.3.5 Creating a Reply Template	
3.1.4.4 Downloading a Message to a Different Store	36
3.1.5 Message Processing Events and Sequencing Rules	37
3.1.6 Timer Events	
3.1.7 Other Local Events	
3.2 Server Details	
3.2.1 Abstract Data Model	
3.2.1.1 Rules Table	
3.2.1.2 Out of Office State	
3.2.2 Timers	
3.2.3 Initialization	
3.2.4 Higher-Layer Triggered Events	
3.2.4.1 Message Delivery to a Folder	
3.2.4.1.1 Out of Office Rules Processing	
3.2.4.1.1.1 Interaction Between ST_ONLY_WHEN_OOF and ST_EXIT_LEVEL Flags.	
3.2.4.1.2 Generating a DAM	
3.2.4.1.3 Handling Errors During Rule Processing (Creating a DEM)	41
3.2.4.2 Entering and Exiting the Out of Office State	41
3.2.4.3 Server-Side Rules Change	
3.2.5 Message Processing Events and Sequencing Rules	
3.2.5.1 Processing RopModifyRules	
3.2.5.2 Processing RopGetRulesTable	
3.2.5.3 Processing RopUpdateDeferredActionMessages	42
3.2.6 Timer Events	
3.2.7 Other Local Events	42
4 Protocol Examples	12
4.1 Adding a New Rule	
T.1 Adding a New Nate	+3

	4.1.1	Client Request Buffer	43
	4.1.2	Client Request Buffer	46
	4.2 Dis	splaying Rules to the User	46
	4.2.1	Client Request for a Rules Table	46
	4.2.2	Server Responds to Client Requests	48
	4.3 De	leting a Rule	49
	4.3.1	Client Request Buffer	50
		Server Responds to Client Request	
		ty	
	5.1 Se	curity Considerations for Implementers	52
	5.1 Se	curity Considerations for Implementers	52
	5.1 Se 5.2 Inc	curity Considerations for Implementersdex of Security Parameters	52 52
	5.1 Se 5.2 Inc	curity Considerations for Implementers	52 52
6	5.1 Se 5.2 Ind Apper	curity Considerations for Implementersdex of Security Parametersdex A: Product Behavior	52 52 53
6	5.1 Se 5.2 Ind Apper Change	curity Considerations for Implementersdex of Security Parametersdex of Security Parametersdeix A: Product Behaviordeix A: Trackingdeix A: Product Behaviordeix A: Pr	52 52 53
6	5.1 Se 5.2 Ind Apper Change	curity Considerations for Implementersdex of Security Parametersdex A: Product Behavior	52 52 53

1 Introduction

The E-Mail Rules Protocol provides the mechanism for manipulating incoming e-mail messages on a server.

Sections 1.8, 2, and 3 of this specification are normative and contain RFC 2119 language. Sections 1.5 and 1.9 are also normative but cannot contain RFC 2119 language. All other sections and examples in this specification are informative.

1.1 Glossary

The following terms are defined in [MS-GLOS]:

flags GUID handle little-endian Unicode

The following terms are defined in <a>[MS-OXGLOS]:

action address book binary large object (BLOB) client-side rule condition contents table **Deferred Action Folder (DAF) Deferred Action Message (DAM) Deferred Error Message (DEM)** delegate **EntryID** extended rule **FAI** contents table folder associated information (FAI) Folder object hard delete **Inbox folder** Logon object mailbox Message object messaging object named property Out of Office (OOF) **Out of Office rule** property ID property tag public folder recipient remote operation (ROP) restriction **ROP** request **ROP** request buffer **ROP** response **ROP** response buffer

rule
rules table
server-side rule
Short Message Service (SMS)
special folder
store
Table object

The following terms are specific to this document:

Rule FAI message: A folder associated information (FAI) message stored in the Inbox special folder where the client can store extra rule-related information that is opaque to the server.

rule provider: A client application that creates and maintains a specific rule. The application is identified by a unique, well-known string, which is saved as a property on the rule.

standard rule: A rule that is created, modified, or deleted by using the RopModifyRules remote operation.

MAY, SHOULD, MUST, SHOULD NOT, MUST NOT: These terms (in all caps) are used as described in [RFC2119]. All statements of optional behavior use either MAY, SHOULD, or SHOULD NOT.

1.2 References

1.2.1 Normative References

We conduct frequent surveys of the normative references to assure their continued availability. If you have any issue with finding a normative reference, please contact dochelp@microsoft.com. We will assist you in finding the relevant information. Please check the archive site, http://msdn2.microsoft.com/en-us/library/E4BD6494-06AD-4aed-9823-445E921C9624, as an additional source.

[MS-DTYP] Microsoft Corporation, "Windows Data Types".

[MS-OXCDATA] Microsoft Corporation, "Data Structures".

[MS-OXCFOLD] Microsoft Corporation, "Folder Object Protocol Specification".

[MS-OXCMAIL] Microsoft Corporation, "RFC2822 and MIME to E-Mail Object Conversion Algorithm".

[MS-OXCMSG] Microsoft Corporation, "Message and Attachment Object Protocol Specification".

[MS-OXCNOTIF] Microsoft Corporation, "Core Notifications Protocol Specification".

[MS-OXCROPS] Microsoft Corporation, "Remote Operations (ROP) List and Encoding Protocol Specification".

[MS-OXCSTOR] Microsoft Corporation, "Store Object Protocol Specification".

[MS-OXCTABL] Microsoft Corporation, "Table Object Protocol Specification".

[MS-OXOSFLD] Microsoft Corporation, "Special Folders Protocol Specification".

[MS-OXPROPS] Microsoft Corporation, "Exchange Server Protocols Master Property List".

[MS-OXWOOF] Microsoft Corporation, "Out of Office (OOF) Web Service Protocol Specification".

[RFC2119] Bradner, S., "Key words for use in RFCs to Indicate Requirement Levels", BCP 14, RFC 2119, March 1997, http://www.rfc-editor.org/rfc/rfc2119.txt

1.2.2 Informative References

[MS-GLOS] Microsoft Corporation, "Windows Protocols Master Glossary".

[MS-OXGLOS] Microsoft Corporation, "Exchange Server Protocols Master Glossary".

1.3 Overview

The E-Mail Rules Protocol enables the client/server interaction that allows a messaging system to implement automatic message processing (message **rules (4)**). This protocol provides a specific mechanism through which the server and the client can implement a flexible message processing system. Mail delivery is a complex operation that allows the server and the client to implement their own additional processing that is not covered by this protocol.

Rules (4) are sets of **conditions** and associated **actions** (3) that enable a user to automatically organize, categorize, and act on messages as the messages are delivered to a folder. Rules can be set on any server folder (either **public folders** or private folders).

Rule (4) evaluation is triggered when e-mail messages are delivered in a user's **mailbox** or when messages are first saved to a public folder. The clauses in a condition in a rule (4) are evaluated against the properties of the incoming message. If the condition evaluates to "TRUE", the rule (4) actions (3) are executed either by the server or by the client. If all actions (3) in a rule (4) can be executed by the server, the rule (4) is said to be a **server-side rule**. If any action (3) cannot be executed by the server (for example, the server doesn't have access to user's personal **store**; therefore, it has to defer to the client any action (3) moving messages to a personal store), the rule (4) has to be executed by the client, and it is said to be a **client-side rule**.

Server-side rules are handled entirely by the messaging server, independent of the state of the messaging client. Client-side rules do not execute until the mail client connects to the particular store on the server. For each message that needs to be acted on by the client as a result of a client-side rule, the server will create a message called **Deferred Action Message (DAM)** in a **special folder** called the **Deferred Action Folder (DAF)** as described in [MS-OXOSFLD].

All (enabled) rules (4) in a folder are evaluated in sequential order, one by one, until all rules (4) in the **rules table** for the particular folder have been evaluated. If the conditions of a particular rule (4) are met, its associated set of actions (3) is executed. If a rule (4) is an "exit level" rule (4) (according to a **flag** in the rule (4) state property) and the rule (4) condition is met, then the evaluation of subsequent rules (4) is canceled. Otherwise, evaluation of the next rule (4) continues even if a rule (4) action (3) moves the message, in which case the remaining rules (4) continue to run against the moved message.

If the rule (4) action is to copy or move a message to a (server) folder, the server will verify the existence of the destination folder. If the destination folder also has rules (4) (this is not common), the server will evaluate the destination folder rules (4) against the moved message after evaluating the remaining rules (4) in the original folder. If the destination folder does not exist, the server will create a **Deferred Error Message (DEM)** in the DAF, and the client will display an error when it processes the DEM.

When a folder is deleted, all rules (4) set on that folder are also deleted.

This protocol enables two slightly different types of rules (4): **standard rules**, which are more commonly used, and **extended rules**, which provide greater storage capacity, but for performance

reasons, the server can choose to limit their usage. The way the two types of rules (4) are created and modified differs, but they are processed identically by the server and by the client.

The following subsections describe the main components covered in this protocol.

1.3.1 Creating, Modifying, and Deleting Rules

Standard rules are created, modified, and deleted by using the **remote operation (ROP)**, as described in section <u>2.2.1</u>, utilizing the underlying Remote Operations (ROP) List and Encoding Protocol, as described in <u>[MS-OXCROPS]</u>.

Extended rules are created, modified, and deleted by using a **folder associated information (FAI)** message representation as specified in section <u>2.2.4</u>, using the underlying Message and Attachment Protocol, as described in [MS-OXCMSG].

1.3.2 Retrieving Rules from the Server

The messaging client can retrieve the standard rules in a folder in the form of a **Table object**, as described in [MS-OXCTABL], by using the underlying remote operation (ROP) transport, as described in [MS-OXCROPS], in the format specified in section 2.2.2.

Each row in the returned Table object contains data representing one rule (4). The conditions, actions (3) and other rule (4) properties are returned as properties in the corresponding table row as specified in section 3.2.5.2.

To obtain a list of extended rules in a folder, the client can retrieve the **FAI contents table** for that folder. Extended rules are FAI messages identified by the value of their **PidTagMessageClass** property (section 2.2.4.1.2).

1.3.3 Executing Client-Side Rules

When a rule (4) cannot be executed entirely by the server, the client will need to complete the rule (4) execution. This is achieved via Deferred Actions, as described in section 3.1.4.1.

1.4 Relationship to Other Protocols

This protocol is dependent on the protocols related folders, messages, and tables, as described in [MS-OXCMSG], and [MS-OXCMSG], and [MS-OXCMSG], and [MS-OXCMSG], and [MS-OXCROPS]. The protocol also relies on utilizing ROPs transmitted to the server using the underlying transport, as described in [MS-OXCROPS].

Extended rules use Message objects described in [MS-OXCMSG] as an underlying transport.

1.5 Prerequisites/Preconditions

This protocol assumes the messaging client has previously logged on to the messaging server as described in [MS-OXCROPS] and has acquired a **handle** to the folder it needs to set the rules (4) to and retrieve the rules (4) from, as described in [MS-OXCFOLD]. This protocol also relies on the use of the underlying ROP transport protocol described in [MS-OXCROPS].

1.6 Applicability Statement

This protocol can be used to build automatic workflows for messages that are delivered by the server into a message folder.

10 / 58

1.7 Versioning and Capability Negotiation

This protocol defines version 1 of the Extended Rule Actions format, as specified in section 2.2.4.2.

1.8 Vendor-Extensible Fields

A third party application can create its own set of rules (4) by using its custom string as the value of the **PidTagRuleProvider** property as specified in section <u>2.2.1.3.2.5</u>. There is no centralized authority that ensures uniqueness of **rule provider** strings across different client applications.

1.9 Standards Assignments

None.

2 Messages

2.1 Transport

The standard rules, as specified in sections 2.2.1, 2.2.2, and 2.2.3, are built by using the ROP List and Encoding Protocol specified in [MS-OXCROPS]. The extended rules portion of the protocol, as specified in section 2.2.4, is built by using the Message and Attachment Protocol specified in [MS-OXCMSG].

The **ROP request buffer** and **ROP response buffer** specified by this protocol are sent to and received from the server respectively using the underlying protocol specified in [MS-OXCROPS].

2.2 Message Syntax

Standard rules are the most common and typical way of specifying rules (4) for a folder. Sections 2.2.1, 2.2.2, and 2.2.3 specify the ROP request buffers and ROP response buffers specific to this protocol. The syntax of these requests and responses is documented in [MS-OXCROPS], as specified in each section below.

Unless otherwise noted, sizes in this section are expressed in bytes.

Unless otherwise noted, the fields specified in this section are packed in buffers in the order they appear in this document, without any padding in **little-endian** format.

2.2.1 RopModifyRules Format

The messaging client sends the **RopModifyRules** request ([MS-OXCROPS] section 2.2.11.1) to create, modify or delete rules (4) in a folder.

The syntax of the **RopModifyRules** request and response buffers are specified in [MS-OXCROPS]. This section specifies the syntax and semantics of various fields that are not fully specified in [MS-OXCROPS].

2.2.1.1 Request Buffer

2.2.1.1.1 InputHandleIndex

The **InputHandleIndex** field contains the index to the input handle for this operation, which is a **Folder object** handle representing the folder for which rules (4) are to be modified.

2.2.1.1.2 ModifyRulesFlag

The ModifyRulesFlag field is an 8-bit field with a structure specified as follows.

0	1	2	3	4	5	6	7
x	×	×	×	×	x	×	R

R (Bitmask 0x01): If this bit is set, the rules (4) in this request are to replace the existing set of rules (4) in the folder; in this case, all subsequent RuleData structures (see section 2.2.1.3) MUST have ROW_ADD as the value of their RuleDataFlag field (see section 2.2.1.3.1). If this bit is not set, the rules (4) specified in this request represent changes (delete, modify, and add) to the set of rules (4) already existing in this folder.

x: Unused. This bit MUST be set to zero (0) by the client and ignored by the server.

2.2.1.1.3 RulesCount

Data type: WORD ([MS-DTYP])

The value of the **RulesCount** field is equal to the number of **RuleData** structures present in the ROP request buffer.

2.2.1.1.4 RulesData Array

The **RulesDataArray** field is an array of **RuleData** structures that use the format specified in section 2.2.1.3.

2.2.1.2 Response Buffer

2.2.1.2.1 InputHandleIndex

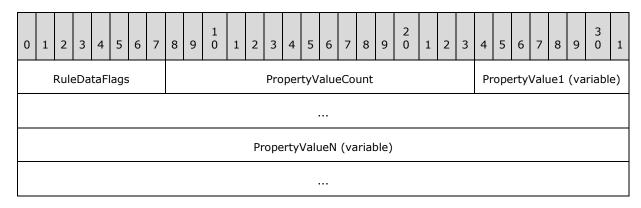
The index to the input handle in the response buffer MUST be the same as the index to the input handle in the request buffer for this operation.

2.2.1.2.2 ReturnValue

The value of the **ReturnValue** field is a 32-bit unsigned integer that indicates the result of the operation. To indicate success, the server returns 0x00000000. For a list of common error return values, see [MS-OXCDATA] section 2.4.

2.2.1.3 RuleData Structure

The **RopModifyRules** ROP request buffer ([MS-OXCROPS] section 2.2.11.1) MUST contain the number of **RuleData** structure buffers equal to the value of the **RulesCount** field, as specified in [MS-OXCROPS] section 2.2.11.1.1.1. The format of the **RuleData** structures in the **RopModifyRules** ROP request buffer is specified as follows.



RuleDataFlags (1 byte): Contains flags specifying whether the rule(4) is to be added, modified, or deleted according to the values specified in section 2.2.1.3.1.

PropertyValueCount (2 bytes): The count of properties that are defined in this structure. This field MUST be greater than zero and MUST be followed by a number of **TaggedPropertyValue** structures equal to the value of the **PropertyValueCount** field.

PropertyValue1 (variable): A **PropertyValue** structure containing one **property tag** and its associated value. The property tag used in this buffer MUST be among the ones specified in section 2.2.1.3.2. The format of the **PropertyValue** structure is a **TaggedPropertyValue** structure, as specified in [MS-OXCDATA] section 2.11.4.

PropertyValueN (variable): Last of the **PropertyValueCount TaggedPropertyValue** structures.

2.2.1.3.1 RuleDataFlags

The RuleDataFlags field in the RuleData structure MUST have one of the following values.

Name	Value	Description
ROW_ADD	0x01	Adds the data in the rule buffer to the rule set as a new rule (4).
ROW_MODIFY	0x02	Modifies the existing rule (4) identified by the value of the PidTagRuleId property ([MS-OXPROPS] section 2.1010).
ROW_REMOVE	0x04	Removes from the rule set the rule (4) that has the same value of the PidTagRuleId property.

2.2.1.3.2 PropertyValue Structure

This section specifies the rules (4)-related property tags to be used in the **TaggedPropertyValue** structure.

For more details about properties, property types, and the buffer format of the **TaggedPropertyValue** structure, see [MS-OXPROPS] and [MS-OXCDATA].

2.2.1.3.2.1 PidTagRuleId

Type: **PtypInteger64** ([MS-OXCDATA] section 2.11.1)

The **PidTagRuleId** property ([MS-OXPROPS] section 2.1010) specifies a unique identifier the messaging server generates for each rule (4) when the rule (4) is first created. The **PidTagRuleId** property MUST NOT be used when requesting that a new rule (4) be created but MUST be used when requesting that a rule (4) be modified or deleted.

2.2.1.3.2.2 PidTagRuleSeguence

Type: PtypInteger32 ([MS-OXCDATA] section 2.11.1)

The **PidTagRuleSequence** property ([MS-OXPROPS] section 2.1023) contains a value used to determine the order in which rules (4) are evaluated and executed. Rules (4) are evaluated in sequence according to the increasing order of this value. The evaluation order for rules (4) that have the same value in the **PidTagRuleSequence** property is undefined: the server can choose an arbitrary order for rules (4) with the same value, but that does not affect the sequence of other rules (4).

2.2.1.3.2.3 PidTagRuleState

Type: **PtypInteger32** ([MS-OXCDATA] section 2.11.1)

The **PidTagRuleState** property ([MS-OXPROPS] section 2.1024) contains a value interpreted as a Bitmask combination of flags that specify the state of the rule (4). The value of the **PidTagRuleState** property is defined as follows.

0	1	2	3	4	5	6	7	8	9	1	1	2	3	4	5	6	7	8	9	2	1	2	3	4	5	6	7	8	9	3	1
x	PE	SCL	EL	Η	OF	E R	E	x	×	x	x	x	x	x	x	x	x	x	×	x	×	x	x	x	×	x	x	x	x	x	х

- **EN (ST_ENABLED, Bitmask 0x00000001):** The rule (4) is enabled for execution. If this flag is not set, the server skips this rule (4) when evaluating rules (4).
- **ER (ST_ERROR, Bitmask 0x00000002):** The server has encountered any nonparsing error processing the rule (4). This flag is not to be set by the client and is to be ignored by the server if it is.
- **OF (ST_ONLY_WHEN_OOF, Bitmask 0x00000004):** The rule (4) is executed only when a user sets the **Out of Office (OOF)** state on the mailbox, as specified in see [MS-OXWOOF] section 2.2.5.2. This flag MUST NOT be set in a public folder rule (4). For details on this flag, see section 3.2.4.1.1.1.
- **HI (ST_KEEP_OOF_HIST, Bitmask 0x00000008):** For details, see section <u>3.2.4.1.1</u>. This flag MUST NOT be set in a public folder rule (4).
- **EL (ST_EXIT_LEVEL, Bitmask 0x00000010):** Rule (4) evaluation will terminate after executing this rule (4), except for evaluation of **Out of Office rules**. For details, see section 3.2.4.1.1.1.
- SCL (ST_SKIP_IF_SCL_IS_SAFE, Bitmask 0x00000020): Evaluation of this rule (4) will be skipped if the delivered message's PidTagContentFilterSpamConfidenceLevel property ([MS-OXPROPS] section 2.709) has a value of 0xFFFFFFFF.
- **PE (ST_RULE_PARSE_ERROR, Bitmask 0x00000040):** The server has encountered rule (4) data from the client that is in an incorrect format, which caused an error parsing the rule (4) data. This flag is not to be set by the client and is to be ignored by the server if it is.
- **x:** Unused by this protocol. Bit locations marked with x are to be set to 0, SHOULD NOT be modified by the client, and are ignored by the server.<1>

2.2.1.3.2.4 PidTagRuleName

Type: **PtypString** ([MS-OXCDATA] section 2.11.1)

The **PidTagRuleName** property ([MS-OXPROPS] section 2.1020) specifies the name of the rule (4).

2.2.1.3.2.5 PidTagRuleProvider

Type: **PtypString** (<u>[MS-OXCDATA]</u> section 2.11.1)

The **PidTagRuleProvider** property ([MS-OXPROPS] section 2.1021) identifies the client application that owns the rule (4). The client specifies this property when adding or modifying a rule (4).

Rules that are stored on folders are associated with the application that owns the rules (4) by using a rule provider string. Each client application is to only add, modify or delete rules (4) that it is responsible for.

A messaging client can define its own rule provider string. The value of the string MUST NOT be the same as a rule provider string being used by another messaging client that could be setting rules (4) on the same folder. <2>

2.2.1.3.2.6 PidTagRuleLevel

Type: **PtypInteger32** ([MS-OXCDATA] section 2.11.1)

The **PidTagRuleLevel** property ([MS-OXPROPS] section 2.1012) is not used; if a client requests that this property be set, the requested value MUST be 0x00000000.

2.2.1.3.2.7 PidTagRuleUserFlags

Type: **PtypInteger32** ([MS-OXCDATA] section 2.11.1)

The **PidTagRuleUserFlags** property ([MS-OXPROPS] section 2.1025) is an opaque property that the client sets for the exclusive use of the client. The server is to preserve this value if set by the client but ignores its contents during rule (4) evaluation and processing.

2.2.1.3.2.8 PidTagRuleProviderData

Type: **PtypBinary** ([MS-OXCDATA] section 2.11.1)

The **PidTagRuleProviderData** property ([MS-OXPROPS] section 2.1022) is an opaque property that the client sets for the exclusive use of the client. The server is to preserve this value if set by the client but ignores its contents during rule (4) evaluation and processing.

2.2.1.3.2.9 PidTagRuleCondition

Type: **PtypRestriction** ([MS-OXCDATA] section 2.11.1)

The **PidTagRuleCondition** property ([MS-OXPROPS] section 2.1007) sets the condition used when evaluating the rule (4). The condition is expressed as a **restriction (2)**, as specified in [MS-OXCDATA] section 2.12, and the **PropertyValue** buffer contains the restriction (2) structure packaged as specified in [MS-OXCDATA] (using **WORD** ([MS-DTYP]) values).

2.2.1.3.2.10 PidTagRuleActions

Type: **PtypRuleAction** ([MS-OXCDATA] section 2.11.1)

The **PidTagRuleActions** property ([MS-OXPROPS] section 2.1005) contains the set of actions (3) associated with the rule (4). Its structure is specified in section 2.2.5, using a **WORD** ([MS-DTYP]) value.

2.2.1.4 Rules-Related Folder Properties

2.2.1.4.1 PidTagHasRules

Type: **PtypBoolean** ([MS-OXCDATA] section 2.11.1)

The **PidTagHasRules** property ([MS-OXPROPS] section 2.779) specifies whether rules (4) are set on a folder. This property MUST be set to "TRUE" if any rules (4) are set on a folder and "FALSE" otherwise. If this property does not exist, it is treated as though its value is "FALSE".

2.2.1.5 Rules-Related Message Properties

2.2.1.5.1 PidTagHasDeferredActionMessages

Type: **PtypBoolean** ([MS-OXCDATA] section 2.11.1)

The **PidTagHasDeferredActionMessages** property ([MS-OXPROPS] section 2.777) specifies whether a message has at least one associated DAM. This property MUST be set to "TRUE" if it does and "FALSE" otherwise. If this property does not exist, it is treated as though its value is "FALSE".

2.2.1.5.2 PidTagReplyTemplateId

Type: **PtypBinary** ([MS-OXCDATA] section 2.11.1)

The **PidTagReplyTemplateId** property ([MS-OXPROPS] section 2.976) specifies the **GUID** for the reply template.

2.2.2 RopGetRulesTable Format

The syntax of the **RopGetRulesTable** ROP request buffer and ROP response buffer is specified in [MS-OXCROPS] section 2.2.11.2.

The **RopGetRulesTable** ROP creates a Table object through which the client can access the standard rules in a folder using table operations as specified in [MS-OXCTABL]. The table returned by the server is required to contain all standard rules associated with a given folder. Each row in the table MUST represent one rule (4).

This section specifies the syntax and semantics of various fields that are not fully specified in [MS-OXCROPS].

2.2.2.1 Request Buffer

2.2.2.1.1 InputHandleIndex

The value of the **InputHandleIndex** field is the index to the input handle for this operation, which is a Folder object handle representing the folder for which rules (4) are to be retrieved.

2.2.2.1.2 TableFlags

The **TableFlags** field is an 8-bit field as specified below.

0	1	2	3	4	5	6	7
x	U	×	×	×	x	×	x

U: (Bitmask 0x40): Set if the client is requesting that string values in the table be returned as **Unicode** strings.

x: Unused. This bit MUST be set to zero (0) by the client and ignored by the server.

2.2.2.2 Response Buffer

2.2.2.2.1 OutputHandleIndex

The index to the output handle in the response buffer MUST be the same as the index to the input handle in the request buffer for this operation.

2.2.2.2 ReturnValue

The **ReturnValue** field is a 32-bit unsigned integer value that indicates the result of the operation. To indicate success, the server returns 0x00000000. For a list of common error return values, see [MS-OXCDATA] section 2.4.

2.2.3 RopUpdateDeferredActionMessages Format

The format of the **RopUpdateDeferredActionMessages** request and response buffers is specified in [MS-OXCROPS] section 2.2.11.3.

This ROP instructs the server to update the **PidTagDamOriginalEntryId** property (section <u>2.2.6.3</u>) on one or more DAMs.

This section specifies the syntax and semantics of various fields that are not fully specified in [MS-OXCROPS].

2.2.3.1 Request Buffer

2.2.3.1.1 InputHandleIndex

The value of the **InputHandleIndex** field is the index to the input handle for this operation, which is a **Logon object** handle.

2.2.3.1.2 ServerEntryIdSize

The **ServerEntryIdSize** field contains a **WORD** value representing the length, in bytes, of the **ServerEntryId** field specified in section 2.2.3.1.3.

2.2.3.1.3 ServerEntryId

The **ServerEntryId** field specifies the byte array representing the **EntryID** of the DAM on the server. The length of this byte array is specified by the **ServerEntryIdSize** field specified in section 2.2.3.1.2.

2.2.3.1.4 ClientEntryIdSize

The **ClientEntryIdSize** field contains a **WORD** value representing the length, in bytes, of the **ClientEntryId** field specified in section 2.2.3.1.5.

2.2.3.1.5 ClientEntryId

The ClientEntryId field contains a byte array representing the EntryID of the message downloaded by the client to which the DAM will now apply. The length of this byte array is specified by the **ClientEntryIdSize** field, as specified in section 2.2.3.1.4.

2.2.3.2 Response Buffer

2.2.3.2.1 InputHandleIndex

The index to the input handle in the response buffer MUST be the same as the index to the input handle in the request buffer for this operation.

2.2.3.2.2 ReturnValue

The **ReturnValue** field contains a 32-bit unsigned integer value that indicates the result of the operation. To indicate success, the server returns 0x00000000. For a list of common error return values, see [MS-OXCDATA] section 2.4.

2.2.4 Extended Rules Message Syntax

Using standard rules for message processing, as specified in section 2.2.1, section 2.2.2, and section 2.2.3, has one major limitation as a consequence of using the ROP layer as the underlying transport: there is an inherent size limitation of 32 kilobytes per ROP package. To work around this limitation, extended rules were created. Extended rules are built using the Message and Attachment Protocol because messages, as specified in [MS-OXCMSG], can be spread over multiple ROPs and thus avoid the inherent size limitation. An extended rule is defined as an FAI message in a folder that has the value of the **PidTagMessageClass** property ([MS-OXCMSG] section 2.2.1.3) set to "IPM.ExtendedRule.Message". This FAI message also has a set of rule (4)-related properties set on it, as specified in the following subsections. To create, modify, or delete an extended rule, the application is required to create, modify, or delete the underlying FAI message.

Extended rules use a different set of properties than the **RopModifyRules** ROP ([MS-OXCROPS] section 2.2.11.1). However, these properties map to properties for **RopModifyRules**; and except where noted, their formats are identical and the same syntactic restrictions (2) and semantic meanings of values apply as the respective property defined in section 2.2.1.3.2.

2.2.4.1 Properties of an Extended Rule

The following properties have a particular meaning when set on FAI messages representing an extended rule. The application can store additional meta-data in any other property on the FAI message. The server is to ignore any properties not explicitly listed here when evaluating an extended rule.

2.2.4.1.1 PidTagRuleMessageName

Type: **PtypString** ([MS-OXCDATA] section 2.11.1)

The **PidTagRuleMessageName** property ([MS-OXPROPS] section 2.1014) SHOULD be set on the FAI message. This property has the same semantics as the **PidTagRuleName** property (section 2.2.1.3.2.4).

2.2.4.1.2 PidTagMessageClass

Type: **PtypString** ([MS-OXCDATA] section 2.11.1)

The **PidTagMessageClass** property ([MS-OXCMSG] section 2.2.1.3) MUST be set on the FAI message and MUST have a value of "IPM.ExtendedRule.Message".

2.2.4.1.3 PidTagRuleMessageSequence

Type: **PtypInteger32** ([MS-OXCDATA] section 2.11.1)

The **PidTagRuleMessageSequence** property ([MS-OXPROPS] section 2.1017) MUST be set on the FAI message. This property has the same semantics as the **PidTagRuleSequence** property (section 2.2.1.3.2.2).

2.2.4.1.4 PidTagRuleMessageState

Type: **PtypInteger32** ([MS-OXCDATA] section 2.11.1)

The **PidTagRuleMessageState** property ([MS-OXPROPS] section 2.1018) MUST be set on the FAI message. This property has the same semantics and flag meanings as the **PidTagRuleState** property (section <u>2.2.1.3.2.3</u>).

2.2.4.1.5 PidTagRuleMessageUserFlags

Type: PtypInteger32 ([MS-OXCDATA] section 2.11.1)

This **PidTagRuleMessageUserFlags** property ([MS-OXPROPS] section 2.1019) MAY be set on the FAI message. This property has the same semantics as the **PidTagRuleUserFlags** property (section 2.2.1.3.2.7).

2.2.4.1.6 PidTagRuleMessageLevel

Type: **PtypInteger32** ([MS-OXCDATA] section 2.11.1)

The **PidTagRuleMessageLevel** property ([MS-OXPROPS] section 2.1013) SHOULD be set on the FAI message. This property has the same semantics as the **PidTagRuleLevel** property (section 2.2.1.3.2.6).

2.2.4.1.7 PidTagRuleMessageProvider

Type: **PtypString** ([MS-OXCDATA] section 2.11.1)

The **PidTagRuleMessageProvider** property ([MS-OXPROPS] section 2.1015) MUST be set on the FAI message. This property has the same semantics as the **PidTagRuleProvider** property (section 2.2.1.3.2.5).

2.2.4.1.8 PidTagRuleMessageProviderData

Type: **PtypBinary** ([MS-OXCDATA] section 2.11.1)

The **PidTagRuleMessageProviderData** property ([MS-OXPROPS] section 2.1016) MAY be set on the FAI message. This property has the same syntax and semantics as the **PidTagRuleProviderData** property)section 2.2.1.3.2.8).

2.2.4.1.9 PidTagExtendedRuleMessageActions

Type: **PtypBinary** ([MS-OXCDATA] section 2.11.1)

The **PidTagExtendedRuleMessageActions** property ([MS-OXPROPS] section 2.753) MUST be set on the FAI message. This property serves the same purpose as the **PidTagRuleActions** property (section 2.2.1.3.2.10); however, it contains additional information about the **named properties** used. All string values contained in any part of the action buffer used to contain actions (3) MUST be

20 / 58

[MS-OXORULE] — v20110731 E-Mail Rules Protocol Specification

Copyright © 2011 Microsoft Corporation.

Release: Sunday, July 31, 2011

in Unicode format. The format of the **PidTagExtendedRuleMessageActions** property is defined in section 2.2.4.2.

2.2.4.1.10 PidTagExtendedRuleMessageCondition

Type: **PtypBinary** ([MS-OXCDATA] section 2.11.1)

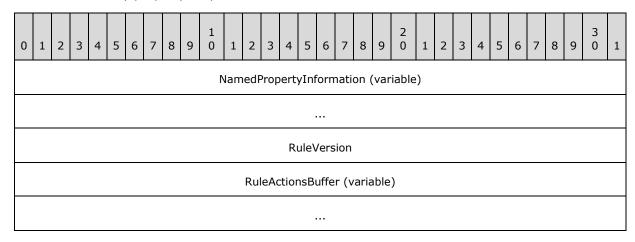
The **PidTagExtendedRuleMessageCondition** property ([MS-OXPROPS] section 2.754) MUST be set on the FAI message. This property serves the same purpose as the **PidTagRuleCondition** property (section 2.2.1.3.2.9); however, it contains additional information about the named properties used.

All string values contained in any part of this condition property value MUST be in Unicode format. The format of this property is defined in section 2.2.4.3. If the PidTagExtendedRuleSizeLimit property is set on the Logon object (as specified in [MS-OXCSTOR] section 2.2.2.1), the client is required to keep the size of the PidTagExtendedRuleMessageCondition property under the value specified by the value of the PidTagExtendedRuleSizeLimit property; conversely, the server is required to return an error if the client attempts to set a binary property whose size is above the value specified by the value of the PidTagExtendedRuleSizeLimit property.

For a list of common error return values, see [MS-OXCDATA] section 2.4.

2.2.4.2 Extended Rule Actions Format

An extended rule's **PidTagExtendedRuleMessageActions** property (section 2.2.4.1.9) contains additional information about the version of the rule (4) and the named properties stored in the rule (4) action (3), as well as information about the actions (3) to be performed by this rule (4). The format of the binary property is specified as follows.



NamedPropertyInformation (variable): Specifies information about named properties used in this action (3) as specified in section 2.2.4.4.

RuleVersion (4 bytes): Specifies the extended rules version format. This document defines version 1, and thus this value MUST be set to 0x00000001.

RuleActionsBuffer (variable): A structure containing the actions (3) to be executed when the rule condition for the rule (4) to which these actions (3) apply evaluates to "TRUE". The format of this structure is defined in section 2.2.5, using a **DWORD** ([MS-DTYP]) value.

2.2.4.3 Extended Rule Condition Format

Similar to extended rule actions (3), extended rule conditions contain information about any named properties contained inside of them. The format of the **PidTagExtendedRuleMessageCondition** binary property (section <u>2.2.4.1.10</u>) is specified as follows.



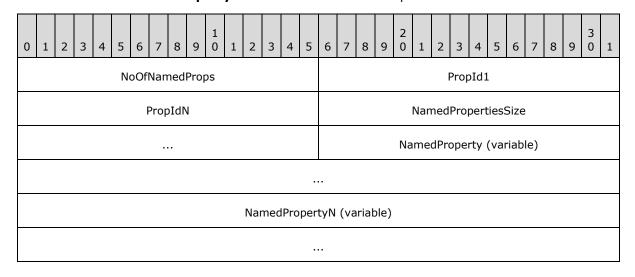
NamedPropertyInformation (variable): Specifies information about named properties used in this condition, as specified in section <u>2.2.4.4</u>.

RuleRestriction (variable): A structure containing the condition to be evaluated, represented as a **Restriction** structure. The format of this **Restriction** structure is defined in [MS-OXCDATA] section 2.12, using a **DWORD** [MS-DTYP] value.

2.2.4.4 Named Property Information Format

The named property information format provides context to any named property tags that are present in the structure it precedes. For every distinct (unique) named property used in the structure it precedes, the **Named Property Information** structure contains one **PropId** – **NamedProperty** pair. Each **PropId** field is a **property ID** with a value of 0x8000 or greater and uniquely identifies the named property within an extended rule.

The format of the Named Property Information structure is specified as follows.



NoOfNamedProps (2 bytes): Specifies the number of named property mappings that are packed in this buffer. If no named properties are used in the structure that follows the **Named Property Information** buffer, the value of this field MUST be 0x0000.

PropId1 (2 bytes): The first PropId field.

PropIdN (2 bytes): The last (NoOfNamedProps) PropId field.

NamedPropertiesSize (4 bytes): The total size, in bytes, of the following fields. Only present if **NoOfNamedProps** is greater than zero.

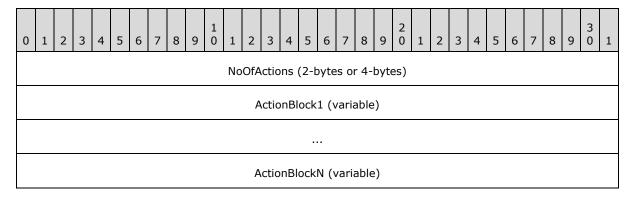
NamedProperty (variable): Specifies the first **PropertyName** structure, whose format is specified in [MS-OXCDATA] section 2.6.1.

NamedPropertyN (variable): Specifies the last (NoOfNamedProps) PropertyName structure.

Note that if there are no named properties to be listed, the **Named Property Information** structure reduces to a 2-byte **WORD** value of 0x0000.

2.2.5 Rule Action Format

The rule action data buffer MUST have one or more blocks of a binary data to specify various actions (3) of the rule (4), as specified in the following table.



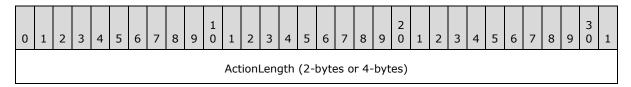
NoOfActions (4 bytes): Specifies the number of **ActionBlocks** that are packed in this buffer. This number MUST be greater than zero.

ActionBlock1 (variable): Specifies an action (3); see section 2.2.5.1.

ActionBlockN (variable): Specifies an action (3) (the last of the **NoOfActions ActionBlock** fields).

2.2.5.1 Action Block Buffer Format

The format of an action data block buffer is specified as follows.



ActionType	ActionFlavor
	ActionFlags
	ActionData (variable)

ActionLength (4 bytes): Contains the cumulative length in bytes of the subsequent fields in this **ActionBlock**.

ActionType (1 byte): Specifies the types of action (3) (see table in section 2.2.5.1.1).

ActionFlavor (4 bytes): MUST be used in conjunction with specific **ActionTypes** that support it, and MUST be zero otherwise (see section <u>2.2.5.1.2</u>).

ActionData (variable): Specifies action (3) data based on the **ActionType**. For more details, see section 2.2.5.1.3.

2.2.5.1.1 Action Types

The **ActionType** field MUST have one of the following values.

Action name	Value	Meaning
OP_MOVE	0x01	Moves the message to a folder. MUST NOT be used in a public folder rule (4).
OP_COPY	0x02	Copies the message to a folder. MUST NOT be used in a public folder rule (4).
OP_REPLY	0x03	Replies to the message.
OP_OOF_REPLY	0x04	Sends an OOF reply to the message.
OP_DEFER_ACTION	0x05	Used for actions (3) that cannot be executed by the server (like playing a sound). MUST NOT be used in a public folder rule (4).
OP_BOUNCE	0x06	Rejects the message back to the sender.
OP_FORWARD	0x07	Forwards the message to a recipient (2) address.
OP_DELEGATE	0x08	Assigns the message to another recipient (2).
OP_TAG	0x09	Adds or changes a property on the message.
OP_DELETE	0x0A	Deletes the message.
OP_MARK_AS_READ	0x0B	Sets the MSGFLAG_READ flag in the PidTagMessageFlags property ([MS-OXCMSG] section 2.2.1.6) on the message.

2.2.5.1.2 Action Flavors

The **ActionFlavor** field contains flags used in conjunction with the **ActionType** field and specifies additional information associated with the action (3) to be taken.


The only **ActionType** field values that currently support an Action Flavor are "OP_REPLY", "OP_OOF_REPLY" and "OP_FORWARD". The value of the **ActionFlavor** field MUST be 0x00000000 if the value of the **ActionType** field is not one of these values.

If the value of the **ActionType** field is "OP_FORWARD", the **ActionFlavor** field contains a combination of the bitwise flags specified as follows.

0	1	2	3	4	5	6	7	8	9	1 0	1	2	3	4	5	6	7	8	9	2	1	2	3	4	5	6	7	8	9	3	1
x	x	x	×	ТМ	A	OZ	P R	x	×	x	×	x	×	x	x	x	×	x	×	x	×	x	x	x	×	x	×	x	x	x	х

- **PR (Bitmask 0x00000001):** Preserves the sender information and indicates that the message was autoforwarded. Can be combined with the NC **ActionFlavor** flag.
- **NC (Bitmask 0x0000002):** Forwards the message without making any changes to the message. Can be combined with the PR **ActionFlavor** flag.
- **AT (Bitmask 0x00000004):** Makes the message an attachment to the forwarded message. This value MUST NOT be combined with other **ActionFlavor** flags.
- **TM (Bitmask 0x00000008):** Indicates that the message SHOULD be forwarded as a **Short Message Service (SMS)** text message. This value MUST NOT be combined with other **ActionFlavor** flags.
- **x:** Unused. This bit MUST be set to 0 by the client and ignored by the server.

If the **ActionType** field value is "OP_REPLY" or "OP_OOF_REPLY", the **ActionFlavor** field MUST have one of the values specified in the following table or zero (0x00000000). (A value of zero (0x00000000) indicates standard reply behavior, as specified in section 3.1.4.3.5).)



- **NS (Bitmask 0x0000001):** Do not send the message to the message sender (the reply template MUST contain recipients (2) in this case).
- **ST (Bitmask 0x00000002):** Server will use fixed, server-defined text in the reply message and ignore the text in the reply template. This text is an implementation detail.

2.2.5.1.3 Action Data Buffer Format

The **ActionData** buffer is different for each **ActionType** field and MUST use the appropriate format specified in this section.

2.2.5.1.3.1 OP_MOVE and OP_COPY Action Data Buffer Format

A Move/Copy action (3) is used to move or copy an incoming message to a specified folder in the destination store. The **ActionData** buffer used in an action (3) of type "OP_MOVE" or "OP_COPY" and the packet structure is specified as follows.

0	1	2	3	4	5	6	7	8	9	1	1	2	3	4	5	6	7	8	9	2	1	2	3	4	5	6	7	8	9	3	1
	FolderInThisStore							StoreEIDSize													StoreEID (variable)										
St	StoreEID (continued)						i)	FolderEIDSize											FolderEID (variable)												
	FolderEID (continued)																														

FolderInThisStore (1 byte): Indicates whether the folder is in the server store. MUST be either 0x01 if the folder whose EntryID is **FolderEID** is in the server store, or 0x00 if the folder is in a different store (for example, a local store the server cannot access).

StoreEIDSize (2 bytes): The size of the StoreEID byte array.

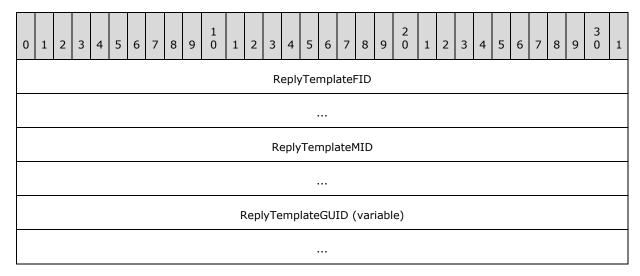
StoreEID (variable): The binary buffer specifies the destination store EntryID. The **StoreEID** byte array is specified in [MS-OXCDATA] section 2.2.4.3.

FolderEIDSize (2 bytes): The size of the FolderEID byte array.

FolderEID (variable): The binary buffer specifies the destination folder's EntryID. If the value of the **FolderInThisStore** field is 0x01, the structure of this field is that specified in [MS-OXCDATA] section 2.2.4.1. If the value of the **FolderInThisStore** field is 0x00, the structure of this field is undefined (that is, this field is an opaque **binary large object (BLOB)**).

2.2.5.1.3.2 OP_REPLY and OP_OOF_REPLY Action Data Buffer Format

The Reply/OOF Reply **ActionData** buffer format is specified as follows.



ReplyTemplateFID (8 bytes): The Reply template folder ID (FID, as specified in [MS-OXCDATA] section 2.2.1.1. For details about creating a Reply template, see section 3.1.4.3.5.

ReplyTemplateMID (8 bytes): The Reply template message ID (MID), as specified in [MS-OXCDATA] section 2.2.1.2.

ReplyTemplateGUID (variable): The **ReplyTemplateGUID** field in the Reply **ActionData** buffer is the value of the GUID generated by the client in the process of creating a Reply template. The value of the **ReplyTemplateGUID** field is also stored on the Reply template

message as the value of the **PidTagReplyTemplateId** property ([MS-OXPROPS] section 2.976). The value of the **ReplyTemplateGUID** field MUST be unique in the folder - no two Reply templates can share the same GUID. Before creating a rule (4) that has a value of "OP_REPLY" or "OP_OOF_REPLY" in the **ActionType** field, the client is required to first create a Reply template FAI message in the same folder as the rule (4). For more details about working with FAI messages, see [MS-OXCFOLD] and [MS-OXCMSG].

2.2.5.1.3.3 OP_DEFER_ACTION Action Data Buffer Format


If one or more actions (3) for a specific rule (4) cannot be executed on the server, the rule (4) is required to be a client-side rule, with a value in the **ActionType** field of "OP_DEFER_ACTION". Execution of the rule (4) is postponed until the client is available.

The messaging client encodes the rule (4) information as a client-dependent data structure designating the action (3) to be performed. The format is client-implementation-dependent and contains enough information to allow the client to perform the client-side operation when requested. The size of the buffer is obtained by reading the value in the **ActionLength** field in the **ActionBlock** structure containing an **OP_DEFER_ACTION** in the **ActionType** field.

If the action (3) type is "OP_DEFER_ACTION", the **ActionData** buffer is completely under the control of the messaging client that created the rule (4). This binary buffer MUST be treated as an opaque BLOB by the server. When a message that satisfies the rule (4) condition is received, the server creates a DAM and places the entire content of the **ActionBlock** field as part of the **PidTagClientActions** property ([MS-OXPROPS] section 2.694) on the DAM as specified in sections 3.2.4.1.2, 2.2.6, and 2.2.6.6.

2.2.5.1.3.4 OP_FORWARD and OP_DELEGATE Action Data Buffer Format

The **ActionData** buffer format that MUST be used with the "OP_FORWARD" and "OP_DELEGATE" action (3) types is specified as follows.



RecipientCount (4 bytes): Specifies the number of recipient (2) blocks. This number MUST be greater than zero.

RecipientBlock1 (variable): Specifies recipient (2) information. The **RecipientBlock** data buffer packet structure is specified in section <u>2.2.5.1.3.4.1</u>.

RecipientBlockN (variable): Last of RecipientCount RecipientBlocks.

2.2.5.1.3.4.1 RecipientBlock Data Buffer Packet Structure

The **RecipientBlock** data buffer packet structure is specified as follows.

27 / 58

0	1	2	3	4	5	6	7	8	9	1 0	1	2	3	4	5	6	7	8	9	2	1	2	3	4	5	6	7	8	9	3	1
Reserved							NoOfProperties (2 bytes or 4 bytes)																								
								PropertyValue1 (variable)																							
	PropertyValueN (variable)																														

Reserved (1 byte): MUST be set to 0x00 or 0x01. <4>

NoOfProperties (4 bytes): Specifies the number of properties in the block. This number MUST be greater than zero.

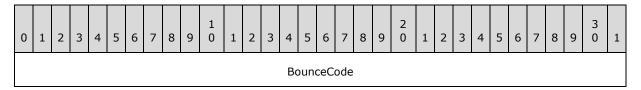
PropertyValue1 (variable): Specifies the first **TaggedPropertyValue** structure, as specified in [MS-OXCDATA] section 2.11.4.

PropertyValueN (variable): Last of **NoOfProperties TaggedPropertyValue** structures.

The client is required to, at a minimum, specify values for the **PidTagDisplayName** ([MS-OXPROPS] section 2.737), **PidTagEmailAddress** ([MS-OXPROPS] section 2.742), and **PidTagRecipientType** ([MS-OXPROPS] section 2.967) properties in the forward/**delegate ActionData** buffer, as specified in section 2.2.5.1.3.4; some rules (4) MAY<5> require more.

2.2.5.1.3.5 OP_BOUNCE Action Data Buffer Format

The Bounce **ActionData** buffer format packet structure is specified as follows.



BounceCode (4 bytes): Specifies a bounce code.

The **BounceCode** field MUST have one of the following values.

Value	Meaning
0x000000D	The message was rejected because it was too large.
0x000001F	The message was rejected because it cannot be displayed to the user.
0x00000026	The message delivery was denied for other reasons.

2.2.5.1.3.6 OP_TAG Action Data Buffer Format

An "OP_TAG" action Data Buffer is a **TaggedPropertyValue** structure, packaged as specified in [MS-OXCDATA] section 2.11.4.

2.2.5.1.3.7 OP_DELETE or OP_MARK_AS_READ Data Buffer Format

For the **OP_DELETE** or **OP_MARK_AS_READ** action types, the incoming messages are deleted <6> or marked as read according to the **ActionType** itself. These actions (3) have no **ActionData** buffer.

2.2.6 DAM Syntax

A DAM has to be created by the server to indicate to the client that it needs to further process a client-side rule action (3). This process is specified in section 3.2.4.1.2. Extended rules are not used in DAMs.

In addition to properties required on any message (as specified in [MS-OXCMSG] section 2.2.1), the following properties are specific to a DAM.

2.2.6.1 PidTagMessageClass

Type: **PtypString** ([MS-OXCDATA] section 2.11.1)

The **PidTagMessageClass** property ([MS-OXCMSG] section 2.2.1.3) MUST be set to "IPC.Microsoft Exchange 4.0.Deferred Action".

2.2.6.2 PidTagDamBackPatched

Type: PtypBoolean ([MS-OXCDATA] section 2.11.1)

The **PidTagDamBackPatched** property ([MS-OXPROPS] section 2.721) MUST be set to "FALSE" when the DAM is generated; it MUST be set to "TRUE" if the DAM was updated by the server as a result of a **RopUpdateDeferredActionMessages** request ([MS-OXCROPS] section 2.2.11.3).

2.2.6.3 PidTagDamOriginalEntryId

Type: **PtypBinary** ([MS-OXCDATA] section 2.11.1)

This **PidTagDamOriginalEntryId** property ([MS-OXPROPS] section 2.722) MUST be set to the EntryID of the delivered (target) message that the client has to process.

2.2.6.4 PidTagRuleProvider

Type: **PtypString** ([MS-OXCDATA] section 2.11.1)

The **PidTagRuleProvider** property ([MS-OXPROPS] section 2.1021) MUST be set to the same value as the **PidTagRuleProvider** property on the rule or rules that have generated the DAM.

2.2.6.5 PidTagRuleFolderEntryId

Type: **PtypBinary** ([MS-OXCDATA] section 2.11.1)

The **PidTagRuleFolderEntryId** property ([MS-OXPROPS] section 2.1009) MUST be set to the EntryID of the folder where the rule (4) that triggered the generation of this DAM is stored.

2.2.6.6 PidTagClientActions

Type: **PtypBinary** ([MS-OXCDATA] section 2.11.1)

The **PidTagClientActions** property ([MS-OXPROPS] section 2.694) is a binary buffer specifying the actions (3) the client is required to take on the message. The buffer MUST be packed according to the rule (4) action buffer format specified in section 2.2.5. The server is required to set values in this property according to the relevant actions (3) as they were set by the client when the rule (4) was created or changed by using the **RopModifyRules** ROP ([MS-OXCROPS] section 2.2.11.1). Note that the server can combine actions (3) from different rules (4) into one DAM, in which case the rule (4) actions (3) will be concatenated in the DAM's **PidTagClientActions** property by using the proper action (3) syntax specified in section 2.2.5.

2.2.6.7 PidTagRuleIds

Type: **PtypBinary** ([MS-OXCDATA] section 2.11.1)

The **PidTagRuleIds** property ([MS-OXPROPS] section 2.1011) is a buffer obtained by concatenating the **PidTagRuleId** (section 2.2.1.3.2.1) values (8 bytes each) from all the rules (4) that contributed actions (3) in the **PidTagClientActions** property ([MS-OXPROPS] section 2.694). The length of this binary property MUST be a multiple of 8 bytes.

2.2.6.8 PidTagDeferredActionMessageOriginalEntryId

Type: **PtypServerId** ([MS-OXCDATA] section 2.11.1)

The **PidTagDeferredActionMessageOriginalEntryId** property ([MS-OXPROPS] section 2.724) contains the server EntryID for the DAM message on the server. This property is set by the server when the DAM is created.

2.2.7 DEM Syntax

A DEM SHOULD be created by the server when an error is encountered while executing a rule (4). This process is specified in section 3.2.4.1.3. Extended rules (4) are not used in DEMs.

In addition to properties required on any message, as specified in [MS-OXCMSG] section 2.2.1, the following properties are specific to a DEM.

2.2.7.1 PidTagMessageClass

Type: **PtypString** (<u>[MS-OXCDATA]</u> section 2.11.1)

The **PidTagMessageClass** property ([MS-OXCMSG] section 2.2.1.3) MUST be set to "IPC.Microsoft Exchange 4.0.Deferred Error".

2.2.7.2 PidTagRuleError

Type: **PtypInteger32** ([MS-OXCDATA] section 2.11.1)

The **PidTagRuleError** property ([MS-OXPROPS] section 2.1008) MUST be set to one of the following values, indicating the cause of the error encountered during the execution of the rule (4).

Value	Meaning
0x0000001	Generic error that doesn't fall into any of the other categories.
0x00000002	Error opening the rules folder.
0x00000003	Error delivering the message.

Value	Meaning
0x00000004	Error while parsing the rule format.
0x00000005	Error processing the rule (4).
0x00000006	Error moving or copying the message to the destination folder.
0x00000007	Permission error moving or copying the message to the destination folder.
0x00000008	Error creating the DAM.
0x00000009	Error sending as another user.
0x0000000A	Error retrieving the reply template.
0x0000000B	Generic error while executing the rule (4) on the server.
0x000000C	Error processing rule (4) due to mailbox quotas.
0x000000D	Error processing the message due to the large number of recipients (2).
0x0000000E	Error copying or moving a message due to folder quotas.

2.2.7.3 PidTagRuleActionType

Type: **PtypInteger32** ([MS-OXCDATA] section 2.11.1)

The **PidTagRuleActionType** property ([MS-OXPROPS] section 2.1006) MUST be set to the **ActionType** field value (see section 2.2.5.1.1) of the action (3) in the rule (4) that failed or set to 0x00000000 if the failure is not specific to an action (3). Related property: **PidTagRuleActionNumber** (section 2.2.7.4).

2.2.7.4 PidTagRuleActionNumber

Type: **PtypInteger32** ([MS-OXCDATA] section 2.11.1)

The **PidTagRuleActionNumber** property ([MS-OXPROPS] section 2.1004) MUST be set to the zero-based index of the action (3) that failed or set to 0x00000000 if the failure is not specific to an action (3). (For example, if specific to an action (3), a property value of 0x00000000 means that the first action (3) failed, 0x00000001 means that the second action (3) failed.) The **ActionType** field value of the action (3) at this index MUST be the same value as the value of the **PidTagRuleActionType** property (section 2.2.7.3) in this DEM.

2.2.7.5 PidTagRuleProvider

Type: **PtypString** ([MS-OXCDATA] section 2.11.1)

The **PidTagRuleProvider** property (section <u>2.2.1.3.2.5</u>) MUST be set to the same value as the **PidTagRuleProvider** property on the rule or rules that have caused the DEM to be generated.

2.2.7.6 PidTagDamOriginalEntryId

Type: **PtypBinary** ([MS-OXCDATA] section 2.11.1)

The **PidTagDamOriginalEntryId** property (section 2.2.6.3) MUST be set to the EntryID of the message that was being processed by the server when this error was encountered (that is, the "delivered message").

2.2.7.7 PidTagRuleFolderEntryId

Type: **PtypBinary** ([MS-OXCDATA] section 2.11.1)

The **PidTagRuleFolderEntryId** property (section 2.2.6.5) MUST be set to the EntryID of the folder where the rule (4) that triggered the generation of this DEM is stored.

2.2.7.8 PidTagRuleId

Type: **PtypInteger64** ([MS-OXCDATA] section 2.11.1)

The **PidTagRuleId** (section 2.2.1.3.2.1) property MUST be set to the same value as the value of the **PidTagRuleId** property on the rule (4) that has generated this error.

3 Protocol Details

3.1 Client Details

3.1.1 Abstract Data Model

This section describes a conceptual model of possible data organization that an implementation maintains to participate in this protocol. The described organization is provided to facilitate the explanation of how the protocol behaves. This document does not mandate that implementations adhere to this model as long as their external behavior is consistent with that described in this document.

The following sections describe the high-level objects used in this protocol.

3.1.1.1 Rules Table

When manipulating or using standard rules, the client can keep an in-memory table representation of the rules (4). The client ensures that its representation of the rules table matches the server's representation.

3.1.1.2 Deferred Actions Contents Table

The client maintains a **contents table** that describes the DAMs and DEMs contained in the DAF. The client ensures that the rows in this table representing DAMs and DEMs are processed in a timely manner as specified in section 3.1.4.1.

3.1.2 Timers

None.

3.1.3 Initialization

Before sending any requests to the server, the client MUST have successfully logged on to the server using the **RopLogon** ROP ([MS-OXCROPS] section 2.2.3.1) and have a valid LogonID. Also, the client issuing the messages MUST have opened handles to the **messaging objects** used as parameters in the ROP request buffers, as specified section $\underline{2.2}$.

3.1.4 Higher-Layer Triggered Events

3.1.4.1 Processing DAMs and DEMs

If the messaging client creates any rules (4), the client SHOULD check the DAF for DAMs and DEMs placed in that folder and process the ones identified by the **PidTagRuleProvider** property value (section 2.2.1.3.2.5) the client supports. The DAF is a special folder that the server creates, as specified in section 3.2.1.3. The server places a message in the DAF either when it needs the client to perform an action (3) as a result of a client-side rule (DAM) or when it encounters a problem performing an action (3) of a server-side rule (DEM). When the server creates a DAM, it updates the **PidTagDeferredActionMessageOriginalEntryId** property (section 2.2.6.8), which is then used by the client in the **ServerEntryId** field of the **RopUpdateDeferredActionMessages** ROP request buffer (section 2.2.3).

After the client connects to the server, it inspects the contents of the DAF, as specified in see [MS-OXCFOLD] section 3.2.5.14, for new DAMs or DEMs. The client processes DAMs and DEMs as specified in the following subsections.

33 / 58

[MS-OXORULE] — v20110731 E-Mail Rules Protocol Specification

Copyright © 2011 Microsoft Corporation.

3.1.4.1.1 Processing a DAM

When processing a DAM, the client MUST first determine whether it has to process the DAM by inspecting the value of the **PidTagRuleProvider** property (section 2.2.7.5) on the DAM. If the value matches one of the rule provider strings the client supports, the client SHOULD process the DAM; otherwise, the client MUST ignore the DAM.

In addition to the **PidTagRuleProvider** property, when processing a DAM, the client can use any combination of the properties the server sets on the DAM as specified in section <u>2.2.6</u> to execute the the rule (4). In particular, the client MUST use the value of the **PidTagDamOriginalEntryId** property ([MS-OXPROPS] section 2.722) to identify the message it needs to take action (3) on, and it SHOULD use the value of the **PidTagClientActions** property ([MS-OXPROPS] section 2.694) to identify what actions (3) it needs to execute on the message.

After processing a DAM, the client MUST delete the DAM. For more details about how to delete a message, see [MS-OXCFOLD] section 2.2.11.

3.1.4.1.2 Processing a DEM

When processing a DEM, the client MUST first determine whether it has to process the DEM by inspecting the value of the **PidTagRuleProvider** property (section 2.2.7.5) on the DEM. If the value matches one of the rule provider strings the client supports, the client SHOULD process the DEM at its earliest convenience; otherwise, the client MUST ignore the DEM.

In addition to the **PidTagRuleProvider** property, when processing a DEM, the client can use any combination of the properties the server sets on the DEM as specified in section <u>2.2.7</u>. In particular, the client SHOULD use the value of the **PidTagRuleError** property (section <u>2.2.7.2</u>) to identify what error occurred, and it SHOULD use the values of the **PidTagRuleFolderEntryId** (section <u>2.2.7.7</u>) and **PidTagRuleId** (section <u>2.2.7.8</u>) properties if it needs to get more information from the rules table about the rule (4) that failed and return that information to the higher levels.

As a result of processing the DEM, the client SHOULD display an error to the user or take programmatic action (3) as a result of a rule (4) in error.

After processing a DEM, the messaging client MUST delete the DEM. For more details about how to delete a message, see [MS-OXCFOLD] section 2.2.11.

3.1.4.2 Retrieving Existing Rules

When a higher layer needs to inspect the standard rules or needs to display these rules (4) to the user, the messaging client MUST retrieve the rules (4) from the server using the **RopGetRulesTable ROP request** ([MS-OXCROPS] section 2.2.11.2) as specified in section 2.2.2. The higher level MUST use the returned table handle, as described in [MS-OXCTABL] section 1.5, to access rule (4) properties.

The table returned by the **RopGetRulesTable** ROP contains one rule (4) per row. The columns available in this table are the properties specified in section 2.2.1.3.2, and their values are the same as those the client set previously using a **RopModifyRules** ROP request ([MS-OXCROPS] section 2.2.11.1). If there isn't a value stored on the server for one of the rule (4) property columns, then when the client retrieves the rule (4) via a **RopGetRulesTable** ROP request, the server returns either a default value or an error for that column; which default values or errors are determined by the server implementation.

When a higher layer needs to inspect the extended rules or needs to display the extended rules to the user, the messaging client MUST retrieve the FAI contents table of the folder of interest and restrict the folder where the value of the **PidTagMessageClass** property (section 2.2.7.1) is equal

to "IPM.ExtendedRules.Message". For more details about retrieving an FAI contents table and restricting a table, see [MS-OXCFOLD] section 3.1.4.10 and [MS-OXCTABL] section 2.2.2.4.

3.1.4.3 Adding, Modifying, or Deleting Rules

This section describes the process of adding, modifying or deleting rules (4).

3.1.4.3.1 Adding, Modifying or Deleting Standard Rules

When the messaging client needs to modify standard rules as a result of user interaction, it MUST do so using a **RopModifyRules** ROP request ([MS-OXCROPS] section 2.2.11.1), as specified in section 2.2.1.<7>

When adding a standard rule, the client MUST NOT set a value for the **PidTagRuleId** property (section 2.2.7.8) and MUST set values for the **PidTagRuleProvider** (section 2.2.7.5), **PidTagRuleCondition** ([MS-OXPROPS] section 2.1007), and **PidTagRuleActions** ([MS-OXPROPS] section 2.1005) properties on each rule (4) in the ROP request buffer. The client MAY set values for the **PidTagRuleUserFlags** ([MS-OXPROPS] section 2.1025) and **PidTagRuleProviderData** (section 2.2.1.3.2.8) properties for storing additional data. The client SHOULD send values for the other properties specified in section 2.2.1.3.2 in the ROP request buffer.

When modifying a standard rule, the client MUST send values for the **PidTagRuleId** property and MUST send values for properties that are to be changed, as specified in section 2.2.1.3.2.

When deleting a standard rule, the client MUST only send the value of the **PidTagRuleId** property in the ROP request buffer.

3.1.4.3.2 Adding, Modifying or Deleting Extended Rules

To add, modify, or delete an extended rule, a messaging client adds, modifies, or deletes the FAI message representing that rule (4) respectively. The messaging client uses standard message operations, as specified in [MS-OXCMSG] section 3.1.4.

When adding an extended rule, the client MUST set values for the PidTagRuleMessageName ([MS-OXPROPS] section 2.1014), PidTagRuleMessageProvider ([MS-OXPROPS] section 2.1015), PidTagExtendedRuleMessageCondition, ([MS-OXPROPS] section 2.754), and PidTagExtendedRuleMessageActions ([MS-OXPROPS] section 2.753) properties for each rule (4) on the FAI message representing that rule (4). The client MAY set values for the PidTagRuleMessageUserFlags ([MS-OXPROPS] section 2.1019) and PidTagRuleMessageProviderData ([MS-OXPROPS] section 2.1016) properties for storing additional data. The client SHOULD set values for the other properties on the FAI message, as specified in section 2.2.4.1.

When modifying an extended rule, the client MUST send values for properties that are to be changed, as specified in section $\underline{2.2.4.1}$.

When deleting an extended rule, the client MUST delete the FAI message representing that rule (4).

3.1.4.3.3 Public Folder Rules Considerations

The client MUST limit the conditions and actions (3) that are available for public folders to serverside rules by only using rule (4) actions (3) that can be executed by the server.

3.1.4.3.4 Client-Specific Rule Metadata Storage

The client can choose to implement richer rules (4) functionality than provided by the server (for example, rules (4) that are evaluated when sending a message). The client can also store additional rules (4) metadata that is opaque to the server. If the client does have metadata associated with rules (4) in the rules table, the client MUST store this metadata in a **Rule FAI message** stored in the **Inbox folder**, as specified in [MS-OXOSFLD].

The Rule FAI message is an FAI message, as specified in [MS-OXCMSG]. The client MUST create (or open, if already present) the Rule FAI message in the Inbox folder. This message MUST be identified by the values of its PidTagSubject ([MS-OXPROPS] section 2.1099) and PidTagMessageClass ([MS-OXPROPS] section 2.848) properties as follows: the value of the PidTagMessageClass property MUST be set to "IPM.RuleOrganizer"; the value of the PidTagSubject property MUST be set to "Outlook Rules Organizer".

Other properties on the Rule FAI message are up to the client application and MUST be treated by the server as opaque. <8>

3.1.4.3.5 Creating a Reply Template

Before creating a rule (4) that has an "OP_REPLY" or "OP_OOF_REPLY" value for the **ActionType** field, the client MUST first create a Reply template FAI message in the same folder as the rule (4).

The following steps specify how to create a Reply template:

- 1. Create a new FAI message in the folder.
- 2. Set the value of the **PidTagMessageClass** property ([MS-OXPROPS] section 2.848) to a string that has the prefix "IPM.Note.rules.ReplyTemplate." (for "OP_REPLY" values) or "IPM.Note.rules.OOFTemplate." (for "OP OOF REPLY" values).
- 3. Set the value of the **PidTagReplyTemplateId** property ([MS-OXPROPS] section 2.976) with a newly generated GUID.
- 4. Set the value of **PidTagSubject** property (<a>[MS-OXPROPS] section 2.1099), the text of the message, and other message properties as desired.
- Save the newly created message.
- 6. Get the value of the MID, as specified in [MS-OXCDATA] section 2.2.1.2, and FID, as specified in [MS-OXCDATA] section 2.2.1.1, from the saved message.

The value of the **PidTagReplyTemplateId** property ([MS-OXPROPS] section 2.976) generated by the client at step 3 is the value used by the **ReplyTemplateGUID** field in the Reply **ActionData** buffer specified in section 2.2.5.1.3.2.

For more details about creating and working with FAI messages, see [MS-OXCFOLD] and [MS-OXCMSG].

3.1.4.4 Downloading a Message to a Different Store

The messaging client can download or move a message from the server to a different store. This can be accomplished by retrieving the properties on the message, creating a new message with these properties, saving the message on a different store, and deleting the message on the original store. As a result, the EntryID that uniquely identifies this message in the messaging system can change.

If the client changes the EntryID of a message that has the **PidTagHasDeferredActionMessages** property ([MS-OXPROPS] section 2.777) set to TRUE, the client MUST send a

RopUpdateDeferredActionMessages ROP ([MS-OXCROPS] section 2.2.11.3) to the server as specified in section $\underline{2.2.3}$, informing the server of the EntryID change, as soon as the EntryID of the DAM has been updated on the client.

3.1.5 Message Processing Events and Sequencing Rules

The messages specified in section 2.2 of this protocol are all sent by the client. The client processes the ROP response buffer associated with each message it sends as specified in section 2.2.1.2, section 2.2.2.2, and section 2.2.3.2. For more information on processing ROPs associated with rules (4), see [MS-OXCROPS] section 2.2.11.

3.1.6 Timer Events

None.

3.1.7 Other Local Events

None.

3.2 Server Details

3.2.1 Abstract Data Model

This section describes a conceptual model of possible data organization that an implementation maintains to participate in this protocol. The described organization is provided to facilitate the explanation of how the protocol behaves. This document does not mandate that implementations adhere to this model as long as their external behavior is consistent with that described in this document.

3.2.1.1 Rules Table

The server MUST store all rules created or modified successfully by the client and return them to the client in the form of a rules table when requested. The server MUST also parse the rules (4) set on each folder according to the syntax specified in section 2.2.1 and evaluate and execute these rules (4) when messages are delivered to that folder.

3.2.1.2 Out of Office State

While the mailbox is in an Out of Office state, for any rule (4) that has the **ST_KEEP_OOF_HIST** flag, as specified in , set in the **PidTagRuleState** property ([MS-OXPROPS] section 2.1024), the server SHOULD only execute the rule (4) once, and SHOULD NOT execute the action (3) more than once for any specific recipient (recipient in this case is the recipient (2) of the OOF message that is triggered by the rule (4)). The server is responsible for maintaining the recipient (2) information needed to implement this functionality. See [MS-OXWOOF] for more information about Out of Office.

3.2.1.3 The DAF

The messaging server MUST create a DAF as specified in [MS-OXOSFLD] section 3.1.4.1. The DAF SHOULD support notifications on its contents table object (as specified in [MS-OXCNOTIF]).

The server MUST place all DAMs and DEMs that it creates as a result of running any rule (4) in any folder into the DAF.

3.2.2 Timers

None.

3.2.3 Initialization

Prior to any client connecting to a mailbox, the server MUST ensure that the DAF has been created for that mailbox according to the specification in [MS-OXOSFLD] section 3.1.4.1. If a DAF for a mailbox has not been created or has not been found, then client-side rules and DEMs will not be processed by the client.

3.2.4 Higher-Layer Triggered Events

3.2.4.1 Message Delivery to a Folder

When a message is delivered to a private mailbox folder (or is posted to a public folder), the messaging server SHOULD evaluate the rules (4) that apply to the folder where the message was delivered <9>. Note that it is possible for a rule (4) to move the message to a folder where a different set of rules (4) exist, in which case the server applies rules (4) recursively on the incoming message. Subsequent rules (4) in the original folder MUST continue to execute on the moved message.

For each message delivered to a folder, the server evaluates each rule (4) in that folder in increasing order of the value of the **PidTagRuleSequence** property ([MS-OXPROPS] section 2.1023) in each rule (4). If two or more rules (4) have the same value for the **PidTagRuleSequence**, the order in which the server evaluates these rules (4) is not defined.

The server MUST only evaluate rules (4) that are enabled; that is, rules (4) that have the **ST_ENABLED** flag set in the **PidTagRuleState** property ([MS-OXPROPS] section 2.1024).

The server MUST evaluate rules (4) that have the **ST_ONLY_WHEN_OOF** flag set in the **PidTagRuleState** property only when the mailbox is in an OOF state as specified in [MS-OXWOOF] section 2.2.4.1.

When executing a rule (4) whose condition evaluates to "TRUE" as per the restriction (2) in the **PidTagRuleCondition** property ([MS-OXPROPS] section 2.1007), then the server MUST either perform the actions (3) specified in the **PidTagRuleActions** property ([MS-OXPROPS] section 2.1005) associated with that rule (4) (in the case of a server-side rule) or generate a DAM for the client to process as specified in section 3.2.4.1.2. Following is a description of what the server does when it executes each action (3) type, as specified in section 2.2.5.1.1, for an incoming message:

- "OP_MOVE": The server MUST place a copy of the message in the folder specified in the action buffer structure and delete the original message; if multiple "OP_MOVE" operations apply to the same message, the server SHOULD create multiple copies of the message and then delete the original message.
- "OP_COPY": The server MUST place a copy of the message in the folder specified in the action buffer structure.
- "OP_REPLY": The server MUST use properties from the reply template (for example, body text properties, recipients (2) on the template) and from the original message (for example, the sender of the message) to create a reply to the message and then send the reply. The server MUST NOT send a reply if the **PidTagAutoResponseSuppress** property ([MS-OXPROPS] section 2.674) on the message that has the 0x00000020 bit set. For more information on suppression of automatic replies, see [MS-OXCMAIL] section 2.2.3.2.14. The server SHOULD also avoid sending replies to automatically generated messages, which are identified by the

PidTagAutoForwarded property ([MS-OXPROPS] section 2.672), to avoid generating endless autoreply loops.

- "OP_OOF_REPLY": The server MUST behave as specified for the "OP_REPLY" action (3). In addition, the server SHOULD set the value of the PidTagMessageClass string property ([MS-OXPROPS] section 2.848) on the reply message to "IPM.Note.rules.OOFTemplate".<10> The server MUST NOT send a reply if the PidTagAutoResponseSuppress property on the message has the 0x00000010 bit set. For more information on suppression of automatic replies, see [MS-OXCMAIL] section 2.2.3.2.14.
- "OP_DEFER_ACTION": The server MUST generate a DAM as specified in section 3.2.4.1.2. The server MUST also set the PidTagHasDeferredActionMessages property ([MS-OXPROPS] section 2.777) to "TRUE" on the message.
- "OP_FORWARD": The server MUST forward the message to the recipients (2) specified in the action buffer structure (except for messages forwarded to the sender. Messages forwarded to oneself MUST NOT be sent.).
- "OP_DELEGATE": the server MUST resend the message to the recipients (2) specified in the action buffer structure. The server also MUST set the values of the following properties to match the current user's properties in the address book:
 - ■The **PidTagReceivedRepresentingEntryId** property ([MS-OXPROPS] section 2.951) MUST be set to the same value as the mailbox user's **PidTagEntryId** property ([MS-OXPROPS] section 2.744).
 - ■The **PidTagReceivedRepresentingAddressType** property ([MS-OXPROPS] section 2.949) MUST be set to the same value as the mailbox user's **PidTagAddressType** property ([MS-OXPROPS] section 2.634).
 - ■The **PidTagReceivedRepresentingEmailAddress** property ([MS-OXPROPS] section 2.950) MUST be set to the same value as the mailbox user's **PidTagEmailAddress** property ([MS-OXPROPS] section 2.742).
 - •The**PidTagReceivedRepresentingName** property ([MS-OXPROPS] section 2.953) MUST be set to the same value as the mailbox user's **PidTagDisplayName** property ([MS-OXPROPS] section 2.737).
 - ■The **PidTagReceivedRepresentingSearchKey** property ([MS-OXPROPS] section 2.954) MUST be set to the same value as the mailbox user's **PidTagSearchKey** property ([MS-OXPROPS] section 2.1058).
 - ■The **PidTagDelegatedByRule** property ([MS-OXPROPS] section 2.729) MUST be set to "TRUE".
- "OP_BOUNCE": The server MUST send a reply message to the sender detailing why the sender's message couldn't be delivered to the user's mailbox; the message MUST NOT appear in the user's mailbox.
- "OP_TAG": The server MUST set on the message the property specified in the action buffer structure.
- "OP_DELETE": The server MUST delete the message. The server MUST stop evaluating subsequent rules (4) on the message except for Out of Office rules.
- "OP_MARK_AS_READ": the server MUST set the MSGFLAG_READ flag (0x00000001) in the PidTagMessageFlags property ([MS-OXPROPS] section 2.852) on the message.

If the server fails to execute a rule (4) action (3), the server MUST generate a DEM as specified in section 3.2.4.1.3.

3.2.4.1.1 Out of Office Rules Processing

The server evaluates and executes Out of Office rules only when the mailbox is in an Out of Office state, as specified in [MS-OXWOOF] section 2.2.4.1.

If a rule (4) has the **ST_KEEP_OOF_HIST** flag set in the **PidTagRuleState** property (section 2.2.1.3.2.3), the server MUST keep a history of recipients for that rule (4) and check whether the sender of the delivered message appears in the list for that rule (4). If the sender is on the list, the server MUST NOT evaluate the rule (4). If not and the rule (4) condition evaluates to "TRUE", the server MUST add the sender to the list of recipients (2) for the rule (4) in addition to executing the rule (4) action (3). If the rule (4) condition evaluates to "FALSE", no additional action (3) needs to be taken.

3.2.4.1.1.1 Interaction Between ST_ONLY_WHEN_OOF and ST_EXIT_LEVEL Flags

When the Out of Office state is set on the mailbox (as specified in [MS-OXWOOF]), and a rule (4) condition evaluates to "TRUE", and:

• the rule (4) has the ST_EXIT_LEVEL flag specified in section 2.2.1.3.2.3 set and does not have the ST_ONLY_WHEN_OOF flag specified in section 2.2.1.3.2.3 set, then the server MUST NOT evaluate subsequent rules (4) that do not have the ST_ONLY_WHEN_OOF flag set and MUST evaluate subsequent rules (4) that have the ST_ONLY_WHEN_OOF flag set.

Or,

 the rule (4) has both the ST_EXIT_LEVEL and ST_ONLY_WHEN_OOF flags set, the server MUST NOT evaluate any subsequent rules (4) that do not have the ST_ONLY_WHEN_OOF flag set

3.2.4.1.2 Generating a DAM

A server MUST generate a DAM when a rule (4) condition evaluates to "TRUE" but the server cannot perform the actions (3) specified in the rule (4). When the server generates DAMs for a message, the server MUST set the value of the **PidTagHasDeferredActionMessages** property ([MS-OXPROPS] section 2.777) on the message to "TRUE".

The server MUST generate the DAM in the following manner:

- Create a new message (DAM) in the DAF.
- Set the property values on the DAM as specified in section 2.2.6.
- Save the DAM.

The server can pack information about more than one "OP_DEFER_ACTION" actions (3), as specified in section 2.2.5.1.1, for any given message into one DAM. The server SHOULD do this when there are more than one "OP_DEFER_ACTION" actions (3) that belong to the same rule provider. The server MUST generate separate DAMs for "OP_DEFER_ACTION" actions (3) that belong to separate rule providers.

3.2.4.1.3 Handling Errors During Rule Processing (Creating a DEM)

A server SHOULD generate a DEM when it encounters an error processing a rule (4) on an incoming message. The server SHOULD also generate a DEM if it fails to create a DAM for a specific rule (4).

The server MUST generate the DEM in the following manner:

- Create a new message (DEM) in the DAF.
- Set the property values on the DEM as specified in section <u>2.2.7</u>.
- Save the DEM.

The first time the server finds a server-side rule to be in error and has generated a DEM for it, the server SHOULD set the **ST_ERROR** flag in the **PidTagRuleState** property ([MS-OXPROPS] section 2.1024) of that rule (4). Examination of the **ST_ERROR** flag on subsequent operations is used to prevent creating multiple DEMs with the same error information.

3.2.4.2 Entering and Exiting the Out of Office State

When the mailbox enters the Out of Office state as specified in [MS-OXWOOF] section 2.2.4.1, the server MUST start processing rules (4) marked with the **ST_ONLY_WHEN_OOF** flag in the **PidTagRuleState** property ([MS-OXPROPS] section 2.1024). The server MUST also keep a list for rules (4) that have the **ST_KEEP_OOF_HIST** flag in the **PidTagRuleState** property specified in section 3.2.1.2.

When the mailbox exits the Out of Office state, the server MUST stop processing rules (4) marked with the **ST_ONLY_WHEN_OOF** flag in the **PidTagRuleState** property and clear the list for all rules (4) as specified in section 3.2.1.2.

3.2.4.3 Server-Side Rules Change

The server can implement a user interface (for example, a server implementation of a mail client) that allows the user to modify all or some rules (4). Since the functionality provided by the standard mail client can exceed the functionality provided by the server as explained in section 3.1.4.3.4, if the server modifies any rules (4) as a result of user interaction, the server MUST also delete the client-specific Rule FAI message specified in section 3.1.4.3.4. The server SHOULD warn the user making the change that doing so might lead to loss of specific rule (4) functionality implemented by the standard client.

3.2.5 Message Processing Events and Sequencing Rules

The following events are processed by a messaging server implementing this protocol. Note there is no particular sequence required for the ROP processing, other than that the server MUST send back a matching response for each ROP request sent by the client, as specified in [MS-OXCROPS].

3.2.5.1 Processing RopModifyRules

When receiving a **RopModifyRules** ROP request ([MS-OXCROPS] section 2.2.11.1), the server MUST parse the request according to the syntax specified in section 2.2.1. If the server encounters an error while parsing the request buffer, or if any data in the request buffer is incorrect, the server MUST return an error in the **ReturnValue** field in the response buffer.

If the server successfully parses the data in the request buffer and is able to process all requests for adding, modifying, and deleting rules (4) present in the request buffer, the server MUST return 0x00000000 as the value of the **ReturnValue** field in the response buffer. The server MUST assign

a value for the **PidTagRuleId** property (section 2.2.7.8) for each rule (4) that has been added by the **RopModifyRules** ROP request. The value of the **PidTagRuleId** property on each rule (4) MUST be unique in that folder. The server SHOULD also start using the newly modified rules (4) when processing messages delivered to that folder as soon as it successfully processes the **RopModifyRules** ROP request.

The server can limit the number of rules (4) it allows a client to save on a folder. If the client attempts to create more rules (4) than allowed by the server, the server MUST return an appropriate error code in the **ReturnValue** field as specified in [MS-OXCDATA] section 2.4, in the return buffer (see [MS-OXCROPS] section 2.2.11.1).

The server MUST also update the value of the **PidTagHasRules** property ([MS-OXPROPS] section 2.779) when rules (4) change on a folder. The value of this property MUST be set to "TRUE" if any rules (4) are set in that folder and to "FALSE" otherwise.

3.2.5.2 Processing RopGetRulesTable

When receiving a **RopGetRulesTable** ROP request ([MS-OXCROPS] section 2.2.11.2), the server MUST parse the request according to the syntax specified in section 2.2.2. If the server encounters an error parsing the request buffer, or if any data in the request buffer is incorrect, the server MUST return an error in the **ReturnValue** field of the ROP response buffer. A list of common error return values are described in [MS-OXCDATA] section 2.4.

If the server successfully parses the data in the ROP request buffer, it MUST return 0x00000000 as the value of the **ReturnValue** field in the response buffer and MUST return a valid table handle through which the client can access the folder rules (4) using table specific ROPs defined in [MS-OXCTABL].

3.2.5.3 Processing RopUpdateDeferredActionMessages

When receiving a **RopUpdateDeferredActionMessages** ROP request ([MS-OXCROPS] section 2.2.11.3), the server MUST parse the request according to the syntax specified in section 2.2.3. If the server encounters an error parsing the ROP request buffer, or if any data in the request buffer is incorrect, the server MUST return an error in the **ReturnValue** field of the ROP response buffer. For a list of common error return values, see [MS-OXCDATA] section 2.4.

If the server successfully parses the data in the ROP request buffer, it MUST return 0x000000000 as the value of the **ReturnValue** field in the response buffer. The server also MUST find all DAMs that have the value of the **PidTagDeferredActionMessageOriginalEntryId** property (section 2.2.6.8) equal to the value in the **ServerEntryId** field of the **RopUpdateDeferredActionMessages** ROP request buffer, as specified in section 2.2.3. The server MUST then change the value of the **PidTagDeferredActionMessageOriginalEntryId** property on each DAM it finds to the value passed in the **ClientEntryId** field of the same ROP request buffer. The server MUST also set the value of the **PidTagDamBackPatched** property (section 2.2.6.2) to "TRUE" on any DAM that it changed.

3.2.6 Timer Events

None.

3.2.7 Other Local Events

None.

4 Protocol Examples

Starting with a "clean" folder (that is, a folder with no rules (4)), here is a sample sequence of ROP request buffers and ROP response buffers that a client and a server might exchange. Note that the examples listed here only show the relevant portions of the specified ROPs; this is not the final byte sequence that gets transmitted over the wire. Also note that the data for a multibyte field appear in little-endian format, with the bytes in the field presented from least significant to most significant. Generally speaking, these ROP request buffers are packed with other ROP request buffers, compressed and packed in one or more remote procedure calls (RPCs) as described in [MS-OXCROPS]. These examples assume the client has already successfully logged on to the server and opened the folder on which it will modify the rules (4)

Examples in this section use the following format for byte sequences:

```
0080: 45 4d 53 4d 44 42 2e 44-4c 4c 00 00 00 00 00 00
```

The value at the far left is the offset of the following bytes into the buffer, expressed in hexadecimal notation. Following the offset is a series of up to 16 bytes, with each two-character sequence describing the value of one byte in hexadecimal notation. Here, for example, the byte "53" (01010011) is located 0x82 bytes (130 bytes) from the beginning of the buffer. The dash between the eighth byte ("44") and the ninth byte ("4c") has no semantic value and serves only to distinguish the eight-byte boundary for readability purposes.

Such a byte sequence is then followed by one or more lines interpreting it. In larger examples the byte sequence is shown once in its entirety and then repeated in smaller chunks, with each smaller chunk interpreted separately.

The following example shows how a property tag and its property value are represented in a buffer and interpreted directly from it (according to the **PropertyValue** structure format described in [MS-OXCDATA]). The data appears in the buffer in little-endian format.

```
0021: 03 00 76 66 0a 00 00-00
```

PropertyTag: 0x66760003 (PidTagRuleSequence (section 2.2.1.3.2.2))

PropertyValue: 10

Generally speaking, interpreted values will be shown in their native format, interpreted from the raw byte sequence as described in the specific section. Here, the byte sequence "0a 00 00 00" has been interpreted as a **ULONG** ([MS-DTYP]) with a value of 10 although the type of the **PidTagRuleSequence** property is **PtypInteger32** ([MS-OXCDATA] section 2.11.1.4).

4.1 Adding a New Rule

In this example, a user wants to add a rule (4) to move e-mail messages to a folder named "X" when the subject contains the phrase "Project X". The client sends a **RopModifyRules** ROP request ([MS-OXCROPS] section 2.2.11.1), in the buffer format specified in section 2.2.1.

4.1.1 Client Request Buffer

A complete ROP request buffer in this example would appear as follows.

```
0000: 41 00 01 00 01 00 01 08-00 1f 00 82 66 50 00 72
0010: 00 6f 00 6a 00 65 00 63-00 74 00 20 00 58 00 00
0020: 00 03 00 76 66 0a 00 00-00 03 00 77 66 01 00 00
0030: 00 fd 00 79 66 03 01 00-01 00 1f 00 37 00 1f 00
0040: 37 00 50 00 72 00 6f 00-6a 00 65 00 63 00 74 00
0050: 20 00 58 00 00 00 fe 00-80 66 01 00 d0 00 01 00
0060: 00 00 00 00 00 00 01-ad 00 00 00 00 38 al
0070: bb 10 05 e5 10 1a a1 bb-08 00 2b 2a 56 c2 00 00
0080: 45 4d 53 4d 44 42 2e 44-4c 4c 00 00 00 00 00 00
0090: 00 00 1b 55 fa 20 aa 66-11 cb 9b c8 00 aa 00 2f
00a0: c4 5a 0c 00 00 00 4f 4c-45 58 44 4f 47 31 32 00
00b0: 2f 6f 3d 46 69 72 73 74-4f 72 67 61 6e 69 7a 61
00c0: 74 69 6f 6e 2f 6f 75 3d-45 78 63 68 61 6e 67 65
00d0: 20 41 64 6d 69 6e 69 73-74 72 61 74 69 76 65 20
00e0: 47 72 6f 75 70 20 28 46-59 44 49 42 4f 48 46 32
00f0: 33 53 50 44 4c 54 29 2f-63 6e 3d 52 65 63 69 70
0100: 69 65 6e 74 73 2f 63 6e-3d 74 65 72 72 79 6d 61
0110: 68 44 31 32 2d 31 00 15-00 01 04 00 00 00 01 72
0120: 00 0c 00 00 00 00 00 00-00 00 00 00 00 1f 00
0130: 81 66 52 00 75 00 6c 00-65 00 4f 00 72 00 67 00
0140: 61 00 6e 00 69 00 7a 00-65 00 72 00 00 00 03 00
0150: 83 66 00 00 00 00 02 01-84 66 10 00 01 00 00 00
0160: 01 00 00 00 55 55 55 55-d1 44 e3 40
```

The first six bytes refer to the **RopId**, **LogonId**, **InputHandleIndex**, **ModifyRulesFlags**, and **RulesCount** fields of the **RopModifyRules** format as described in [MS-OXCROPS] section 2.2.11.1.

0000: 41 00 01 00 01 00

RopId: 0x41 (**RopModifyRules**)

LogonId: 0x00

InputHandleIndex: 0x01 ModifyRulesFlags: 0x00

RulesCount: 0x0001

The first and only **RuleData** structure for this request begins at byte 0x0006. The next 3 bytes are the **RuleDataFlags** and **PropertyValueCount** fields:

0006: 01 08 00

RuleDataFlags: 0x01 (ROW_ADD)

PropertyValueCount: 0x0008

The first of the eight **TaggedPropertyValues** fields begin at byte 0x0009. They are summarized below. For more information on the **PropertyValue** structure format, see [MS-OXCDATA] section 2.11.2.

44 / 58

[MS-OXORULE] — v20110731 E-Mail Rules Protocol Specification

Copyright © 2011 Microsoft Corporation.

Release: Sunday, July 31, 2011

```
0009: 1f 00 82 66 50 00 72 00-6f 00 6a 00 65 00 63-00 0019: 74 00 20 00 58 00 00 00
```

PropertyTag: 0x6682001f (PidTagRuleName (section 2.2.1.3.2.4))

PropertyValue: Unicode string: "Project X"

```
0021: 03 00 76 66 0a 00 00-00
```

PropertyTag: 0x66760003 (**PidTagRuleSequence** (section <u>2.2.1.3.2.2</u>))

PropertyValue: 0x0000000a

```
0029: 03 00 77 66 01 00 00-00
```

PropertyTag: 0x66770003 (PidTagRuleState (section 2.2.1.3.2.3))

PropertyValue: 0x00000001 (ST_ENABLED)

```
0031: fd 00 79 66 03 01 00 01-00 1f 00 37 00 1f 00 37 0041: 00 50 00 72 00 6f 00 6a-00 65 00 63 00 74 00 20 0051: 00 58 00 00
```

PropertyTag: 0x667900fd (**PidTagRuleCondition** (section 2.2.1.3.2.9))

PropertyValue: "RES_CONTENT" condition, **FuzzyLevel** of 0x00010001 (FL_SUBSTRING | FL_IGNORECASE), where **PropertyTag** 0x0037001f (**PidTagSubject** ([MS-OXPROPS] section 2.1099) contains "Project X". For more information, see section 2.2.1.

PropertyTag: 0x668000fe (PidTagRuleActions (section 2.2.1.3.2.10))

PropertyValue: 0x0001 actions (3), 0x00d0 bytes long, to **ActionType** is 0x01 ("OP_MOVE"), **ActionFlavor** is 0x00000000, **ActionFlags** is 0x00000000, **FolderInThisStore** is 0x01, followed

by a **StoreEID** 0xad bytes long, followed by a **FolderEID** 0x15 bytes long. For more details, see section 2.2.5.

```
012e: 1f 00 81 66 52 00 75 00-6c 00 65 00 4f 00 72 00 013e: 67 00 61 00 6e 00 69 00-7a 00 65 00 72 00 00 00
```

PropertyTag: 0x6681001f (**PidTagRuleProvider** (section <u>2.2.1.3.2.5</u>))

PropertyValue: Unicode string: "RuleOrganizer"

```
014e: 03 00 83 66 00 00 00 00
```

PropertyTag: 0x66830003 (**PidTagRuleLevel** (section <u>2.2.1.3.2.6</u>))

PropertyValue: 0x00000000

```
0156: 02 01 84 66 10 00 01 00-00 00 01 00 00 00 55 55 0166: 55 55 d1 44 e3 40
```

PropertyTag: 0x66840102 (PidTagRuleProviderData (section 2.2.1.3.2.8)

PropertyValue: BLOB, 0x0010 bytes long, set by the client.

4.1.2 Server Responds to Client Request

A complete ROP response buffer in this example would appear as follows.

```
0000: 41 01 00 00 00 00
```

ROPid: 0x41 (**RopModifyRules** ([MS-OXCROPS] section 2.2.11.1))

InputHandleIndex: 0x01

ReturnValue: 0x00000000. This response indicates the client has successfully created the rule (4).

4.2 Displaying Rules to the User

In this example, a client is required to display a list of active rules (4) on a folder to a user. The client sends a **RopGetRulesTable** ROP request ([MS-OXCROPS] section 2.2.11.2), using the buffer format specified in section 2.2.2. The client also sends **RopSetColumns** ([MS-OXCROPS] section 2.2.5.1) and **RopQueryRows** ROP requests ([MS-OXCROPS] section 2.2.5.4), using the buffer format described in [MS-OXCROPS] and [MS-OXCTABL].

4.2.1 Client Request for a Rules Table

A complete ROP request buffer to request a rules table would appear as follows.

```
0000: 3f 00 00 01 40
```

RopId: 0x3f (**RopGetRulesTable** ([MS-OXCROPS] section 2.2.11.2))

LogonId: 0x00

InputHandleIndex: 0x00
OutputHandleIndex: 0x01

TableFlags: 0x40 (specifying a Unicode table)

The client can also simultaneously send other ROP request buffers (in the same RPC) to format the table or to get rows from it. These further requests can reference the **OutputHandleIndex** field (1 in this example) to specify the table to act on. For more information, see [MS-OXCROPS] and [MS-OXCDATA].

In this case, to format the table and read its rows, the client also sends a **RopSetColumns** ROP request ([MS-OXCROPS] section 2.2.5.1):

```
0000: 12 00 01 00 03 00 14 00-74 66 02 01 84 66 1f 00 0010: 82 66
```

RopId: 0x12 (RopSetColumns)

LogonId: 0x00

InputHandleIndex: 0x01
WantAsync: 0x00 (Wait)
PropertyTagCount: 3

PropertyTag1: 0x66740014 (**PidTagRuleId** ([MS-OXPROPS] section 2.1010))

PropertyTag2: 0x66840102 (PidTagRuleProviderData (section 2.2.1.3.2.8))

PropertyTag3: 0x6682001f (PidTagRuleName ([MS-OXPROPS] section 2.1020))

The client also sends a **RopQueryRows** ROP request ([MS-OXCROPS] section 2.2.5.4) to gather rows from the table.

```
0000: 15 00 01 00 01 32 00
```

RopId: 0x15 (**RopQueryRows**)

LogonId: 0

InputHandleIndex: 1

WantCurrentRow: "FALSE" (Advance)

WantForwardRead: "TRUE" (forward reading)

RowCount: 50

In this example, the handle array at the end of the RPC contains the following bytes.

```
0000: 23 02 00 00 ff ff ff ff
```

HandleIndex 0: 0x00000223

HandleIndex 1: 0xffffffff

Note that the <code>HandleIndex[0]</code> field is referenced only in the <code>RopGetRulesTable</code> ROP request – it refers to a table handle previously returned by the <code>RopOpenFolder</code> ROP (<code>[MS-OXCROPS]</code> section 2.2.4.1) (the Inbox, for example). The <code>HandleIndex[1]</code> field is referenced by the <code>RopGetRulesTable</code> (as the new rules table index), the <code>RopSetColumns</code> (as the referenced table) and <code>RopQueryRows</code> (as the referenced table) ROP calls. The actual server handle does not yet exist, so the client fills in <code>Oxffffffff</code> temporarily.

4.2.2 Server Responds to Client Requests

The client has sent three separate ROP request buffers (**RopGetRulesTable** ([MS-OXCROPS] section 2.2.11.2), **RopSetColumns** ([MS-OXCROPS] section 2.2.5.1), and **RopQueryRows** ([MS-OXCROPS] section 2.2.5.4)), and the server responds with three ROP response buffers:

```
0000: 3f 01 00 00 00 00
```

RopId: 0x3f (RopGetRulesTable)

InputHandleIndex: 1

ReturnValue: 0x00000000. This response indicates the client has successfully gotten a handle to the rules table for the specified folder.

```
0000: 12 01 00 00 00 00 00
```

RopId: 0x12 (RopSetColumns)

InputHandleIndex: 1

ReturnValue: 0x000000000. This response indicates the client has successfully set the columns of the rules table.

CompletionStatus: 0x00 (TBLSTAT_COMPLETE) [MS-OXCTABL] section 2.2.2.1.3

The response to the **RopQueryRows** ROP request buffer is slightly more verbose:

```
0000: 15 01 00 00 00 00 02 01-00 00 01 00 00 01 3f 0010: f8 56 10 00 01 00 00 00-01 00 00 00 55 55 55 55 0020: d1 44 e3 40 50 00 72 00-6f 00 6a 00 65 00 63 00 0030: 74 00 20 00 58 00 00 00
```

The first nine bytes of a **RopQueryRows ROP** response contain data about the response:

RopId: 0x15 (**RopQueryRows**)

InputHandleIndex: 1

ReturnValue: 0x00000000. This response indicates the RopQueryRows ROP call was successful.

Bookmark: 0x02 (BOOKMARK_END ([MS-OXCTABL] section 2.2.2.1.1))

RowCount: 1

This is followed by the row property array beginning at byte 0x0009, which in this example contains one row (indicated by the **RowCount** field). It is not possible to interpret this response without the context of the earlier **RopSetColumns** ROP request because its format is based on the number of requested columns and the data type of each column.

```
0009: 00 01 00 00 00 01 3f f8-56 10 00 01 00 00 00 01 0019: 00 00 00 55 55 55 55 d1-44 e3 40 50 00 72 00 6f 0029: 00 6a 00 65 00 63 00 74-00 20 00 58 00 00
```

Has Flag: "FALSE"

Property 1: 0x56f83f0100000001

Property 2: 0x10 byte binary array

Property 3: "Project X"

Property 1, **Property 2**, and **Property 3** correspond to the **PidTagRuleId** ([MS-OXPROPS] section 2.1010), **PidTagRuleProviderData** (section 2.2.1.3.2.8), and **PidTagRuleName** ([MS-OXPROPS] section 2.1020) properties specified by the earlier **RopSetColumns** ROP request. For more information, see [MS-OXCROPS] and [MS-OXCTABL].

At the end of the three ROP response buffers, the handle table is as follows.

```
0000: 23 02 00 00 21 02 00 00
```

Handle 0: 0x00000223 **Handle 1**: 0x00000221

Note that the server has returned a proper handle for the rules table (0x00000221). The client uses this handle for any further requests relating to the rules table.

4.3 Deleting a Rule

In this example, a client is required to delete the rule (4) created in section <u>4.1</u> using the **RopModifyRules** ROP ([MS-OXCROPS] section 2.2.11.1). The client sends a **RopModifyRules** ROP request, using the buffer format described in section <u>2.2.1</u>.

4.3.1 Client Request Buffer

A complete ROP request buffer in this example would appear as follows.

```
0000: 41 00 00 00 01 00 04 01-00 14 00 74 66 01 00 00 0010: 00 01 3f f8 56
```

The first six bytes refer to the **RopId**, **LogonId**, **InputHandleIndex**, **ModifyRulesFlags**, and **RulesCount** fields of the **RopModifyRules** format ([MS-OXCROPS] section 2.2.11.1) as described in section 2.2.1.

```
0000: 41 00 00 00 01 00
```

RopId: 0x41 (RopModifyRules)

LogonId: 0x00

InputHandleIndex: 0x00
ModifyRulesFlags: 0x00

RulesCount: 0x0001

The first and only **RuleData** structure for this request begins at byte 0x0006. The next 3 bytes are the **RuleDataFlags** and **PropertyValueCount** fields:

```
0006: 04 01 00
```

RuleDataFlags: 0x04 (ROW REMOVE)

PropertyValueCount: x0001

The only **TaggedPropertyValue** begins at byte 0x0009. It is summarized below. For more information on property packing, see [MS-OXCDATA].

```
0009: 14 00 74 66 01 00 00 00-01 3f f8 56
```

PropertyTag: 0x66740014 (PidTagRuleId (section 2.2.7.8))

PropertyValue: 0x56f83f0100000001

4.3.2 Server Responds to Client Request

A complete ROP response buffer in this example appear as follows.

```
0000: 41 00 00 00 00 00
```

RopId: 0x41 (**RopModifyRules** ([MS-OXCROPS] section 2.2.11.1))

InputHandleIndex: 0x00

ReturnValue: 0x00000000. This response indicates the client has successfully removed the rule

(4).

5 Security

5.1 Security Considerations for Implementers

There are no special security considerations specific to this protocol. General security considerations pertaining to the underlying RPC-based transport apply, as described in see [MS-OXCROPS].

5.2 Index of Security Parameters

None.

6 Appendix A: Product Behavior

The information in this specification is applicable to the following Microsoft products or supplemental software. References to product versions include released service packs:

- Microsoft® Exchange Server 2003
- Microsoft® Exchange Server 2007
- Microsoft® Exchange Server 2010
- Microsoft® Office Outlook® 2003
- Microsoft® Office Outlook® 2007
- Microsoft® Outlook® 2010

Exceptions, if any, are noted below. If a service pack or Quick Fix Engineering (QFE) number appears with the product version, behavior changed in that service pack or QFE. The new behavior also applies to subsequent service packs of the product unless otherwise specified. If a product edition appears with the product version, behavior is different in that product edition.

Unless otherwise specified, any statement of optional behavior in this specification that is prescribed using the terms SHOULD or SHOULD NOT implies product behavior in accordance with the SHOULD or SHOULD NOT prescription. Unless otherwise specified, the term MAY implies that the product does not follow the prescription.

<1> Section 2.2.1.3.2.3: The Exchange 2007 implementation uses bit flags 0x00000080 and 0x00000100 to store information about Out of Office functionality; these bit flags are ignored by Office Outlook 2003 and Exchange 2003. Bit flag 0x00000080 is used to disable a specific Out of Office rule on Exchange 2007. Bit flag 0x00000100 has the same semantics as the ST_ONLY_WHEN_OOF bit flag on Exchange 2007. The rest of the flags are reserved for future use.

<2> Section 2.2.1.3.2.5: Exchange 2003, Exchange 2007, Office Outlook 2003, and Office Outlook 2007 define the following well-known rule provider strings:

"MSFT:TDX Rules", which is used by public folder rules

"MSFT:TDX OOF rules", which is used by Out of Office rules in the Inbox folder

"RuleOrganizer" + user defined string, which is used for user-defined rules in the Inbox folder

"Schedule+ EMS Interface", which is used to assist with delegates

"JunkEmailRule", which is a rule that is created to help with Junk E-mail filtering

"MSFT:MR", which is a rule that assists the "Moderator" role on a public folder

"MSFT:Public.Folder.FormRestrictions", which is used by public folder rules

"ExchangeMailboxRules14", which is for rules that are specific to Exchange 2010; rules with this provider string are not processed by Office Outlook 2003 or Office Outlook 2007

<3> Section 2.2.5.1: Office Outlook 2003, Office Outlook 2007, and Outlook 2010 set the ActionFlags field to 0x00000000.

<4> Section 2.2.5.1.3.4.1: Exchange 2003 and Exchange 2007 set this value to 0x01. Exchange 2010 sets this value to 0x00. These values are not used by the protocol.

<5> Section 2.2.5.1.3.4.1: Exchange 2003 and Exchange 2007 also require the **PidTagEntryId** property for action "OP FORWARD".

<a><6> Section 2.2.5.1.3.7: Exchange 2003, Exchange 2007, and Exchange 2010 perform a hard delete, as described in [MS-OXCFOLD], but this is not required for the protocol.

<7> Section 3.1.4.3.1: Office Outlook 2003 and Office Outlook 2007 are only adding, modifying, and deleting rules on the following folders and ignores rules set on any other folder or folders.

- The Inbox folder, as described in [MS-OXOSFLD].
- Any public folder, as described in [MS-OXCSTOR], where the user has access permissions; extended rules are not set or evaluated on public folders.

<8> Section 3.1.4.3.4: Office Outlook 2003, Office Outlook 2007, and Outlook 2010 use a stream property on the Rule FAI message to store additional rule data that is opaque to the server. The property tag for this property, which is the **PidTagRwRulesStream** property ([MS-OXPROPS] section 2.1026), is 0x68020102. Other mail clients can use other opaque properties on the Rule FAI message for storing client-specific rules data.

<9> Section 3.2.4.1: Exchange 2003 by default will only process the first extended rule it encounters per folder. Other extended rules are ignored. Exchange 2007 by default will only process the first two extended rules it encounters per folder. These settings are configurable by the administrator.

<10> Section 3.2.4.1: When Office Outlook 2007 creates a Reply template, it requests that the server set the prefix to "IPM.Note.rules.OofTemplate.Microsoft".

7 Change Tracking

No table of changes is available. The document is either new or has had no changes since its last release.

8 Index

A	server 37
	Deleting a rule example
Abstract data model	<u>client request buffer</u> 50
client 33	overview 49
server 37	server responds to client request 50
Abstract data model - client	Deleting rules 10
deferred actions content table 33	DEM syntax
Abstract data model – server	<u>PidTagDamOriginalEntryId</u> 31
Out of Office state 37	PidTagMessageClass 30
rules table 37	PidTagRuleActionNumber 31
the DAF 37	PidTagRuleActionType 31
Abstract data model- client	PidTagRuleError 30
rules table 33	PidTagRuleFolderEntryId 32
Adding a new rule example	PidTagRuleId 32
client request buffer 43	PidTagRuleProvider 31
overview 43	DEM Syntax message 30
server responds to client request 46	Displaying rules to the user example
Applicability 10	client request for a rules table 46
Applicability 10	overview 46
C	server responds to client requests 48
	server responds to chefit requests 40
Capability negotiation 11	E
Change tracking 55	_
Client	Examples
abstract data model 33	adding a new rule 43
initialization 33	deleting a rule 49
message processing 37	Displaying rules to the user 46
other local events 37	Executing client-side rules 10
sequencing rules 37	Extended rules message syntax
timer events 37	extended rule actions format 21
timers 33	extended rule condition format 22
Client - higher-layer triggered events	named property information format 22
adding rules 35	properties of an extended rule 19
deleting rules 35	Extended Rules Message Syntax message 19
downloading a message to a different store 36	Extended Raies Message Syntax message 19
modifying rules 35	F
processing DAMs and DEMs 33	•
	Fields - vendor-extensible 11
retrieving existing rules 34	Tielus - Veriuor-exterisible 11
Client request buffer	G
deleting a rule example (<u>section 4.1.1</u> 43, <u>section</u>	G
4.3.1 50)	Glossary 7
Client request for a rules table	Glossary /
deleting a rule example 46	н
Creating rules 10	П
D	Higher-layer triggered events - client
	adding rules 35
DAM cyptay	deleting rules 35
DAM syntax PidTagClientActions 29	downloading a message to a different store 36
PidTagDamBackPatched 29	modifying rules 35
	retrieving existing rules 34
PidTagDamOriginalEntryId 29	Higher-layer triggered events - server
PidTagDeferredActionMessageOriginalEntryId 30	entering and exiting the Out of Office state 41
PidTagMessageClass 29	
PidTagRuleFolderEntryId 29	message delivery to a folder 38
PidTagRuleIds 30	server-side rules change 41
PidTagRuleProvider 29	Higher-layer triggered events- client
DAM Syntax message 29	processing DAMs and DEMs 33
Data model - abstract	т
<u>client</u> 33	I

[MS-OXORULE] — v20110731 E-Mail Rules Protocol Specification

Copyright © 2011 Microsoft Corporation.

Release: Sunday, July 31, 2011

Implementer - security considerations 52	RopModifyRules format
<u>Index of security parameters</u> 52	RuleData Structure 13
<u>Informative references</u> 9	RopModifyRules Format message 12
Initialization	RopUpdateDeferredActionMessages Format
client 33	message 18
server 38	Rule action format
Introduction 7	action block buffer format 23
	Rule Action Format message 23
M	s
Message processing	5
client 37	Security
server 41	implementer considerations 52
Message processing - server	parameter index 52
processing RopGetRulesTable 42	Sequencing rules
processing RopModifyRules 41	client 37
processing RopUpdateDeferredActionMessages 42	server 41
Message syntax 12	Sequencing rules - server
Messages	processing RopGetRulesTable 42
DAM Syntax 29	processing RopModifyRules 41
DEM Syntax 30	processing RopUpdateDeferredActionMessages 42
Extended Rules Message Syntax 19	Server
RopGetRulesTable Format 17	abstract data model 37
RopModifyRules Format 12	initialization 38
RopUpdateDeferredActionMessages Format 18	message processing 41
Rule Action Format 23	other local events 42
syntax 12	sequencing rules 41
transport 12	timer events 42
Modifying rules 10	timers 38
	Server - higher-layer triggered events
N	message delivery to a folder 38
	Server – higher-layer triggered events
Normative references 8	entering and exiting the Out of Office state 41
	server-side rules change 41
0	Server - message processing
	processing RopGetRulesTable 42
Other local events	processing RopModifyRules 41
client 37	processing RopUpdateDeferredActionMessages 42
server 42	Server - sequencing rules
Overview executing client-side rules 10	processing RopGetRulesTable 42
retrieving rules from the server 10	processing Rop Indate Deferred Action Messages 42
Overview - creating rules 10	<u>processing RopUpdateDeferredActionMessages</u> 42 Server responds to client request
Overview - deleting rules 10	adding a new rule example 46
Overview - modifying rules 10	deleting a rule example 50
Overview (synopsis) 9	displaying rules to the user example 48
Overview (symopsis)	Standards assignments 11
P	<u>Standards assignments</u> 11
	T
<u>Parameters - security index</u> 52	
Preconditions 10	Timer events
Prerequisites 10	client 37
Product behavior 53	server 42
_	Timers
R	client 33
D. (server 38
References	<u>Tracking changes</u> 55
informative 9	Transport 12
normative 8	Triggered events - client
Relationship to other protocols 10	adding rules 35
Retrieving rules from the server 10	deleting rules 35
RopGetRulesTable Format message 17	downloading a message to a different store 36

Release: Sunday, July 31, 2011

modifying rules 35
processing DAMs and DEMs 33
retrieving existing rules 34

Triggered events - server
entering and exiting the Out of Office state 41
message delivery to a folder 38
server-side rules change 41

V

Vendor-extensible fields 11 Versioning 11