[MS-OXORULE]: E-Mail Rules Protocol Specification

Intellectual Property Rights Notice for Open Specifications Documentation

- Technical Documentation. Microsoft publishes Open Specifications documentation for protocols, file formats, languages, standards as well as overviews of the interaction among each of these technologies.
- **Copyrights.** This documentation is covered by Microsoft copyrights. Regardless of any other terms that are contained in the terms of use for the Microsoft website that hosts this documentation, you may make copies of it in order to develop implementations of the technologies described in the Open Specifications and may distribute portions of it in your implementations using these technologies or your documentation as necessary to properly document the implementation. You may also distribute in your implementation, with or without modification, any schema, IDL's, or code samples that are included in the Open Specifications.
- No Trade Secrets. Microsoft does not claim any trade secret rights in this documentation.
- Patents. Microsoft has patents that may cover your implementations of the technologies described in the Open Specifications. Neither this notice nor Microsoft's delivery of the documentation grants any licenses under those or any other Microsoft patents. However, a given Open Specification may be covered by Microsoft's Open Specification Promise (available here: http://www.microsoft.com/interop/osp) or the Community Promise (available here: http://www.microsoft.com/interop/osp) or the Community Promise (available here: http://www.microsoft.com/interop/cp/default.mspx). If you would prefer a written license, or if the technologies described in the Open Specifications are not covered by the Open Specifications Promise or Community Promise, as applicable, patent licenses are available by contacting iplg@microsoft.com.
- **Trademarks.** The names of companies and products contained in this documentation may be covered by trademarks or similar intellectual property rights. This notice does not grant any licenses under those rights.

Reservation of Rights. All other rights are reserved, and this notice does not grant any rights other than specifically described above, whether by implication, estoppel, or otherwise.

Tools. The Open Specifications do not require the use of Microsoft programming tools or programming environments in order for you to develop an implementation. If you have access to Microsoft programming tools and environments you are free to take advantage of them. Certain Open Specifications are intended for use in conjunction with publicly available standard specifications and network programming art, and assumes that the reader either is familiar with the aforementioned material or has immediate access to it.

[MS-OXORULE] — v20091030 E-Mail Rules Protocol Specification

Copyright © 2008 Microsoft Corporation.

Revision Summary

Date	Revision History	Revision Class	Comments
04/04/2008	0.1		Initial Availability.
04/25/2008	0.2		Revised and updated property names and other technical content.
06/27/2008	1.0		Initial Release.
08/06/2008	1.01		Updated references to reflect date of initial release.
09/03/2008	1.02		Revised and edited technical content.
12/03/2008	1.03		Minor editorial fixes.
04/10/2009	2.0		Updated technical content and applicable product releases.
07/15/2009	3.0	Major	Revised and edited for technical content.
11/04/2009	4.0.0	Major	Updated and revised the technical content.

[MS-OXORULE] — v20091030 E-Mail Rules Protocol Specification

Copyright © 2008 Microsoft Corporation.

Table of Contents

1 Introduction	7
1.1 Glossary	
1.2 References	
1.2.1 Normative References	
1.2.2 Informative References	
1.3 Protocol Overview	
1.3.1 Creating, Modifying and Deleting Rules	
1.3.2 Retrieving Rules from the Server	
1.3.3 Executing Client-side Rules	
1.4 Relationship to Other Protocols	
1.5 Prerequisites/Preconditions	
1.6 Applicability Statement	
1.7 Versioning and Capability Negotiation	
1.8 Vendor-Extensible Fields	
1.9 Standards Assignments	.11
2 Messages	10
2.1 Transport	
2.1 Mansport	
2.2 Message Syntax	
2.2.1 Request Buffer	
2.2.1.1 InputHandleIndex	
2.2.1.1.2 ModifyRulesFlag	
2.2.1.1.3 RulesCount	
2.2.1.1.4 RulesData Array	
2.2.1.2 Response Buffer	
2.2.1.2.1 InputHandleIndex	
2.2.1.2.2 Return Value	
2.2.1.3 RuleData Structure	
2.2.1.3.1 RuleDataFlags	.14
2.2.1.3.2 PropertyValue Structure	
2.2.1.3.2.1 PidTagRuleId	
2.2.1.3.2.2 PidTagRuleSequence	
2.2.1.3.2.3 PidTagRuleState	
2.2.1.3.2.4 PidTagRuleName	
2.2.1.3.2.5 PidTagRuleProvider	.15
2.2.1.3.2.6 PidTagRuleLevel	
2.2.1.3.2.7 PidTagRuleUserFlags	.16
2.2.1.3.2.8 PidTagRuleProviderData	
2.2.1.3.2.9 PidTagRuleCondition	.16
2.2.1.3.2.10 PidTagRuleActions	
2.2.2 RopGetRulesTable Format	
2.2.2.1 Request Buffer	
2.2.2.1.1 InputHandleIndex	
2.2.2.1.2 TableFlags	
2.2.2.2 Response Buffer	
2.2.2.1 InputHandleIndex	
2.2.2.2.2 ReturnValue	
2.2.3 RopUpdateDeferredActionMessages Format	
2.2.3.1 Request Buffer	.18

[MS-OXORULE] — v20091030 E-Mail Rules Protocol Specification

Copyright © 2008 Microsoft Corporation.

2.2.3.1.1 InputHandleIndex	.18
2.2.3.1.2 ServerEntryIdSize	.18
2.2.3.1.3 ServerEntryId	.18
2.2.3.1.4 ClientEntryIdSize	
2.2.3.1.5 ClientEntryId	
2.2.3.2 Response Buffer	
2.2.3.2.1 InputHandleIndex	
2.2.3.2.2 ReturnValue	
2.2.4 Extended Rules Message Syntax	
2.2.4.1 Properties of an Extended Rule	
2.2.4.1.1 PidTagRuleMsgName	
2.2.4.1.2 PidTagMessageClass	
2.2.4.1.3 PidTagRuleMsgSequence	
2.2.4.1.4 PidTagRuleMsgState 2.2.4.1.5 PidTagRuleMsgUserFlags	
2.2.4.1.6 PidTagRuleMsgLevel	
2.2.4.1.7 PidTagRuleMsgProvider	
2.2.4.1.8 PidTagRuleMsgProviderData	20
2.2.4.1.9 PidTagExtendedRuleMessageActions	
2.2.4.1.10 PidTagExtendedRuleMessageCondition	20
2.2.4.2 Extended Rule Actions Format	
2.2.4.3 Extended Rule Condition Format	
2.2.4.4 Named Property Information Format	
2.2.5 Rule Action Format	.22
2.2.5.1 Action Block Buffer Format	
2.2.5.1.1 Action Types	.23
2.2.5.1.2 Action Flavors	
2.2.5.1.3 Action Data Buffer Format	
2.2.5.1.3.1 OP_MOVE and OP_COPY Action Data Buffer Format	
2.2.5.1.3.2 OP_REPLY and OP_OOF_REPLY Action Data Buffer Format	
2.2.5.1.3.3 OP_DEFER_ACTION Action Data Buffer Format	
2.2.5.1.3.4 OP_FORWARD and OP_DELEGATE Action Data Buffer Format	
2.2.5.1.3.5 OP_BOUNCE Action Data Buffer Format	
2.2.5.1.3.6 OP_TAG Action Data Buffer Format	
2.2.5.1.3.7 OP_DELETE or OP_MARK_AS_READ Data Buffer Format	
2.2.6 Deferred Action Message (DAM) Syntax	
2.2.6.1 PidTagMessageClass 2.2.6.2 PidTagDamBackPatched	
2.2.6.2 PidTagDamBackPatched 2.2.6.3 PidTagDamOriginalEntryId	
2.2.6.4 PidTagRuleProvider	
2.2.6.5 PidTagRuleFolderEntryId	
2.2.6.6 PidTagClientActions	
2.2.6.7 PidTagRuleId	
2.2.7 Deferred Error Message (DEM) Syntax	
2.2.7.1 PidTagMessageClass	
2.2.7.2 PidTagRuleError	
2.2.7.3 PidTagRuleActionType	
2.2.7.4 PidTagRuleActionNumber	
2.2.7.5 PidTagRuleProvider	
2.2.7.6 PidTagDamOriginalEntryId	
2.2.7.7 PidTagRuleFolderEntryId	
2.2.7.8 PidTagRuleId	

[MS-OXORULE] — v20091030 E-Mail Rules Protocol Specification

Copyright © 2008 Microsoft Corporation.

3 Protocol Details	
3.1 Client Details	.32
3.1.1 Abstract Data Model	
3.1.1.1 Rules Table	.32
3.1.1.2 Deferred Actions Contents Table	
3.1.2 Timers	
3.1.3 Initialization	
3.1.4 Higher-Layer Triggered Events	
3.1.4.1 Processing DAMs and DEMs	
3.1.4.1.1 Processing a DAM	
3.1.4.1.2 Processing a DEM	
3.1.4.2 Retrieving Existing Rules	
3.1.4.3 Adding, Modifying or Deleting Rules	
3.1.4.3.1 Public Folder Rules Considerations	
3.1.4.3.2 Client-Specific Rule Metadata Storage	
3.1.4.4 Downloading a message to a different store	
3.1.5 Message Processing Events and Sequencing Rules	
3.1.6 Timer Events	
3.1.7 Other Local Events	
3.2 Server Details	
3.2.1 Abstract Data Model	
3.2.1.1 Rules Table	
3.2.1.2 Out of Office State and Rule History List	
3.2.1.3 The Deferred Action Folder (DAF)	
3.2.3 Initialization 3.2.4 Higher-Layer Triggered Events	
3.2.4.1 Message Delivery to a Folder	
3.2.4.1 Message Delivery to a Polder	
3.2.4.1.2 Generating a Deferred Action Message (DAM)	
3.2.4.1.3 Handling Errors During Rule Processing (creating a DEM)	
3.2.4.2 Entering and Exiting the Out of Office State	20
3.2.4.3 Server-side Rules Change	
3.2.5 Message Processing Events and Sequencing Rules	
3.2.5.1 Processing RopModifyRules	
3.2.5.2 Processing RopGetRulesTable	
3.2.5.3 Processing RopUpdateDeferredActionMessages	
3.2.6 Timer Events	
3.2.7 Other Local Events	
4 Protocol Examples	41
4.1 Adding a New Rule	.41
4.1.1 Client Request Buffer	
4.1.2 Server Responds to Client Request	.44
4.2 Displaying Rules to the User	.44
4.2.1 Client Request for a Rules Table	.44
4.2.2 Server Responds to Client Requests	.46
4.3 Deleting a Rule	
4.3.1 Client Request Buffer	
4.3.2 Server Responds to Client Request	.48
5 Security	49
5.1 Security Considerations for Implementers	.49

[MS-OXORULE] — v20091030 E-Mail Rules Protocol Specification

Copyright © 2008 Microsoft Corporation.

	5.2 Index of Security Parameters	49
6	6 Appendix A: Product Behavior	50
7	7 Change Tracking	52
8	8 Index	54

[MS-OXORULE] — v20091030 E-Mail Rules Protocol Specification

Copyright © 2008 Microsoft Corporation.

1 Introduction

This document specifies the mechanism for manipulating incoming e-mail **messages** on a server. **Rules** are sets of **conditions** and associated **actions** that enable a user to automatically organize, categorize and act on messages as the messages are delivered to a **folder**.

This document specifies the E-mail Rules protocol, including the following:

- The format in which a client can add, modify or delete rules on a folder.
- The format in which a client can retrieve rules set on a folder.
- Details that allow the server and the client to evaluate and execute rules.

1.1 Glossary

The following terms are defined in [MS-OXGLOS]:

action address book binary large object (BLOB) client-side rule condition contents table **Deferred Action Folder (DAF)** Deferred Action Message (DAM) Deferred Error Message (DEM) entry ID **Entry ID** extended rule FAI contents table folder folder associated information (FAI) folder ID (FID) GUID handle little-endian message message ID (MID) Message object messaging object named property property(1) property ID property tag remote operation (ROP) restriction **ROP** request buffer **ROP** response buffer rule rules table server-side rule special folder store

[MS-OXORULE] — v20091030 E-Mail Rules Protocol Specification

Copyright © 2008 Microsoft Corporation.

The following terms are specific to this document:

- **COUNT:** A data type that is either a 2-byte **WORD** or a 4-byte **DWORD**, depending on the context where this data type is referenced: within a given buffer, is always 2 bytes or always 4 bytes, never a mix of the two.
- **Out of Office rule:** A **rule** that has the ST_ONLY_WHEN_OOF bit set in the <u>PidTagRuleState</u> property.
- **Rule FAI Message:** An FAI **message** stored in the Inbox **special folder** where the client can store extra rule-related information that is opaque to the server.
- **rule provider:** A client application that created and maintains a specific **rule**. The application identifies itself using a unique, well-known string saved as a **property** on the rule.

standard rule: A rule that is not an extended rule.

MAY, SHOULD, MUST, SHOULD NOT, MUST NOT: These terms (in all caps) are used as described in [RFC2119]. All statements of optional behavior use either MAY, SHOULD, or SHOULD NOT.

1.2 References

1.2.1 Normative References

We conduct frequent surveys of the normative references to assure their continued availability. If you have any issue with finding a normative reference, please contact <u>dochelp@microsoft.com</u>. We will assist you in finding the relevant information. Please check the archive site, <u>http://msdn2.microsoft.com/en-us/library/E4BD6494-06AD-4aed-9823-445E921C9624</u>, as an additional source.

[MS-DTYP] Microsoft Corporation, "Windows Data Types", March 2007, <u>http://go.microsoft.com/fwlink/?LinkId=111558</u>.

[MS-OXCDATA] Microsoft Corporation, "Data Structures", June 2008.

[MS-OXCFOLD] Microsoft Corporation, "<u>Folder Object Protocol Specification</u>", June 2008.

[MS-OXCMSG] Microsoft Corporation, "<u>Message and Attachment Object Protocol Specification</u>", June 2008.

[MS-OXCROPS] Microsoft Corporation, "<u>Remote Operations (ROP) List and Encoding Protocol</u> <u>Specification</u>", June 2008.

[MS-OXCSTOR] Microsoft Corporation, "Store Object Protocol Specification", June 2008.

[MS-OXCTABL] Microsoft Corporation, "Table Object Protocol Specification", June 2008.

[MS-OXGLOS] Microsoft Corporation, "Exchange Server Protocols Master Glossary", June 2008.

[MS-OXOSFLD] Microsoft Corporation, "Special Folders Protocol Specification", June 2008.

[MS-OXPROPS] Microsoft Corporation, "Exchange Server Protocols Master Property List", June 2008.

[MS-OXORULE] — v20091030 E-Mail Rules Protocol Specification

Copyright © 2008 Microsoft Corporation.

[MS-OXWOOF] Microsoft Corporation, "<u>Out of Office (OOF) Web Service Protocol Specification</u>", June 2008.

[RFC2119] Bradner, S., "Key words for use in RFCs to Indicate Requirement Levels", BCP 14, RFC 2119, March 1997, <u>http://www.ietf.org/rfc/rfc2119.txt</u>.

1.2.2 Informative References

None.

1.3 Protocol Overview

The E-Mail Rules protocol specifies the client/server interaction that allows a messaging system to implement automatic message processing (message rules). This protocol documents a specific mechanism through which the server and the client can implement a flexible message processing system. Mail delivery is a complex operation that allows the server and the client to implement their own additional processing that is not covered by this protocol.

Rules are sets of conditions and associated actions that enable a user to automatically organize, categorize and act on messages as the messages are delivered to a folder. Rules can be set on any server folder (either public or private folders) $\leq 1 \geq$.

Rule evaluation is triggered when e-mail messages are delivered in a user's **mailbox** or when messages are first saved to a **public folder**. The conditions in a rule are evaluated against the **properties** of the incoming message. If the conditions evaluate to TRUE, the rule actions are executed either by the server or by the client. If all actions in a rule can be executed by the server, the rule is said to be a **server-side rule**. If any action cannot be executed by the server (for example, the server doesn't have access to user's personal **store**, therefore it has to defer to the client any action moving messages to a personal store), the rule must be executed by the client and it is said to be a **client-side rule**.

Server-side rules are handled entirely by the messaging server, independent of the **state** of the messaging client. Client-side rules do not execute until the mail client connects to the particular store on the server. For each message that needs to be acted on by the client as a result of a client-side rule, the server will create a message called **Deferred Action Message (DAM)** in a **special folder** called the **Deferred Action Folder (DAF)** as specified in [MS-OXOSFLD].

All (enabled) rules in a folder are evaluated in sequential order, one by one, until all rules in the **rules table** for the particular folder have been evaluated. If a particular rule's conditions are met, its associated set of actions is executed. If a rule is an "exit level" rule (according to a flag in the rule state property) and the rule condition is met, then the evaluation of subsequent rules is cancelled. Otherwise, evaluation of the next rule continues even if a rule action moves the message, in which case the remaining rules continue to run against the moved message.

If the rule action is to copy or move a message to a (server) folder, the server will verify the existence of the destination folder. If the destination folder also has rules (this is not common), the server will evaluate the destination folder rules against the moved message after evaluating the remaining rules in the original folder. If the destination folder does not exist, the server will create a **Deferred Error Message (DEM)** in the DAF and the client will display the appropriate error when it processes the DEM.

When a folder is deleted, all rules set on that folder are also deleted.

This protocol specifies two slightly different types of rules: **standard rules**, which are more commonly used, and **extended rules**, which provide greater **storage** capacity but, for performance

[MS-OXORULE] — v20091030 E-Mail Rules Protocol Specification

Copyright © 2008 Microsoft Corporation.

reasons, the server MAY choose to limit their usage. The way the two types of rules are created and modified differs, but they are processed identically by the server and by the client.

The following sub-sections describe the main components covered in this protocol.

1.3.1 Creating, Modifying and Deleting Rules

Standard rules are created, modified and deleted using the **remote operations (ROPs)** specified in section 2.2.1 using the underlying [MS-OXCROPS] protocol.

Extended rules are created, modified, and deleted using a **folder associated information (FAI)** message representation as specified in section <u>2.2.4</u> using the underlying <u>[MS-OXCMSG]</u> protocol.

1.3.2 Retrieving Rules from the Server

The messaging client can retrieve the standard rules in a folder in the form of a **table** Object (see [MS-OXCTABL]) using the underlying ROP transport (see [MS-OXCROPS]) in the format specified in section 2.2.2.

Each **row** in the returned table Object contains data representing one rule. The conditions, actions and other rule properties are returned as properties in the corresponding table row as specified in section 3.2.5.2.

To obtain a list of extended rules in a folder, the client can retrieve the **FAI contents table** for that folder. Extended rules are FAI messages identified by the value of their <u>PidTagMessageClass</u> property, as specified in section <u>2.2.4.1.2</u>.

1.3.3 Executing Client-side Rules

When a rule cannot be executed entirely by the server, the client will need to complete the rule execution. The E-Mail Rule Protocol specifies how this is achieved via Deferred Actions (section 3.1.4.1).

1.4 Relationship to Other Protocols

This protocol relies on an understanding of how to work with folders, messages and tables (for more details see [MS-OXCMSG], [MS-OXCSTOR] and [MS-OXCTABL]). The protocol also relies on understanding how ROPs are transmitted to the server using the underlying transport (see [MS-OXCROPS]).

Extended rules use message objects specified in [MS-OXCMSG] as an underlying transport.

1.5 Prerequisites/Preconditions

This protocol specification assumes the messaging client has previously logged on to the messaging server (see [MS-OXCROPS]) and has acquired a **handle** to the folder it needs to set the rules to and retrieve the rules from (see [MS-OXCFOLD]). This **document** also relies on the use of the underlying ROP transport protocol specified in [MS-OXCROPS].

1.6 Applicability Statement

This protocol can be used to build automatic workflows for messages that are delivered by the server into a Message folder.

[MS-OXORULE] — v20091030 E-Mail Rules Protocol Specification

Copyright © 2008 Microsoft Corporation.

1.7 Versioning and Capability Negotiation

None.

1.8 Vendor-Extensible Fields

A third party application can create its own set of rules by using its custom string as the value of $\underline{PidTagRuleProvider}$ property (specified in $\underline{2.2.1.3.2.5}$). There is no centralized authority that ensures uniqueness of **rule provider** strings across different client applications.

1.9 Standards Assignments

None.

[MS-OXORULE] — v20091030 E-Mail Rules Protocol Specification

Copyright © 2008 Microsoft Corporation.

2 Messages

2.1 Transport

The standard rules (sections 2.2.1, 2.2.2, and 2.2.3) are built using the ROP protocol specified in [MS-OXCROPS]. The extended rules portion of the protocol (section 2.2.4) is built using the messages protocol specified in [MS-OXCMSG].

The **ROP request buffer** and **ROP response buffer** specified by this protocol are sent to and received from the server respectively using the underlying protocol specified by [MS-OXCROPS].

2.2 Message Syntax

Standard rules are the most common and typical way of specifying rules for a folder. Sections <u>2.2.1</u>, <u>2.2.2</u>, and <u>2.2.3</u> specify the ROP request buffers specific to this protocol. The syntax of these requests and responses are documented in [MS-OXCROPS], as specified in each section below.

Before sending any of these requests to the server, the client MUST have successfully logged onto the server using <u>RopLogon</u>, and have a valid LoginIndex as specified in [MS-OXCROPS]. Also, the higher layers issuing the messages specified in this section MUST have opened handles to the **messaging objects** used as parameters in the ROP request buffers (as specified in each section).

Unless otherwise noted, sizes in this section are expressed in BYTES.

Unless otherwise noted, the fields specified in this section are packed in buffers in the order they appear in this document, without any padding in **little-endian** format.

2.2.1 RopModifyRules Format

The messaging client sends the <u>RopModifyRules</u> request to create, modify or delete rules in a folder.

The syntax of the <u>RopModifyRules</u> request and response buffers are specified in the <u>[MS-OXCROPS]</u> protocol specification. This section specifies the syntax and semantics of various fields that are not fully specified in the Remote Operations (ROP) List and Encoding Protocol Specification (see [MS-OXCROPS]).

2.2.1.1 Request Buffer

2.2.1.1.1 InputHandleIndex

The input handle for this operation is a **Folder Object** handle representing the folder for which rules are to be modified.

2.2.1.1.2 Modify Rules Flag

This is an 8-bit field with a structure specified as follows.

0	1	2	3	4	5	6	7	
x	x	×	×	×	×	×	R	

R: (bitmask 0x01)If this bit is set, the rules in this request are to replace existing rules in the folder; in this case, all subsequent **RuleData** structures MUST have ROW_ADD as the value of their

[MS-OXORULE] — v20091030 E-Mail Rules Protocol Specification 12 / 54

Copyright © 2008 Microsoft Corporation.

RuleDataFlag field. If this bit is not set, the rules specified in this request represent changes (delete, modify, add) to the rules already existing in this folder.

X: Unused. This bit MUST be set to 0 by the client and ignored by the server.

2.2.1.1.3 RulesCount

This is a WORD field whose value MUST be the number of **RuleData** structures present in the ROP request buffer.

2.2.1.1.4 RulesData Array

This is an array of **RuleData** structures that use the format specified in section 2.2.1.3.

2.2.1.2 Response Buffer

2.2.1.2.1 InputHandleIndex

The input handle in the response buffer MUST be the same as the input handle in the request buffer for this operation.

2.2.1.2.2 ReturnValue

The ReturnValue is a 32-bit unsigned integer value that indicates the result of the operation. To indicate success, the server MUST return 0x00000000. For a list of common error return values see [MS-OXCDATA].

2.2.1.3 Rule Data Structure

The <u>RopModifyRules</u> request buffer MUST contain exactly the **RulesCount** number of **RuleData** buffers, as specified in <u>[MS-OXCROPS]</u>. The format of the **RuleData** structures in the <u>RopModifyRules</u> request buffer is specified as follows.

0	1	2	3	4	5	6	7	8	9	1 0	1	2	3	4	5	6	7	8	9	2 0	1	2	3	4	5	6	7	8	9	3 0	1
		Rul	eDa	itaF	lags	5							Pro	per	tyV	alue	eCo	unt						Pr	ope	rty\	/alu	e1	(var	iab	le)
												Pro	ope	rty∖	/alu	eN	(vai	riab	le)												

RuleDataFlags (1 byte): MUST be set to one of the values specified in section 2.2.1.3.1.

PropertyValueCount (2 bytes): The COUNT of properties that are defined in this structure. This field MUST be greater than zero and MUST be followed by exactly PropertyValueCount TaggedPropertyValue structures.

[MS-OXORULE] — v20091030 E-Mail Rules Protocol Specification

Copyright © 2008 Microsoft Corporation.

PropertyValue1 (variable): PropertyValue structure containing one property tag and its associated value. The property tag used in this buffer MUST be among the ones specified in section <u>2.2.1.3.2</u>. The format of the TaggedPropertyValue structure is specified in <u>[MS-OXCDATA]</u>.

PropertyValueN (variable): Last of PropertyValueCount TaggedPropertyValue structures.

2.2.1.3.1 Rule Data Flags

The **RuleDataFlags** field in the **RuleData** structure MUST have one of the following values:

Name	Value	Description
ROW_ADD	0x01	Adds the data in the rule buffer to the rule set as a new rule.
ROW_MODIFY	0x02	Modifies the existing rule identified by the value of <u>PidTagRuleId</u> property.
ROW_REMOVE	0x04	Removes from the rule set the rule that has the same value of the <u>PidTagRuleId</u> property.

2.2.1.3.2 PropertyValue Structure

This section specifies the allowed set of property tags that MUST be used in the **TaggedPropertyValue** structure.

When deleting a rule, the only property the client MUST pass is <u>PidTagRuleId</u> and SHOULD NOT pass in any other property. The server MUST ignore properties other than <u>PidTagRuleId</u>. When adding a rule, the client MUST NOT pass in <u>PidTagRuleId</u>, it MUST pass in <u>PidTagRuleCondition</u>, <u>PidTagRuleActions</u> and <u>PidTagRuleProvider</u>, and SHOULD <2> pass in the rest of the properties specified in this section. When modifying a rule, the client MUST pass in <u>PidTagRuleId</u> and SHOULD pass in the rest of the properties specified in this section that need to be modified. The server MUST ignore properties that are not specified in this section.

See [MS-OXPROPS] and [MS-OXCDATA] for more details about properties, **property types**, and the buffer format of the **TaggedPropertyValue** structure.

2.2.1.3.2.1 PidTagRuleId

Type: PtypInteger64

Specifies a unique **identifier** the messaging server generates for each rule when the rule is first created. The client MUST NOT specify this property when creating a new rule but MUST specify it when modifying or deleting a rule.

2.2.1.3.2.2 PidTagRuleSequence

Type: PtypInteger32

A value used to determine the order in which rules are evaluated and executed. rules are evaluated in sequence according to the increasing order of this value. The evaluation order for rules that have the same value in the <u>PidTagRuleSequence</u> property is undefined.

2.2.1.3.2.3 PidTagRuleState

Type: PtypInteger32

14 / 54

[MS-OXORULE] — v20091030 E-Mail Rules Protocol Specification

Copyright © 2008 Microsoft Corporation.

A value interpreted as a bitmask combination of **flags** that specify the state of the rule. The value of <u>PidTagRuleState</u> is defined as follows.

0	1	2	3	4	5	6	7	8	9	1 0	1	2	3	4	5	6	7	8	9	2 0	1	2	3	4	5	6	7	8	9	3 0	1
×	P E	S C L	E L	H I	0 F	E R	E N	x	x	x	x	x	x	×	x	×	x	x	x	x	x	M 4	P 2	x	x	x	x	x	x	x	×

EN (ST_ENABLED, bit mask 0x00000001): The rule is enabled for execution. If this flag is not set, the server MUST skip this rule when evaluating rules.

ER (ST_ERROR, bit mask 0x00000002): The server has encountered an error processing the rule.

OF (ST_ONLY_WHEN_OOF, bit mask 0x00000004): The rule is executed only when the user sets the **Out of Office** state on the mailbox (see [MS-OXWOOF]. This flag MUST NOT be set in a public folder rule. For details on this flag, see section <u>3.2</u>.

HI (ST_KEEP_OOF_HIST, bit mask 0x0000008): For details, see Out of Office Rule Processing in section <u>3.2</u>. This flag MUST NOT be set in a public folder rule.

EL (ST_EXIT_LEVEL, bit mask 0x00000010): Rule evaluation will terminate after executing this rule, except for evaluation of **Out of Office rules**.

SCL (ST_SKIP_IF_SCL_IS_SAFE, bit mask 0x00000020): Evaluation of this rule will be skipped if the delivered message's <u>PidTagContentFilterSpamConfidenceLevel</u> property has a value of 0xFFFFFFFF.

PE (ST_RULE_PARSE_ERROR, bit mask 0x00000040): The server has encountered an error parsing the rule data provided by the client.

X: Unused by this protocol. This bit MUST NOT be modified by the client <3>.

Note on the interaction between ST_ONLY_WHEN_OOF and ST_EXIT_LEVEL flags:

When the "Out of Office" state is set on the mailbox (as specified in [MS-OXWOOF]), and a rule condition evaluates to TRUE, and:

 the rule has the ST_EXIT_LEVEL flag set and does not have ST_ONLY_WHEN_OOF flag set, then the server MUST NOT evaluate subsequent rules that do not have ST_ONLY_WHEN_OOF flag set, and MUST evaluate subsequent rules that have ST_ONLY_WHEN_OOF flag set.

Or,

 the rule has both the ST_EXIT_LEVEL and ST_ONLY_WHEN_OOF flags set, and then the server MUST NOT evaluate any subsequent rules.

2.2.1.3.2.4 PidTagRuleName

Type: PtypString

Specifies the user-readable name of the rule.

2.2.1.3.2.5 PidTagRuleProvider

Type: PtypString

[MS-OXORULE] — v20091030 E-Mail Rules Protocol Specification

Copyright © 2008 Microsoft Corporation.

Identifies the client application that owns the rule. The client MUST specify this property when adding or modifying a rule.

rules that are stored on folders are associated with the application that owns the rules using a rule provider string. Each client application MUST only add, modify or delete rules that it is responsible for.

A messaging client can define its own rule provider string, provided the value of the string is not the same as the rule provider string being used by another messaging client that could be setting rules on the same folder. \leq 4>

2.2.1.3.2.6 PidTagRuleLevel

Type: PtypInteger32

This property is not used; if setting this property, the client MUST pass in 0x00000000.

2.2.1.3.2.7 PidTagRuleUserFlags

Type: PtypInteger32

A property set by the client for the exclusive use of the client. The server MUST preserve this value if it was set by the client, but MUST ignore it during rule evaluation and processing.

2.2.1.3.2.8 PidTagRuleProviderData

Type: PtypBinary

An opaque property that the client sets for the exclusive use of the client. The server MUST preserve this value if it was set by the client but MUST ignore its contents during rule evaluation and processing.

2.2.1.3.2.9 PidTagRuleCondition

Type: PtypServerEntryId

The condition used when evaluating the rule. The condition is expressed as a **restriction** (as specified in [MS-OXCDATA]) and the **PropertyValue** buffer contains the restriction structure packaged as specified in [MS-OXCDATA] (using 2-byte sized COUNT values).

2.2.1.3.2.10 PidTagRuleActions

Type: PtypServerEntryId

The set of actions associated with the rule. Its structure is specified in section 2.2.5, using a 2-byte sized COUNT value.

2.2.2 RopGetRulesTable Format

The syntax of the <u>RopGetRulesTable</u> request and response buffers are specified in the <u>[MS-OXCROPS]</u> protocol.

The <u>RopGetRulesTable</u> remote operation (ROP) creates a table object through which the client can access the standard rules in a folder using table operations as specified in the <u>[MS-OXCTABL]</u> protocol. The table returned by the server MUST contain all standard rules associated with a given

[MS-OXORULE] — v20091030 E-Mail Rules Protocol Specification

Copyright © 2008 Microsoft Corporation.

folder. Each row in the table MUST represent one rule. The properties in each row are the properties set when the rule was created or modified.

This section specifies the syntax and semantics of various fields that are not fully specified in the [MS-OXCROPS] protocol.

2.2.2.1 Request Buffer

2.2.2.1.1 InputHandleIndex

The input handle for this operation is a Folder Object handle representing the folder for which rules are to be retrieved.

2.2.2.1.2 TableFlags

This is an 8-bit field as specified below.

0	1	2	3	4	5	6	7
×	υ	×	×	×	×	×	x

 ${\bf U}$ (bit mask 0x40): Set if the client is requesting that string values in the table to be returned as ${\bf Unicode}$ strings.

X: Unused. This bit MUST be set to 0 by the client and ignored by the server.

2.2.2.2 Response Buffer

2.2.2.2.1 InputHandleIndex

The input handle in the response buffer MUST be the same as the input handle in the request buffer for this operation.

2.2.2.2.2 ReturnValue

The ReturnValue is a 32-bit unsigned integer value that indicates the result of the operation. To indicate success, the server MUST return 0x00000000. For a list of common error return values, see [MS-OXCDATA].

2.2.3 RopUpdateDeferredActionMessages Format

The format of the <u>RopUpdateDeferredActionMessages</u> request and response buffers are specified in the <u>[MS-OXCROPS]</u> protocol.

When the server generates DAMs for a message, the server MUST set the value of <u>PidTagHasDeferredActionMessages</u> property on the message to TRUE.

During e-mail **download**, the **EntryID** identifying a message in the messaging system can change, for example when the client downloads the message into a store different than the server store. In such cases, as detailed in section <u>3.1.4.4</u>, the messaging client MUST send the server a <u>RopUpdateDeferredActionMessages</u> request with the appropriate information on the message EntryID change as soon as the message's EntryID has been updated on the client.

[MS-OXORULE] — v20091030 E-Mail Rules Protocol Specification 17 / 54

Copyright © 2008 Microsoft Corporation.

This section specifies the syntax and semantics of various fields that are not fully specified in the [MS-OXCROPS] protocol.

2.2.3.1 Request Buffer

2.2.3.1.1 InputHandleIndex

The input handle for this operation is a **Logon object** handle.

2.2.3.1.2 ServerEntry IdSize

WORD value representing the length, in bytes, of the **ServerEntryId** field.

2.2.3.1.3 ServerEntryId

Byte array representing the EntryID of the message on the server for which the DAM has been generated. The length of this byte array is specified by the <u>ServerEntryIdSize</u> field.

2.2.3.1.4 ClientEntry IdSize

WORD value representing the length, in bytes, of the **ClientEntry Id** field.

2.2.3.1.5 ClientEntry Id

Byte array representing the EntryID of the message downloaded by the client to which the DAM will now apply. The length of this byte array is specified by the <u>ClientEntryIdSize</u> field.

2.2.3.2 Response Buffer

2.2.3.2.1 InputHandleIndex

The input handle in the response buffer MUST be the same as the input handle in the request buffer for this operation.

2.2.3.2.2 ReturnValue

The ReturnValue is a 32-bit unsigned integer value that indicates the result of the operation. To indicate success, the server MUST return 0x00000000. For a list of common error return values, see [MS-OXCDATA].

2.2.4 Extended Rules Message Syntax

The standard rules protocol has one major limitation as a consequence of using the ROP layer as the underlying transport – there is an inherent size limitation of 32kb per ROP package. To work around this limitation, extended rules were created. Extended rules are built using the [MS-OXCMSG] protocol. An extended rule is defined as an FAI message in a folder that MUST have the value of the PidTagMessageClass property set to "IPM.ExtendedRule.Message". This FAI message also has a set of rule-related properties set on it, as specified below. To create, modify or delete an extended rule, the application MUST create, modify or delete the underlying FAI message.

Extended rules use a different set of properties than <u>RopModifyRules</u>. However, these properties map to properties for <u>RopModifyRules</u>; and except where noted, their formats are identical and the same syntactic restrictions and semantic meanings of values apply as the respective property defined in section <u>2.2.1.3.2</u>.

[MS-OXORULE] — v20091030 E-Mail Rules Protocol Specification

Copyright © 2008 Microsoft Corporation.

2.2.4.1 Properties of an Extended Rule

The following properties have a particular meaning when set on FAI messages representing an extended rule. The application can store additional meta-data in any other property on the FAI message. The server MUST ignore any properties not explicitly listed here when evaluating extended rule.

2.2.4.1.1 PidTagRuleMsgName

This string property SHOULD be set on the FAI message. This property has the same semantics as $\underline{PidTagRuleName}$ defined in section $\underline{2.2.1.3.2.4}$.

2.2.4.1.2 PidTagMessageClass

Type: PtypString

This property MUST be set on the FAI message, and MUST have a value of "IPM.ExtendedRule.Message".

2.2.4.1.3 PidTagRuleMsgSequence

Type: PtypInteger32

This property MUST be set on the FAI message. This property has the same semantics as $\underline{PidTagRuleSequence}$ defined in section $\underline{2.2.1.3.2.2}$.

2.2.4.1.4 PidTagRuleMsgState

Type: PtypInteger32

This property MUST be set on the FAI message. This property has the same semantics and flag meanings as $\underline{PidTagRuleState}$ defined in section $\underline{2.2.1.3.2.3}$.

2.2.4.1.5 PidTagRuleMsgUserFlags

Type: PtypInteger32

This property MAY be set on the FAI message. This property has the same semantics as PidTagRuleUserFlags defined in section 2.2.1.3.2.7.

2.2.4.1.6 PidTagRuleMsgLevel

Type: PtypInteger32

This property SHOULD be set on the FAI message. This property has the same semantics as $\underline{PidTagRuleLevel}$ defined in section $\underline{2.2.1.3.2.6}$.

2.2.4.1.7 PidTagRuleMsgProvider

Type: PtypString

This property MUST be set on the FAI message. This property has the same semantics as $\underline{PidTagRuleProvider}$ defined in section $\underline{2.2.1.3.2.5}$.

[MS-OXORULE] — v20091030 E-Mail Rules Protocol Specification

Copyright © 2008 Microsoft Corporation.

2.2.4.1.8 PidTagRuleMsgProviderData

Type: PtypBinary

This property MAY be set on the FAI message. This property has the same syntax and semantics as $\underline{PidTagRuleProviderData}$ defined in section $\underline{2.2.1.3.2.8}$.

2.2.4.1.9 PidTagExtendedRuleMessageActions

Type: PtypBinary

This property MUST be set on the FAI message. This property serves the same purpose as <u>PidTagRuleActions</u>; however, it contains additional information about the **named properties** used. All string values contained in any part of the action buffer used to contain actions MUST be in Unicode format. The format of this property is defined in section <u>2.2.4.2</u>.

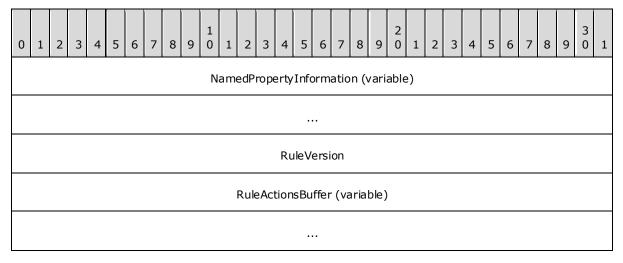
2.2.4.1.10 PidTagExtendedRuleMessageCondition

Type: PtypBinary

This property MUST be set on the FAI message. This property serves the same purpose as <u>PidTagRuleCondition</u>; however, it contains additional information about the named properties used. All string values contained in any part of this condition property value MUST be in Unicode format. The format of this property is defined in section <u>2.2.4.3</u>. If the <u>PidTagExtendedRuleSizeLimit</u> property is set on the Logon object (as specified in <u>[MS-OXCSTOR]</u>), the client MUST keep the size of the <u>PidTagExtendedRuleMessageCondition</u> under the value specified by the <u>PidTagExtendedRuleSizeLimit</u> property; conversely, the server MUST return an error if the client does attempt to set a binary property that is too large.

2.2.4.2 Extended Rule Actions Format

An extended rule's <u>PidTagExtendedRuleMessageActions</u> property contains additional information about the version of the rule and the named properties stored in the rule action, as well as information about the actions to be performed by this rule. The format of the binary property is specified as follows.



NamedPropertyInformation (variable): Specifies information about named properties used in this action as specified in section <u>2.2.4.4</u>.

[MS-OXORULE] — v20091030 E-Mail Rules Protocol Specification

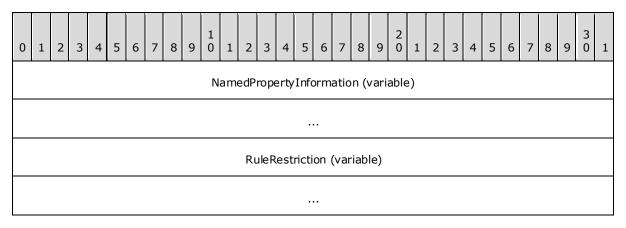
Copyright © 2008 Microsoft Corporation.

RuleVersion (4 bytes): Specifies the extended rules version format. This document defines version 1, and thus this value MUST be set to 0x00000001.

RuleActionsBuffer (variable): A structure containing the actions to be executed when this rule condition evaluates to true. The format of this structure is defined in section 2.2.5, using a 4-byte COUNT value (see section 1.1 for a definition of COUNT).

2.2.4.3 Extended Rule Condition Format

Similar to extended rule actions, extended rule conditions contain information about any named properties contained inside of them. The format of the <u>PidTagExtendedRuleMessageCondition</u> binary property is specified as follows.



NamedPropertyInformation (variable): Specifies information about named properties used in this condition as specified in section <u>2.2.4.4</u>.

RuleRestriction (variable): A structure containing the condition to be evaluated, represented as a restriction structure. The format of this restriction structure is defined in [MS-OXCDATA], using a 4-byte COUNT value.

2.2.4.4 Named Property Information Format

The Named Property Information Format provides context to any named property tags which are present in the structure it precedes. For every distinct (unique) named property used in the structure it precedes, the **Named Property Information** structure MUST contain one **PropId** – **NamedProperty** pair. Each **PropId** field is a **property ID** that MUST have a value of 0x8000 or greater and uniquely identifies the named property within an extended rule.

The format of the **Named Property Information** structure is specified as follows.

0	1	2	3	4	5	6	7	8	9	1 0	1	2	3	4	5	6	7	8	9	2 0	1	2	3	4	5	6	7	8	9	3 0	1
					N	oOf	Nan	nedl	Prop	os												I	Prop	oId	1						
																						F	Prop	٥Id	N						

[MS-OXORULE] — v20091030 E-Mail Rules Protocol Specification

Copyright © 2008 Microsoft Corporation.

NamedPropertiesSize
NamedProperty (variable)
NamedPropertyN (variable)

NoOfNamedProps (2 bytes): Specifies the number of named property mappings that are packed in this buffer. If no named properties are used in the structure that follows the **Named Property Information** buffer, the value of this field MUST be 0x0000.

PropId1 (4 bytes): the first PropId field

PropIdN (2 bytes): the last (NoOfNamedProps) PropId field.

- **NamedPropertiesSize (4 bytes):** The total size, in bytes, of the following fields. Only present if **NoOfNamedProps** is greater than zero.
- **NamedProperty (variable):** Specifies the first **PropertyName** structure, whose format is specified in [MS-OXCDATA].

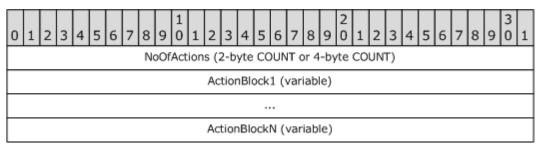
NamedPropertyN (variable): Specifies the last (NoOfNamedProps) PropertyName structures.

Note that if there are no named properties to be listed, the **Named Property Information** reduces to a 2-byte WORD value of 0x0000.

2.2.5 Rule Action Format

The rule action data buffer MUST have one or more blocks of a binary data to specify various actions of the rule, as specified in the following table.

The COUNT data type MUST be either a 2-byte WORD or a 4-byte DWORD, depending on the context where this section is referenced: within a given buffer, COUNT is always 2 bytes or always 4 bytes, never a mix of the two. Unless explicitly specified, any document referring to this section MUST assume a 2-byte size for the COUNT data type.



NoOfActions (COUNT): Specifies the number of **ActionBlocks** that are packed in this buffer. This number MUST be greater than zero.

[MS-OXORULE] — v20091030 E-Mail Rules Protocol Specification

Copyright © 2008 Microsoft Corporation.

ActionBlock1 (variable length structure): Specifies an action, see section 2.2.5.1.

ActionBlockN (variable length structure): Specifies an action (the last of the NoOfActionsActionBlock fields).

2.2.5.1 Action Block Buffer Format

The format of an action data block buffer is specified as follows.

0	1	2	3	4	5	6	7			1 0 nLe														4	5	6	7	8	9	3 0	1
		Ac	tior	٦Ty	ре		ActionLength (2-byte COUNT or 4-byte COUNT) ActionFlavor																								
		Act (co			vor ed)													Act	tior	۱Fla	gs										
		Act (co		nFla inu												A	ctio	nD	ata	(v	aria	able	2)								

ActionLength (COUNT): MUST be the cumulative length (in **BYTES**) of the subsequent fields in this ActionBlock.

ActionType (BYTE): Specifies the types of action (see table in section 2.2.5.1.1).

ActionFlavor (DWORD): MUST be used in conjunction with specific ActionTypes that support it, and MUST be zero otherwise (see section 2.2.5.1.2).

ActionFlags (DWORD): Client-defined flags.

ActionData (variable length binary): Specifies action data based on the ActionType. For more details see section 2.2.5.1.3.

2.2.5.1.1 Action Types

The **ActionType** field MUST have one of the following values.

Name	Value	Description
OP_MOVE	0x01	Moves the Message to a folder. MUST NOT be used in a public folder rule.
OP_COPY	0x02	Copies the Message to a folder. MUST NOT be used in a public folder rule.
OP_REPLY	0x03	Replies to the Message.
OP_OOF_REPLY	0x04	Sends an Out of Office (OOF) reply to the Message.
OP_DEFER_ACTION	0x05	Used for actions that cannot be executed by the server (like playing a sound). MUST NOT be used in a public folder rule.
OP_BOUNCE	0x06	Rejects the Message back to the sender.
OP_FORWARD	0x07	Forwards the Message to a recipient address.
OP_DELEGATE	0x08	Assigns the Message to another recipient.
OP_TAG	0x09	Adds or changes a property on the Message.

[MS-OXORULE] — v20091030 E-Mail Rules Protocol Specification

Copyright © 2008 Microsoft Corporation.

Name	Value	Description
OP_DELETE	0x0A	Deletes the Message.
OP_MARK_AS_READ	0x0B	Sets the MSGFLAG_READ in the <u>PidTagMessageFlags</u> property on the Message (see <u>[MS-OXPROPS]</u>)

2.2.5.1.2 Action Flavors

The only action types that currently support an Action Flavor are **OP_REPLY**, **OP_OOF_REPLY** and **OP_FORWARD**. The value of **ActionFlavor** MUST be 0x00000000 if **ActionType** is not one of these values.

If ActionType is **OP_FORWARD**, **ActionFlavor** MUST be a combination of the bitwise flags specified as follows.

0	1	2	3	4	5	6	7	8	9	1 0	1	2	3	4	5	6	7	8	9	2 0	1	2	3	4	5	6	7	8	9	3 0	1
x	x	×	x	×	A T	NC	P R	ΤM	x	×	x	x	x	x	×	×	x	×	x	x	x	×	×	×	x	x	×	x	x	x	x

PR (bit mask 0x00000001): Preserves the sender information and indicates that the message was auto-forwarded. Can be combined with the NC **ActionFlavor** flag.

 ${\rm NC}$ (bit mask 0x00000002): Forwards the message without making any changes to the message. Can be combined with PR ActionFlavor flag.

AT (bit mask 0x00000004): Makes the message an **attachment** to the forwarded message. This value MUST NOT be combined with other **ActionFlavor** flags.

TM (bit mask 0x00000008): Indicates that the message SHOULD be forwarded as a **Short Message Service (SMS)** text message. This value MUST NOT be combined with other **ActionFlavor** flags.

X: Unused. This bit MUST be set to 0 by the client and ignored by the server.

If ActionType is **OP_REPLY** or **OP_OOF_REPLY**, **ActionFlavor** MUST have one of the values specified in the following table (a value of 0x00000000 indicates standard reply behavior):

0	1	2	3	4	5	6	7	8	9	1 0	1	2	3	4	5	6	7	8	9	2 0	1	2	3	4	5	6	7	8	9	3 0	1
×	×	×	×	×	×	S T	N S	×	×	×	×	×	x	×	×	×	×	×	×	×	×	×	×	×	×	×	x	×	x	×	×

NS: Do not send the message to the message sender (the reply **template** MUST contain recipients in this case).

ST: Server will use a fixed, server-defined text in the reply message and ignore the text in the reply template.

2.2.5.1.3 Action Data Buffer Format

The **ActionData** buffer is different for each **ActionType** and MUST use the appropriate format specified in this section.

[MS-OXORULE] — v20091030 E-Mail Rules Protocol Specification

Copyright © 2008 Microsoft Corporation.

2.2.5.1.3.1 OP_MOVE and OP_COPY Action Data Buffer Format

A Move/Copy action is used to move or copy an incoming message to a specified folder in the destination store. The **ActionData** buffer used in an action of type **OP_MOVE** or **OP_COPY** and the packet structure is specified as follows.

0	1		2	3	4	5	6	7	8	9	1 0	1	2	3	4	5	6	7	8	9	2 0	1	2	3	4	5	6	7	8	9	3 0	1
	Fo	old	ler	InT	This	sto	ore							4	Sto	reE	IDS	Size	9						~	Sto	reE	ID	(va	rial	ole)	
5	Sto	rel	EI	D (cor	itin	ueo	I)						F	old	erE	ID	Size	e						F	old	erE	ID	(va	aria	ble)
													Fc	olde	erEI	D (cor	ntin	ue	d)												

FolderInThisStore (BYTE): MUST be either 0x01 if the folder whose **entry ID** is **FolderEID** is in the server store, or 0x00 if the folder is in a different store (for example, a local store the server cannot access).

StoreEIDSize (WORD): The size of the StoreEID byte array.

StoreEID (BYTE array): The binary buffer specifies the destination store EntryID.

FolderEIDSize (WORD): The size of the FolderEID byte array.

FolderEID (BYTE array): The binary buffer specifies the destination folder's EntryID.

Furthermore, if the value of the **FolderInThisStore** field is 0x01, the **FolderEID BYTE** array MUST have the following structure.

0	1	1 2	3	4	5	6	7	8	9	1 0	1	2	3	4	5	6	7	8	9	2 0	1	2	3	4	5	6	7	8	9	3 0	1
			Ту	ре														F	old	erIl	D										
Г																															
Γ																			I	D											
Γ																															
Γ																		P	ado	din	9										

Type (BYTE): MUST be set to 0x01.

FolderID (8-byte unsigned integer): MUST be set to the FID of the destination folder.

Padding (unsigned LONG): MUST be set to 0x0000000.

2.2.5.1.3.2 OP_REPLY and OP_OOF_REPLY Action Data Buffer Format

The Reply/OOF Reply ActionData buffer format is specified as follows.

[MS-OXORULE] — v20091030 E-Mail Rules Protocol Specification

Copyright © 2008 Microsoft Corporation.

0	1	2	3	4	5	6	7	8	9	1 0	1	2	3	4	5	6	7	8	9	2 0	1	2	3	4	5	6	7	8	9	3 0	1
											F	Rep	lyT∉	emp	late	FID) (v	aria	ble))											
																•															
											F	Repl	уТє	mp	late	MIC) (v	aria	ble)											
																•															
											R	eply	/Tei	mpl	ate	GUI	D (\	vari	able	e)											
																•															

ReplyTemplateFID (variable): The reply template 8-byte FID (see below).

ReplyTemplateMID (variable): The reply template 8-byte MID (see below).

ReplyTemplateGUID (variable): The reply template **GUID** (see below).Before creating a rule that has an OP_REPLY or OP_OOF_REPLY ActionType, the client MUST first create a Reply template FAI message in the same folder as the rule. For more details on creating and manipulating FAI messages, see [MS-OXCMSG].

The following steps specify how to create a Reply template:

- 1. Create a new FAI message in the folder.
- Set the value of the <u>PidTagMessageClass</u> property to a string that has the prefix "IPM.Note.rules.ReplyTemplate." (for OP_REPLY) or "IPM.Note.rules.OOFTemplate." (for OP_OOF_REPLY).
- 3. Set the value of the <u>PidTagReplyTemplateId</u> property with a newly generated GUID.
- 4. Set the value of <u>PidTagSubject</u> property, the text of the message and other message properties as desired.
- 5. Save the newly created message.
- 6. Get the value of the MID and FID from the saved message.

For more details about creating and working with FAI messages, see [MS-OXCFOLD] and [MS-OXCMSG].

The ReplyTemplateGUID field in the reply ActionData buffer is the value of the GUID generated by the client at step 3 above, which is also stored on the reply template message as the value of the <u>PidTagReplyTemplateId</u> property. The ReplyTemplateGUID field MUST be unique in the folder - no two reply templates can share the same GUID.

[MS-OXORULE] — v20091030 E-Mail Rules Protocol Specification 26 / 54

Copyright © 2008 Microsoft Corporation.

2.2.5.1.3.3 OP_DEFER_ACTION Action Data Buffer Format

If one or more actions for a specific rule cannot be executed on the server, the rule MUST be a client-side rule, whose **ActionType** MUST be OP_DEFER_ACTION. Execution of the rule is postponed until the client is available.

The messaging client encodes the rule information as a client-dependent data structure designating the action to be performed. The format is client implementation dependent and contains enough information to allow the client to perform the client-side operation when requested. The size of the buffer is obtained by reading the **ActionLength** value in the **ActionBlock** containing an **OP_DEFER_ACTION** ActionType.

If the action type is **OP_DEFER_ACTION**, the **ActionData** buffer is completely under the control of the messaging client that created the rule. This binary buffer MUST be treated as an opaque **binary large object (BLOB)** by the server. When a Message that satisfies the rule condition is received, the server creates a DAM and places the entire content of the ActionBlock as a property on the DAM for the client to execute (see section <u>3.2.4.1.2</u>).

2.2.5.1.3.4 OP_FORWARD and OP_DELEGATE Action Data Buffer Format

The **ActionData** buffer format that MUST be used with the OP_FORWARD and OP_DELEGATE action types is specified as follows.

0	1	2	3	4	5	6	7	8	9	1 0	1	2	3	4	5	6	7	8	9	2 0	1	2	3	4	5	6	7	8	9	3 0	1
							I	Rec	ipie	ento	Cou	Int	(2-	byt	e C	:ou	NT	or	4-ł	oyte	e O	ou	NT))							
Γ											F	leci	ipie	ntE	sloc	k1	sv)	ria	ble)											
											R	leci	pie	ntB	loc	kΝ	(vā	ria	ble)											

RecipientCount (COUNT): Specifies the number of recipient blocks. This number MUST be greater than zero.

RecipientBlock1 (variable length binary): Specifies recipient information (see table below).

RecipientBlockN (variable length binary): Last of RecipientCount RecipientBlocks.

The **RecipientBlock** data buffer packet structure is specified as follows.

0	1	2	3	4	5	6	7	8	9	1 0	1	2	3	4	5	6	7	8	9	2 0	1	2	3	4	5	6	7	8	9	3 0	1
		R	ese	rve	ed			NoOfProperties (2-byte COUNT or 4-byte COUNT)																							
	N			ope nue		25									F	Prop	per	tyV	alu	e1	(va	ria	ble))							
											F	Prop	pert	tyV	alu	eN	(va	rial	ble)											

Reserved (BYTE): MUST be set to 0x01.

[MS-OXORULE] — v20091030 E-Mail Rules Protocol Specification

Copyright © 2008 Microsoft Corporation.

NoOfProperties (COUNT): Specifies the number of properties in the block. This number MUST be greater than zero.

PropertyValue1 (variable length structure): Specifies the first PropertyValue structure.

PropertyValueN (variable length structure): Last of NoOfProperties PropertyValue structures.

For details about parsing the **PropertyValue** structure, see [MS-OXCDATA]. The client MUST at a minimum specify values for the <u>PidTagDisplayName</u>, <u>PidTagEmailAddress</u>, and <u>PidTagRecipientType</u> properties in the forward/delegate **ActionData** buffer.

2.2.5.1.3.5 OP_BOUNCE Action Data Buffer Format

The Bounce ActionData buffer format packet structure is specified as follows.

BounceCode (DWORD): Specifies a bounce code as specified below.

The **BounceCode** field MUST have one of the following values.

Value	Description
0x000000D	The message was refused because it was too large.
0x000001F	The message was refused because it cannot be displayed to the user.
0x0000026	The message delivery was denied for other reasons.

2.2.5.1.3.6 OP_TAG Action Data Buffer Format

An OP_TAG action Data Buffer is a **PropertyValue** structure, packaged as specified in <u>[MS-OXCDATA]</u>.

2.2.5.1.3.7 OP_DELETE or OP_MARK_AS_READ Data Buffer Format

The incoming messages are deleted $\leq 5 \geq$ or marked as read according to the ActionType itself. These actions have no **ActionData** buffer.

2.2.6 Deferred Action Message (DAM) Syntax

A Deferred action Message MUST be created by the server to indicate to the client that it must further process a client-side rule action. This process is specified in section 3.2.4.1.2 of this document.

In addition to properties required on any Message (as specified in <u>[MS-OXCMSG]</u>), the following properties are specific to a DAM.

2.2.6.1 PidTagMessageClass

Type: PtypString

This property MUST be set to "IPC.Microsoft Exchange 4.0.Deferred action".

2.2.6.2 PidTagDamBackPatched

Type: PtypBoolean

[MS-OXORULE] — v20091030 E-Mail Rules Protocol Specification

Copyright © 2008 Microsoft Corporation.

This property MUST be set to FALSE when the DAM is generated; it MUST be set to TRUE if the DAM was updated by the server as a result of a <u>RopUpdateDeferredActionMessages</u> request.

2.2.6.3 PidTagDamOriginalEntryId

Type: PtypBinary

This property MUST be set to the EntryID of the delivered (target) Message which the client has to process.

2.2.6.4 PidTagRuleProvider

Type: PtypString

This property MUST be set to the same value as the $\underline{PidTagRuleProvider}$ property on the rule(s) that have generated the DAM.

2.2.6.5 PidTagRuleFolderEntryId

Type: PtypBinary

This property MUST be set to the EntryID of the folder where the rule that triggered the generation of this DAM is stored.

2.2.6.6 PidTagClientActions

Type: PtypBinary

This property is a binary buffer specifying the actions the client must take on the Message. The buffer MUST be packed according to the rule action Buffer format specified in section 2.2.5. The server MUST place in this property the relevant actions as they were set by the client when the rule was created or changed using <u>RopModifyRules</u>. Note that the server can combine actions from different rules into one DAM, in which case the rule actions will be concatenated in the DAM's <u>PidTagClientActions</u> using the proper action syntax specified in section 2.2.5.

2.2.6.7 PidTagRuleId

Type: PtypInteger64

This property is a buffer obtained by concatenating the $\underline{PidTagRuleId}$ values (8-bytes each) from all the rules that contributed actions in the $\underline{PidTagClientActions}$ property. The length of this binary property MUST be a multiple of 8 bytes.

2.2.7 Deferred Error Message (DEM) Syntax

A Deferred Error Message SHOULD be created by the server when an error is encountered while executing a rule. This process is specified in section 3.2.4.1.3 of this document.

In addition to properties required on any Message (as specified in <u>[MS-OXCMSG]</u>), the following properties are specific to a DEM.

2.2.7.1 PidTagMessageClass

Type: PtypString

This property MUST be set to "IPC.Microsoft Exchange 4.0.Deferred Error".

[MS-OXORULE] — v20091030 E-Mail Rules Protocol Specification

Copyright © 2008 Microsoft Corporation.

2.2.7.2 PidTagRuleError

Type: PtypInteger32

This property MUST be set to one of the following values, indicating the cause of the error encountered during the execution of the rule:

Value	Meaning
0×0000001	Generic error that doesn't fall into any of the other categories .
0×0000002	Error opening the rules folder.
0×0000003	Error delivering the Message.
0×0000004	Error while parsing the rule format.
0×0000005	Error processing the rule.
0×0000006	Error moving or copying the Message to the destination folder.
0×0000007	Permission error moving or copying the Message to the destination folder.
0×0000008	Error creating the Deferred action Message.
0×0000009	Error sending as another user.
A0000000A	Error retrieving the reply template.
0×000000B	Generic error while executing the rule on the server.
0x000000C	Error processing rule due to Mailbox quotas.
0x000000D	Error processing the Message due to the large number of recipients.
0x0000000E	Error copying or moving a Message due to folder quotas.

2.2.7.3 PidTagRuleActionType

Type: PtypInteger32

This property MUST be set to the ActionType (see rule action Types in section 2.2.5.1.1) of the action in the rule that failed, or 0x00000000 if the failure is not specific to an action. Related property: <u>PidTagRuleActionNumber</u>.

2.2.7.4 PidTagRuleActionNumber

Type: PtypInteger32

This property MUST be set to the index (0-based) of the action that failed, or 0x00000000 if the failure is not specific to an action; the ActionType of the action at this index MUST be the same value as the value of <u>PidTagRuleActionType</u> in this DEM. Related property: <u>PidTagRuleActionType</u>.

2.2.7.5 PidTagRuleProvider

Type: PtypString

[MS-OXORULE] — v20091030 E-Mail Rules Protocol Specification

Copyright © 2008 Microsoft Corporation.

This property MUST be set to the same value as the $\underline{PidTagRuleProvider}$ on the rule(s) that have caused the DEM to be generated.

2.2.7.6 PidTagDamOriginalEntryId

Type: PtypBinary

This property MUST be set to the EntryID of the Message that was being processed by the server when this error was encountered (i.e., the "delivered Message").

2.2.7.7 PidTagRuleFolderEntryId

Type: PtypBinary

This property MUST be set to the EntryID of the folder where the rule that triggered the generation of this DEM is stored.

2.2.7.8 PidTagRuleId

Type: PtypInteger64

This property MUST be set to the same value as the value of the <u>PidTagRuleId</u> property on the rule that has generated this error.

[MS-OXORULE] — v20091030 E-Mail Rules Protocol Specification

Copyright © 2008 Microsoft Corporation.

3 Protocol Details

3.1 Client Details

3.1.1 Abstract Data Model

This section describes a conceptual model of possible data organization that an implementation maintains to participate in this protocol. The described organization is provided to facilitate the explanation of how the protocol behaves. This document does not mandate that implementations adhere to this model as long as their external behavior is consistent with that described in this document.

The following sections describe the high-level objects used in this protocol.

3.1.1.1 Rules Table

When manipulating or using standard rules, the client MAY keep an in-memory table representation of the rules. The client ensures that its representation of the rules table and the server's representation match.

3.1.1.2 Deferred Actions Contents Table

The client maintains a **contents table** that describes the DAMs and DEMs contained in the Deferred Action Folder (DAF). The client ensures that the rows in this table representing DAMs and DEMs are processed in a timely manner as specified in section 3.1.4.1.

3.1.2 Timers

None.

3.1.3 Initialization

None.

3.1.4 Higher-Layer Triggered Events

3.1.4.1 Processing DAMs and DEMs

If the messaging client creates any rules, it SHOULD monitor the Deferred Action Folder (DAF) for DAMs and DEMs the server MAY place in that folder and process the ones identified by the <u>PidTagRuleProvider</u> value the client supports. The server MUST place a Message in the DAF either when it needs the client to perform an action as a result of a client-side rule (DAM) or when it encounters a problem performing an action of a server-side rule (DEM).

The DAF is a special Folder that the server MUST create, as specified in [MS-OXOSFLD].

After the client connects to the server, the higher layer SHOULD call the client implementing this protocol to inspect the contents of the DAF (see [MS-OXCFOLD]). The higher layer SHOULD also call the client when it detects a new DAM or DEM being placed in the DAF. The client MUST process DAMs and DEMs as specified in the subsections below.

[MS-OXORULE] — v20091030 E-Mail Rules Protocol Specification

Copyright © 2008 Microsoft Corporation.

3.1.4.1.1 Processing a DAM

When processing a DAM, the client MUST first determine if it has to process the DAM by inspecting the value of <u>PidTagRuleProvider</u> property on the DAM. If the value matches one of the rule provider strings the client supports, the client SHOULD process the DAM at its earliest convenience; otherwise, the client MUST ignore the DAM.

In addition to <u>PidTagRuleProvider</u>, when processing a DAM the client can use any combination of the properties the server sets on the DAM as specified in section <u>2.2.6</u> in order to complete the execution of the rule. In particular, the client MUST use the value of <u>PidTagDamOriginalEntryId</u> to identify the Message it needs to take action on, and it SHOULD use the value of the <u>PidTagClientActions</u> property to identify what actions it needs to execute on the Message.

After processing a DAM, the client MUST delete the DAM. For more details about how to delete a Message, see [MS-OXCFOLD].

3.1.4.1.2 Processing a DEM

When processing a Deferred Error Message (DEM) the client MUST first determine if it has to process the DEM by inspecting the value of <u>PidTagRuleProvider</u> property on the DEM. If the value matches one of the rule provider strings the client supports, the client SHOULD process the DEM at its earliest convenience; otherwise, the client MUST ignore the DEM.

In addition to <u>PidTagRuleProvider</u>, when processing a DEM the client can use any combination of the properties the server sets on the DEM as specified in section <u>2.2.7</u>. In particular, the client SHOULD use the value of <u>PidTagRuleError</u> to identify what error occurred, and it SHOULD use the values of <u>PidTagRuleFolderEntryId</u> and <u>PidTagRuleId</u> if it needs to get more information about the rule that failed and return that information to the higher levels.

As a result of processing the DEM, the higher levels SHOULD display an error to the user or take programmatic action as a result of a rule in error.

After processing a DEM, the messaging client MUST delete the DEM. For more details about how to delete a Message, see [MS-OXCFOLD].

3.1.4.2 Retrieving Existing Rules

When a higher layer needs to inspect the standard rules or needs to display these rules to the user, the messaging client MUST retrieve the rules from the server using the <u>RopGetRulesTable</u> request as specified in section <u>2.2.2</u>. The higher level MUST use the returned table handle, as specified in <u>[MS-OXCTABL]</u>, to access rule properties.

The table returned by <u>RopGetRulesTable</u> contains one rule per row. The columns available in this table are the properties specified in section <u>2.2.1.3.2</u>, and their values are the same the client set previously using a <u>RopModifyRules</u> request. If the client did not set a value for that column property in the <u>RopModifyRules</u> request, the server MAY return an appropriate default value or it MAY return an error code in that column.

When a higher layer needs to inspect the extended rules or needs to display the extended rules to the user, the messaging client MUST retrieve the FAI contents table of the folder of interest and restrict the folder where <u>PidTagMessageClass</u> is equal to "IPM.ExtendedRules.Message". See [MS-OXCFOLD] and [MS-OXCTABL] for more details about retrieving an FAI contents table and restricting a table.

[MS-OXORULE] — v20091030 E-Mail Rules Protocol Specification

Copyright © 2008 Microsoft Corporation.

3.1.4.3 Adding, Modifying or Deleting Rules

When a higher layer needs to modify standard rules either or as a result of user interaction, the messaging client MUST do so using <u>RopModifyRules</u> as specified in section 2.2.1.

When the client adds or modifies rules, the client MUST ensure these operations do not affect existing rules that belong to different rule providers. The client also MUST ensure the uniqueness of the rule provider name it's using, i.e. the client MUST ensure that the value of the <u>PidTagRuleProvider</u> property it's using does not collide with well-known rule provider names used by other mail clients connecting to the same mailbox (see section <u>2.2.1.3.2.5</u>).

When adding a rule, the client MUST set values for <u>PidTagRuleProvider</u>, <u>PidTagRuleCondition</u> and <u>PidTagRuleActions</u> properties on each rule in the ROP request buffer. The client MAY set values for <u>PidTagRuleUserFlags</u> and <u>PidTagRuleProviderData</u> as neœssary for storing additional data. The client SHOULD send values for the other properties specified in section <u>2.2.1.3.2</u> in the ROP request buffer as appropriate.

When modifying a rule, the client MUST send values for <u>PidTagRuleId</u> and SHOULD send values for properties that have changed, as specified in section 2.2.1.3.2.

When deleting a rule, the client MUST only send the value of <u>PidTagRuleId</u> property in the ROP request buffer.

The same considerations apply to equivalent (see section 2.2.4.1) properties present on an extended rule message. To add, modify, or delete an extended rule a messaging client would add, modify, or delete the FAI message representing that rule. The messaging client uses standard message operations to do so (refer to [MS-OXCMSG] for more details).

3.1.4.3.1 Public Folder Rules Considerations

The client MUST limit the conditions and actions that are available for public folders to server-side rules by only using rule actions that can be executed by the server.

3.1.4.3.2 Client-Specific Rule Metadata Storage

The client can choose to implement richer rules functionality than provided by the server (e.g. rules that are evaluated when sending a message). The client can also store additional rules metadata that is opaque to the server. If the client does have metadata associated with rules in the rules table, the client MUST store this metadata in a **Rule FAI Message** stored in the **Inbox** special folder (specified in [MS-OXOSFLD]).

The Rules FAI Message is an FAI message as specified in [MS-OXCMSG]. The client MUST create (or open, if already present) the Rules FAI Message in the Inbox special folder. This message MUST be identified by the values of its <u>PidTagSubject</u> and <u>PidTagMessageClass</u> properties as follows: the value of the <u>PidTagMessageClass</u> property MUST be set to "IPM.RuleOrganizer"; the value of the <u>PidTagSubject</u> property MUST be set to "Outlook Rules Organizer".

Other properties on the Rules FAI Message are completely up to the client application(s) and MUST be treated by the server as opaque $\leq 6 \geq$.

3.1.4.4 Downloading a message to a different store

The messaging client can download or move a message from the server to a different store. As a result, the EntryID that uniquely identifies this message in the messaging system can change. Because the process of downloading or moving the message is independent of rules processing, the client MUST inform the server of this change in the value of the message EntryID.

[MS-OXORULE] — v20091030 E-Mail Rules Protocol Specification 34 / 54

Copyright © 2008 Microsoft Corporation.

If the client changes the EntryID of a message that has the <u>PidTagHasDeferredActionMessages</u> **property set** to TRUE, the client MUST send a <u>RopUpdateDeferredActionMessages</u> to the server as specified in section <u>2.2.3</u>, informing the server of the EntryID change.

3.1.5 Message Processing Events and Sequencing Rules

The messages specified in section 2.2 of this protocol are all sent by the client and processed by the server. The client MUST process the ROP response buffer associated with each Message it sends.

3.1.6 Timer Events

None.

3.1.7 Other Local Events

None.

3.2 Server Details

3.2.1 Abstract Data Model

This section describes a conceptual model of possible data organization that an implementation maintains to participate in this protocol. The described organization is provided to facilitate the explanation of how the protocol behaves. This document does not mandate that implementations adhere to this model as long as their external behavior is consistent with that described in this document.

3.2.1.1 Rules Table

The server MUST store all rules created or modified successfully by the client and return them to the client in the form of a rules table when requested. The server MUST also parse the rules set on each folder (according to the syntax specified in section 2.2.1) and evaluate and execute these rules when messages are delivered to that folder.

3.2.1.2 Out of Office State and Rule History List

While the Mailbox is in an "Out of Office" state, for any rule that has the ST_KEEP_OOF_HIST flag set in <u>PidTagRuleState</u>, the server MUST keep a History List of all recipients for which the rule has fired once and MUST NOT execute the action again until the History List has been cleared.

The server MUST clear the History Lists for all rules when the Mailbox exits the "Out of Office" state (as specified by [MS-OXWOOF]).

3.2.1.3 The Deferred Action Folder (DAF)

The messaging server MUST create a DAF special folder as specified in <u>[MS-OXOSFLD]</u> protocol. The DAF SHOULD support notifications on its contents table object (as specified in <u>[MS-OXCFOLD]</u> and <u>[MS-OXCTABL]</u>).

The server MUST place all DAMs and DEMs that it creates as a result of running any rule in any folder into the DAF special folder.

[MS-OXORULE] — v20091030 E-Mail Rules Protocol Specification

Copyright © 2008 Microsoft Corporation.

3.2.2 Timers

None.

3.2.3 Initialization

Prior to any client connecting to a Mailbox, the server MUST ensure that the Deferred Action Folder (DAF) has been created for that Mailbox according to the specification in [MS-OXOSFLD].

3.2.4 Higher-Layer Triggered Events

3.2.4.1 Message Delivery to a Folder

When a message is delivered to a private mailbox folder (or is posted to a public folder), the messaging server MUST <7> evaluate the rules that apply to the folder where the message was delivered. Note that it is possible for a rule to move the message to a folder where a different set of rules exist, in which case the server MUST apply rules recursively on the incoming message. Subsequent rules in the original folder MUST continue to execute on the moved message.

For each message delivered to a folder, the server MUST evaluate each rule in that folder in increasing order of the value of the <u>PidTagRuleSequence</u> property in each rule. If two or more rules have the same value for the <u>PidTagRuleSequence</u>, the order in which the server evaluates these rules is not defined.

The server MUST only evaluate rules that are enabled, i.e. rules that have the **ST_ENABLED** flag set in the <u>PidTagRuleState</u> property.

The server MUST evaluate rules that have the **ST_ONLY_WHEN_OOF** flag set in the <u>PidTagRuleState</u> property only when the mailbox is in an "Out of Office" state as specified in <u>[MS-OXWOOF]</u>.

When executing a rule whose condition evaluated to TRUE, the server MUST either perform the actions specified in that rule (in the case of a server-side rule) or generate a DAM for the client to process as specified in section 3.2.4.1.2. Here is what the server MUST do when it executes each action type for an incoming message:

- OP_MOVE: the server MUST place a copy of the message in the folder specified in the action buffer structure and delete the original message; if multiple OP_MOVE operations apply to the same message, the server SHOULD create multiple copies of the message and then delete the original message.
- **OP_COPY:** the server MUST place a copy of the message in the folder specified in the action buffer structure.
- **OP_REPLY:** the server MUST use properties from the reply template (e.g. body text properties, recipients on the template) and from the original message (e.g. the sender of the message) to create a reply to the message. The server MUST NOT send a reply if the <u>PidTagAutoResponseSuppress</u> property on the message has the 0x00000020 bit set. The server SHOULD also avoid sending replies to automatically generated messages and SHOULD avoid generating endless auto-reply loops.
- **OP_OOF_REPLY:** this is similar to the OP_REPLY action. In addition, the server MUST set the value of the <u>PidTagMessageClass</u> string property on the reply message to "IPM.Note.rules.OofTemplate.Microsoft". The server MUST NOT send a reply if the <u>PidTagAutoResponseSuppress</u> property on the message has the 0x00000010 bit set.

[MS-OXORULE] — v20091030 E-Mail Rules Protocol Specification 36 / 54

Copyright © 2008 Microsoft Corporation.

- **OP_DEFER_ACTION:** the server MUST generate a DAM as specified in section <u>3.2.4.1.2</u>. The server MUST also set the <u>PidTagHasDeferredActionMessages</u> property to TRUE on the message.
- **OP_FORWARD:** the server MUST forward the message to the recipients specified in the action buffer structure.
- **OP_DELEGATE:** the server MUST re-send the message to the recipients specified in the action buffer structure. The server also MUST set the values of the following properties to match the current user's properties in the **address book**:
 - <u>PidTagReœivedRepresentingEntryId</u> MUST be set to the same value as the mailbox user's <u>PidTagEntryId</u>.
 - <u>PidTagReœivedRepresentingAddressType</u> MUST be set to the same value as the mailbox user's <u>PidTagAddressType</u>.
 - <u>PidTagReœivedRepresentingEmailAddress</u> MUST be set to the same value as the mailbox user's <u>PidTagEmailAddress</u>.
 - <u>PidTagReœivedRepresentingName</u> MUST be set to the same value as the mailbox user's <u>PidTagDisplayName</u>.
 - <u>PidTagReœivedRepresentingSearchKey</u> MUST be set to the same value as the mailbox user's <u>PidTagSearchKey</u>.
 - <u>PidTagDelegatedByRule</u> Boolean property MUST be set to TRUE.
- OP_BOUNCE: the server MUST send a reply message to the sender detailing why it couldn't be delivered to the user's mailbox; the message MUST not appear in the user's mailbox (that is, the message MUST be deleted).
- **OP_TAG:** the server MUST set on the message the property specified in the action buffer structure.
- **OP_DELETE:** the server MUST delete the message. The server MUST stop evaluating subsequent rules on the message except for Out of Office rules.
- **OP_MARK_AS_READ:** the server MUST set the MSGFLAG_READ flag (0x0000001) in the <u>PidTagMessageFlags</u> property on the message.

If the server fails to execute a rule action, the server MUST generate a DEM as specified in section 3.2.4.1.3.

3.2.4.1.1 Out of Office Rules Processing

The server MUST evaluate and execute Out of Office rules only when the Mailbox is in an "Out of Office" state (as specified in <u>[MS-OXWOOF]</u>). All Out of Office rules MUST be specified with the **ST_ONLY_WHEN_OOF** flag in the <u>PidTagRuleState</u> property as specified in section <u>2.2.1.3.2.3</u>.

If a rule has the ST_KEEP_OOF_HIST flag set in the <u>PidTagRuleState</u> property, the server MUST check if the sender of the delivered Message appears in the History List of recipients for that rule. If it does, the server MUST NOT evaluate the rule. If it doesn't and the rule condition evaluates to TRUE, the server MUST add the sender to the History List of recipients for that rule in addition to executing the rule action.

[MS-OXORULE] — v20091030 E-Mail Rules Protocol Specification

Copyright © 2008 Microsoft Corporation.

3.2.4.1.2 Generating a Deferred Action Message (DAM)

A server MUST generate a DAM when a rule condition evaluates to TRUE but the server cannot perform the actions specified in the rule.

The server MUST generate the DAM in the following manner:

- Create a new message (DAM) in the DAF.
- Set the property values on the DAM as specified in section 2.2.6.
- Save the DAM.

The server MAY pack information about more than one OP_DEFER_ACTION actions for any given message into one DAM. The server SHOULD do this when there are more than one OP_DEFER_ACTION actions that belong to the same Rule Provider. The server MUST generate separate DAMs for OP_DEFER_ACTION actions that belong to separate Rule Providers.

3.2.4.1.3 Handling Errors During Rule Processing (creating a DEM)

A server SHOULD generate a DEM when it encounters an error processing a rule on an incoming Message. The server SHOULD also generate a DEM if it fails to create a DAM for a specific rule.

The server MUST generate the DEM in the following manner:

- Create a new Message (DEM) in the DAF.
- Set the property values on the DEM as specified in section 2.2.7.
- Save the DEM.

Once the server finds a server-side rule to be in error and has generated a DEM for it, the server SHOULD set the **ST_ERROR** flag in the <u>PidTagRuleState</u> property of that rule to prevent creating multiple DEMs with the same error information.

3.2.4.2 Entering and Exiting the Out of Office State

When the Mailbox enters the "Out of Office" state as specified in [MS-OXWOOF], the server MUST start processing rules marked with the **ST_ONLY_WHEN_OOF** flag in the <u>PidTagRuleState</u> property. The server MUST also keep a rule History List for rules that have the **ST_KEEP_OOF_HIST** flag in the <u>PidTagRuleState</u> property (see section <u>3.2.1.2</u>).

When the Mailbox exits the "Out of Office" state as specified in [MS-OXWOOF], the server MUST stop processing rules marked with the **ST_ONLY_WHEN_OOF** flag in the <u>PidTagRuleState</u> property. The server MUST also clear the rule History List for all rules (see section <u>3.2.1.2</u>).

3.2.4.3 Server-side Rules Change

The server can choose to implement a user interface that allows the user to modify all or some rules. Since the functionality provided by the mail client can exceed the functionality provided by the server as explained in section 3.1.4.3.2, if the server modifies any rules as a result of user interaction, the server MUST also delete the client-specific Rule FAI Message defined in section 3.1.4.3.2. The server SHOULD warn the user making the change that doing so might lead to loss of specific rule functionality implemented by the client.

[MS-OXORULE] — v20091030 E-Mail Rules Protocol Specification

Copyright © 2008 Microsoft Corporation.

3.2.5 Message Processing Events and Sequencing Rules

The following **events** MUST be processed by a mail server implementing this protocol. Note there is no particular sequence required for the message processing, other than the server MUST send back a matching response for each ROP sent by the client, as specified in [MS-OXCROPS].

3.2.5.1 Processing RopModifyRules

When receiving a <u>RopModifyRules</u> request, the server MUST parse the request according to the syntax specified in section 2.2.1. If the server encounters an error while parsing the request buffer, or if any data in the request buffer is incorrect, the server MUST return an error **ReturnValue** in the response buffer.

If the server successfully parses the data in the request buffer and is able to process all requests for adding, modifying and deleting rules present in the request buffer, the server MUST return 0x0000000 as the **ReturnValue** in the response buffer. The server MUST assign a value for the <u>PidTagRuleId</u> property for each rule that has been added by the <u>RopModifyRules</u> request. The value of <u>PidTagRuleId</u> on each rule MUST be unique in that folder. The server SHOULD also start using the newly modified rules when processing messages delivered to that folder as soon as it successfully processes the <u>RopModifyRules</u> request.

The server can limit the number of rules it allows a client to save on a folder. If the client attempts to create more rules than allowed by the server, the server MUST return an appropriate error **ReturnValue** code in the return buffer (see [MS-OXCROPS]).

The server MUST also update the value of the Boolean <u>PidTagHasRules</u> property when rules change on a folder. The value of this property MUST be set to TRUE if any rules are set in that folder and to FALSE otherwise.

3.2.5.2 Processing RopGetRulesTable

When receiving a <u>RopGetRulesTable</u> request, the server MUST parse the request according to the syntax specified in section 2.2.2. If the server encounters an error parsing the request buffer, or if any data in the request buffer is incorrect, the server MUST return an error **ReturnValue** in the response buffer.

If the server successfully parses the data in the request buffer, it MUST return 0x00000000 as the value of the **ReturnValue** in the response buffer and MUST return a valid table handle through which the client can access the folder rules using table specific ROPs defined in <u>[MS-OXCTABL]</u>.

3.2.5.3 Processing RopUpdateDeferredActionMessages

When receiving a <u>RopUpdateDeferredActionMessages</u> request, the server MUST parse the request according to the syntax specified in section 2.2.3. If the server encounters an error parsing the request buffer, or if any data in the request buffer is incorrect, the server MUST return an error **ReturnValue** in the response buffer.

If the server successfully parses the data in the request buffer, it MUST return 0x00000000 as the value of the **ReturnValue** in the response buffer. The server also MUST find all DAMs that have the value of <u>PidTagDamOriginalEntryId</u> equal to the value in the ServerEntryId field of the <u>RopUpdateDeferredActionMessages</u> request buffer (specified in section <u>2.2.3</u>). The server MUST then change <u>PidTagDamOriginalEntryId</u> on each DAM it finds to the value passed in the ClientEntryId field of the same request buffer. The server MUST also set the value of the <u>PidTagDamBackPatched</u> property to TRUE on any DAM that it changed.

[MS-OXORULE] — v20091030 E-Mail Rules Protocol Specification

Copyright © 2008 Microsoft Corporation.

3.2.6 Timer Events

None.

3.2.7 Other Local Events

None.

[MS-OXORULE] — v20091030 E-Mail Rules Protocol Specification

Copyright © 2008 Microsoft Corporation.

4 Protocol Examples

Starting with a "clean" folder (that is, a folder with no rules) here is a sample sequence of ROP request buffers and responses that a client and a server might exchange. Note that the examples listed here only show the relevant portions of the specified ROPs; this is not the final byte sequence which gets transmitted over the wire. Also note that the data for a multi-byte field appear in little-endian format, with the bytes in the field presented from least significant to most significant. Generally speaking, these ROP request buffers are packed with other ROP request buffers, compressed and packed in one or more **RPC** calls according to the specification in [MS-OXCROPS]. These examples assume the client has already successfully logged onto the server and opened the folder they wish to modify the rules on. For more details, see [MS-OXCROPS].

Examples in this section use the following format for byte sequences:

0080: 45 4d 53 4d 44 42 2e 44-4c 4c 00 00 00 00 00 00

The value at the far left is the offset of the following bytes into the buffer, expressed in hexade cimal notation. Following the offset is a series of up to 16 bytes, with each two-character sequence describing the value of one byte in hexadecimal notation. Here, for example, the byte "53" (01010011) is located 0x82 bytes (130 bytes) from the beginning of the buffer. The dash between eighth byte ("44") and ninth byte ("4c") bytes has no semantic value, and serves only to distinguish the eight byte boundary for readability purposes.

Such a byte sequence is then followed by one or more lines interpreting it. In larger examples the byte sequence is shown once in its entirety and then repeated in smaller chunks, with each smaller chunk interpreted separately.

The following example shows how a "Property Tag" and its "Property Value" are represented in a buffer and interpreted directly from it (according to the **PropertyValue** structure format specified in [MS-OXCDATA]). The data appears in the buffer in little-endian format.

0021: 03 00 76 66 0a 00 00-00

Property Tag: 0x66760003 (PidTagRuleSequence)

Property Value: 10

Generally speaking interpreted values will be shown in their native format, interpreted appropriately from the raw byte sequence as described in the appropriate section. Here, the byte sequence "0a 00 00 00" has been interpreted as a ULONG with a value of 10 because the type of the <u>PidTagRuleSequence</u> property is ULONG.

4.1 Adding a New Rule

In this example, the client wishes to add a rule to move emails to a folder named "X" when the subject contains the phrase "Project X". The client sends a <u>RopModifyRules</u> request, using the buffer format specified in section 2.2.1.

4.1.1 Client Request Buffer

A complete ROP request buffer in this example would look like:

[MS-OXORULE] — v20091030 E-Mail Rules Protocol Specification

Copyright © 2008 Microsoft Corporation.

0000: 41 00 01 00 01 00 01 08-00 1f 00 82 66 50 00 72 0010: 00 6f 00 6a 00 65 00 63-00 74 00 20 00 58 00 00 0020: 00 03 00 76 66 0a 00 00-00 03 00 77 66 01 00 00 0030: 00 fd 00 79 66 03 01 00-01 00 1f 00 37 00 1f 00 0040: 37 00 50 00 72 00 6f 00-6a 00 65 00 63 00 74 00 0050: 20 00 58 00 00 00 fe 00-80 66 01 00 d0 00 01 00 0060: 00 00 00 00 00 00 00 01-ad 00 00 00 00 38 al 0070: bb 10 05 e5 10 1a a1 bb-08 00 2b 2a 56 c2 00 00 0080: 45 4d 53 4d 44 42 2e 44-4c 4c 00 00 00 00 00 00 0090: 00 00 1b 55 fa 20 aa 66-11 cb 9b c8 00 aa 00 2f 00a0: c4 5a 0c 00 00 00 4f 4c-45 58 44 4f 47 31 32 00 00b0: 2f 6f 3d 46 69 72 73 74-4f 72 67 61 6e 69 7a 61 00c0: 74 69 6f 6e 2f 6f 75 3d-45 78 63 68 61 6e 67 65 00d0: 20 41 64 6d 69 6e 69 73-74 72 61 74 69 76 65 20 00e0: 47 72 6f 75 70 20 28 46-59 44 49 42 4f 48 46 32 00f0: 33 53 50 44 4c 54 29 2f-63 6e 3d 52 65 63 69 70 0100: 69 65 6e 74 73 2f 63 6e-3d 74 65 72 72 79 6d 61 0110: 68 44 31 32 2d 31 00 15-00 01 04 00 00 00 01 72 $\,$ 0130: 81 66 52 00 75 00 6c 00-65 00 4f 00 72 00 67 00 0140: 61 00 6e 00 69 00 7a 00-65 00 72 00 00 00 03 00 0150: 83 66 00 00 00 00 02 01-84 66 10 00 01 00 00 00 0160: 01 00 00 00 55 55 55 55-d1 44 e3 40

The first six bytes refer to the **RopId**, **LogonIndex**, **HandleIndex**, **ModifyRulesFlags**, and **RulesCount** fields of the <u>RopModifyRules</u> format as specified in <u>[MS-OXCROPS]</u>.

0000: 41 00 01 00 01 00

RopId: 0x41 (<u>RopModifyRules</u>)

LogonIndex: 0x00

HandleIndex: 0x01

ModifyRulesFlags: 0x00

RulesCount: 0x0001

The first and only **RuleData** structure for this request begins at byte 0x0006. The next 3 bytes are the **RuleModificationFlags** and **RulePropertyCount** fields:

0006: 01 08 00

RuleModificationFlags: 0x01 (ROW_ADD)

RulePropertyCount: 0x0008

The first of eight **RulePropertyBuffers** begin at byte 0x0009. They are summarized below. For more details on **PropertyValue** structure format, see [MS-OXCDATA].

0009: 1f 00 82 66 50 00 72 00-6f 00 6a 00 65 00 63-00

[MS-OXORULE] — v20091030 E-Mail Rules Protocol Specification

Copyright © 2008 Microsoft Corporation.

0019: 74 00 20 00 58 00 00 00

Property Tag: 0x6682001f (<u>PidTagRuleName</u>)

Property Value: Unicode string: "Project X"

0021: 03 00 76 66 0a 00 00-00

Property Tag: 0x66760003 (PidTagRuleSequence)

Property Value: 0x000000a

0029: 03 00 77 66 01 00 00-00

Property Tag: 0x66770003 (PidTagRuleState)

Property Value: 0x00000001 (ST_ENABLED)

0031: fd 00 79 66 03 01 00 01-00 1f 00 37 00 1f 00 37 0041: 00 50 00 72 00 6f 00 6a-00 65 00 63 00 74 00 20 0051: 00 58 00 00 00

PropertyTag: 0x667900fd (PidTagRuleCondition)

PropertyValue: RES_CONTENT condition, FuzzyLevel of 0x00010001 (FL_SUBSTRING | FL_IGNORECASE), where PropertyTag 0x0037001f (<u>PidTagSubject</u>) contains "Project X". For more details, see section 2.2.2.

Property Tag: 0x668000fe (PidTagRuleActions)

Property Value: 0x0001 actions, 0x00d0 bytes long, to ActionType is 0x01 (OP_MOVE), ActionFlavor is 0x00000000, ActionFlags is 0x00000000, FolderInThisStore is 0x01, followed by a StoreEID 0xad bytes long, followed by a FolderEID 0x15 bytes long. For more details, see section 2.2.5.

[MS-OXORULE] — v20091030 E-Mail Rules Protocol Specification

Copyright © 2008 Microsoft Corporation.

Release: Friday, October 30, 2009

43 / 54

012e: 1f 00 81 66 52 00 75 00-6c 00 65 00 4f 00 72 00 013e: 67 00 61 00 6e 00 69 00-7a 00 65 00 72 00 00

Property Tag: 0x6681001f (PidTagRuleProvider)

Property Value: Unicode string: "RuleOrganizer"

014e: 03 00 83 66 00 00 00 00

Property Tag: 0x66830003 (PidTagRuleLevel)

Property Value: 0x0000000

0156: 02 01 84 66 10 00 01 00-00 00 01 00 00 00 55 55 0166: 55 55 d1 44 e3 40

Property Tag: 0x66840102 (PidTagRuleProviderData)

Property Value: binary large object (BLOB), 0x0010 bytes long, set by the client.

4.1.2 Server Responds to Client Request

A complete ROP response buffer in this example would look like:

0000: 41 01 00 00 00 00

ROPid: 0x41 (<u>RopModifyRules</u>)

HandleIndex: 0x01

ReturnValue: 0x00000000. This response indicates the client has successfully created the rule.

4.2 Displaying Rules to the User

In this example, the client wishes to display a list of active rules on a folder to the user. The client sends a <u>RopGetRulesTable</u> request, using the buffer format specified in section <u>2.2.2</u>. The client also sends <u>RopSetColumns</u> and <u>RopQueryRows</u> requests, using the buffer format specified in <u>[MS-OXCROPS]</u> and <u>[MS-OXCTABL]</u>.

4.2.1 Client Request for a Rules Table

A complete ROP request buffer to request a rules table would look like:

0000: 3f 00 00 01 40

ROPid: 0x3f (<u>RopGetRulesTable</u>)

LogonIndex: 0x00

[MS-OXORULE] — v20091030 E-Mail Rules Protocol Specification

Copyright © 2008 Microsoft Corporation.

HandleIndex: 0x00

RulesTableHandleIndex: 0x01

TableFlags: 0x40 (specifying a Unicode table)

The client MAY also simultaneously send other ROP request buffers (in the same RPC) to format the table or get rows from it. These further requests can reference the RulesTableHandleIndex handle index (1 in this example) to specify the table to act on. For more details, see [MS-OXCROPS] and [MS-OXCDATA].

In this case the client is interested in formatting the table and reading its rows, so the client also sends a <u>RopSetColumns</u> request:

0000: 12 00 01 00 03 00 14 00-74 66 02 01 84 66 1f 00 0010: 82 66

ROPid: 0x12 (<u>RopSetColumns</u>)

LogonIndex: 0x00

HandleIndex: 0x01

WantAsync: 0x00 (Wait)

PropertyTagCount: 3

PropertyTag1: 0x66740014 (PidTagRuleId)

PropertyTag2: 0x66840102 (PidTagRuleProviderData)

PropertyTag3: 0x6682001f (<u>PidTagRuleName</u>)

The client also sends a <u>ROPQueryRows</u> request, to gather rows from the table:

0000: 15 00 01 00 01 32 00

ROPid: 0x15 (ROPQueryRows)

LogonIndex: 0

HandleIndex: 1

WantCurrentRow: False (Advance)

WantForwardRead: True (forward reading)

RowCount: 50

In this example, the **handle array** at the end of the RPC contains:

0000: 23 02 00 00 ff ff ff ff

[MS-OXORULE] — v20091030 E-Mail Rules Protocol Specification

Copyright © 2008 Microsoft Corporation.

handle Index 0: 0x00000223

handle Index 1: 0xfffffff

Note that handle Index 0 is referenced only in the <u>RopGetRulesTable</u> request – it refers to a table handle previously returned by <u>RopOpenFolder</u> (the Inbox, for example). handle Index 1 is referenced by the <u>RopGetRulesTable</u> (as the new rules table index), <u>RopSetColumns</u> (as the referenced table) and <u>ROPQueryRows</u> (as the referenced table) calls. The actual server handle does not yet exist, so the client fills in 0xffffffff temporarily.

4.2.2 Server Responds to Client Requests

The client has sent three separate ROP request buffers (<u>RopGetRulesTable</u>, <u>RopSetColumns</u>, and <u>RopQueryRows</u>) and the server responds with three ROP response buffers:

0000: 3f 01 00 00 00 00

ROPid: 0x3f (<u>RopGetRulesTable</u>)

HandleIndex: 1

ReturnValue: 0x00000000. This response indicates the client has successfully gotten a handle to the rules table for the specified folder.

0000: 12 01 00 00 00 00 00

ROPid: 0x12 (RopSetColumns)

HandleIndex: 1

ReturnValue: 0x00000000. This response indicates the client has successfully set the columns of the rules table.

CompletionStatus: 0x00 (TBLSTAT_COMPLETE)

The response to <u>RopQueryRows</u> is slightly more verbose:

0000: 15 01 00 00 00 00 02 01-00 00 01 00 00 00 01 3f 0010: f8 56 10 00 01 00 00 00-01 00 00 00 55 55 55 0020: d1 44 e3 40 50 00 72 00-6f 00 6a 00 65 00 63 00 0030: 74 00 20 00 58 00 00 00

The first nine bytes of a <u>RopQueryRows</u> response contain data about the response:

0000: 15 01 00 00 00 00 02 01-00

ROPid: 0x15 (RopQueryRows)

HandleIndex: 1

[MS-OXORULE] — v20091030 E-Mail Rules Protocol Specification

Copyright © 2008 Microsoft Corporation.

ReturnValue: 0x00000000. This response indicates the RopQueryRows call was successful.

bookmark: 0x02 (BOOKMARK_END)

RowCount: 1

This is followed by the RowPropertyArray beginning at byte 0x0009, which in this example contains one row (indicated by RowCount above). It is not possible to interpret this response without the context of the earlier <u>RopSetColumns</u> request as its format is based on the number of requested columns and the data type of each column.

0009: 00 01 00 00 00 01 3f f8-56 10 00 01 00 00 00 01 0019: 00 00 00 55 55 55 55 d1-44 e3 40 50 00 72 00 6f 0029: 00 6a 00 65 00 63 00 74-00 20 00 58 00 00 00

HasError: False

Property1: 0x56f83f010000001

Property2: 0x10 byte binary array

Property3: "Project X"

Property1, Property2, and Property3 correspond to <u>PidTagRuleId</u>, <u>PidTagRuleProviderData</u>, and <u>PidTagRuleName</u> as specified by the earlier RopSetColumn request. For more details see [MS-OXCROPS] and [MS-OXCTABL].

At the end of the three ROP response buffers, the handle table is:

0000: 23 02 00 00 21 02 00 00

handle 0: 0x00000223

handle 1: 0x00000221

Note that the server has returned a proper handle for the rules table (0x00000221). The client MUST use this handle for any further requests relating to the rules table.

4.3 Deleting a Rule

In this example, the client wishes to delete the rule created in section 4.1 using <u>RopModifyRules</u>. The client sends a <u>RopModifyRules</u> request, using the buffer format specified in section 2.2.1.

4.3.1 Client Request Buffer

A complete ROP request buffer in this example would look like:

```
0000: 41 00 00 00 01 00 04 01-00 14 00 74 66 01 00 00
0010: 00 01 3f f8 56
```

The first six bytes refer to the **RopId**, **LogonIndex**, **HandleIndex**, **ModifyRulesFlags**, and **RulesCount** fields of the <u>RopModifyRules</u> format as specified in section <u>2.2.1</u>.

[MS-OXORULE] — v20091030 E-Mail Rules Protocol Specification

Copyright © 2008 Microsoft Corporation.

0000: 41 00 00 00 01 00

RopId: 0x41 (<u>RopModifyRules</u>)

LogonIndex: 0x00

HandleIndex: 0x00

ModifyRulesFlags: 0x00

RulesCount: 0x0001

The first and only **RuleData** structure for this request begins at byte 0x0006. The next 3 bytes are the **RuleModificationFlags** and **RulePropertyCount** fields:

0006: 04 01 00

RuleModificationFlags: 0x04 (ROW_REMOVE)

RulePropertyCount: x0001

The only **RulePropertyBuffer** begins at byte 0x0009. It is summarized below. For more details on property packing, see [MS-OXCDATA].

0009: 14 00 74 66 01 00 00 00-01 3f f8 56

PropertyTag: 0x66740014 (<u>PidTagRuleId</u>)

PropertyValue: 0x56f83f010000001

4.3.2 Server Responds to Client Request

A complete ROP response buffer in this example would look like:

0000: 41 00 00 00 00 00

ROPid: 0x41 (<u>RopModifyRules</u>)

HandleIndex: 0x00

ReturnValue: 0x00000000. This response indicates the client has successfully removed the rule.

[MS-OXORULE] — v20091030 E-Mail Rules Protocol Specification

Copyright © 2008 Microsoft Corporation.

5 Security

5.1 Security Considerations for Implementers

There are no special security considerations specific to this protocol. General security considerations pertaining to the underlying RPC-based transport apply (see [MS-OXCROPS]).

5.2 Index of Security Parameters

None.

[MS-OXORULE] — v20091030 E-Mail Rules Protocol Specification

Copyright © 2008 Microsoft Corporation.

6 Appendix A: Product Behavior

The information in this specification is applicable to the following product versions. References to product versions include released service packs.

- Microsoft Office Outlook 2003
- Microsoft Exchange Server 2003
- Microsoft Office Outlook 2007
- Microsoft Exchange Server 2007
- Microsoft Outlook 2010
- Microsoft Exchange Server 2010

Exceptions, if any, are noted below. If a service pack number appears with the product version, behavior changed in that service pack. The new behavior also applies to subsequent service packs of the product unless otherwise specified.

Unless otherwise specified, any statement of optional behavior in this specification prescribed using the terms SHOULD or SHOULD NOT implies product behavior in accordance with the SHOULD or SHOULD NOT prescription. Unless otherwise specified, the term MAY implies that product does not follow the prescription.

<1> Section 1.3: Outlook 2003 and 2007 is only adding, modifying and deleting rules on the folders noted below. Outlook ignores rules set on any other folder(s).

- The Inbox special folder (for details, see [MS-OXOSFLD]).
- Any public folder (for details, see <u>[MS-OXCSTOR]</u>) where the user has appropriate **permissions**; extended rules are not set or evaluated on public folders.

<2> Section 2.2.1.3.2: Depending on the type of rule, the Outlook client sometimes doesn't set all the properties that are noted as SHOULD in this protocol. It is good practice, however, to fill in as many properties as possible.

<3> Section 2.2.1.3.2.3: Exchange 2007 implementation uses bit flags 0x00000080 and 0x00000100 to store information about Out of Office functionality; these bit flags are ignored by Outlook and by Exchange 2003. Bit flag 0x00000080 is used to disable a specific Out of Office rule on the Exchange 2007. Bit flag 0x00000100 has the same semantics as bit flag ST_ONLY_WHEN_OOF on the Exchange 2007. The rest of the flags are reserved for future use.

<4> Section 2.2.1.3.2.5: Outlook and Exchange define the following well-known rule provider strings; other rules clients MUST choose different strings when implementing different rule providers:

"MSFT:TDX Rules" (used by public folder rules)

"MSFT:TDX OOF rules" (used by Out of Office rules in the Inbox)

"RuleOrganizer" + user defined string (user-defined rules in the Inbox special Folder)

"Schedule + EMS Interface" (used to assist with **delegates**)

"JunkEmailRule" (rule created to help with Junk Email filtering)

[MS-OXORULE] — v20091030 E-Mail Rules Protocol Specification

Copyright © 2008 Microsoft Corporation.

"MSFT:MR" (rule assisting the "Moderator" role on a public folder)

"MSFT:Public.Folder.FormRestrictions" (used by public folder rules)

"ExchangeMailboxRules14" (rules specific to Exchange 2010; rules with this provider string are not processed by Outlook 2003 or Outlook 2007)

<5> Section 2.2.5.1.3.7: Exchange performs a "hard delete" as specified in [MS-OXCFOLD], but this is not required for the protocol.

<6> Section 3.1.4.3.2: The Outlook mail client is using a stream property on the Rules Associated Message to store additional rule data that is opaque to the server. The property tag for this property is 0x68020102 (PidTagRwRulesStream). Other mail clients can use other opaque properties on the Rules Associated Message for storing client-specific rules data.

<7> Section 3.2.4.1: Exchange 2003 by default will only process the first extended rule it encounters per folder. Other extended rules are ignored. Exchange 2007 by default will only process the first two extended rules it encounters per folder. These settings are configurable by the administrator.

[MS-OXORULE] — v20091030 E-Mail Rules Protocol Specification

Copyright © 2008 Microsoft Corporation.

7 Change Tracking

This section identifies changes made to [MS-OXORULE] protocol documentation between July 2009 and November 2009 releases. Changes are classed as major, minor, or editorial.

Major changes affect protocol interoperability or implementation. Examples of major changes are:

- A document revision that incorporates changes to interoperability requirements or functionality.
- An extensive rewrite, addition, or deletion of major portions of content.
- A protocol is deprecated.
- The removal of a document from the documentation set.
- Changes made for template compliance.

Minor changes do not affect protocol interoperability or implementation. Examples are updates to fix technical accuracy or ambiguity at the sentence, paragraph, or table level.

Editorial changes apply to grammatical, formatting, and style issues.

No changes means that the document is identical to its last release.

Major and minor changes can be described further using the following revision types:

- New content added.
- Content update.
- Content removed.
- New product behavior note added.
- Product behavior note updated.
- Product behavior note removed.
- New protocol syntax added.
- Protocol syntax updated.
- Protocol syntax removed.
- New content added due to protocol revision.
- Content updated due to protocol revision.
- Content removed due to protocol revision.
- New protocol syntax added due to protocol revision.
- Protocol syntax updated due to protocol revision.
- Protocol syntax removed due to protocol revision.
- New content added for template compliance.
- Content updated for template compliance.

[MS-OXORULE] — v20091030 E-Mail Rules Protocol Specification

Copyright © 2008 Microsoft Corporation.

- Content removed for template compliance.
- Obsolete document removed.

Editorial changes always have the revision type "Editorially updated."

Some important terms used in revision type descriptions are defined as follows:

Protocol syntax refers to data elements (such as packets, structures, enumerations, and methods) as well as interfaces.

Protocol revision refers to changes made to a protocol that affect the bits that are sent over the wire.

Changes are listed in the following table. If you need further information, please contact <u>protocol@microsoft.com</u>.

Section	Tracking number (if applicable) and description	Major change (Y or N)	Revision Type
<u>1.1</u> <u>Glossary</u>	52129 Updated definition number for "property and and added "messaging object" and "restriction" to the glossary list.	N	Content update.
2.2 Message Syntax	Capitalized first letter of sentence.	N	Editorially updated.
2.2.1.3 RuleData Structure	52137 Replaced "PropertyBuffer" with TaggedPropertyValue.	Y	Content update.
2.2.1.3 RuleData Structure	52158 Replaced "PropertyValue" with TaggedPropertyValue.	Y	Content update.
2.2.1.3.2 PropertyValue Structure	52146 Clarified description of properties needed when modifying a rule.	Y	Content update.
2.2.1.3.2 PropertyValue Structure	52158 Replaced "PropertyValue" with TaggedPropertyValue.	Y	Content update.
2.2.1.3.2 PropertyValue Structure	52137 Replaced "PropertyBuffer" with TaggedPropertyValue.	Y	Content update.
2.2.1.3.2.5 PidTagRuleProvider	50487 Added behavior description for new Exchange 2010 rule provider string.	Y	New product behavior note added.
3.1.4.3 Adding, Modifying or Deleting Rules	52143 Clarified usage reference for well-known rule provider names.	Y	Content update.

[MS-OXORULE] — v20091030 E-Mail Rules Protocol Specification

Copyright © 2008 Microsoft Corporation.

8 Index

A

Applicability 10

С

Capability negotiation 11 Change tracking 52

Е

Examples <u>overview</u> 41 <u>Extended Rules Message Syntax Extended Rule</u> <u>Actions Format packet</u> 20 <u>Extended Rules Message Syntax Extended Rule</u> <u>Condition Format packet</u> 21 <u>Extended Rules Message Syntax Named Property</u> <u>Information Format packet</u> 21

F

Fields - vendor-extensible 11

G

Glossary 7

I

<u>Implementer – security considerations</u> 49 <u>Index of security parameters</u> 49 <u>Informative references</u> 9 <u>Introduction</u> 7

Μ

Messages <u>overview</u> 12 Messaging <u>transport</u> 12

Ν

Normative references 8

0

OP REPLY and OP OOF REPLY Action Data Buffe r Format packet 25 Overview (synopsis) 9

Ρ

Parameters – security index 49 Preconditions 10 Prerequisites 10 Product behavior 50

[MS-OXORULE] — v20091030 E-Mail Rules Protocol Specification

Copyright © 2008 Microsoft Corporation.

Release: Friday, October 30, 2009

R

References <u>informative</u> 9 <u>normative</u> 8 <u>Relationship to other protocols</u> 10 <u>RopModifyRules Format RuleData Structure packet</u> 13

S

Security <u>implementer considerations</u> 49 <u>overview</u> 49 <u>parameter index</u> 49 Standards Assignments 11

Т

Tracking changes 52 Transport 12

V

Vendor-extensible fields 11 Versioning 11