[MS-OXCRPC]: Wire Format Protocol Specification

Intellectual Property Rights Notice for Open Specifications Documentation

- **Technical Documentation.** Microsoft publishes Open Specifications documentation for protocols, file formats, languages, standards as well as overviews of the interaction among each of these technologies.
- **Copyrights.** This documentation is covered by Microsoft copyrights. Regardless of any other terms that are contained in the terms of use for the Microsoft website that hosts this documentation, you may make copies of it in order to develop implementations of the technologies described in the Open Specifications and may distribute portions of it in your implementations using these technologies or your documentation as necessary to properly document the implementation. You may also distribute in your implementation, with or without modification, any schema, IDL's, or code samples that are included in the documentation. This permission also applies to any documents that are referenced in the Open Specifications.
- No Trade Secrets. Microsoft does not claim any trade secret rights in this documentation.
- Patents. Microsoft has patents that may cover your implementations of the technologies described in the Open Specifications. Neither this notice nor Microsoft's delivery of the documentation grants any licenses under those or any other Microsoft patents. However, a given Open Specification may be covered by Microsoft's Open Specification Promise (available here: http://www.microsoft.com/interop/osp) or the Community Promise (available here: http://www.microsoft.com/interop/cp/default.mspx). If you would prefer a written license, or if the technologies described in the Open Specifications are not covered by the Open Specifications Promise or Community Promise, as applicable, patent licenses are available by contacting iplq@microsoft.com.
- **Trademarks.** The names of companies and products contained in this documentation may be covered by trademarks or similar intellectual property rights. This notice does not grant any licenses under those rights.
- **Fictitious Names.** The example companies, organizations, products, domain names, e-mail addresses, logos, people, places, and events depicted in this documentation are fictitious. No association with any real company, organization, product, domain name, email address, logo, person, place, or event is intended or should be inferred.

Reservation of Rights. All other rights are reserved, and this notice does not grant any rights other than specifically described above, whether by implication, estoppel, or otherwise.

Tools. The Open Specifications do not require the use of Microsoft programming tools or programming environments in order for you to develop an implementation. If you have access to Microsoft programming tools and environments you are free to take advantage of them. Certain Open Specifications are intended for use in conjunction with publicly available standard specifications and network programming art, and assumes that the reader either is familiar with the aforementioned material or has immediate access to it.

Revision Summary

Date	Revision History	Revision Class	Comments
04/04/2008	0.1		Initial Availability.
04/25/2008	0.2		Revised and updated property names and other technical content.
06/27/2008	1.0		Initial Release.
08/06/2008	1.01		Revised and edited technical content.
09/03/2008	1.02		Revised and edited technical content.
10/01/2008	1.03		Revised and edited technical content.
12/03/2008	1.04		Revised and edited technical content.
03/04/2009	1.05		Revised and edited technical content.
04/10/2009	2.0		Updated technical content and applicable product releases.
07/15/2009	3.0	Major	Revised and edited for technical content.
11/04/2009	4.0.0	Major	Updated and revised the technical content.
02/10/2010	5.0.0	Major	Updated and revised the technical content.
05/05/2010	6.0.0	Major	Updated and revised the technical content.
08/04/2010	7.0	Major	Significantly changed the technical content.

Contents

1.1 Glossary 6 1.2 References 7 1.2.1 Normative References 7 1.3 Overview 8 1.3.1 Initiating Communication with the Server 8 1.3.2 Issuing Remote Operations for Mailbox Data 8 1.3.3 Terminating Communication with the Server 8 1.3.4 Client/Server Communication Lifetime 8 1.3.5 Prerequisites/Preconditions 9 1.5 Prerequisites/Preconditions 9 1.6 Applicability Statement 10 1.7 Versioning and Capability Negotiation 10 1.9 Standards Assignments 10 1.9 Standards Assignments 10 2 Messages 11 2.1 Transport 11 2.2 Common Data Types 11 2.1 Simple Data Types 12 2.2.1 Simple Data Types 12 2.2.1.1 CXH 12 2.2.2.1 Simple Data Types 12 2.2.1.2 ASALL ASAGE ULONG 13 2.2.2.1 Simple Data Types 12 2.2.1.1 CXH 12 2.2.1.2 SAUX PERF RESESIONINFO 13 2.2.2.2 ASALL ASAGE ULONG 13 <th>1</th> <th>Introduction</th> <th></th>	1	Introduction	
1.2.1 Normative References. 7 1.2.2 Informative References. 7 1.3 Overview. 8 1.3.1 Initiating Communication with the Server. 8 1.3.2 Issuing Remote Operations for Mailbox Data. 8 1.3.3 Terminating Communication Lifetime. 8 1.3.4 Client/Server Communication Lifetime. 8 1.3 Prerequisites/Preconditions. 9 1.5 Prerequisites/Preconditions. 9 1.6 Applicability Statement. 10 1.7 Versioning and Capability Negotiation. 10 1.8 Vendor-Extensible Fields. 10 1.9 Standards Assignments. 10 2 Messages. 11 2.1 Transport. 11 2.2.1 Simple Data Types. 11 2.2.1 Simple Data Types. 12 2.2.1.1 CXH. 12 2.2.1.2 ACXH 12 2.2.1.3 BIG RANGE ULONG 13 2.2.1.4 SMALL_RANGE ULONG 13 2.2.2.5 Structures. 13 2.2.2.7 RPC_HEADER. 14 2.2.2.3 AUX_PERF_REQUESTID 16 2.2.2.4 AUX_PERF_SESSIONINFO. 17 2.2.2.5 AUX_PERF_SESSIO			
1.2.2 Informative References 7 1.3 Overview 8 1.3.1 Initiating Communication with the Server 8 1.3.2 Issuing Remote Operations for Mailbox Data 8 1.3.3 Terminating Communication with the Server 8 1.3.4 Client/Server Communication Lifetime 8 1.5 Percequisites/Preconditions 9 1.5 Percequisites/Preconditions 9 1.6 Applicability Statement 10 1.7 Versioning and Capability Negotiation 10 1.8 Vendor-Extensible Fields 10 1.9 Standards Assignments 10 2 Messages 11 2.1 Transport 11 2.2 Common Data Types 11 2.2.1 Simple Data Types 12 2.2.1.1 CXH 12 2.2.1.2 ACXH 12 2.2.1.3 BIG RANGE ULONG 13 2.2.2.1 SPALL RANGE ULONG 13 2.2.2.2 Structures 13 2.2.2.1 RPC HEADER EXT 13 2.2.2.2 AUX PERF SESSIONINFO 17 2.2.2.3 AUX PERF SESSIONINFO 16 2.2.2.4 AUX PERF SESSIONINFO 20 2.2.2.8 AUX PERF SERF SERVINFO			
1.3.1 Overview 8 1.3.2.1 Initiating Communication with the Server 8 1.3.2 Issuing Remote Operations for Mailbox Data 8 1.3.3 Terminating Communication with the Server 8 1.3.4 Client/Server Communication Lifetime 8 1.4 Relationship to Other Protocols 9 1.5 Prerequisites/Preconditions 9 1.6 Applicability Statement 10 1.7 Versioning and Capability Negotiation 10 1.8 Vendor-Extensible Fields 10 1.9 Standards Assignments 10 2 Messages 11 2.1 Transport 11 2.2 Common Data Types 11 2.2.1 Simple Data Types 12 2.2.1 Simple Data Types 12 2.2.1 L CKH 12 2.2.1 A SMALL_RANGE ULONG 13 2.2.1 A SMALL_RANGE ULONG 13 2.2.1 PC HEADER EXT 13 2.2.2 Structures 13 2.2.2.1 RPC HEADER EXT 13 2.2.2.2 AUX_PERF_SESSIONINFO 17 2.2.2.5 AUX_PERF_SESSIONINFO 17 2.2.2.5 AUX_PERF_SESSIONINFO 20 2.2.2.8 AUX_PERF_SE			
1.3.1 Initiating Communication with the Server. 8 1.3.2 Issuing Remote Operations for Mailbox Data. 8 1.3.3 Terminating Communication with the Server. 8 1.3.4 Client/Server Communication Lifetime 8 1.4 Relationship to Other Protocols. 9 1.5 Prerequisites/Preconditions 9 1.6 Applicability Statement 10 1.7 Versioning and Capability Negotiation 10 1.8 Vendor-Extensible Fields 10 1.9 Standards Assignments 10 2 Messages 11 2.1 Transport 11 2.2 Common Data Types 11 2.2.1 Simple Data Types 12 2.2.1.1 CXH 12 2.2.1.2 ACXH 12 2.2.1.3 BIG_RANGE_ULONG 13 2.2.2.4 SMALL_RANGE_ULONG 13 2.2.2.1 SPC_HEADER_EXT 13 2.2.2.2 AUX_HEADER 14 2.2.2.3 AUX_PERF_REQUESTID 16 2.2.2.4 AUX_PERF_SESSIONINFO 17 2.2.2.5 AUX_PERF_SESSIONINFO 17 2.2.2.6 AUX_PERF_DEFMDB_SUCCESS 22 2.2.2.1 AUX_PERF_DEFMDB_SUCCESS 23		1.2.2 Informative References	7
1.3.2 Issuing Remote Operations for Mailbox Data 8 1.3.3 Terminating Communication Lifetime 8 1.3.4 Client/Server Communication Lifetime 8 1.4 Relationship to Other Protocols 9 1.5 Prerequisites/Preconditions 9 1.6 Applicability Statement 10 1.7 Versioning and Capability Negotiation 10 1.8 Vendor-Extensible Fields 10 1.9 Standards Assignments 10 2 Messages 11 2.1 Transport 11 2.2 Common Data Types 11 2.2.1 Simple Data Types 12 2.2.1.1 CXH 12 2.2.1.2 ACXH 12 2.2.1.3 BIG_RANGE_ULONG 13 2.2.2.1 Structures 13 2.2.2 Structures 13 2.2.2.2 AUX_HEADER_EXT 13 2.2.2.2 AUX_HEADER_EXT 13 2.2.2.2 AUX_PERF_SESSIONINFO 17 2.2.2.5 AUX_PERF_SESSIONINFO 17 2.2.2.5 AUX_PERF_SESSIONINFO 20 2.2.2.8 AUX_PERF_SERVERINFO 20 2.2.2.8 AUX_PERF_DEFGC_SUCCESS 23 2.2.2.11 AUX_PERF_MDB_SUCCESS 2			
1.3.3 Terminating Communication with the Server. 8 1.3.4 Client/Server Communication Lifetime 8 1.4 Relationship to Other Protocols. 9 1.5 Prerequisites/Preconditions 9 1.6 Applicability Statement. 10 1.7 Versioning and Capability Negotiation 10 1.8 Vendor-Extensible Fields 10 1.9 Standards Assignments 10 2 Messages. 11 2.1 Transport 11 2.2.1 Simple Data Types 11 2.2.1 Simple Data Types 11 2.2.1.1 CXH 12 2.2.1.2 ACXH 12 2.2.1.3 BIG RANGE ULONG 13 2.2.2.4 SMALL_RANGE_ULONG 13 2.2.2.5 Structures 13 2.2.2.1 RPC_HEADER_EXT 13 2.2.2.2 AUX_HEADER_EXT 13 2.2.2.3 AUX_PERF_REQUESTID 16 2.2.2.4 AUX_PERF_SESSIONINFO 17 2.2.2.5 AUX_PERF_SESSIONINFO 17 2.2.2.6 AUX_PERF_SESSIONINFO 20 2.2.2.8 AUX_PERF_PERCLESTINFO 20 2.2.2.8 AUX_PERF_DEFGC_SUCCESS 22 2.2.11 AUX_PERF_PERD_SUCCESS <td< th=""><th></th><th>1.3.1 Initiating Communication with the Server</th><th> 8</th></td<>		1.3.1 Initiating Communication with the Server	8
1.3.4 Client/Server Communication Lifetime 8 1.4 Relationship to Other Protocols 9 1.5 Prerequisites/Preconditions 9 1.6 Applicability Statement 10 1.7 Versioning and Capability Negotiation 10 1.8 Vendor-Extensible Fields 10 1.9 Standards Assignments 10 2 Messages 11 2.1 Transport 11 2.2 Common Data Types 11 2.2.1 Simple Data Types 12 2.2.1.1 CXH 12 2.2.1.2 ACXH 12 2.2.1.3 BIG_RANGE_ULONG 13 2.2.1.4 SMALL_RANGE_ULONG 13 2.2.2.5 Structures 13 2.2.2.1 RPC_HEADER_EXT 13 2.2.2.2 AUX_HEADER 14 2.2.2.3 AUX_PERF_REQUESTID 16 2.2.2.4 AUX_PERF_SESSIONINFO 17 2.2.2.5 AUX_PERF_SESSIONINFO 17 2.2.2.6 AUX_PERF_SERVERINFO 20 2.2.2.8 AUX_PERF_DEFMDB_SUCCESS 23 2.2.2.11 AUX_PERF_DEFGC_SUCCESS 23 2.2.2.12 AUX_PERF_DEFGC_SUCCESS 24 2.2.2.13 AUX_PERF_FAILURE 26 <tr< th=""><th></th><th>1.3.2 Issuing Remote Operations for Mailbox Data</th><th> 8</th></tr<>		1.3.2 Issuing Remote Operations for Mailbox Data	8
1.4 Relationship to Other Protocols 9 1.5 Prerequisites/Preconditions 9 1.6 Applicability Statement 10 1.7 Versioning and Capability Negotiation 10 1.8 Vendor-Extensible Fields 10 1.9 Standards Assignments 10 2 Messages 11 2.1 Transport 11 2.2 Common Data Types 11 2.1 Simple Data Types 12 2.2.1.1 CXH 12 2.2.1.2 ACXH 12 2.2.1.3 BIG_RANGE_ULONG 13 2.2.1.4 SMALL_RANGE_ULONG 13 2.2.2.1 RPC_HEADER_EXT 13 2.2.2.2 Structures 13 2.2.2.2 AUX_HEADER_EXT 13 2.2.2.2 AUX_HEADER_EXT 14 2.2.2.3 AUX_PERF_SESSIONINFO 17 2.2.2.5 AUX_PERF_SESSIONINFO 17 2.2.2.5 AUX_PERF_SESSIONINFO 17 2.2.2.6 AUX_PERF_SERVERINFO 20 2.2.2.8 AUX_PERF_DEFGC_SUCCESS 22 2.2.2.11 AUX_PERF_DEFGC_SUCCESS 23 2.2.2.12 AUX_PERF_DEFGC_SUCCESS 23 2.2.2.13 AUX_PERF_FOS_SUCCESS_V2 24 <		1.3.3 Terminating Communication with the Server	8
1.4 Relationship to Other Protocols 9 1.5 Prerequisites/Preconditions 9 1.6 Applicability Statement 10 1.7 Versioning and Capability Negotiation 10 1.8 Vendor-Extensible Fields 10 1.9 Standards Assignments 10 2 Messages 11 2.1 Transport 11 2.2 Common Data Types 11 2.1 Simple Data Types 12 2.2.1.1 CXH 12 2.2.1.2 ACXH 12 2.2.1.3 BIG_RANGE_ULONG 13 2.2.1.4 SMALL_RANGE_ULONG 13 2.2.2.1 RPC_HEADER_EXT 13 2.2.2.2 Structures 13 2.2.2.2 AUX_HEADER_EXT 13 2.2.2.2 AUX_HEADER_EXT 14 2.2.2.3 AUX_PERF_SESSIONINFO 17 2.2.2.5 AUX_PERF_SESSIONINFO 17 2.2.2.5 AUX_PERF_SESSIONINFO 17 2.2.2.6 AUX_PERF_SERVERINFO 20 2.2.2.8 AUX_PERF_DEFGC_SUCCESS 22 2.2.2.11 AUX_PERF_DEFGC_SUCCESS 23 2.2.2.12 AUX_PERF_DEFGC_SUCCESS 23 2.2.2.13 AUX_PERF_FOS_SUCCESS_V2 24 <		1.3.4 Client/Server Communication Lifetime	8
1.5 Prerequisites/Preconditions 9 1.6 Applicability Statement 10 1.7 Versioning and Capability Negotiation 10 1.8 Vendor-Extensible Fields 10 1.9 Standards Assignments 10 2 Messages 11 2.1 Transport 11 2.2 Common Data Types 11 2.2.1 Simple Data Types 12 2.1.1 CXH 12 2.2.1.2 ACXH 12 2.2.1.3 BIG RANGE ULONG 13 2.2.1.4 SMALL RANGE ULONG 13 2.2.2.1 RPC HEADER_EXT 13 2.2.2.2 AUX HEADER 14 2.2.2.3 AUX PERF_REQUESTID 16 2.2.2.4 AUX PERF_SESSIONINFO 17 2.2.2.5 AUX PERF_SESSIONINFO 17 2.2.2.6 AUX PERF_SENCESSIONINFO 20 2.2.2.8 AUX PERF_DEFMDB_SUCCESS 23 2.2.2.11 AUX PERF_DEFGC_SUCCESS 23 2.2.2.12 AUX PERF_DEFGC_SUCCESS 23 2.2.2.13 AUX PERF_DEFGC_SUCCESS 23 2.2.2.14 AUX PERF_FORSSIONINFO 20 2.2.2.13 AUX PERF_FORSSIONINFO 21 2.2.2.14 AUX PERF_FORSSIONINFO 24		1.4 Relationship to Other Protocols	9
1.6 Applicability Statement 10 1.7 Versioning and Capability Negotiation 10 1.8 Vendor-Extensible Fields 10 1.9 Standards Assignments 10 2 Messages 10 2 Messages 11 2.1 Transport 11 2.2 Common Data Types 12 2.2.1 Simple Data Types 12 2.2.1.1 CXH 12 2.2.1.2 ACXH 12 2.2.1.3 BIG_RANGE_ULONG 13 2.2.2.1 SPC_HEADER_EXT 13 2.2.2.2 Structures 13 2.2.2.2 RPC_HEADER_EXT 13 2.2.2.2 AUX_HEADER 14 2.2.2.3 AUX_PERF_ESSIONINFO 16 2.2.2.4 AUX_PERF_SESSIONINFO 17 2.2.2.5 AUX_PERF_SESSIONINFO 17 2.2.2.6 AUX_PERF_SESVERINFO 20 2.2.2.8 AUX_PERF_PROCESSINFO 20 2.2.2.8 AUX_PERF_PROCESSINFO 21 2.2.2.1 AUX_PERF_DEFMDB_SUCCESS 22 2.2.2.11 AUX_PERF_MDB_SUCCESS 23 2.2.2.12 AUX_PERF_FOC_SUCCESS 23 2.2.2.13 AUX_PERF_FOC_SUCCESS 24 2.2.2.15 AUX_PERF_FAILURE <th></th> <th></th> <th></th>			
1.8 Vendor-Extensible Fields 10 1.9 Standards Assignments 10 2 Messages 11 2.1 Transport 11 2.2 Common Data Types 11 2.2.1 Simple Data Types 12 2.2.1.1 CXH 12 2.2.1.2 ACXH 12 2.2.1.3 BIG_RANGE_ULONG 13 2.2.1.4 SMALL_RANGE_ULONG 13 2.2.2.5 Structures 13 2.2.2.2 STructures 13 2.2.2.2 AUX_HEADER_EXT 13 2.2.2.2 AUX_PERF_REQUESTID 16 2.2.2.3 AUX_PERF_SESSIONINFO 17 2.2.2.5 AUX_PERF_SESSIONINFO 17 2.2.2.6 AUX_PERF_SESSIONINFO 17 2.2.2.7 AUX_PERF_SERVERINFO 20 2.2.2.8 AUX_PERF_DEFMDB_SUCCESS 22 2.2.2.10 AUX_PERF_DEFGC_SUCCESS 23 2.2.2.11 AUX_PERF_DEFGC_SUCCESS 23 2.2.2.12 AUX_PERF_MDB_SUCCESS 23 2.2.2.13 AUX_PERF_FGC_SUCCESS 24 2.2.2.14 AUX_PERF_GC_SUCCESS 24 2.2.2.15 AUX_PERF_FGC_SUCCESS 24 2.2.2.17 AUX_CLIENT_CONTROL 28 2.2.2.17 AUX_CLI			
1.8 Vendor-Extensible Fields 10 1.9 Standards Assignments 10 2 Messages 11 2.1 Transport 11 2.2 Common Data Types 11 2.2.1 Simple Data Types 12 2.2.1.1 CXH 12 2.2.1.2 ACXH 12 2.2.1.3 BIG_RANGE_ULONG 13 2.2.1.4 SMALL_RANGE_ULONG 13 2.2.2.5 Structures 13 2.2.2.2 STructures 13 2.2.2.2 AUX_HEADER_EXT 13 2.2.2.2 AUX_PERF_REQUESTID 16 2.2.2.3 AUX_PERF_SESSIONINFO 17 2.2.2.5 AUX_PERF_SESSIONINFO 17 2.2.2.6 AUX_PERF_SESSIONINFO 17 2.2.2.7 AUX_PERF_SERVERINFO 20 2.2.2.8 AUX_PERF_DEFMDB_SUCCESS 22 2.2.2.10 AUX_PERF_DEFGC_SUCCESS 23 2.2.2.11 AUX_PERF_DEFGC_SUCCESS 23 2.2.2.12 AUX_PERF_MDB_SUCCESS 23 2.2.2.13 AUX_PERF_FGC_SUCCESS 24 2.2.2.14 AUX_PERF_GC_SUCCESS 24 2.2.2.15 AUX_PERF_FGC_SUCCESS 24 2.2.2.17 AUX_CLIENT_CONTROL 28 2.2.2.17 AUX_CLI			
1.9 Standards Assignments 10 2 Messages 11 2.1 Transport 11 2.2. Common Data Types 11 2.2.1. Simple Data Types 12 2.2.1.1 CXH 12 2.2.1.2 ACXH 12 2.2.1.3 BIG_RANGE_ULONG 13 2.2.1.4 SMALL_RANGE_ULONG 13 2.2.2.1 RPC_HEADER_EXT 13 2.2.2.2 AUX_PERF_REQUESTID 16 2.2.2.3 AUX_PERF_SESSIONINFO 17 2.2.2.5 AUX_PERF_SESSIONINFO 17 2.2.2.6 AUX_PERF_CILENTINFO 18 2.2.2.7 AUX_PERF_SERVERINFO 20 2.2.2.8 AUX_PERF_DEFMDB_SUCCESS 22 2.2.2.10 AUX_PERF_DEFGC_SUCCESS 23 2.2.2.11 AUX_PERF_DEFGC_SUCCESS 23 2.2.2.12 AUX_PERF_GO_SUCCESS_V2 24 2.2.2.13 AUX_PERF_GC_SUCCESS_V2 24 2.2.2.14 AUX_PERF_FAILURE 26 2.2.2.15 AUX_PERF_FAILURE 26 2.2.2.16 AUX_PERF_FAILURE 26 2.2.2.17 AUX_CLIENT_CONTROL 28 2.2.2.18 AUX_OSVERSIONINFO 29 2.2.2.19 AUX_PERF_FAILURE 26 2.2.2.			
2 Messages			
2.1 Transport. 11 2.2 Common Data Types 11 2.2.1 Simple Data Types 12 2.2.1.1 CXH 12 2.2.1.2 ACXH 12 2.2.1.3 BIG_RANGE_ULONG 13 2.2.1.4 SMALL_RANGE_ULONG 13 2.2.2 Structures 13 2.2.2.1 RPC_HEADER_EXT 13 2.2.2.2 AUX_HEADER 14 2.2.2.3 AUX_PERF_REQUESTID 16 2.2.2.4 AUX_PERF_SESSIONINFO 17 2.2.2.5 AUX_PERF_SESSIONINFO_V2 17 2.2.2.6 AUX_PERF_SERVERINFO 20 2.2.2.8 AUX_PERF_SERVERINFO 20 2.2.2.8 AUX_PERF_DEFMODB_SUCCESS 22 2.2.2.10 AUX_PERF_DEFGC_SUCCESS 23 2.2.2.11 AUX_PERF_MDB_SUCCESS 23 2.2.2.12 AUX_PERF_MDB_SUCCESS_V2 24 2.2.2.13 AUX_PERF_GC_SUCCESS_V2 25 2.2.2.14 AUX_PERF_FAILURE_V2 27 2.2.2.15 AUX_PERF_FAILURE_V2 27 2.2.2.17 AUX_CLIENT_CONTROL 28 2.2.2.18 AUX_PERF_FAILURE_V2 27 2.2.2.19 AUX_PERF_ACCOUNTINFO 30 3 Protocol Details 31		-	
2.2 Common Data Types 11 2.2.1 Simple Data Types 12 2.2.1.1 CXH 12 2.2.1.2 ACXH 12 2.2.1.3 BIG_RANGE_ULONG 13 2.2.1.4 SMALL_RANGE_ULONG 13 2.2.2. Structures 13 2.2.2.1 RPC_HEADER_EXT 13 2.2.2.2 AUX_HEADER 14 2.2.2.3 AUX_PERF_REQUESTID 16 2.2.2.4 AUX_PERF_SESSIONINFO 17 2.2.2.5 AUX_PERF_SESSIONINFO_V2 17 2.2.2.6 AUX_PERF_SESSIONINFO_V2 17 2.2.2.8 AUX_PERF_SERVERINFO 20 2.2.2.8 AUX_PERF_SERVERINFO 20 2.2.2.8 AUX_PERF_DEFMDB_SUCCESS 23 2.2.2.10 AUX_PERF_DEFMDB_SUCCESS 23 2.2.2.11 AUX_PERF_MDB_SUCCESS 23 2.2.2.12 AUX_PERF_GC_SUCCESS 23 2.2.2.13 AUX_PERF_GC_SUCCESS_V2 24 2.2.2.15 AUX_PERF_FAILURE 26 2.2.2.16 AUX_PERF_FAILURE 26 2.2.2.18 AUX_OSVERSIONINFO 28 2.2.2.19 AUX_EXPREF_ACCOUNTINFO 28 2.2.2.19 AUX_PERF_ACCOUNTINFO 28 2.2.2.20 AUX_PERF_ACCOUNTINFO 30 <th>2</th> <th>Messages</th> <th>11</th>	2	Messages	11
2.2.1.1 Simple Data Types 12 2.2.1.1 CXH 12 2.2.1.2 ACXH 12 2.2.1.3 BIG_RANGE_ULONG 13 2.2.1.4 SMALL_RANGE_ULONG 13 2.2.2 Structures 13 2.2.2.1 RPC_HEADER_EXT 13 2.2.2.2 AUX_HEADER 14 2.2.2.3 AUX_PERF_REQUESTID 16 2.2.2.4 AUX_PERF_SESSIONINFO 17 2.2.2.5 AUX_PERF_SESSIONINFO_V2 17 2.2.2.6 AUX_PERF_SESSIONINFO 18 2.2.2.7 AUX_PERF_SERVERINFO 20 2.2.2.8 AUX_PERF_PROCESSINFO 21 2.2.2.9 AUX_PERF_DEFMDB_SUCCESS 22 2.2.2.10 AUX_PERF_DEFGC_SUCCESS 23 2.2.2.11 AUX_PERF_MDB_SUCCESS_V2 24 2.2.2.12 AUX_PERF_GC_SUCCESS_V2 24 2.2.2.13 AUX_PERF_FAILURE 26 2.2.2.14 AUX_PERF_FAILURE 26 2.2.2.15 AUX_PERF_FAILURE 26 2.2.2.16 AUX_OSVERSIONINFO 28 2.2.2.19 AUX_EXPRESIONINFO 28 2.2.2.19 AUX_EXPRESIONINFO 29 2.2.2.19 AUX_EXPRESIONINFO 29 2.2.2.19 AUX_EXPRESIONINFO 29 <t< th=""><th></th><th>2.1 Transport</th><th>11</th></t<>		2.1 Transport	11
2.2.1.1 CXH 12 2.2.1.2 ACXH 12 2.2.1.3 BIG_RANGE_ULONG 13 2.2.1.4 SMALL_RANGE_ULONG 13 2.2.2 Structures 13 2.2.2.1 RPC_HEADER_EXT 13 2.2.2.2 AUX_HEADER 14 2.2.2.3 AUX_PERF_REQUESTID 16 2.2.2.4 AUX_PERF_SESSIONINFO 17 2.2.2.5 AUX_PERF_SESSIONINFO_V2 17 2.2.2.6 AUX_PERF_SERVERINFO 20 2.2.2.8 AUX_PERF_SERVERINFO 20 2.2.2.8 AUX_PERF_DEFGC_SUCCESS 22 2.2.10 AUX_PERF_DEFGC_SUCCESS 23 2.2.2.11 AUX_PERF_MDB_SUCCESS 23 2.2.2.11 AUX_PERF_MDB_SUCCESS_V2 24 2.2.2.12 AUX_PERF_MDB_SUCCESS_V2 24 2.2.2.13 AUX_PERF_GC_SUCCESS_V2 24 2.2.2.14 AUX_PERF_GC_SUCCESS_V2 24 2.2.2.15 AUX_PERF_FAILURE 26 2.2.2.16 AUX_PERF_FAILURE_V2 27 2.2.2.18 AUX_OSVERSIONINFO 28 2.2.2.19 AUX_EXORGINFO 28 2.2.2.19 AUX_EXORGINFO 29 2.2.2.20 AUX_PERF_ACCOUNTINFO 30 3 Protocol Details 31 <t< th=""><th></th><th>2.2 Common Data Types</th><th>11</th></t<>		2.2 Common Data Types	11
2.2.1.2 ACXH 12 2.2.1.3 BIG_RANGE_ULONG 13 2.2.1.4 SMALL_RANGE_ULONG 13 2.2.2.2 Structures 13 2.2.2.1 RPC_HEADER_EXT 13 2.2.2.2 AUX_HEADER 14 2.2.2.3 AUX_PERF_REQUESTID 16 2.2.2.4 AUX_PERF_SESSIONINFO 17 2.2.2.5 AUX_PERF_SESSIONINFO_V2 17 2.2.2.6 AUX_PERF_CLIENTINFO 18 2.2.2.7 AUX_PERF_SERVERINFO 20 2.2.2.8 AUX_PERF_DEFMOB_SUCCESS 22 2.2.2.10 AUX_PERF_DEFGC_SUCCESS 22 2.2.2.11 AUX_PERF_MDB_SUCCESS 23 2.2.2.11 AUX_PERF_MDB_SUCCESS 23 2.2.2.12 AUX_PERF_MDB_SUCCESS 23 2.2.2.13 AUX_PERF_MDB_SUCCESS 24 2.2.2.14 AUX_PERF_GC_SUCCESS 24 2.2.2.15 AUX_PERF_GC_SUCCESS 24 2.2.2.15 AUX_PERF_FAILURE 26 2.2.2.16 AUX_PERF_FAILURE 26 2.2.2.17 AUX_CLIENT_CONTROL 28 2.2.2.18 AUX_OSVERSIONINFO 29 2.2.2.19 AUX_PERF_ACCOUNTINFO 30 3 Protocol Details 31 3.1 EMSMDB Server Details 31		2.2.1 Simple Data Types	12
2.2.1.3 BIG_RANGE_ULONG 13 2.2.1.4 SMALL_RANGE_ULONG 13 2.2.2 Structures 13 2.2.2.1 RPC_HEADER_EXT 13 2.2.2.2 AUX_HEADER 14 2.2.2.3 AUX_PERF_REQUESTID 16 2.2.2.4 AUX_PERF_SESSIONINFO 17 2.2.2.5 AUX_PERF_SESSIONINFO_V2 17 2.2.2.6 AUX_PERF_SESSIONINFO 18 2.2.2.7 AUX_PERF_SERVERINFO 20 2.2.2.8 AUX_PERF_SERVERINFO 20 2.2.2.9 AUX_PERF_DEFMDB_SUCCESS 22 2.2.2.10 AUX_PERF_DEFGC_SUCCESS 23 2.2.2.11 AUX_PERF_MDB_SUCCESS 23 2.2.2.12 AUX_PERF_MDB_SUCCESS_V2 24 2.2.2.13 AUX_PERF_GC_SUCCESS. 24 2.2.2.14 AUX_PERF_GC_SUCCESS_V2 25 2.2.2.15 AUX_PERF_FAILURE 26 2.2.2.16 AUX_PERF_FAILURE_V2 27 2.2.2.17 AUX_CLIENT_CONTROL 28 2.2.2.18 AUX_OSVERSIONINFO 28 2.2.2.19 AUX_EXORGINFO 29 2.2.2.20 AUX_PERF_ACCOUNTINFO 30 3 Protocol Details 3 1 3.1 EMSMDB Server Details		2.2.1.1 CXH	12
2.2.1.4 SMALL_RANGE_ULONG 13 2.2.2 Structures 13 2.2.2.1 RPC_HEADER_EXT 13 2.2.2.2 AUX_HEADER 14 2.2.2.3 AUX_PERF_REQUESTID 16 2.2.2.4 AUX_PERF_SESSIONINFO 17 2.2.2.5 AUX_PERF_SESSIONINFO_V2 17 2.2.2.6 AUX_PERF_SESSIONINFO_V2 17 2.2.2.8 AUX_PERF_CLIENTINFO 18 2.2.2.7 AUX_PERF_SERVERINFO 20 2.2.2.8 AUX_PERF_DEFMDB_SUCCESS 21 2.2.2.9 AUX_PERF_DEFMDB_SUCCESS 22 2.2.10 AUX_PERF_DEFMDB_SUCCESS 23 2.2.2.11 AUX_PERF_MDB_SUCCESS 23 2.2.2.12 AUX_PERF_MDB_SUCCESS_V2 24 2.2.2.13 AUX_PERF_GC_SUCCESS_V2 24 2.2.2.14 AUX_PERF_GC_SUCCESS_V2 24 2.2.2.15 AUX_PERF_FAILURE 26 2.2.2.16 AUX_PERF_FAILURE_V2 27 2.2.2.17 AUX_CLIENT_CONTROL 28 2.2.2.18 AUX_OSVERSIONINFO 29 2.2.2.2.19 AUX_EXORGINFO 29 2.2.2.2.10 AUX_PERF_ACCOUNTINFO 30 3 Protocol Details 31 3.1 EMSMDB Server Details 31		2.2.1.2 ACXH	12
2.2.1.4 SMALL_RANGE_ULONG 13 2.2.2 Structures 13 2.2.2.1 RPC_HEADER_EXT 13 2.2.2.2 AUX_HEADER 14 2.2.2.3 AUX_PERF_REQUESTID 16 2.2.2.4 AUX_PERF_SESSIONINFO 17 2.2.2.5 AUX_PERF_SESSIONINFO_V2 17 2.2.2.6 AUX_PERF_SESSIONINFO_V2 17 2.2.2.8 AUX_PERF_CLIENTINFO 18 2.2.2.7 AUX_PERF_SERVERINFO 20 2.2.2.8 AUX_PERF_DEFMDB_SUCCESS 21 2.2.2.9 AUX_PERF_DEFMDB_SUCCESS 22 2.2.10 AUX_PERF_DEFMDB_SUCCESS 23 2.2.2.11 AUX_PERF_MDB_SUCCESS 23 2.2.2.12 AUX_PERF_MDB_SUCCESS_V2 24 2.2.2.13 AUX_PERF_GC_SUCCESS_V2 24 2.2.2.14 AUX_PERF_GC_SUCCESS_V2 24 2.2.2.15 AUX_PERF_FAILURE 26 2.2.2.16 AUX_PERF_FAILURE_V2 27 2.2.2.17 AUX_CLIENT_CONTROL 28 2.2.2.18 AUX_OSVERSIONINFO 29 2.2.2.2.19 AUX_EXORGINFO 29 2.2.2.2.10 AUX_PERF_ACCOUNTINFO 30 3 Protocol Details 31 3.1 EMSMDB Server Details 31			
2.2.2.2 Structures 13 2.2.2.1 RPC_HEADER_EXT 13 2.2.2.2 AUX_HEADER 14 2.2.2.3 AUX_PERF_REQUESTID 16 2.2.2.4 AUX_PERF_SESSIONINFO 17 2.2.2.5 AUX_PERF_SESSIONINFO_V2 17 2.2.2.6 AUX_PERF_SESSIONINFO 18 2.2.2.7 AUX_PERF_SERVERINFO 20 2.2.2.8 AUX_PERF_PROCESSINFO 21 2.2.2.9 AUX_PERF_DEFMDB_SUCCESS 22 2.2.10 AUX_PERF_DEFGC_SUCCESS 23 2.2.2.11 AUX_PERF_MDB_SUCCESS 23 2.2.2.12 AUX_PERF_MDB_SUCCESS_V2 24 2.2.2.13 AUX_PERF_GC_SUCCESS_V2 24 2.2.2.14 AUX_PERF_GC_SUCCESS_V2 24 2.2.2.15 AUX_PERF_FAILURE 26 2.2.2.16 AUX_PERF_FAILURE_V2 27 2.2.2.17 AUX_CLIENT_CONTROL 28 2.2.2.18 AUX_OSVERSIONINFO 28 2.2.2.19 AUX_EXORGINFO 29 2.2.2.20 AUX_PERF_ACCOUNTINFO 30 3 Protocol Details 31 3.1 EMSMDB Server Details 31		2.2.1.4 SMALL RANGE ULONG	13
2.2.2.1 RPC_HEADER_EXT 13 2.2.2.2 AUX_HEADER 14 2.2.2.3 AUX_PERF_REQUESTID 16 2.2.2.4 AUX_PERF_SESSIONINFO 17 2.2.2.5 AUX_PERF_SESSIONINFO_V2 17 2.2.2.6 AUX_PERF_CLIENTINFO 18 2.2.2.7 AUX_PERF_SERVERINFO 20 2.2.2.8 AUX_PERF_PROCESSINFO 21 2.2.2.9 AUX_PERF_DEFMDB_SUCCESS 22 2.2.2.10 AUX_PERF_DEFGC_SUCCESS 23 2.2.2.11 AUX_PERF_MDB_SUCCESS 23 2.2.2.12 AUX_PERF_MDB_SUCCESS_V2 24 2.2.2.13 AUX_PERF_GC_SUCCESS_V2 24 2.2.2.14 AUX_PERF_GC_SUCCESS_V2 25 2.2.2.15 AUX_PERF_FAILURE 26 2.2.2.16 AUX_PERF_FAILURE_V2 27 2.2.2.17 AUX_CLIENT_CONTROL 28 2.2.2.18 AUX_OSVERSIONINFO 28 2.2.2.19 AUX_EXORGINFO 29 2.2.2.2.10 AUX_PERF_ACCOUNTINFO 30 3 Protocol Details 31 3.1 EMSMDB Server Details 31			
2.2.2.2 AUX_HEADER 14 2.2.2.3 AUX_PERF_REQUESTID 16 2.2.2.4 AUX_PERF_SESSIONINFO 17 2.2.2.5 AUX_PERF_SESSIONINFO_V2 17 2.2.2.6 AUX_PERF_CLIENTINFO 18 2.2.2.7 AUX_PERF_SERVERINFO 20 2.2.2.8 AUX_PERF_PROCESSINFO 21 2.2.2.9 AUX_PERF_DEFMDB_SUCCESS 22 2.2.2.10 AUX_PERF_DEFGC_SUCCESS 23 2.2.2.11 AUX_PERF_MDB_SUCCESS_V2 23 2.2.2.12 AUX_PERF_MDB_SUCCESS_V2 24 2.2.2.13 AUX_PERF_GC_SUCCESS_V2 24 2.2.2.14 AUX_PERF_GC_SUCCESS_V2 25 2.2.2.15 AUX_PERF_FAILURE 26 2.2.2.16 AUX_PERF_FAILURE_V2 27 2.2.2.17 AUX_CLIENT_CONTROL 28 2.2.2.18 AUX_OSVERSIONINFO 28 2.2.2.19 AUX_EXORGINFO 29 2.2.2.20 AUX_PERF_ACCOUNTINFO 30 3 Protocol Details 31 3.1 EMSMDB Server Details 31			
2.2.2.3 AUX_PERF_REQUESTID 16 2.2.2.4 AUX_PERF_SESSIONINFO 17 2.2.2.5 AUX_PERF_SESSIONINFO_V2 17 2.2.2.6 AUX_PERF_CLIENTINFO 18 2.2.2.7 AUX_PERF_SERVERINFO 20 2.2.2.8 AUX_PERF_PROCESSINFO 21 2.2.2.9 AUX_PERF_DEFMDB_SUCCESS 22 2.2.2.10 AUX_PERF_DEFGC_SUCCESS 23 2.2.2.11 AUX_PERF_MDB_SUCCESS 23 2.2.2.12 AUX_PERF_MDB_SUCCESS_V2 24 2.2.2.13 AUX_PERF_GC_SUCCESS 24 2.2.2.14 AUX_PERF_GC_SUCCESS_V2 24 2.2.2.15 AUX_PERF_GC_SUCCESS_V2 25 2.2.2.16 AUX_PERF_FAILURE 26 2.2.2.17 AUX_CLIENT_CONTROL 28 2.2.2.18 AUX_OSVERSIONINFO 28 2.2.2.19 AUX_EXORGINFO 29 2.2.2.20 AUX_PERF_ACCOUNTINFO 30 3 Protocol Details 31 3.1 EMSMDB Server Details 31			
2.2.2.4 AUX_PERF_SESSIONINFO 17 2.2.2.5 AUX_PERF_SESSIONINFO_V2 17 2.2.2.6 AUX_PERF_CLIENTINFO 18 2.2.2.7 AUX_PERF_SERVERINFO 20 2.2.2.8 AUX_PERF_PROCESSINFO 21 2.2.2.9 AUX_PERF_DEFMDB_SUCCESS 22 2.2.2.10 AUX_PERF_DEFGC_SUCCESS 23 2.2.2.11 AUX_PERF_MDB_SUCCESS 23 2.2.2.12 AUX_PERF_MDB_SUCCESS_V2 24 2.2.2.13 AUX_PERF_GC_SUCCESS 24 2.2.2.14 AUX_PERF_GC_SUCCESS_V2 25 2.2.2.15 AUX_PERF_FAILURE 26 2.2.2.16 AUX_PERF_FAILURE_V2 27 2.2.2.17 AUX_CLIENT_CONTROL 28 2.2.2.18 AUX_OSVERSIONINFO 28 2.2.2.19 AUX_EXORGINFO 29 2.2.2.20 AUX_PERF_ACCOUNTINFO 30 3 Protocol Details 31 3.1 EMSMDB Server Details 31			
2.2.2.5 AUX_PERF_SESSIONINFO_V2 17 2.2.2.6 AUX_PERF_CLIENTINFO 18 2.2.2.7 AUX_PERF_SERVERINFO 20 2.2.2.8 AUX_PERF_PROCESSINFO 21 2.2.2.9 AUX_PERF_DEFMDB_SUCCESS 22 2.2.2.10 AUX_PERF_DEFGC_SUCCESS 23 2.2.2.11 AUX_PERF_MDB_SUCCESS_V2 24 2.2.2.13 AUX_PERF_MDB_SUCCESS_V2 24 2.2.2.14 AUX_PERF_GC_SUCCESS_V2 25 2.2.2.15 AUX_PERF_FAILURE 26 2.2.2.16 AUX_PERF_FAILURE_V2 27 2.2.2.17 AUX_CLIENT_CONTROL 28 2.2.2.18 AUX_OSVERSIONINFO 28 2.2.2.19 AUX_EXORGINFO 29 2.2.2.20 AUX_PERF_ACCOUNTINFO 30 3 Protocol Details 31 3.1 EMSMDB Server Details 31			
2.2.2.6 AUX_PERF_CLIENTINFO 18 2.2.2.7 AUX_PERF_SERVERINFO 20 2.2.2.8 AUX_PERF_PROCESSINFO 21 2.2.2.9 AUX_PERF_DEFMDB_SUCCESS 22 2.2.2.10 AUX_PERF_DEFGC_SUCCESS 23 2.2.2.11 AUX_PERF_MDB_SUCCESS 23 2.2.2.12 AUX_PERF_MDB_SUCCESS_V2 24 2.2.2.13 AUX_PERF_GC_SUCCESS 24 2.2.2.14 AUX_PERF_GC_SUCCESS_V2 25 2.2.2.15 AUX_PERF_FAILURE 26 2.2.2.16 AUX_PERF_FAILURE_V2 27 2.2.2.17 AUX_CLIENT_CONTROL 28 2.2.2.18 AUX_OSVERSIONINFO 28 2.2.2.19 AUX_EXORGINFO 29 2.2.2.20 AUX_PERF_ACCOUNTINFO 30 3 Protocol Details 31 3.1 EMSMDB Server Details 31			
2.2.2.7 AUX_PERF_SERVERINFO 20 2.2.2.8 AUX_PERF_PROCESSINFO 21 2.2.2.9 AUX_PERF_DEFMDB_SUCCESS 22 2.2.2.10 AUX_PERF_DEFGC_SUCCESS 23 2.2.2.11 AUX_PERF_MDB_SUCCESS 23 2.2.2.12 AUX_PERF_MDB_SUCCESS_V2 24 2.2.2.13 AUX_PERF_GC_SUCCESS 24 2.2.2.14 AUX_PERF_GC_SUCCESS_V2 25 2.2.2.15 AUX_PERF_FAILURE 26 2.2.2.16 AUX_PERF_FAILURE_V2 27 2.2.2.17 AUX_CLIENT_CONTROL 28 2.2.2.18 AUX_OSVERSIONINFO 28 2.2.2.19 AUX_EXORGINFO 29 2.2.2.20 AUX_PERF_ACCOUNTINFO 30 3 Protocol Details 31 3.1 EMSMDB Server Details 31			
2.2.2.8 AUX_PERF_PROCESSINFO 21 2.2.2.9 AUX_PERF_DEFMDB_SUCCESS 22 2.2.2.10 AUX_PERF_DEFGC_SUCCESS 23 2.2.2.11 AUX_PERF_MDB_SUCCESS 23 2.2.2.12 AUX_PERF_MDB_SUCCESS_V2 24 2.2.2.13 AUX_PERF_GC_SUCCESS 24 2.2.2.14 AUX_PERF_GC_SUCCESS_V2 25 2.2.2.15 AUX_PERF_FAILURE 26 2.2.2.16 AUX_PERF_FAILURE_V2 27 2.2.2.17 AUX_CLIENT_CONTROL 28 2.2.2.18 AUX_OSVERSIONINFO 28 2.2.2.19 AUX_EXORGINFO 29 2.2.2.20 AUX_PERF_ACCOUNTINFO 30 3 Protocol Details 31 3.1 EMSMDB Server Details 31			
2.2.2.9 AUX_PERF_DEFMDB_SUCCESS 22 2.2.2.10 AUX_PERF_DEFGC_SUCCESS 23 2.2.2.11 AUX_PERF_MDB_SUCCESS 23 2.2.2.12 AUX_PERF_MDB_SUCCESS_V2 24 2.2.2.13 AUX_PERF_GC_SUCCESS 24 2.2.2.14 AUX_PERF_GC_SUCCESS_V2 25 2.2.2.15 AUX_PERF_FAILURE 26 2.2.2.16 AUX_PERF_FAILURE_V2 27 2.2.2.17 AUX_CLIENT_CONTROL 28 2.2.2.18 AUX_OSVERSIONINFO 28 2.2.2.19 AUX_EXORGINFO 29 2.2.2.20 AUX_PERF_ACCOUNTINFO 30 3 Protocol Details 31 3.1 EMSMDB Server Details 31			
2.2.2.10 AUX_PERF_DEFGC_SUCCESS 23 2.2.2.11 AUX_PERF_MDB_SUCCESS 23 2.2.2.12 AUX_PERF_MDB_SUCCESS_V2 24 2.2.2.13 AUX_PERF_GC_SUCCESS 24 2.2.2.14 AUX_PERF_GC_SUCCESS_V2 25 2.2.2.15 AUX_PERF_FAILURE 26 2.2.2.16 AUX_PERF_FAILURE_V2 27 2.2.2.17 AUX_CLIENT_CONTROL 28 2.2.2.18 AUX_OSVERSIONINFO 28 2.2.2.19 AUX_EXORGINFO 29 2.2.2.20 AUX_PERF_ACCOUNTINFO 30 3 Protocol Details 31 3.1 EMSMDB Server Details 31			
2.2.2.11 AUX_PERF_MDB_SUCCESS 23 2.2.2.12 AUX_PERF_MDB_SUCCESS_V2 24 2.2.2.13 AUX_PERF_GC_SUCCESS 24 2.2.2.14 AUX_PERF_GC_SUCCESS_V2 25 2.2.2.15 AUX_PERF_FAILURE 26 2.2.2.16 AUX_PERF_FAILURE_V2 27 2.2.2.17 AUX_CLIENT_CONTROL 28 2.2.2.18 AUX_OSVERSIONINFO 28 2.2.2.19 AUX_EXORGINFO 29 2.2.2.20 AUX_PERF_ACCOUNTINFO 30 3 Protocol Details 31 3.1 EMSMDB Server Details 31		2 2 2 10 AUX PERF DEFGC SUCCESS	23
2.2.2.12 AUX_PERF_MDB_SUCCESS_V2 24 2.2.2.13 AUX_PERF_GC_SUCCESS 24 2.2.2.14 AUX_PERF_GC_SUCCESS_V2 25 2.2.2.15 AUX_PERF_FAILURE 26 2.2.2.16 AUX_PERF_FAILURE_V2 27 2.2.2.17 AUX_CLIENT_CONTROL 28 2.2.2.18 AUX_OSVERSIONINFO 28 2.2.2.19 AUX_EXORGINFO 29 2.2.2.20 AUX_PERF_ACCOUNTINFO 30 3 Protocol Details 31 3.1 EMSMDB Server Details 31			
2.2.2.13 AUX_PERF_GC_SUCCESS. 24 2.2.2.14 AUX_PERF_GC_SUCCESS_V2 25 2.2.2.15 AUX_PERF_FAILURE. 26 2.2.2.16 AUX_PERF_FAILURE_V2 27 2.2.2.17 AUX_CLIENT_CONTROL 28 2.2.2.18 AUX_OSVERSIONINFO 28 2.2.2.19 AUX_EXORGINFO 29 2.2.2.20 AUX_PERF_ACCOUNTINFO 30 3 Protocol Details 31 3.1 EMSMDB Server Details 31			
2.2.2.14 AUX_PERF_GC_SUCCESS_V2 25 2.2.2.15 AUX_PERF_FAILURE 26 2.2.2.16 AUX_PERF_FAILURE_V2 27 2.2.2.17 AUX_CLIENT_CONTROL 28 2.2.2.18 AUX_OSVERSIONINFO 28 2.2.2.19 AUX_EXORGINFO 29 2.2.2.20 AUX_PERF_ACCOUNTINFO 30 3 Protocol Details 3.1 EMSMDB Server Details 31			
2.2.2.15 AUX_PERF_FAILURE 26 2.2.2.16 AUX_PERF_FAILURE_V2 27 2.2.2.17 AUX_CLIENT_CONTROL 28 2.2.2.18 AUX_OSVERSIONINFO 28 2.2.2.19 AUX_EXORGINFO 29 2.2.2.20 AUX_PERF_ACCOUNTINFO 30 3 Protocol Details 31 3.1 EMSMDB Server Details 31		2 2 2 14 AUX PERF GC SUCCESS V2	25
2.2.2.16 AUX_PERF_FAILURE_V2 27 2.2.2.17 AUX_CLIENT_CONTROL 28 2.2.2.18 AUX_OSVERSIONINFO 28 2.2.2.19 AUX_EXORGINFO 29 2.2.2.20 AUX_PERF_ACCOUNTINFO 30 3 Protocol Details 31 3.1 EMSMDB Server Details 31			
2.2.2.17 AUX_CLIENT_CONTROL 28 2.2.2.18 AUX_OSVERSIONINFO 28 2.2.2.19 AUX_EXORGINFO 29 2.2.2.20 AUX_PERF_ACCOUNTINFO 30 3 Protocol Details 31 3.1 EMSMDB Server Details 31			
2.2.2.18 AUX_OSVERSIONINFO 28 2.2.2.19 AUX_EXORGINFO 29 2.2.2.20 AUX_PERF_ACCOUNTINFO 30 3 Protocol Details 31 3.1 EMSMDB Server Details 31			
2.2.2.19 AUX_EXORGINFO			
2.2.2.20 AUX_PERF_ACCOUNTINFO			
3 Protocol Details 31 3.1 EMSMDB Server Details 31			
3.1 EMSMDB Server Details		2.2.2.20 AUA_FERI_ACCOUNTINIO	50
3.1 EMSMDB Server Details	3	Protocol Details	31
	_		

3.1.2 Timers	32
3.1.3 Initialization	32
3.1.4 Message Processing Events and Sequencing Rules	32
3.1.4.1 Opnum0NotUsedOnWire	. 33
3.1.4.2 EcDoDisconnect (opnum 1)	33
3.1.4.3 Opnum2NotUsedOnWire	34
3.1.4.4 Opnum3NotUsedOnWire	
3.1.4.5 EcRRegisterPushNotification (opnum 4)	34
3.1.4.6 Opnum5NotUsedOnWire	
3.1.4.7 EcDummyRpc (opnum 6)	35
3.1.4.8 Opnum7NotUsedOnWire	
3.1.4.9 Opnum8NotUsedOnWire	
3.1.4.10 Opnum9NotUsedOnWire	
3.1.4.11 EcDoConnectEx (opnum 10)	
3.1.4.12 EcDoRpcExt2 (opnum 11)	
3.1.4.13 Opnum12NotUsedOnWire	43
3.1.4.14 Opnum13NotUsedOnWire	
3.1.4.15 EcDoAsyncConnectEx (opnum 14)	43
3.1.5 Timer Events	44
3.1.6 Other Local Events	44
3.1.7 Extended Buffer Handling	44
3.1.7.1 Extended Buffer Format	44
3.1.7.1.1 EcDoConnectEx	44
3.1.7.1.1.1 rgbAuxIn	44
3.1.7.1.1.2 rgbAuxOut	45
3.1.7.1.2 EcDoRpcExt2	45
3.1.7.1.2.1 rgbIn	45
3.1.7.1.2.2 rgbOut	45
3.1.7.1.2.3 rgbAuxIn	46
3.1.7.1.2.4 rgbAuxOut	46
3.1.7.2 Compression Algorithm	47
3.1.7.2.1 LZ77 Compression Algorithm	47
3.1.7.2.1.1 Compression Algorithm Terminology	
3.1.7.2.1.2 Using the Compression Algorithm	
3.1.7.2.1.3 Compression Process	
3.1.7.2.1.4 Compression Process Example	
3.1.7.2.2 DIRECT2 Encoding Algorithm	49
3.1.7.2.2.1 Bitmask	
3.1.7.2.2.2 Encoding Metadata	
3.1.7.2.2.3 Metadata Offset	
3.1.7.2.2.4 Match Length	50
3.1.7.3 Obfuscation Algorithm	52
3.1.7.4 Extended Buffer Packing	
3.1.8 Auxiliary Buffer	
3.1.8.1 Client Performance Monitoring	
3.1.8.2 Server Topology Information	
3.1.9 Version Checking	
3.1.9.1 Version Number Comparison	
3.1.9.2 Server Versions	
3.1.9.3 Client Versions	
3.2 EMSMDB Client Details	
3.2.1 Abstract Data Model	
3.2.2 Timers	

	3.2.3 Initialization	
	3.2.4 Message Processing Events and Sequencing Rules	
	3.2.4.1 Sending EcDoConnectEx	
	3.2.4.2 Sending EcDoRpcExt2	
	3.2.4.3 Handling Server Too Busy	
	3.2.4.4 Handling Connection Failures	
	3.2.5 Timer Events	
	3.2.6 Other Local Events	
	3.3 AsyncEMSMDB Server Details	
	3.3.1 Abstract Data Model	
	3.3.2 Timers	
	3.3.3 Initialization	
	3.3.4 Message Processing Events and Sequencing Rules	
	3.3.4.1 EcDoAsyncWaitEx (opnum 0)	
	3.3.5 Timer Events	
	3.3.6 Other Local Events	
	3.4 AsyncEMSMDB Client Details	
	3.4.1 Abstract Data Model	
	3.4.2 Timers	
	3.4.3 Initialization	
	3.4.4 Message Processing Events and Sequencing Rules	
	3.4.5 Timer Events	
	3.4.6 Other Local Events	66
1	Protocol Examples	67
4	4.1 Client Connecting to Server	
	4.1 Client Connecting to Server	
	4.3 Client Receiving "Packed" ROP Response from Server	
	4.4 Client Disconnecting from Server	
	4.4 Client Disconnecting from Server	/ 1
5	5 Security	72
_	5.1 Security Considerations for Implementers	
	5.2 Index of Security Parameters	
	·	
6	5 Appendix A: Full IDL	73
_	Annual die De Deadeat Daharian	7.
7	Appendix B: Product Behavior	/6
8	B Change Tracking	80
-		
9	Index	90

1 Introduction

The Wire Format protocol is specific to the **EMSMDB** and **AsyncEMSMDB** protocol interfaces between a client and server. These interfaces have traditionally been used by an Outlook client to communicate with an Exchange messaging server. This protocol extends DCE 1.1: Remote Procedure Call [C706].

1.1 Glossary

The following terms are defined in <a>[MS-OXGLOS]:

ANSI character set Asynchronous Context Handle (ACXH) binding handle code page (1) distinguished name (DN) endpoint (2) folder **GUID** handle **Hypertext Transfer Protocol (HTTP) Incremental Change Synchronization (ICS)** Interface Definition Language (IDL) little-endian locale mailbox message messaging object **Network Data Representation (NDR) NTLM** opnum permissions public folder recipient (2) remote operation (ROP) remote procedure call (RPC) replica (1) **ROP** request buffer **ROP** response buffer **RPC** protocol sequence Server object **Session Context Handle (CXH)** store stream (1) Unicode universal unique identifier (UUID) well-known endpoint

The following terms are specific to this document:

Client Access License (CAL): A license that gives a user the right to access the services of the server. To legally access the server software, a **CAL** might be required. A **CAL** is not a software product.

RPC dynamic endpoint: A network-specific server address that is requested and assigned at run time. For more information, see [C706] part 4.

Session Context: A server-side partitioning for client isolation. All client actions against a server are scoped to a specific **Session Context**. All messaging objects and data opened by a client are isolated to a **Session Context**.

MAY, SHOULD, MUST, SHOULD NOT, MUST NOT: These terms (in all caps) are used as described in [RFC2119]. All statements of optional behavior use either MAY, SHOULD, or SHOULD NOT.

1.2 References

1.2.1 Normative References

We conduct frequent surveys of the normative references to assure their continued availability. If you have any issue with finding a normative reference, please contact dochelp@microsoft.com. We will assist you in finding the relevant information. Please check the archive site, http://msdn2.microsoft.com/en-us/library/E4BD6494-06AD-4aed-9823-445E921C9624, as an additional source.

[C706] The Open Group, "DCE 1.1: Remote Procedure Call", C706, August 1997, http://www.opengroup.org/public/pubs/catalog/c706.htm

[MS-OXCFOLD] Microsoft Corporation, "Folder Object Protocol Specification", April 2008.

[MS-OXCFXICS] Microsoft Corporation, "Bulk Data Transfer Protocol Specification", April 2008.

[MS-OXCNOTIF] Microsoft Corporation, "Core Notifications Protocol Specification", April 2008.

[MS-OXCPRPT] Microsoft Corporation, "Property and Stream Object Protocol Specification", April 2008.

[MS-OXCROPS] Microsoft Corporation, "Remote Operations (ROP) List and Encoding Protocol Specification", April 2008.

[MS-OXCSTOR] Microsoft Corporation, "Store Object Protocol Specification", April 2008.

[MS-OXCTABL] Microsoft Corporation, "Table Object Protocol Specification", April 2008.

[MS-RPCE] Microsoft Corporation, "Remote Procedure Call Protocol Extensions", July 2006, http://msdn.microsoft.com/en-us/library/cc243560.aspx

[RFC2119] Bradner, S., "Key words for use in RFCs to Indicate Requirement Levels", BCP 14, RFC 2119, March 1997, http://www.ietf.org/rfc/rfc2119.txt

1.2.2 Informative References

[MS-OXGLOS] Microsoft Corporation, "Exchange Server Protocols Master Glossary", April 2008.

[MSDN-RpcBindingSetAuthInfoEx] Microsoft Corporation, "RpcBindingSetAuthInfoEx Function", http://msdn.microsoft.com/en-us/library/aa375608.aspx

[MSDN-SOCKADDR] Microsoft Corporation, "sockaddr", $\frac{http://msdn.microsoft.com/enus/library/ms740496.aspx}{}$

1.3 Overview

This specification describes the **remote procedure call (RPC)** interfaces that are used by a client to communicate with a server to access personal messaging data over the Wire Format Protocol. This protocol is comprised of the **EMSMDB** and **AsyncEMSMDB**RPC interfaces.

1.3.1 Initiating Communication with the Server

Before a client can retrieve private **mailbox** or **public folder** data from a server on the **EMSMDB** interface, it first makes a call to **EcDoConnectEx** and establishes a **Session Context Handle (CXH)**. The Session Context Handle (CXH) is a RPC context **handle**. The client stores this Session Context Handle (CXH) and uses it on subsequent RPC calls on the **EMSMDB** interface. The server uses the Session Context Handle (CXH) to identify the client and user who is issuing requests and under which context to perform operations against messaging data.

The **EMSMDB** interface function **EcDoConnectEx** is used to create a CXH with the server. The server verifies that the authentication context used to make the RPC function call **EcDoConnectEx** has access rights to perform operations as, or on behalf of, the user whose **distinguished name (DN)** is provided on the RPC call. This is done to validate that the client has permission to perform operations as the user specified in the RPC call. If this access check fails, the server fails the RPC call with an access denied return code.

If the security check passes, the server creates a **Session Context**. A CXH that refers to the Session Context is returned to the client in the response to **EcDoConnectEx**. The returned CXH is used in subsequent calls to the server.

1.3.2 Issuing Remote Operations for Mailbox Data

The client retrieves private mailbox or public folder data through the interface function **EcDoRpcExt2**. There are no separate interface functions to perform different operations against mailbox data. A single interface function is used to submit a group of **remote operation (ROP)** commands to the server. See [MS-OXCROPS] for more details about ROP commands. The ROP request operations are tokenized into a request buffer and sent to the server as a byte array. The server parses the **ROP request buffer** and performs actions. The response to these actions is then serialized into a **ROP response buffer** and returned to the client as a byte array. At the **EMSMDB** interface level, the format of these ROP request and response buffers is not understood. See [MS-OXCROPS] for more details about how to interpret the ROP buffers. The **EMSMDB** interface function **EcDoRpcExt2** is just the mechanism in which to pass the ROP request buffer to the server.

In the call to **EcDoRpcExt2**, the client passes the CXH which was created in a successful call to the interface function **EcDoConnectEx**. The server uses the CXH to identify who is issuing the remote operation ROP commands and under which Session Context to perform them.

1.3.3 Terminating Communication with the Server

When a client wants to terminate communication with a server, it calls **EcDoDisconnect**. In the call to **EcDoDisconnect**, the client passes the CXH, which was created in a successful call to the interface function **EcDoConnectEx**. It is suggested that the server clean up any Session Context data associated with this CXH.

1.3.4 Client/Server Communication Lifetime

Figure 1 shows a typical example of the client and server communication lifetime. This is a simplified overview of how the client connects, issues ROP commands, and disconnects from the server.

8 / 91

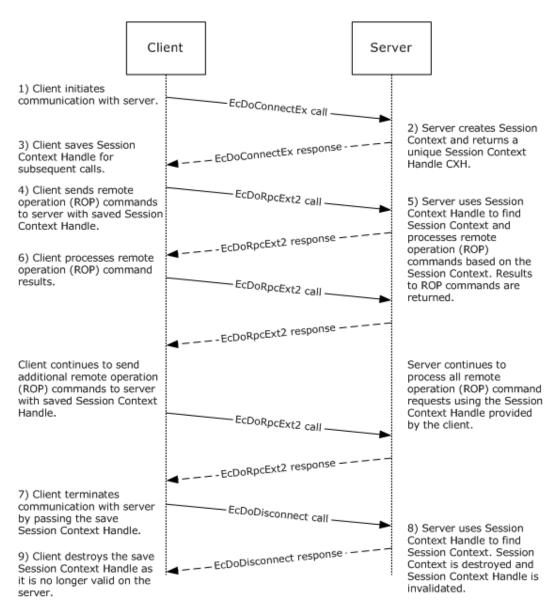


Figure 1: Client/server communications

1.4 Relationship to Other Protocols

This protocol is dependent upon RPC, as specified in [C706] and [MS-RPCE], and various network protocol sequences for its transport, as specified in section 2.1.

1.5 Prerequisites/Preconditions

The Wire Format Protocol is comprised of the **EMSMDB** and **AsyncEMSMDB** RPC interfaces and has the same prerequisites as specified in [MS-RPCE].

It is assumed that a messaging client has obtained the name of a messaging server that supports this protocol before these interfaces are invoked. How a client accomplishes this task is outside the scope of this specification.

1.6 Applicability Statement

The protocol specified in this document is applicable to environments that require access to private mailbox and/or public folder messaging end-user data.

1.7 Versioning and Capability Negotiation

This specification covers versioning issues in the following areas:

- Supported Transports: This protocol uses multiple RPC protocol sequences as specified in section 2.1.
- **Protocol Versions:** The protocol RPC interface **EMSMDB** has a single version number of 0.81 and has been extended by adding methods as specified in section <u>3.1</u>. The protocol RPC interface **AsyncEMSMDB** has a single version number of 0.01.
- Security and Authentication Methods: This protocol supports the following authentication methods: NTLM, Kerberos, and Negotiate. These authentication methods are specified in sections 3.1.3 and 3.3.3.
- **Capability Negotiation:** The Ethernet protocol does not support negotiation of the interface version to use. Instead, an implementation must be configured with the interface version to use, as described below in this specification.

1.8 Vendor-Extensible Fields

None.

1.9 Standards Assignments

Parameter	Value	Reference
EMSMDB RPC Interface universal unique identifier (UUID)	A4F1DB00-CA47-1067-B31F- 00DD010662DA	3.1
AsyncEMSMDB RPC Interface UUID	5261574A-4572-206E-B268- 6B199213B4E4	3.3
RPC/Hypertext Transfer Protocol (HTTP) protocol sequence endpoint	6001	2.1
LRPC protocol sequence endpoint	MSExchangeIS_LPC<1>	2.1

2 Messages

Unless otherwise specified, buffers and fields in this section are depicted in **little-endian** byte order.

2.1 Transport

This protocol works over the following protocol sequences: <2>

Protocol Sequence
ncalrpc
ncacn_ip_tcp
ncacn_http

This protocol uses **well-known endpoints** for network protocol sequences "ncalrpc" and "ncacn_http". The following well-known endpoints are used:

Protocol Sequence	Endpoint
ncalrpc	MSExchangeIS_LPC<3>
ncacn_http	6001

For ncacn_ip_tcp, the protocol uses **RPC dynamic endpoints**.

This protocol MUST use the UUID specified in section 1.9.

This protocol allows any user to establish an authenticated connection to the RPC server using an authentication method as described in [MS-RPCE] section 1.7. The protocol uses the underlying RPC protocol to retrieve the identity of the caller that made the method call as specified in [MS-RPCE]. The server uses this identity to perform method-specific access checks.

2.2 Common Data Types

In addition to the RPC base types and definitions specified in <a>[C706] and <a>[MS-RPCE], additional data types are defined below.

The following table summarizes the types that are defined in this specification. Any structure that is not defined in this specification is reserved and MUST be ignored by the client.

Туре	Name
Simple Data Type	CXH
Simple Data Type	ACXH
Simple Data Type	BIG RANGE ULONG
Simple Data Type	SMALL RANGE ULONG
Structure	RPC HEADER EXT

Туре	Name
Structure	AUX HEADER
Structure	AUX PERF REQUESTID
Structure	AUX PERF SESSIONINFO
Structure	AUX PERF SESSIONINFO V2
Structure	AUX PERF CLIENTINFO
Structure	AUX PERF SERVERINFO
Structure	AUX PERF PROCESSINFO
Structure	AUX PERF DEFMDB SUCCESS
Structure	AUX PERF DEFGC SUCCESS
Structure	AUX PERF MDB SUCCESS
Structure	AUX PERF MDB SUCCESS V2
Structure	AUX PERF GC SUCCESS
Structure	AUX PERF GC SUCCESS V2
Structure	AUX PERF FAILURE
Structure	AUX PERF FAILURE V2
Structure	AUX CLIENT CONTROL
Structure	AUX OSVERSIONINFO
Structure	AUX EXORGINFO
Structure	AUX PERF ACCOUNTINFO

2.2.1 Simple Data Types

The Simple Data Types as identified in the **Interface Definition Language (IDL)**. See section $\underline{6}$.

2.2.1.1 CXH

A Session Context Handle to be used with an **EMSMDB** interface.

```
typedef [context handle] void * CXH;
```

2.2.1.2 ACXH

A Session Context Handle to be used with an **AsyncEMSMDB** interface.

```
typedef [context handle] void * ACXH;
```

2.2.1.3 BIG_RANGE_ULONG

An unsigned long that MUST be between 0x0 and 0x40000.

typedef [range(0x0, 0x40000)] unsigned long BIG_RANGE_ULONG;

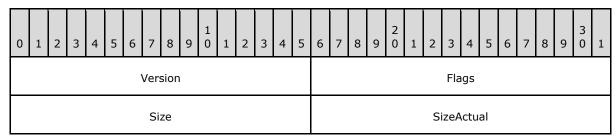
2.2.1.4 SMALL_RANGE_ULONG

An unsigned long that MUST be between 0x0 and 0x1008.

typedef [range(0x0, 0x1008)] unsigned long SMALL_RANGE_ULONG;

2.2.2 Structures

2.2.2.1 RPC_HEADER_EXT



Version (2 bytes): Defines the version of the header. This value MUST be set to 0x0000.

Flags (2 bytes): Flags that specify how data that follows this header MUST be interpreted. The following flags are valid:

Flag	Meaning
Compressed 0x0001	The data that follows the RPC_HEADER_EXT is compressed. The size of the data when uncompressed is in field SizeActual . If this flag is not set, the Size and SizeActual fields MUST be the same.
XorMagic 0x0002	The data following the RPC_HEADER_EXT has been obfuscated. See section 3.1.7.3 for more information about the obfuscation algorithm.
Last 0x0004	Indicates that no other RPC_HEADER_EXT follows the data of the current RPC_HEADER_EXT. This flag is used to indicate that there are multiple buffers, each with its own RPC_HEADER_EXT, one after the other.

Size (2 bytes): The total length of the payload data that follows the **RPC_HEADER_EXT** structure. This length does not include the length of the **RPC_HEADER_EXT** structure.

SizeActual (2 bytes): The length of the payload data after it has been uncompressed. This field is only useful if the Compressed flag is set in the **flags** field. If the Compressed flag is not set, this value MUST be equal to **Size**.

2.2.2.2 AUX_HEADER

0	1	2	3	4	5	6	7	8	9	1 0	1	2	3	4	5	6	7	8	9	2	1	2	3	4	5	6	7	8	9	3 0	1
							Si	ze										,	Vers	sion	1						Ту	pe			

Size (2 bytes): Size of the **AUX_HEADER** structure plus any additional payload data that follows.

Version (1 byte): Version information of the payload data that follows the **AUX_HEADER**. This value in conjunction with the **Type** field determines which structure to use to interpret the data that follows the header.

Version	Value
AUX_VERSION_1	0x01
AUX_VERSION_2	0x02

Type (1 byte): Type of payload data that follows the **AUX_HEADER**. This value in conjunction with the **Version** field determines which structure to use to interpret the data that follows the header. Several of the types distinguish among the client's foreground request (FG), the client's background request (BG), and the client's global catalog request (GC).

The following is a list of block types and the corresponding structure that follows the **AUX_HEADER** when the **Version** field is **AUX_VERSION_1**.

Туре	Structure							
AUX_TYPE_PERF_REQUESTID 0x01	AUX_PERF_REQUESTID (section 2.2.2.3)							
AUX_TYPE_PERF_CLIENTINFO 0x02	AUX_PERF_CLIENTINFO (section 2.2.2.6)							
AUX_TYPE_PERF_SERVERINFO 0x03	AUX_PERF_SERVERINFO (section 2.2.2.7)							
AUX_TYPE_PERF_SESSIONINFO 0x04	AUX_PERF_SESSIONINFO (section 2.2.2.4)							
AUX_TYPE_PERF_DEFMDB_SUCCESS 0x05	AUX_PERF_DEFMDB_SUCCESS (section 2.2.2.9)							
AUX_TYPE_PERF_DEFGC_SUCCESS 0x06	AUX_PERF_DEFGC_SUCCESS (section 2.2.2.10)							
AUX_TYPE_PERF_MDB_SUCCESS 0x07	AUX_PERF_MDB_SUCCESS (section 2.2.2.11)							
AUX_TYPE_PERF_GC_SUCCESS 0x08	AUX_PERF_GC_SUCCESS							

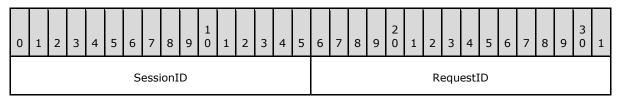
Туре	Structure
	(section <u>2.2.2.13</u>)
AUX_TYPE_PERF_FAILURE 0x09	AUX_PERF_FAILURE (section 2.2.2.15)
AUX_TYPE_CLIENT_CONTROL 0x0A	AUX_CLIENT_CONTROL (section 2.2.2.17)
AUX_TYPE_PERF_PROCESSINFO 0x0B	AUX_PERF_PROCESSINFO (section 2.2.2.8)
AUX_TYPE_PERF_BG_DEFMDB_SUCCESS 0x0C	AUX_PERF_DEFMDB_SUCCESS (section 2.2.2.9)
AUX_TYPE_PERF_BG_DEFGC_SUCCESS 0x0D	AUX_PERF_DEFGC_SUCCESS (section 2.2.2.10)
AUX_TYPE_PERF_BG_MDB_SUCCESS 0x0E	AUX_PERF_MDB_SUCCESS (section 2.2.2.11)
AUX_TYPE_PERF_BG_GC_SUCCESS 0x0F	AUX_PERF_GC_SUCCESS (section 2.2.2.13)
AUX_TYPE_PERF_BG_FAILURE 0x10	AUX_PERF_FAILURE (section 2.2.2.15)
AUX_TYPE_PERF_FG_DEFMDB_SUCCESS 0x11	AUX_PERF_DEFMDB_SUCCESS (section 2.2.2.9)
AUX_TYPE_PERF_FG_DEFGC_SUCCESS 0x12	AUX_PERF_DEFGC_SUCCESS (section 2.2.2.10)
AUX_TYPE_PERF_FG_MDB_SUCCESS 0x13	AUX_PERF_MDB_SUCCESS (section 2.2.2.11)
AUX_TYPE_PERF_FG_GC_SUCCESS 0x14	AUX_PERF_GC_SUCCESS (section 2.2.2.13)
AUX_TYPE_PERF_FG_FAILURE 0x15	AUX_PERF_FAILURE (section 2.2.2.15)
AUX_TYPE_OSVERSIONINFO 0x16	AUX_OSVERSIONINFO (section 2.2.2.18)
AUX_TYPE_EXORGINO 0x17	AUX_EXORGINFO (section 2.2.2.19)
AUX_TYPE_PERF_ACCOUNTINFO 0x18	AUX_PERF_ACCOUNTINFO (section 2.2.2.20)

The following is a list of block types and the corresponding structure that follows the **AUX_HEADER** when the **Version** field is **AUX_VERSION_2**.

Release: Thursday, July 29, 2010

Туре	Structure						
AUX_TYPE_PERF_SESSIONINFO 0x04	AUX_PERF_SESSIONINFO_V2 (section 2.2.2.5)						
AUX_TYPE_PERF_MDB_SUCCESS 0x07	AUX_PERF_MDB_SUCCESS_V2 (section 2.2.2.12)						
AUX_TYPE_PERF_GC_SUCCESS 0x08	AUX_PERF_GC_SUCCESS_V2 (section 2.2.2.14)						
AUX_TYPE_PERF_FAILURE 0x09	AUX_PERF_FAILURE_V2 (section 2.2.2.16)						
AUX_TYPE_PERF_PROCESSINFO 0x0B	AUX_PERF_PROCESSINFO (section 2.2.2.8)						
AUX_TYPE_PERF_BG_MDB_SUCCESS 0x0E	AUX_PERF_MDB_SUCCESS_V2 (section 2.2.2.12)						
AUX_TYPE_PERF_BG_GC_SUCCESS 0x0F	AUX_PERF_GC_SUCCESS_V2 (section 2.2.2.14)						
AUX_TYPE_PERF_BG_FAILURE 0x10	AUX_PERF_FAILURE_V2 (section 2.2.2.16)						
AUX_TYPE_PERF_FG_MDB_SUCCESS 0x13	AUX_PERF_MDB_SUCCESS_V2 (section 2.2.2.12)						
AUX_TYPE_PERF_FG_GC_SUCCESS 0x14	AUX_PERF_GC_SUCCESS_V2 (section 2.2.2.14)						
AUX_TYPE_PERF_FG_FAILURE 0x15	AUX_PERF_FAILURE_V2 (section 2.2.2.16)						

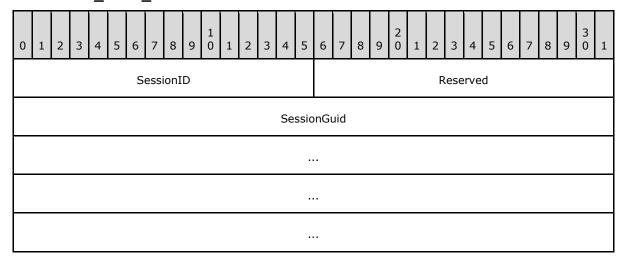
2.2.2.3 AUX_PERF_REQUESTID



SessionID (2 bytes): Session identification number.

RequestID (2 bytes): Request identification.

2.2.2.4 AUX_PERF_SESSIONINFO

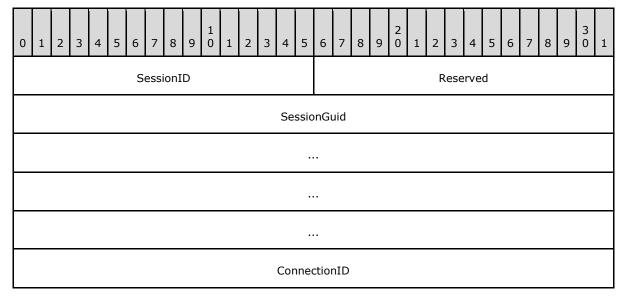


SessionID (2 bytes): Session identification number.

Reserved (2 bytes): Padding to enforce alignment of the data on a 4-byte field. The client can fill this field with any value when writing the **stream**. The server MUST ignore the value of this field when reading the stream.

SessionGuid (16 bytes): GUID representing the client session to associate with the session identification number in field **SessionID**.

2.2.2.5 AUX_PERF_SESSIONINFO_V2



SessionID (2 bytes): Session identification number.

Reserved (2 bytes): Padding to enforce alignment of the data on a 4-byte field. The client can fill this field with any value when writing the stream. The server MUST ignore the value of this field when reading the stream.

SessionGuid (16 bytes): GUID representing the client session to associate with the session identification number in field **SessionID**.

ConnectionID (4 bytes): Connection identification number.

2.2.2.6 AUX_PERF_CLIENTINFO

0	1	2	3	4	5	6	7	8	9	1 0	1	2	3	4	5	5 6	7	8	9	2	1	2	3	4	5	6	7	8	9	3	1
	AdapterSpeed																														
ClientID													MachineNameOffset																		
UserNameOffset												ClientIPSize																			
ClientIPOffset																С	lien	tIPN	1as	kSiz	ze										
ClientIPMaskOffset													AdapterNameOffset																		
MacAddressSize												MacAddressOffset																			
ClientMode												Reserved																			
	MachineName (variable)																														
													Use	rNa	m	ne (va	rial	ole)													
													Cli	ient	ΙP	var	iabl	e)													
												С	lien	tIPľ	Ма	ask (v	aria	able	:)												
												A	dap	terN	۱a	me (v	/ari	able	e)												

MacAddress (variable)
...

AdapterSpeed (4 bytes): Speed of client computer's network adapter (kbits/s).

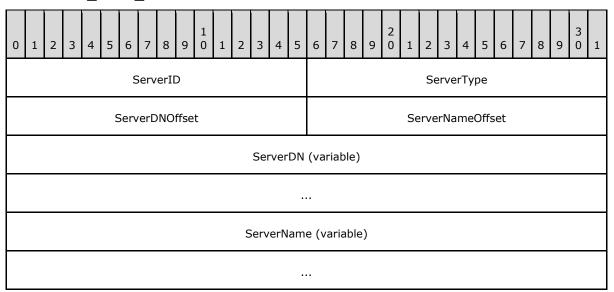
ClientID (2 bytes): Client-assigned identification number.

- **MachineNameOffset (2 bytes):** The offset from the beginning of the **AUX_HEADER** structure to the **MachineName** field. A value of zero indicates that the **MachineName** field is null or empty.
- **UserNameOffset (2 bytes):** The offset from the beginning of the **AUX_HEADER** structure to the **UserName** field. A value of zero indicates that the **UserName** field is null or empty.
- **ClientIPSize (2 bytes):** Size of the client IP address referenced by the **ClientIPOffset** field. The client IP address is located in the **ClientIP** field.
- **ClientIPOffset (2 bytes):** The offset from the beginning of the **AUX_HEADER** structure to the **ClientIP** field. A value of zero indicates that the **ClientIP** field is null or empty.
- ClientIPMaskSize (2 bytes): Size of the client IP subnet mask referenced by the ClientIPMaskOffset field. The client IP mask is located in the ClientIPMask field.
- **ClientIPMaskOffset (2 bytes):** The offset from the beginning of the **AUX_HEADER** structure to the **ClientIPMask** field. The size of the IP subnet mask is found in the **ClientIPMaskSize** field. A value of zero indicates that the **ClientIPMask** field is null or empty.
- **AdapterNameOffset (2 bytes):** The offset from the beginning of the **AUX_HEADER** structure to the **AdapterName** field. A value of zero indicates that the **AdapterName** field is null or empty.
- MacAddressSize (2 bytes): Size of the network adapter MAC address referenced by the MacAddressOffset field. The network adapter MAC address is located in the MacAddress field.
- **MacAddressOffset (2 bytes):** The offset from the beginning of the **AUX_HEADER** structure to the **MacAddress** field. A value of zero indicates that the **MacAddress** field is null or empty.
- **ClientMode (2 bytes):** Determines the mode in which the client is running. The following table specifies valid values.

Mode	Meaning							
CLIENTMODE_UNKNOWN 0x00	Client is not designating a mode of operation.							
CLIENTMODE_CLASSIC 0x01	Client is running in classic online mode.							
CLIENTMODE_CACHED 0x02	Client is running in cached mode.							

- **Reserved (2 bytes):** Padding to enforce alignment of the data on a 4-byte field. The client can fill this field with any value when writing the stream. The server MUST ignore the value of this field when reading the stream.
- **MachineName (variable):** A null-terminated **Unicode** string that contains the client computer name. This variable field is offset from the beginning of the **AUX_HEADER** structure by the **MachineNameOffset** value.
- **UserName (variable):** A null-terminated Unicode string that contains the user's account name. This variable field is offset from the beginning of the **AUX_HEADER** structure by the **UserNameOffset** value.
- **ClientIP (variable):** The client's IP address. This variable field is offset from the beginning of the **AUX_HEADER** structure by the **ClientIPOffset** value. The size of the client IP address data is found in the **ClientIPSize** field.
- **ClientIPMask (variable):** The client's IP subnet mask. This variable field is offset from the beginning of the **AUX_HEADER** structure by the **ClientIPMaskOffset** value. The size of the client IP mask data is found in the **ClientIPMaskSize** field.
- **AdapterName (variable):** A null-terminated Unicode string that contains the client network adapter name. This variable field is offset from the beginning of the **AUX_HEADER** structure by the **AdapterNameOffset** value.
- **MacAddress (variable):** The client's network adapter MAC address. This variable field is offset from the beginning of the **AUX_HEADER** structure by the **MacAddressOffset** value. The size of the network adapter **MAC** address data is found in the **MacAddressSize** field.

2.2.2.7 AUX_PERF_SERVERINFO



ServerID (2 bytes): Client assigned server identification number.

ServerType (2 bytes): Server type assigned by client. The following table specifies valid values.

Туре	Meaning							
SERVERTYPE_UNKNOWN 0x00	Unknown server type.							
SERVERTYPE_PRIVATE 0x01	Client server connection servicing private mailbox data.							
SERVERTYPE_PUBLIC 0x02	Client server connection servicing public folder data.							
SERVERTYPE_DIRECTORY 0x03	Client server connection servicing directory data.							
SERVERTYPE_REFERRAL 0x04	Client server connection servicing referrals.							

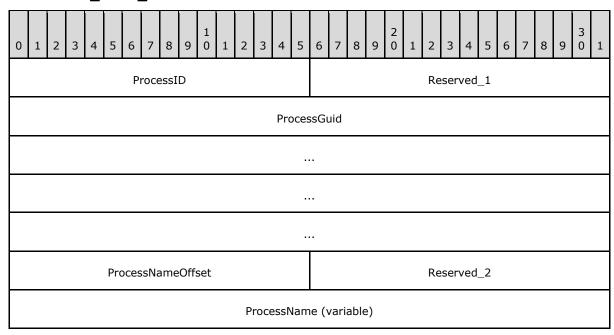
ServerDNOffset (2 bytes): The offset from the beginning of the **AUX_HEADER** structure to the **ServerDN** field. A value of zero indicates that the **ServerDN** field is null or empty.

ServerNameOffset (2 bytes): The offset from the beginning of the **AUX_HEADER** structure to the **ServerName** field. A value of zero indicates that the **ServerName** field is null or empty.

ServerDN (variable): A null-terminated Unicode string that contains the distinguished name (DN) of the server. This variable field is offset from the beginning of the **AUX_HEADER** structure by the **ServerDNOffset** value.

ServerName (variable): A null-terminated Unicode string that contains the server name. This variable field is offset from the beginning of the **AUX_HEADER** structure by the **ServerNameOffset** value.

2.2.2.8 AUX_PERF_PROCESSINFO

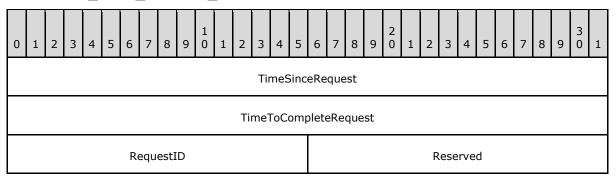


...

ProcessID (2 bytes): Client-assigned process identification number.

- **Reserved_1 (2 bytes):** Padding to enforce alignment of the data on a 4-byte field. The client can fill this field with any value when writing the stream. The server MUST ignore the value of this field when reading the stream.
- **ProcessGuid (16 bytes):** GUID representing the client process to associate with the process identification number in field **ProcessID**.
- **ProcessNameOffset (2 bytes):** The offset from the beginning of the **AUX_HEADER** structure to the **ProcessName** field. A value of zero indicates that the **ProcessName** field is null or empty.
- **Reserved_2 (2 bytes):** Padding to enforce alignment of the data on a 4-byte field. The client can fill this field with any value when writing the stream. The server MUST ignore the value of this field when reading the stream.
- **ProcessName (variable):** A null-terminated Unicode string that contains the client process name. This variable field is offset from the beginning of the **AUX_HEADER** structure by the **ProcessNameOffset** value.

2.2.2.9 AUX_PERF_DEFMDB_SUCCESS



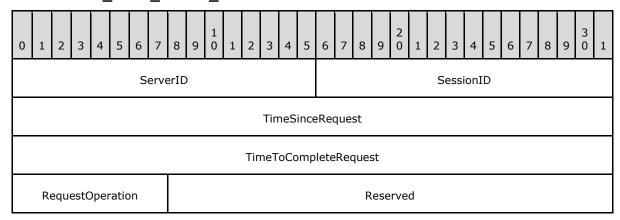
TimeSinceRequest (4 bytes): Number of milliseconds since successful request occurred.

TimeToCompleteRequest (4 bytes): Number of milliseconds the successful request took to complete.

RequestID (2 bytes): Request identification number.

Reserved (2 bytes): Padding to enforce alignment of the data on a 4-byte field. The client can fill this field with any value when writing the stream. The server MUST ignore the value of this field when reading the stream.

2.2.2.10 AUX_PERF_DEFGC_SUCCESS



ServerID (2 bytes): Server identification number.

SessionID (2 bytes): Session identification number.

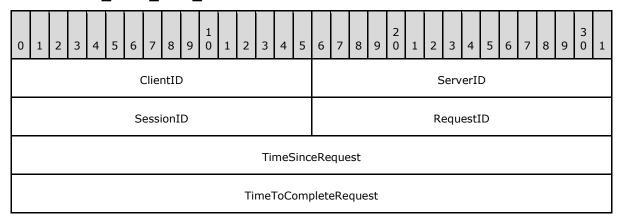
TimeSinceRequest (4 bytes): Number of milliseconds since successful request occurred.

TimeToCompleteRequest (4 bytes): Number of milliseconds the successful request took to complete.

RequestOperation (1 byte): Client-defined operation that was successful.

Reserved (3 bytes): Padding to enforce alignment of the data on a 4-byte field. The client can fill this field with any value when writing the stream. The server MUST ignore the value of this field when reading the stream.

2.2.2.11 AUX_PERF_MDB_SUCCESS



ClientID (2 bytes): Client identification number.

ServerID (2 bytes): Server identification number.

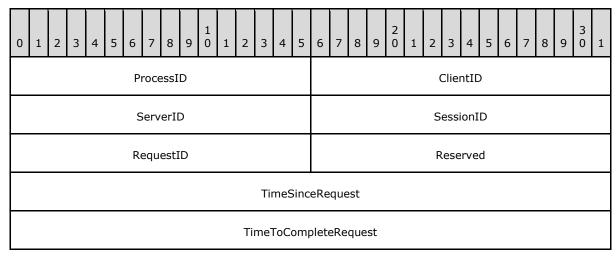
SessionID (2 bytes): Session identification number.

RequestID (2 bytes): Request identification number.

TimeSinceRequest (4 bytes): Number of milliseconds since successful request occurred.

TimeToCompleteRequest (4 bytes): Number of milliseconds the successful request took to complete.

2.2.2.12 AUX_PERF_MDB_SUCCESS_V2



ProcessID (2 bytes): Process identification number.

ClientID (2 bytes): Client identification number.

ServerID (2 bytes): Server identification number.

SessionID (2 bytes): Session identification number.

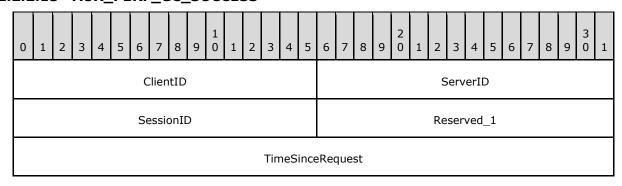
RequestID (2 bytes): Request identification number.

Reserved (2 bytes): Padding to enforce alignment of the data on a 4-byte field. The client can fill this field with any value when writing the stream. The server MUST ignore the value of this field when reading the stream.

TimeSinceRequest (4 bytes): Number of milliseconds since successful request occurred.

TimeToCompleteRequest (4 bytes): Number of milliseconds the successful request took to complete.

2.2.2.13 AUX_PERF_GC_SUCCESS



	TimeToCompleteRequest
RequestOperation	Reserved_2

ClientID (2 bytes): Client identification number.

ServerID (2 bytes): Server identification number.

SessionID (2 bytes): Session identification number.

Reserved_1 (2 bytes): Padding to enforce alignment of the data on a 4-byte field. The client can fill this field with any value when writing the stream. The server MUST ignore the value of this field when reading the stream.

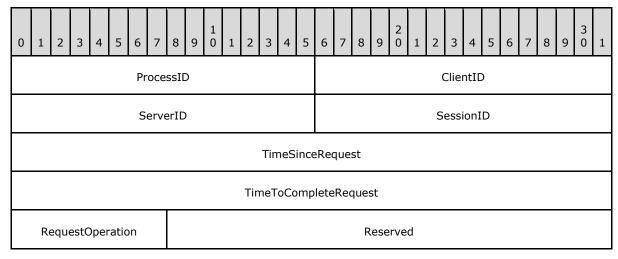
TimeSinceRequest (4 bytes): Number of milliseconds since successful request occurred.

TimeToCompleteRequest (4 bytes): Number of milliseconds the successful request took to complete.

RequestOperation (1 byte): Client-defined operation that was successful.

Reserved_2 (3 bytes): Padding to enforce alignment of the data on a 4-byte field. The client can fill this field with any value when writing the stream. The server MUST ignore the value of this field when reading the stream.

2.2.2.14 AUX_PERF_GC_SUCCESS_V2



ProcessID (2 bytes): Process identification number.

ClientID (2 bytes): Client identification number.

ServerID (2 bytes): Server identification number.

SessionID (2 bytes): Session identification number.

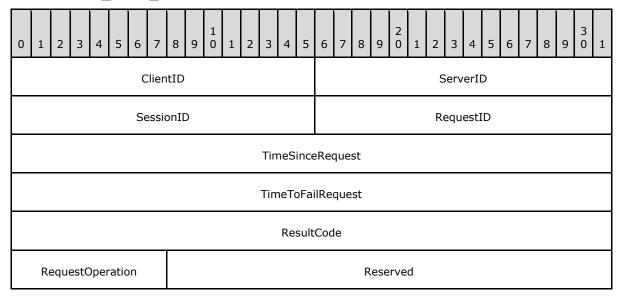
TimeSinceRequest (4 bytes): Number of milliseconds since successful request occurred.

TimeToCompleteRequest (4 bytes): Number of milliseconds the successful request took to complete.

RequestOperation (1 byte): Client-defined operation that was successful.

Reserved (3 bytes): Padding to enforce alignment of the data on a 4-byte field. The client can fill this field with any value when writing the stream. The server MUST ignore the value of this field when reading the stream.

2.2.2.15 AUX_PERF_FAILURE



ClientID (2 bytes): Client identification number.

ServerID (2 bytes): Server identification number.

SessionID (2 bytes): Session identification number.

RequestID (2 bytes): Request identification number.

TimeSinceRequest (4 bytes): Number of milliseconds since failure request occurred.

TimeToFailRequest (4 bytes): Number of milliseconds the failure request took to complete.

ResultCode (4 bytes): Error code return of failed request. Returned error codes are implementation specific.

RequestOperation (1 byte): Client-defined operation that failed.

Reserved (3 bytes): Padding to enforce alignment of the data on a 4-byte field. The client can fill this field with any value when writing the stream. The server MUST ignore the value of this field when reading the stream.

2.2.2.16 AUX_PERF_FAILURE_V2

0	1	2	3	4	5	6	7	8	9	1	1	2	3	4	5	6	7	8	9	2	1	2	3	4	5	6	7	8	9	3	1
	ProcessID										ClientID																				
	ServerID												SessionID																		
RequestID											Reserved_1																				
	TimeSinceRequest																														
													Tim	neTo	oFai	lRe	que	st													
	ResultCode																														
	RequestOperation Reserved_2																														

ProcessID (2 bytes): Process identification number.

ClientID (2 bytes): Client identification number.

ServerID (2 bytes): Server identification number.

SessionID (2 bytes): Session identification number.

RequestID (2 bytes): Request identification number.

Reserved_1 (2 bytes): Padding to enforce alignment of the data on a 4-byte field. The client can fill this field with any value when writing the stream. The server MUST ignore the value of this field when reading the stream.

TimeSinceRequest (4 bytes): Number of milliseconds since failure request occurred.

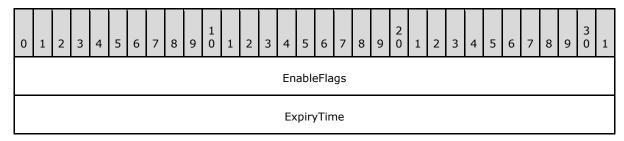
TimeToFailRequest (4 bytes): Number of milliseconds the failure request took to complete.

ResultCode (4 bytes): Error code return of failed request. Returned error codes are implementation specific.

RequestOperation (1 byte): Client-defined operation that failed.

Reserved_2 (3 bytes): Padding to enforce alignment of the data on a 4-byte field. The client can fill this field with any value when writing the stream. The server MUST ignore the value of this field when reading the stream.

2.2.2.17 AUX_CLIENT_CONTROL

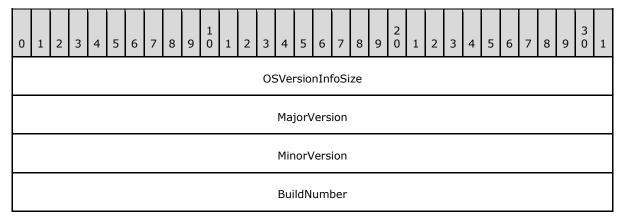


EnableFlags (4 bytes): The following table describes the flags that instruct the client to either enable or disable behavior. To disable a client behavior, the server does not set the flag to the specified value.

Flag	Meaning								
ENABLE_PERF_SENDTOSERVER 0x00000001	Client MUST start sending performance information to server.								
ENABLE_PERF_SENDTOMAILBOX 0x000000002	Client MUST start sending performance information as logs to a special location in the user's mailbox.								
ENABLE_COMPRESSION 0x00000004	Client MUST compress information up to the server. Compression MUST ordinarily be the default behavior, but this allows the server to 'disable' compression.								
ENABLE_HTTP_TUNNELING 0x00000008	Client MUST utilize RPC/HTTP if configured.								
ENABLE_PERF_SENDGCDATA 0x00000010	Client MUST include performance data of the client that is communicating with the directory service.								

ExpiryTime (4 bytes): The number of milliseconds the client SHOULD keep unsent performance data before the data is expired. Expired data is not transmitted to the server. This prevents the server from receiving stale performance information that is stored on the client.

2.2.2.18 AUX_OSVERSIONINFO





OSVersionInfoSize (4 bytes): Size of the **AUX_OSVERSIONINFO** structure.

MajorVersion (4 bytes): Major version number of the operating system of the server.

MinorVersion (4 bytes): Minor version number of the operating system of the server.

BuildNumber (4 bytes): Build number of the operating system of the server.

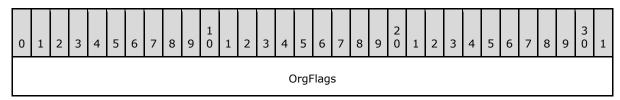
Reserved1 (132 bytes): Reserved. Content MUST be ignored by client.

ServicePackMajor (2 bytes): Major version number of the latest operating system service pack that is installed on server.

ServicePackMinor (2 bytes): Minor version number of the latest operating system service pack that is installed on server.

Reserved2 (4 bytes): Reserved. Content MUST be ignored by client.

2.2.2.19 AUX_EXORGINFO



29 / 91

[MS-OXCRPC] — v20100729 Wire Format Protocol Specification

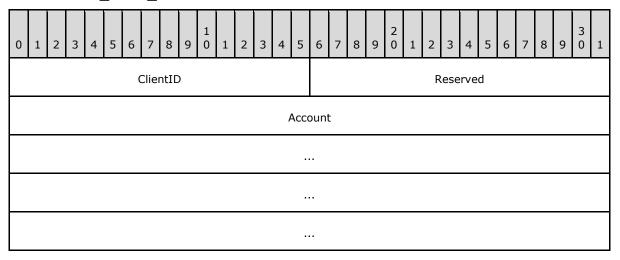
Copyright © 2010 Microsoft Corporation.

Release: Thursday, July 29, 2010

OrgFlags (4 bytes): Flags indicating the server organizational information. The following table specifies the valid values.

Flag	Meaning
PUBLIC_FOLDERS_ENABLED 0x00000001	Organization has public folders.

2.2.2.20 AUX_PERF_ACCOUNTINFO



ClientID (2 bytes): Client assigned identification number. Maps to the **ClientID** of the **AUX_PERF_CLIENTINFO** structure (section <u>2.2.2.6</u>).

Reserved (2 bytes): Padding to enforce alignment of the data on a 4-byte field. The client can fill this field with any value when writing the stream. The server MUST ignore the value of this field when reading the stream.

Account (16 bytes): A GUID representing the client account information that relates to the client identification number in the **ClientID** field.

Release: Thursday, July 29, 2010

3 Protocol Details

The Wire Format Protocol is comprised of two RPC interfaces: **EMSMDB** and **AsyncEMSMDB**. This section describes the details of each interface.

For some functionality through the **EMSMDB** interface, the client is required to call interface method **EcDoConnectEx** first to establish a Session Context Handle (CXH). The CXH is an RPC context handle. To establish a CXH, a call to **EcDoConnectEx** MUST be successful. The following table lists all method calls that require a valid CXH.

CXH Based Methods	Interface
EcDoDisconnect	EMSMDB
EcRRegisterPushNotification	EMSMDB
EcDoRpcExt2	EMSMDB
EcDoAsyncConnectEx	EMSMDB

For some functionality through the **AsyncEMSMDB** interface, the client is required to call specific interface methods first to establish an **Asynchronous Context Handle (ACXH)**. The ACXH is an RPC context handle. To establish an ACXH, a call to **EcDoAsyncConnectEx** on the **EMSMDB** interface MUST be successful. The following table lists all method calls that require a valid ACXH context handle.

ACXH Based Methods	Interface
EcDoAsyncWaitEx	AsyncEMSMDB

3.1 EMSMDB Server Details

The server responds to **messages** it receives from the client.

3.1.1 Abstract Data Model

This section describes a conceptual model of possible data organization that an implementation maintains to participate in this protocol. The described organization is provided to facilitate the explanation of how the protocol behaves. This document does not mandate that implementations adhere to this model as long as their external behavior is consistent with that described in this document.

Some methods on this interface require CXH information to be stored on the server and used across multiple interface calls for a long duration of time. For these method calls, this protocol is stateful. The server stores this Session Context information and provides a CXH to the client to make subsequent interface calls by using this same Session Context information.

The server keeps a list of all active sessions and their associated Session Context information. Each Session Context is identified by a CXH. After a Session Context has been established, a client can access messaging resources through this Session Context. The server keeps track of all open resources or any state information specific to the session on the Session Context. This can include but is not limited to resources, such as **folders**, messages, tables, attachments, streams, associated ACXHs, and notification callbacks.

The server isolates all resources associated with one Session Context from all other Session Contexts on the server. Access to resources on one Session Context is not allowed using a CXH of another Session Context.

When the CXH is destroyed or the client connection is lost, the Session Context and all Session Context information is destroyed, all open resources are closed, and all **Server objects** that are associated with the Session Context are released.

3.1.2 Timers

None.

3.1.3 Initialization

The server MUST do the following:

- 1. Register the different protocol sequences that will allow the server to communicate with the client. The supported protocol sequences are specified in section 2.1. Note some protocol sequences use named endpoints, which are also specified in section 2.1.
- 2. Register the following authentication methods that are allowed on the EMSMDB interface:
 - RPC_C_AUTHN_WINNT
 - RPC_C_AUTHN_GSS_KERBEROS
 - RPC_C_AUTHN_GSS_NEGOTIATE

A client authenticates using one of these authentication methods.

- 3. Start listening for RPC calls.
- 4. Register the **EMSMDB** interface.
- 5. Register the **EMSMDB** interface to all the registered **binding handles** created previously.

3.1.4 Message Processing Events and Sequencing Rules

This protocol MUST indicate to the RPC runtime that it is to perform a strict **Network Data Representation (NDR)** data consistency check at target level 5.0, as specified in [MS-RPCE] section 3.1.1.5.3.2.

The following table lists the methods that this interface includes. <4> The phrase "Reserved for local use" means that the client MUST NOT send the **opnum**, and the server behavior is undefined since it does not affect interoperability. All methods MUST NOT throw exceptions.

Method	Description	
Opnum0NotUsedOnWire	Reserved for local use. opnum: 0	
EcDoDisconnect	Closes a Session Context with the server. The Session Context is destroyed and all associated server state, objects, and resources that are associated with the Session Context are released. The method requires an active Session Context Handle (CXH) to be returned from EcDoConnectEx .	
Opnum2NotUsedOnWire	Reserved for local use. opnum: 2	

Method	Description	
Opnum3NotUsedOnWire	Reserved for local use. opnum: 3	
EcRRegisterPushNotification	Registers a callback address with the server for a Session Context. The callback address is used to notify the client of a pending event on the server. The method requires an active CXH to be returned from EcDoConnectEx .	
Opnum5NotUsedOnWire	Reserved for local use. opnum: 5	
EcDummyRpc	This call returns a SUCCESS. A client can use it to determine whether it can communicate with the server.	
Opnum7NotUsedOnWire	Reserved for local use. opnum: 7	
Opnum8NotUsedOnWire	Reserved for local use. opnum: 8	
Opnum9NotUsedOnWire	Reserved for local use. opnum: 9	
EcDoConnectEx	Creates a CXH on the server to be used in subsequent calls to EcDoDisconnect, EcDoRpcExt2, and EcDoAsyncConnectEx.	
EcDoRpcExt2	Passes generic remote operation (ROP) commands to the server for processing within a Session Context. The method requires an active CXH to be returned from EcDoConnectEx .	
Opnum12NotUsedOnWire	Reserved for local use. opnum: 12	
Opnum13NotUsedOnWire	Reserved for local use. opnum: 13	
EcDoAsyncConnectEx	Binds a CXH that is returned in EcDoConnectEx to a new Asynchronous Context Handle (ACXH) which can be used in calls to EcDoAsyncWaitEx in interface AsyncEMSMDB . The method requires an active Session Context Handle to be returned from EcDoConnectEx .	

3.1.4.1 Opnum0NotUsedOnWire

The **Opnum0NotUsedOnWire** method is reserved for local use. The client MUST NOT send this method.

3.1.4.2 EcDoDisconnect (opnum 1)

The method **EcDoDisconnect** closes a Session Context with the server. The Session Context is destroyed and all associated server state, objects, and resources that are associated with the Session Context are released. This call requires that an active Session Context Handle (CXH) be returned from the method **EcDoConnectEx**.

```
long __stdcall EcDoDisconnect(
     [in, out, ref] CXH * pcxh
);
```

pcxh: On input, contains the CXH of the Session Context that the client wants to disconnect. On output, the server MUST clear the CXH to a zero value. Setting the value to zero instructs the RPC layer of the server to destroy the RPC context handle.

Error Codes: If the method succeeds, the return value is 0. If the method fails, the return value is an implementation-specific error code.

Exceptions Thrown: No exceptions are thrown beyond those thrown by the underlying RPC protocol [MS-RPCE].

3.1.4.3 Opnum2NotUsedOnWire

The **Opnum2NotUsedOnWire** method is reserved for local use. The client MUST NOT send this method.

3.1.4.4 Opnum3NotUsedOnWire

The **Opnum3NotUsedOnWire** method is reserved for local use. The client MUST NOT send this method.

3.1.4.5 EcRRegisterPushNotification (opnum 4)

The method **EcRRegisterPushNotification** MAY<5> register a callback address with the server for a Session Context. The callback address is used to notify the client of pending events on the server. This call requires that an active Session Context Handle (CXH) be returned from the method **EcDoConnectEx**.

The server MUST store the callback address and the opaque context data in the Session Context. Whenever the server wants to notify the client of pending events, it sends a packet containing just the opaque context data to the callback address. The callback address specifies which network transport is to be used to send the data packet.

For more information about notification handling, see [MS-OXCNOTIF].

```
long __stdcall EcRRegisterPushNotification(
    [in, out, ref] CXH * pcxh,
    [in] unsigned long iRpc,
    [in, size_is(cbContext)]unsigned char rgbContext[],
    [in] unsigned short cbContext,
    [in] unsigned long grbitAdviseBits,
    [in, size_is(cbCallbackAddress)] unsigned char rgbCallbackAddress[],
    [in] unsigned short cbCallbackAddress,
    [out] unsigned long *hNotification
);
```

pcxh: On input, the client MUST pass a valid CXH that was created by calling **EcDoConnectEx**. The server uses the CXH to identify the Session Context to use for this call. On output, the server MUST return the same CXH on success.

The server can destroy the CXH by returning a zero CXH. Reasons for destroying the CXH are implementation-dependent; following are examples of why the server might destroy the CXH:

- The CXH that was passed in is invalid.
- An attempt was made to access a mailbox that is in the process of being moved.

iRpc: The server MUST completely ignore this value. The client MUST pass a value of 0x00000000.

rgbContext: This parameter contains opaque client-generated context data that is sent back to the client at the callback address, passed in parameter *rgbCallbackAddress*, when the server wants to

34 / 91

notify the client of pending event information. The server MUST save this data within the Session Context and use it when sending a notification to the client.

cbContext: This parameter contains the size of the opaque client context data that is passed in parameter *rgbContext*. The server MUST fail this call with error code ecTooBig if this parameter is larger than 0x00000010.

grbitAdviseBits: This parameter MUST be 0xFFFFFFF.

rgbCallbackAddress: This parameter contains the callback address for the server to use to notify the client of a pending event. The size of this data is in the parameter *cbCallbackAddress*.

The data contained in this parameter follows the format of a **sockaddr** structure. For information about the **sockaddr** structure, see [MSDN-SOCKADDR].

The server supports the address families AF_INET and AF_INET6 for a callback address that corresponds to the protocol sequence types that are specified in section 2.1.

If an address family is requested that is not supported, the server MUST return error code ecInvalidParam. If the address family is supported, but the communications stack of the server does not support the address type, the server MUST return error code ecNotSupported.

cbCallbackAddress: This parameter contains the length of the callback address in parameter *rgbCallbackAddress*. The size of this parameter depends on the address family being used. If this size does not correspond to the **sockaddr** size based on address family, the server MUST return error code ecInvalidParam.

hNotification: If the call completes successfully, this output parameter will contain a handle to the notification callback on the server.

Error Codes: If the method succeeds, the return value is 0. If the method fails, the return value is an implementation-specific error code or one of the protocol-defined error codes listed in the following table.

Name	Value	Meaning
ecInvalidParam	0x80070057	A parameter passed was not valid for the call.
ecNotSupported	0x80040102	The callback address is not supported on the server.
ecTooBig	0x80040305	Opaque context data is too large.

Exceptions Thrown: No exceptions are thrown beyond those thrown by the underlying RPC protocol [MS-RPCE].

3.1.4.6 Opnum5NotUsedOnWire

The **Opnum5NotUsedOnWire** method is reserved for local use. The client MUST NOT send this method.

3.1.4.7 EcDummyRpc (opnum 6)

The method **EcDummyRpc** returns a SUCCESS. A client can use it to determine if it can communicate with the server.

long stdcall EcDummyRpc(

35 / 91

```
[in] handle_t hBinding
);
```

hBinding: A valid RPC binding handle.

Error Codes: The function MUST always succeed and return 0.

Exceptions Thrown: No exceptions are thrown beyond those thrown by the underlying RPC protocol [MS-RPCE].

3.1.4.8 Opnum7NotUsedOnWire

The **Opnum7NotUsedOnWire** method is reserved for local use. The client MUST NOT send this method.

3.1.4.9 Opnum8NotUsedOnWire

The **Opnum8NotUsedOnWire** method is reserved for local use. The client MUST NOT send this method

3.1.4.10 Opnum9NotUsedOnWire

The **Opnum9NotUsedOnWire** method is reserved for local use. The client MUST NOT send this method.

3.1.4.11 EcDoConnectEx (opnum 10)

The **EcDoConnectEx** method establishes a new Session Context with the server. The Session Context is persisted on the server until the client disconnects by using **EcDoDisconnect**. This method returns a Session Context Handle (CXH) to be used by a client in subsequent calls.

```
long __stdcall EcDoConnectEx(
    [in] handle t hBinding,
     [out, ref] CXH * pcxh,
     [in, string] unsigned char * szUserDN,
     [in] unsigned long ulFlags,
     [in] unsigned long ulConMod,
     [in] unsigned long cbLimit,
     [in] unsigned long ulCpid,
     [in] unsigned long ulLcidString,
     [in] unsigned long ulLcidSort,
     [in] unsigned long ullcxrLink,
     [in] unsigned short usFCanConvertCodePages,
     [out] unsigned long * pcmsPollsMax,
     [out] unsigned long * pcRetry,
     [out] unsigned long * pcmsRetryDelay,
     [out] unsigned short * picxr,
     [out, string] unsigned char **szDNPrefix,
     [out, string] unsigned char **szDisplayName,
     [in] unsigned short rgwClientVersion[3],
     [out] unsigned short rgwServerVersion[3],
     [out] unsigned short rgwBestVersion[3],
     [in, out] unsigned long * pulTimeStamp,
     [in, size is(cbAuxIn)] unsigned char rgbAuxIn[],
     [in] unsigned long cbAuxIn,
     [out, length is(*pcbAuxOut), size is(*pcbAuxOut)] unsigned char rgbAuxOut[],
```

36 / 91

[MS-OXCRPC] — v20100729 Wire Format Protocol Specification

Copyright © 2010 Microsoft Corporation.

Release: Thursday, July 29, 2010

```
[in, out] SMALL_RANGE_ULONG *pcbAuxOut
);
```

hBinding: A valid RPC binding handle.

pcxh: On success, the server MUST return a unique value to be used as a CXH. This unique value serves as the CXH for the client.

On failure, the server MUST return a zero value as the CXH.

szUserDN: User's distinguished name (DN). String containing the DN of the user who is making the **EcDoConnectEx** call in a directory service. Value: "/o=First Organization/ou=First Administrative Group/cn=recipients/cn=janedow".

ulFlags: For ordinary client calls this value MUST be 0x00000000. For Administrative privilege calls this value MUST be 0x00000001.

Value	Meaning
0x00000000	Ordinary client connection.
0x0000001	Administrator privilege requested for connection.

ulConMod: The connection modulus is a client-derived 32-bit hash value of the DN passed in field **szUserDN** and can be used by the server to decide which public folder **replica** to use when accessing public folder information when more than one replica of a folder exists. The hash can be used to distribute client access across replicas in a deterministic way for load balancing.

cbLimit: This field is reserved. A client MUST pass a value of 0x00000000.

ulCpid: The **code page** in which text data is sent if Unicode format is not requested by the client on subsequent calls using this Session Context.

ulLcidString: The local ID for everything other than sorting.

ulLcidSort: The local ID for sorting.

ulIcxrLink: This value is used to link the Session Context created by this call with an existing Session Context on the server. If the client wants Session Context linking, it MUST pass the value of 0xFFFFFFFF. To link to an existing Session Context, this value is the session index value returned in field **piCxr** from a previous **EcDoConnectEx** call. In addition to passing the session index in **ulIcxrLink**, the client sets **pulTimeStamp** to the value that was returned in the **pulTimeStamp** field from the previous **EcDoConnectEx** call. These two values MUST be used by the server to identify an active session with the same session index and session creation time stamp. If a session is found, the server MUST link the Session Context created by this call with the one found. <6>

A server allows Session Context linking for the following reasons:

- To consume a single Client Access License (CAL) for all the connections made from a single client computer. This gives a client the ability to open multiple independent connections using more than one Session Context on the server, but be seen to the server as only consuming a single CAL.
- 2. To get pending notification information for other sessions on the same client computer. For details, see [MS-OXCNOTIF] section 3.1.5.1.1.

Note that the *ulIcxrLink* parameter is defined as a 32-bit value. Other than passing 0xFFFFFFF for no Session Context linking, the server only uses the low-order 16 bits as the session index. This value is the value returned in **piCxr** from a previous **EcDoConnectEx** call, which is the session index and defined as a 16-bit value.

usFCanConvertCodePages: This field is reserved. The client MUST pass a value of 0x0001.

pcmsPollsMax: The server returns the number of milliseconds that a client waits between polling the server for event information. If the client or server does not support making asynchronous RPC calls for notifications (see **EcDoAsyncWaitEx**), or the client is unable to receive notifications via UDP datagrams (see **EcRRegisterPushNotifications**), the client can poll the server to determine whether any events are pending for the client. For details about notifications, see [MS-OXCNOTIF] section 3.2.5.1.3 and section 3.2.3.2.1.

pcRetry: The server returns the number of times a client retries future RPC calls using the CXH returned in this call. This is for client RPC calls that fail with RPC status code RPC_S_SERVER_TOO_BUSY. This is a suggested retry count for the client and is not to be enforced by the server.

pcmsRetryDelay: The server returns the number of milliseconds a client waits before retrying a failed RPC call. If any future RPC call to the server using the CXH returned in this call fails with RPC status code RPC_S_SERVER_TOO_BUSY, the client waits the number of milliseconds specified in this output parameter before retrying the call. The number of times a client retries is returned in parameter *pcRetry*. This is a suggested delay for the client and is not to be enforced by the server.

The server MUST also use the session index when returning a <u>RopPending</u> response command on calls to **EcDoRpcExt2** to tell the client which Session Context has pending notifications. If Session Contexts are linked, a <u>RopPending</u> can be returned for any linked Session Context. For details about <u>RopPending</u>, see [MS-OXCROPS] section 3.1.5.1.3 and [MS-OXCNOTIF] section 3.1.5.1.1.

szDNPrefix: The server returns a distinguished name (DN) prefix that is used to build message **recipients**. An empty value indicates that there is nothing to prepend to recipient entries on messages.

szDisplayName: The server returns the display name of the user associated with the *szUserDN* parameter.

rgwClientVersion: The client passes the client protocol version the server uses to determine what protocol functionality the client supports. For more information about how version numbers are interpreted from the wire data, see section 3.1.9.

rgwServerVersion: The server returns the server protocol version the client uses to determine what protocol functionality the server supports. For details about how version numbers are interpreted from the wire data, see section <u>3.1.9</u>.

rgwBestVersion: The server returns the minimum client protocol version the server supports. This information is useful if the **EcDoConnectEx** call fails with return code ecVersionMismatch. On success, the server returns the value passed in **rgwClientVersion** by the client. The server cannot perform any client protocol version negotiation. The server can either return the minimum client protocol version required to access the server and fail the call with **ecVersionMismatch**, or the server can allow the client and return the value passed by the client in **rgwClientVersion**. It is up

to the server implementation to set the minimum client protocol version that is supported by the server. For details about how version numbers are interpreted from the wire data, see section 3.1.9.

pulTimeStamp: On input, this parameter and parameter *ulIcxrLink* are used for linking the Session Context created by this call with an existing Session Context. If the *ulIcxrLink* parameter is not 0xFFFFFFFF, the client MUST pass in the **pulTimeStamp** value returned from the server on a previous call to **EcDoConnectEx** (see the *ulIcxrLink* and *piCxr* parameters for more details). If the server supports Session Context linking, the server verifies that there is a Session Context state with the unique **identifier ulIcxrLink** and it has a creation time stamp equal to the value passed in this parameter. If so, the server MUST link the Session Context created by this call with the one found. If no such Session Context state is found, the server does not fail the **EcDoConnectEx** call, but simply does not do linking.<9>

On output, the server has to return a time stamp in which the new Session Context was created. The server saves the Session Context creation time stamp within the Session Context state for later use if a client attempts to do Session Context linking.

rgbAuxIn: This parameter contains an auxiliary payload buffer. The auxiliary payload buffer is prefixed by an **RPC_HEADER_EXT** structure. Information stored in this header determines how to interpret the data following the header. The length of the auxiliary payload buffer that includes the **RPC_HEADER_EXT** header is contained in parameter cbAuxIn.

See section 3.1.7 for details about how to access the embedded auxiliary payload buffer. See section 3.1.8 for details about how to interpret the auxiliary payload data.

cbAuxIn: On input, this parameter contains the length of the auxiliary payload buffer passed in the rgbAuxIn parameter. The server MUST fail with the RPC status code RPC_X_BAD_STUB_DATA (0x000006F7), if this value on input is larger than 0x00001008 bytes in size. The server SHOULD<10> fail with ecRpcFailed (0x80040115) if this value is greater than 0x00000000 and less than 0x00000008. For more information on returning RPC Status Codes, see [C706].

rgbAuxOut: On output, the server can return auxiliary payload data to the client. The server MUST include an **RPC_HEADER_EXT** header before the auxiliary payload data.

See section 3.1.7 for details about how to access the embedded auxiliary payload buffer. See section 3.1.8 for details about how to interpret the auxiliary payload data.

pcbAuxOut: On input, this parameter contains the maximum length of the rgbAuxOut buffer. The server MUST fail with the RPC status code RPC_X_BAD_STUB_DATA (0x000006F7) if this value on input is larger than 0x00001008. For more information on returning RPC Status Codes, see [C706].

On output, this parameter contains the size of the data to be returned in the rgbAuxOut buffer.

Error Codes: If the method succeeds, the return value is 0. If the method fails, the return value is an implementation-specific error code or one of the protocol-defined error codes listed in the following table.

Name	Value	Meaning
ecAccessDenied <u><11></u>	0x80070005	The authentication context associated with the binding handle does not have enough privilege or the <i>szUserDN</i> parameter is empty.
ecNotEncrypted	0x00000970	The server is configured to require encryption and the binding handle, hBinding, authentication is not set with RPC_C_AUTHN_LEVEL_PKT_PRIVACY. For more information about setting the authentication and authorization, see [MSDN-

Name	Value	Meaning	
		RpcBindingSetAuthInfoEx]. The client attempts the call again with new binding handle that is encrypted.	
ecClientVerDisallowed	0x000004DF	The server requires encryption, but the client is not encrypted and the client does not support receiving error code ecNotEncrypted being returned by the server. See section 3.1.9 for details about which client versions do not support receiving error code ecNotEncrypted. The client version has been blocked by the administrator.	
ecLoginFailure	0x80040111	Server is unable to log in user to the mailbox or public folder database.	
ecUnknownUser	0x000003EB	The server does not recognize the <i>szUserDN</i> as a valid enabled mailbox. For more details, see [MS-OXCSTOR] section 3.1.4.1.	
ecLoginPerm	0x000003F2	The connection is requested for administrative access, but the authentication context associated with the binding handle does not have enough privilege.	
ecVersionMismatch	0x80040110	The client and server versions are not compatible. The client protocol version is older than that required by the server.	
ecCachedModeRequired	0x000004E1	The server requires the client to be running in cache mode. See section $\underline{3.1.9}$ for details about which client versions understand this error code.	
ecRpcHttpDisallowed	0x000004E0	The server requires the client to not be connected via RPC/HTTP. See section 3.1.9 for details about which client versions understand this error code.	
ecProtocolDisabled	0x000007D8	The server disallows the user to access the server via this protocol interface. This could be done if the user is only capable of accessing their mailbox information through a different means (for example, Webmail, POP, IMAP, and so on). See section 3.1.9 for details about which client versions understand this error code.	

Exceptions Thrown: No exceptions are thrown beyond those thrown by the underlying RPC protocol [MS-RPCE].

3.1.4.12 EcDoRpcExt2 (opnum 11)

The method **EcDoRpcExt2** passes generic remote operation (ROP) commands to the server for processing within a Session Context. Each call can contain multiple ROP commands. The server returns the results of each ROP command to the client. This call requires an active Session Context Handle (CXH) returned from method **EcDoConnectEx**.

```
long __stdcall EcDoRpcExt2(
    [in, out, ref] CXH * pcxh,
    [in, out] unsigned long *pulFlags,
    [in, size_is(cbIn)] unsigned char rgbIn[],
    [in] unsigned long cbIn,
    [out, length_is(*pcbOut), size_is(*pcbOut)] unsigned char rgbOut[],
    [in, out] BIG_RANGE_ULONG *pcbOut,
    [in, size_is(cbAuxIn)] unsigned char rgbAuxIn[],
```

40 / 91

[MS-OXCRPC] — v20100729 Wire Format Protocol Specification

Copyright © 2010 Microsoft Corporation.

Release: Thursday, July 29, 2010

```
[in] unsigned long cbAuxIn,
  [out, length_is(*pcbAuxOut), size_is(*pcbAuxOut)] unsigned char rgbAuxOut[],
  [in, out] SMALL_RANGE_ULONG *pcbAuxOut,
  [out] unsigned long *pulTransTime
);
```

pcxh: On input, the client MUST pass a valid Session Context Handle (CXH) that was created by calling **EcDoConnectEx**. The server uses the CXH to identify the Session Context to use for this call. On output, the server MUST return the same CXH on success.

The server can destroy the CXH by returning a zero CXH. Reasons for destroying the CXH are implementation-dependent; following are examples of why the server might destroy the Session CXH:

- The server determines that the ROP request payload in the rgbIn buffer is malformed or length parameters are invalid.
- The CXH that was passed in is invalid.
- An attempt was made to access a mailbox that is in the process of being moved.
- An administrator has blocked a client that has an active connection.

pulFlags: On input, this parameter contains flags that tell the server how to build the *rgbOut* parameter.

Name	Value	Meaning
NoCompression	0x00000001	The server MUST NOT compress ROP response payload ($rgbOut$) or auxiliary payload ($rgbAuxOut$). For details about server behavior when this flag is absent, see section $3.1.7.1.2$.
NoXorMagic	0x00000002	The server MUST NOT obfuscate the ROP response payload ($rgbOut$) or auxiliary payload ($rgbAuxOut$). For details about server behavior when this flag is absent, see section $3.1.7.1.2$.
Chain	0x00000004	The client allows chaining of ROP response payloads.

See section 3.1.7.1.2 for details about how to use these flags.

On output, the server MUST set this parameter to 0x00000000. The meaning of the output flags are reserved for future use.

rgbIn: This buffer contains the ROP request payload. The ROP request payload is prefixed with an **RPC_HEADER_EXT** header. Information stored in this header determines how to interpret the data following the header. See section 3.1.7 for details about how to access the embedded ROP request payload. The length of the ROP request payload including the **RPC_HEADER_EXT** header is contained in parameter cbIn.

For more information about ROP buffers, see [MS-OXCROPS].

cbIn: On input, this parameter contains the length of the ROP request payload passed in the *rgbIn* parameter. The ROP request payload includes the size of the ROPs plus the size of **RPC_HEADER_EXT**. For more details, see [MS-OXCROPS]. The server SHOULD<12> fail with the RPC status code of RPC_X_BAD_STUB_DATA (0x000006F7) if the request buffer is larger than 0x00008007 bytes in size. For more information on returning RPC status codes, see [C706]. The

server SHOULD $\leq 13 \geq$ fail with error code ecRpcFormat if the request buffer is smaller than the size of **RPC_HEADER_EXT** (0x00000008 bytes).

rgbOut: This buffer contains the ROP response payload. The size of the payload is specified in **pcbOut**. Like the ROP request payload, the ROP response payload is also prefixed by a **RPC_HEADER_EXT** header. For details about how to format the ROP response payload, see section 3.1.7. The size of the ROP response payload plus the **RPC_HEADER_EXT** header is returned in *pcbOut*.

For more information about ROP buffers, see [MS-OXCROPS].

pcbOut: On input, this parameter contains the maximum size of the rgbOut buffer. The server MUST fail with error code ecRpcFormat if the value in pcbOut on input is less than $0x00008007. \le 14>$ The server MUST fail with the RPC status code of RPC_X_BAD_STUB_DATA (0x000006F7) if the value in pcbOut on input is larger than 0x00040000. For more information on returning RPC Status Codes, see [C706].

On output, this parameter contains the size of the ROP response payload, including the size of the **RPC_HEADER_EXT** header in the *rgbOut* parameter. The server returns 0x00000000 on failure as there is no ROP response payload. The client ignores any data returned on failure.

rgbAuxIn: This parameter contains an auxiliary payload buffer. The auxiliary payload buffer is prefixed by an **RPC_HEADER_EXT** structure. Information stored in this header determines how to interpret the data following the header. The length of the auxiliary payload buffer including the **RPC_HEADER_EXT** header is contained in parameter *cbAuxIn*.

See section 3.1.7 for details about how to access the embedded auxiliary payload buffer. See section 3.1.8 for details about how to interpret the auxiliary payload data.

cbAuxIn: On input, this parameter contains the length of the auxiliary payload buffer passed in the *rgbAuxIn* parameter. The server MUST fail with the RPC status code RPC_X_BAD_STUB_DATA (0x000006F7) if the request buffer is larger than 0x00001008 bytes in size. For more information on returning RPC status codes, see <a href="[C706].<15">[C706].<15

rgbAuxOut: On output, the server MAY \leq 16 \geq return auxiliary payload data to the client. The server MUST include a **RPC_HEADER_EXT** header before the auxiliary payload data.

See section 3.1.7 for details about how to access the embedded auxiliary payload buffer. See section 3.1.8 for details about how to interpret the auxiliary payload data.

pcbAuxOut: On input, this parameter contains the maximum length of the rgbAuxOut buffer. The server MUST fail with the RPC status code RPC_X_BAD_STUB_DATA (0x000006F7) if this value on input is larger than 0x00001008. For more information on returning RPC status codes, see [C706].

On output, this parameter contains the size of the data to be returned in the rgbAuxOut buffer.

pulTransTime: On output, the server stores the number of milliseconds the call took to execute. This is the total elapsed time from when the call is dispatched on the server to the point in which the server returns the call. This is diagnostic information the client can use to determine the cause of a slow response time from the server. The client can monitor the total elapsed time across the RPC function call and, using this output parameter, can determine whether time was spent transmitting the request/response on the network on processing time on the server.

Error Codes: If the method succeeds, the return value is 0. If the method fails, the return value is an implementation-specific error code or the protocol-defined error code listed in the following table.

Name	Value	Meaning
ecRpcFormat	0x000004B6	The format of the request was found to be invalid. This is a generic error that means the length was found to be invalid or the content was found to be invalid.

Exceptions Thrown: No exceptions are thrown beyond those thrown by the underlying RPC protocol [MS-RPCE].

3.1.4.13 Opnum12NotUsedOnWire

The **Opnum12NotUsedOnWire** method is reserved for local use. The client MUST NOT send this method.

3.1.4.14 Opnum13NotUsedOnWire

The **Opnum13NotUsedOnWire** method is reserved for local use. The client MUST NOT send this method.

3.1.4.15 EcDoAsyncConnectEx (opnum 14)

The method **EcDoAsyncConnectEx** binds a Session Context Handle (CXH) returned from method **EcDoConnectEx** to a new Asynchronous Context Handle (ACXH) that can be used in calls to **EcDoAsyncWaitEx** in interface **AsyncEMSMDB**. This call requires that an active CXH be returned from the method **EcDoConnectEx**.

This method is part of Notification handling. For more information about notifications, see [MS-oxcnotif].

```
long __stdcall EcDoAsyncConnectEx(
     [in] CXH cxh,
     [out, ref] ACXH * pacxh
);
```

CXH: Client MUST pass a valid CXH that was created by calling **EcDoConnectEx**. The server uses the CXH to identify the Session Context to use for this call.

pacxh: On success, the server returns an ACXH that is associated with the Session Context passed in parameter CXH. On a failure the returned value is a Null. This ACXH can be used to make a call to **EcDoAsyncWaitEx** on interface **AsyncEMSMDB**.

Error Codes: If the method succeeds, the return value is 0. If the method fails, the return value is an implementation-specific error code or the protocol-defined error code listed in the following table.

Name	Value	Meaning
ecRejected	0x000007EE	Server has asynchronous RPC notifications disabled. Client either polls for notifications or calls EcRRegisterPushNotifications .

Exceptions Thrown: No exceptions are thrown beyond those thrown by the underlying RPC protocol [MS-RPCE].

3.1.5 Timer Events

None.

3.1.6 Other Local Events

None.

3.1.7 Extended Buffer Handling

Interface methods **EcDoConnectEx** and **EcDoRpcExt2** contain request and response buffers that use an extended buffer mechanism where the payload is preceded by a header. The header contains flags that determine whether or not the payload has been compressed, obfuscated, or another extended buffer and payload exists after the current payload. A single payload MUST NOT exceed 32 KB in size.

An extended buffer is used in fields rgbAuxIn and rgbAuxOut on the **EcDoConnectEx** method and in the fields rgbIn, rgbOut, rgbAuxIn, and rgbAuxOut on the **EcDoRpcExt2** method.

The following sections detail the extended buffer format, compression algorithm, obfuscation algorithm, and extended buffer packing.

3.1.7.1 Extended Buffer Format

See section 2.2.2.1 for details about the structure and individual fields.

The client or server can choose not to compress the payload if the payload is small enough that compression would not yield much benefit. The client or server can choose to not obfuscate the payload if the payload has already been compressed. The client or server can choose to not obfuscate the payload if the client is connected using RPC layer encryption.

The extended buffer is used in both the **EcDoConnectEx** and **EcDoRpcExt2** for a variety of different fields. The information in the following sections describes how the extended buffer is used for the different fields on each method.

3.1.7.1.1 EcDoConnectEx

3.1.7.1.1.1 rgbAuxIn

The input buffer *rgbAuxIn* has the following format:

RPC_HEADER_EXT	Payload
----------------	---------

The header MUST contain the Last flag in the flags field.

If the Compressed flag is present in the flags field, the content of the payload MUST be compressed by the client and MUST be uncompressed by the server before it can be interpreted. See section 3.1.7.2 for details about the compression algorithm.

If the XorMagic flag is present in the flags field, the content of the payload MUST be obfuscated by the client and MUST be reverted by the server before it can be interpreted. See section 3.1.7.3 for details about the obfuscation algorithm.

The payload is auxiliary information that can be passed from the client to the server. See section 3.1.8 for details about how to interpret this data.

44 / 91

[MS-OXCRPC] — v20100729 Wire Format Protocol Specification

Copyright © 2010 Microsoft Corporation.

Release: Thursday, July 29, 2010

3.1.7.1.1.2 rgbAuxOut

The output buffer *rgbAuxOut* has the following format:

RPC_HEADER_EXT	Payload
----------------	---------

The header MUST contain the Last flag in the flags field.

If the Compressed flag is present in the flags field, the content of the payload MUST be compressed by the server and MUST be uncompressed by the client before it can be interpreted. See section 3.1.7.2 details about the compression algorithm.

If the XorMagic flag is present in the flags field, the content of the payload MUST be obfuscated by the server and MUST be reverted by the client before it can be interpreted. See section 3.1.7.3 for details about the obfuscation algorithm.

The payload is auxiliary information that can be passed from the server to the client. See section 3.1.8 for details about how to interpret this data.

3.1.7.1.2 EcDoRpcExt2

The flags passed to the server in field **pulFlags** by the client request that the server compress or obfuscate the response data returned in field **rgbOut** and **rgbAuxOut**. If the client requests no compression or no obfuscation through the flags NoCompression or NoXorMagic, the server MUST honor the client request. If the client requests compression or obfuscation (through the absence of the flags NoCompression or NoXorMagic), the server can choose not to honor the client request. For example, the server might choose not to compress the payload if the payload is small enough that compression would not yield much benefit, or the server might choose not to obfuscate the payload if the payload has already been compressed, or the server might choose not to compress or obfuscate the payload if the server does not support that functionality. The client MUST NOT assume a response will be compressed or obfuscated if requested and MUST have the ability to handle data which is not compressed or not obfuscated.

3.1.7.1.2.1 rgbIn

The input buffer *rgbIn* has the following format:

RPC_HEADER_EXT	Payload
----------------	---------

The header MUST contain the Last flag in the flags field.

If the Compressed flag is present in the flags field, the content of the payload MUST be compressed by the client and MUST be uncompressed by the server before it can be interpreted. See section 3.1.7.2 for details about the compression algorithm.

If the XorMagic flag is present in the flags field, the content of the payload MUST be obfuscated by the client and MUST be reverted by the server before it can be interpreted. See section 3.1.7.3 for details about the obfuscation algorithm.

The payload is remote operation (ROP) request information that can be passed from the client to the server. See [MS-OXCROPS] for details about how to interpret this data.

3.1.7.1.2.2 rgbOut

The output buffer *rgbOut* has the following format:

45 / 91

[MS-OXCRPC] — v20100729 Wire Format Protocol Specification

Copyright © 2010 Microsoft Corporation.

Release: Thursday, July 29, 2010

RPC HEADER EXT	Payload	RPC HEADER EXT	Payload	 RPC HEADER EXT	Payload
1 0	,	1 0_1.2.12.2.1_2.1.		 1 02.1.2.12	,

There might be multiple extended buffers contained in the single output buffer. They will each have an RPC_HEADER_EXT header followed by a payload.

All headers except for the last MUST NOT contain the Last flag in the flags field. The last header MUST contain the Last flag in the flags field.

If the Compressed flag is present in the flags field, the content of the payload following the header MUST be compressed by the server and MUST be uncompressed by the client before it can be interpreted. See section 3.1.7.2 for details the compression algorithm.

If the XorMagic flag is present in the flags field, the content of the payload following the header MUST be obfuscated by the server and MUST be reverted by the client before it can be interpreted. See section 3.1.7.3 for details about the obfuscation algorithm.

Compression or obfuscation can be done differently for each header and payload section. The client MUST be able to treat each header and payload independently and interpret the contents solely on the flags specified in the header.

Each payload contains remote operation (ROP) response information that is returned from the server to the client. See [MS-OXCROPS] for details about how to interpret this data.

3.1.7.1.2.3 rgbAuxIn

The input buffer *rgbAuxIn* has the following format:

RPC_HEADER_EXT	Payload
----------------	---------

The header MUST contain the Last flag in the flags field.

If the Compressed flag is present in the flags field, the content of the payload MUST be compressed by the client and MUST be uncompressed by the server before it can be interpreted. See section 3.1.7.2 for details about the compression algorithm.

If the XorMagic flag is present in the flags field, the content of the payload MUST be obfuscated by the client and MUST be reverted by the server before it can be interpreted. See section 3.1.7.3 for details about the obfuscation algorithm.

The payload is auxiliary information that can be passed from the client to the server. See section 3.1.8 for details about how to interpret this data.

3.1.7.1.2.4 rgbAuxOut

The output buffer rgbAuxOut < 17 > has the following format:

RPC_HEADER_EXT	Payload
----------------	---------

The header MUST contain the Last flag in the flags field.

If the Compressed flag is present in the flags field, the content of the payload MUST be compressed by the server and MUST be uncompressed by the client before it can be interpreted. See section 3.1.7.2 for more details about the compression algorithm.

If the XorMagic flag is present in the flags field, the content of the payload MUST be obfuscated by the server and MUST be reverted by the client before it can be interpreted. See section 3.1.7.3 for more details about the obfuscation algorithm.

The payload is auxiliary information that can be passed from the server to the client. See section 3.1.8 for more details about how to interpret this data.

3.1.7.2 Compression Algorithm

Based on flags that are passed in **RPC_HEADER_EXT** header of the extended buffer, the payload is compressed or decompressed by the server and client by using the LZ77 compression algorithm and the DIRECT2 encoding algorithm.

This section describes the compression algorithm LZ77 and the basic encoding algorithm DIRECT2 that are used by the Wire Format protocol.

3.1.7.2.1 LZ77 Compression Algorithm

The compression algorithm is used to analyze input data and determine how to reduce the size of that input data by replacing redundant information with metadata. Sections of the data that are identical to sections of the data that have been encoded are replaced by small metadata that indicates how to expand those sections again. The encoding algorithm is used to take that combination of data and metadata and serialize it into a stream of bytes that can later be decoded and decompressed.

3.1.7.2.1.1 Compression Algorithm Terminology

The following terms are associated with the compression algorithm.

input stream: The sequence of bytes to be compressed.

byte: The basic data element in the input stream.

coding position: The position of the byte in the input stream that is currently being coded (the beginning of the **lookahead buffer**).

lookahead buffer: The byte sequence from the coding position to the end of the **input stream**.

window: A buffer that indicates the number of bytes from the **coding position** backward. A **window** of size W contains the last W processed bytes.

pointer: Information about the beginning of the **match** in the window (referred to as "B" in the example later in this section) and also specifies its length (referred to as "L" in the example later in this section).

match: The string that is used to find a match of the byte sequence between the lookahead buffer and the window.

3.1.7.2.1.2 Using the Compression Algorithm

To use the LZ77 compression algorithm:

- 1. Set the **coding position** to the beginning of the **input stream**.
- 2. Find the longest **match** in the **window** for the **lookahead buffer**.

- 3. Output the P,C pair, where P is the **pointer** to the **match** in the **window**, and C is the first byte in the **lookahead buffer** that does not match.
- 4. If the **lookahead buffer** is not empty, move the **coding position** (and the **window**) L+1 bytes forward.
- 5. Return to step 2.

3.1.7.2.1.3 Compression Process

The compression algorithm searches the window for the longest **match** with the beginning of the **lookahead buffer** and then outputs a **pointer** to that match. Because even a 1-**byte** match might not be found, the output cannot contain only pointers. The compression algorithm solves this problem by outputting after the pointer the first byte in the lookahead buffer after the match. If no match is found, the algorithm outputs a null-pointer and the byte at the **coding position**.

3.1.7.2.1.4 Compression Process Example

The following table shows the **input stream** that is used for this compression example. The bytes in the input, "AABCBBABC," occupy the first nine positions of the stream.

Input stream

Pos	1	2	3	4	5	6	7	8	9
Byte	А	Α	В	С	В	В	Α	В	С

The following table shows the output from the compression process. The table includes the following columns:

Step: Indicates the number of the encoding step. A step in the table finishes every time that the encoding algorithm makes an output. With the compression algorithm, this process happens in each pass through step 3.

Pos: Indicates the **coding position**. The first byte in the **input stream** has the coding position 1.

Match: Shows the longest **match** found in the **window**.

Byte: Shows the first byte in the lookahead buffer after the match.

Output: Presents the output in the format (B,L)C, where (B,L) is the pointer (P) to the match. This gives the following instructions to the decoder: Go back B bytes in the window and copy L bytes to the output. C is the explicit byte.

Note One or more pointers might be included before the explicit byte that is shown in the Byte column.

Compression process output

Step	Pos	Match	Byte	Output
1.	1		Α	(0,0)A
2.	2	Α	В	(1,1)B
3.	4		С	(0,0)C

Step	Pos	Match	Byte	Output
4.	5	В	В	(2,1)B
5.	7	АВ	С	(5,2)C

The result of compression, conceptually, is the output column – that is, a series of bytes and optional metadata that indicates whether that byte is preceded by some sequence of bytes that is already in the output.

Because representing the metadata itself requires bytes in the output stream, it is inefficient to represent a single byte that has previously been encoded by two bytes of metadata (offset and length). The overhead of the metadata bytes equals or exceeds the cost of outputting the bytes directly. Therefore, the server protocol only considers sequences of bytes to be a match if the sequences have three or more bytes in common.

3.1.7.2.2 DIRECT2 Encoding Algorithm

The basic notion of the DIRECT2 encoding algorithm is that data appears unchanged in the compressed representation (it is not recommended to try to further compress the data by, for example, applying Huffman compression to that payload), and metadata is encoded in the same output stream, and in line with, the data.

The key to decoding the compressed data is recognizing what **bytes** are metadata and what bytes are data. The decoder MUST be able to identify the presence of metadata in the compressed and encoded data stream. Bitmasks are inserted periodically in the byte stream to provide this information to the decoder.

This section describes the bitmasks that enable the decoder to distinguish data from metadata. It also describes the process of encoding the metadata.

3.1.7.2.2.1 Bitmask

To distinguish data from metadata in the compressed byte stream, the data stream begins with a 4-byte bitmask that indicates to the decoder whether the next byte to be processed is data ("0" value in the bit), or if the next byte (or series of bytes) is metadata ("1" value in the bit). If a "0" bit is encountered, the next byte in the input stream is the next byte in the output stream. If a "1" bit is encountered, the next byte or series of bytes is metadata that MUST be interpreted further.

For example, a bitmask of 0x01000000 indicates that the first seven bytes are actual data, followed by encoded metadata that starts at the eighth byte. The metadata is followed by 24 additional bytes of data.

When the bitmask has been consumed, the next four bytes in the input stream are another bitmask.

3.1.7.2.2.2 Encoding Metadata

In the output stream, actual data **bytes** are stored unchanged. Bitmasks are stored periodically to indicate whether the next byte or bytes are data or metadata. If the next bit in the bitmask is "1", the next set of bytes in the input data stream is metadata. This metadata contains an offset back to the start of the data to be copied to the output stream, and the length of the data to be copied.

To represent the metadata as efficiently as possible, the encoding of that metadata is not fixed in length. The encoding algorithm supports the largest possible floating compression window to increase the probability of finding a large match; the larger the window, the greater the number of

49 / 91

bytes that are needed for the offset. The encoding algorithm also supports the longest possible **match**; the longer the match length, the greater the number of bytes that are needed to encode the length.

3.1.7.2.2.3 Metadata Offset

This protocol assumes the metadata is two **bytes** in length, where the high-order 13 bits are a first complement of the offset, and the low-order three bits are the length. The offset is only encoded with those 13 bits; this value cannot be extended and defines the maximum size of the compression floating window. For example, the metadata 0x0018 is converted into the offset b'00000000011', and the length b'000'. In integers, the offset is '-4', computed by inverting the offset bits, treating the result as a 2s complement, and converting to integer.

3.1.7.2.2.4 Match Length

Unlike the metadata offset, the **match** length is extensible. If the length is less than 10 **bytes**, it is encoded in the three low-order bits of the 2-byte metadata. Although three bits seems to allow for a maximum length of six (the value b'111' is reserved), because the minimum match is three bytes, these three bits actually allow for the expression of lengths from three to nine. The match length goes from L = b'000' + 3 bytes, to L = b'110' + 3 bytes. Because smaller lengths are much more common than the larger lengths, the algorithm tries to optimize for smaller lengths. To encode a length between three and nine, we use the three bits that are "in-line" in the 2-byte metadata.

If the length of the match is greater than nine bytes, an initial bit pattern of b'111' is put in the three bits. This does not signify a length of 10 bytes, but instead a length that is greater than or equal to 10, which is included in the low-order nibble of the following byte.

Every other time that the length is greater than nine, an additional byte follows the initial 2-byte metadata. The first time that the additional byte is included, the low-order nibble is used as the additive length. The next nibble is "reserved" for the next metadata instance when the length is greater than nine. Therefore, the first time that the decoder encounters a length that is greater than nine, it reads the next byte from the data stream and the low-order nibble is extracted and used to compute length for this metadata instance. The high-order nibble is remembered and used the next time that the decoder encounters a metadata length that is greater than nine. The third time that a length that is greater than nine is encountered, another extra byte is added after the 2-byte metadata, with the low-order nibble used for this length and the high-order nibble reserved for the fourth length that is greater than nine, and so on.

If the nibble from this "shared" byte is all 1s (for example, b'1111'), another byte is added after the shared byte to hold more length. In this manner, a length of 24 is encoded as follows:

b'111' (in the three bits in the original two bytes of metadata), plus

b'1110' (in the nibble of the 'shared' byte of extended length)

b'111' means 10 bytes plus b'1110', which is 14, which results in a total of 24.

If the length is more than 24, the next byte is also used in the length calculation. In this manner, a length of 25 is encoded as follows:

b'111' (in the three bits in the original two bytes of metadata), plus

b'1111' (in the nibble of the 'shared' byte of extended length), plus

b'00000000' (in the next byte)

This scheme is good for lengths of up to 278 (a length of 10 in the three bits in the original two bytes of metadata, plus a length of 15 in the nibble of the 'shared' byte of extended length, plus a length of up to 254 in the extra byte).

A "full" (all b'1') bit pattern (b'111', b'1111', and b'11111111') means that there is more length in the following two bytes.

The final two bytes of length differ from the length information that comes earlier in the metadata. For lengths that are equal to 280 or greater, the length is calculated only from these last two bytes, and is not added to the previous length bits. The value in the last two bytes, a 16-bit integer, is three less than the metadata length. These last two bytes allow for a match length of up to 32,768 bytes + 3 bytes (the minimum match length).

The following table summarizes the length representation in metadata.

Note Length is computed from the bits that are included in the metadata plus the minimum match length of three.

Length representation in metadata

Match Length	Length Bits in the Metadata
24	b'111' (three bits in the original two bytes of metadata) + b'1110' (in the high or lower-order nibble, as appropriate, of the shared byte)
25	b'111' (three bits in the original two bytes of metadata) + b'1111' (in the high or lower-order nibble, as appropriate, of the shared byte) + b'00000000' (in the next byte)
26	b'111' (three bits in the original two bytes of metadata) + b'1111' (in the high or lower-order nibble, as appropriate, of the shared byte) + b'00000001' (in the next byte)
279	b'111' (three bits in the original two bytes of metadata) + b'1111' (in the high or lower-order nibble, as appropriate, of the shared byte) + b'11111110' (in the next byte)
280	b'111' (three bits in the original two bytes of metadata) b'1111' (in the high or lower-order nibble, as appropriate, of the shared byte) b'11111111' (in the next byte) 0x0115 (in the next two bytes). These two bytes represent a length of 277 + 3 (minimum match length). Note All the length is included in the final two bytes and is not additive, as were the previous length calculations for lengths that are smaller than 280 bytes.

Match Length	Length Bits in the Metadata
281	b'111' (three bits in the original two bytes of metadata) b'1111' (in the high or lower-order nibble, as appropriate, of the shared byte)
	b'11111111' (in the next byte) 0x0116 (in the next two bytes). This is 278 + 3 (minimum match length).
	Note All the length is included in the final two bytes and is not additive, as were the previous length calculations for lengths that are smaller than 280 bytes.

A "full" bit pattern in that last half word does not mean that more metadata is coming after the last bytes.

The LZ77 compression algorithm produces a well-compressed encoding for small valued lengths, but as the length increases, the encoding becomes less well compressed. A match length of greater than 278 bytes requires a relatively large number of bits: 3+4+8+16. This includes three bits in the original two bytes of metadata, four bits in the nibble in the 'shared' byte, eight bits in the next byte, and 16 bits in the final two bytes of metadata.

3.1.7.3 Obfuscation Algorithm

Obfuscation is used to obscure any easily readable messaging data being transmitted between the client and server across the network. This is not intended as a security feature. If a client requests to have secure communications with the server, it MUST use RPC-level packet encryption.

The algorithm used to obscure data is straightforward and simple. Every **byte** of the data to be obfuscated has XOR applied with the value 0xA5.

3.1.7.4 Extended Buffer Packing

As mentioned in section 3.1.7.1.2.2, the *rgbOut* field of method **EcDoRpcExt2** can contain more than one extended buffer, each with an **RPC_HEADER_EXT** header. This concept is called "packing". The server has the ability to "pack" additional response data into the *rgbOut* field based on whether the client has requested this functionality through passing flag Chain in the *pulFlags* field and whether the remote operation (ROP) in the *rgbIn* request buffer on the **EcDoRpcExt2** method support "packing". The ROP commands that support "packing" are <u>RopQueryRows</u> ([MS-OXCTABL] section 2.2.2.5), <u>RopReadStream</u> ([MS-OXCPRPT] section 2.2.15), and <u>RopFastTransferSourceGetBuffer</u> ([MS-OXCFXICS] section 2.2.3.1.1.5).

When processing ROP requests, the server MUST NOT produce more than 32 KB worth of response data for all ROP requests. However, when the server finishes processing a RopQueryRows, RopReadStream, and RopFastTransferSourceGetBuffer from the rgbIn request buffer and it was the last ROP command in the request buffer and the client has requested "packing" through the Chain flag and there is residual room in the rgbOut response buffer, the server can add additional data to the rgbOut response buffer with its own RPC_HEADER_EXT header.

For the server to produce additional response data, it MUST build a response "as if" the client sent another request with only a RopQueryRows, RopReadStream, or RopFastTransferSourceGetBuffer. The additional response data is also limited to 32 KB in size. The additional ROP response is placed into the rgbOut buffer following the previous header and payload with its own RPC_HEADER_EXT header. The server can then compress and/or obfuscate this payload if the client requests and set the appropriate flags in the header indicating how the payload has been altered. If there is still more residual room in the rgbOut buffer, the server can continue to produce more response data until there is not enough room in the rgbOut buffer to hold another response.

The server MUST stop adding additional "packed" buffers to the *rgbOut* response buffer if the residual size of the *rgbOut* response buffer is less than 8 KB for <u>RopReadStream</u> and <u>RopFastTransferSourceGetBuffer</u> and 32 KB for <u>RopQueryRows</u>. The server MUST NOT place more than 96 individual payloads into a single *rgbOut* response buffer.

When it adds additional response data, the server MUST alter the request to reflect what has already been done. For example, if the client requests to read 1,000 rows in RopQueryRows and the first payload contains 100 rows, the additional response data MUST be processed "as if" the client only request 900 rows. The server MUST NOT return more data to the client than the client originally requested.

For <u>RopQueryRows</u>, the server MUST adjust the row count when adding additional response data. For <u>RopReadStream</u>, the server MUST adjust the number of bytes to read when adding additional response data. There is no specific limit for <u>RopFastTransferSourceGetBuffer</u>, but the server MUST stop packing additional extended buffers that contain <u>RopFastTransferSourceGetBuffer</u> when there is no more data for the fast transfer stream. For <u>RopFastTransferSourceGetBuffer</u>, the client requests that the server return all the server data. See <u>[MS-OXCROPS]</u> section 2.2.12.3 for details about how to properly format <u>RopFastTransferSourceGetBuffer</u> in this way.

3.1.8 Auxiliary Buffer

Methods **EcDoConnectEx** and **EcDoRpcExt2** allow for additional data to travel between the client and server. This additional data is transferred in the auxiliary buffers of both methods. The *rgbAuxIn* is for auxiliary data being sent from the client to the server and *rgbAuxOut* is for auxiliary data being sent from the server to the client.

Unlike the ROP request and response payloads *rgbIn* and *rgbOut*, there is no request and response nature to the auxiliary buffers. The data sent to the server from the client in the auxiliary input buffer is purely informational and the server is not required to respond in the auxiliary output buffer. The data sent from the server to the client is also informational data that the client might use to alter its behavior against the server.

The data being transferred in the auxiliary buffers is divided into two different categories. The first is client-side performance information, which is statistical information the client can keep regarding its communication with the messaging server or the directory service. Part of this information is for when the client fails to communicate with the messaging server or the directory service. The client can then report this information to the server the next time it communicates. The server is free to analyze this information and provide feedback to help diagnose any potential networking or communications issues with the client/server messaging network infrastructure.

The second category of auxiliary information is server-to-client oriented and enables the server to tell the client about topology characteristics of the messaging system. The client can use this information to change how it interacts with the server.

All information in the auxiliary buffer MUST be added with an **AUX_HEADER** preceding the actual auxiliary information. See section <u>2.2.2.2</u> for details about the **AUX_HEADER** and how it is formatted. Within the **AUX_HEADER** header the fields **Version** and **Type** combined determine which auxiliary block follows the header. Section <u>2.2.2.2</u> provides details about how to format the **AUX_HEADER** header to indicate which auxiliary block follows.

If the client or server receives an auxiliary **AUX_HEADER** block with a version and type it does not recognize (that is, does not support), it MUST skip over the entire block without throwing an error. The **AUX_HEADER** contains the length of the **AUX_HEADER** plus the following auxiliary block in the field **Size**, and so skipping the information can be done. This will allow for future expansion to the auxiliary blocks without affecting legacy clients or servers.

3.1.8.1 Client Performance Monitoring

The following are sent from the client to the server in the *rgbAuxIn* auxiliary buffer on method **EcDoConnectEx**. Each of these auxiliary blocks MUST be preceded by a properly formatted **AUX_HEADER** header.

Sent by client to server in EcDoConnectEx

Block	Description
AUX_PERF_CLIENTINFO (see section 2.2.2.6)	Sent to the server as diagnostic information about the client for more robust reporting of networking issues. <18> The client MUST assign a unique ClientID parameter for each AUX_PERF_CLIENTINFO block sent to the server. The ClientID is also used in other performance blocks to identify which client to associate the performance data with.
AUX_PERF_PROCESSINFO (see section 2.2.2.8)	Sent to the server as diagnostic information about the client process for more robust reporting of networking issues. The client MUST assign a unique ProcessID for each AUX_PERF_PROCESSINFO block sent to the server. The ProcessID is also used in other performance blocks to identify which client process to associate the performance data with.
AUX_PERF_SESSIONINFO (see section 2.2.2.4)	Sent to the server as diagnostic information about the client session for more robust reporting of networking issues. The client MUST assign a unique SessionID for each AUX_PERF_SESSIONINFO/AUX_PERF_SESSIONINFO_V2 block sent to the server. The SessionID is also used in other performance blocks to identify which client session to associate the performance data with. If writing a client, it is recommended that AUX_PERF_SESSIONINFO_V2 be used instead. A server still supports this older session information auxiliary block. This block can also be passed in the EcDoRpcExt2 auxiliary input buffer.
AUX_PERF_SESSIONINFO_V2 (see section 2.2.2.5)	Sent to the server as diagnostic information about the client session for more robust reporting of networking issues. The client MUST assign a unique SessionID for each AUX_PERF_SESSIONINFO_V2/AUX_PERF_SESSIONINFO block sent to the server. The SessionID is also used in other performance blocks to identify which client session to associate the performance data with. This block can also be passed in the EcDoRpcExt2 auxiliary input buffer.

The following are sent from the client to the server in the *rgbAuxIn* auxiliary buffer on method **EcDoRpcExt2**. Each of these auxiliary blocks MUST be preceded by a properly formatted **AUX_HEADER** header (see section 2.2.2.2).

Sent by client to server in EcDoRpcExt2

Block	Description
AUX_PERF_SESSIONINFO (see section 2.2.2.4)	Sent to the server as diagnostic information about the client session for more robust reporting of networking issues. The client MUST assign a unique SessionID for each

Block	Description
	AUX_PERF_SESSIONINFO/AUX_PERF_SESSIONINFO_V2 block sent to the server. The SessionID is also used in other performance blocks to identify which client session to associate the performance data with. If writing a client, it is recommended that AUX_PERF_SESSIONINFO_V2 be used instead. A server still supports this older session information auxiliary block. This block can also be passed in the EcDoConnectEx auxiliary input buffer.
AUX_PERF_SESSIONINFO_V2 (see section 2.2.2.5)	Sent to the server as diagnostic information about the client session for more robust reporting of networking issues. The client MUST assign a unique SessionID for each AUX_PERF_SESSIONINFO_V2/AUX_PERF_SESSIONINFO block sent to the server. The SessionID is also used in other performance blocks to identify which client session to associate the performance data with. This block can also be passed in the EcDoConnectEx auxiliary input buffer.
AUX_PERF_SERVERINFO (see section 2.2.2.7)	Sent to the server as diagnostic information about the server that the client is communicating with for more robust reporting of networking issues. The client MUST assign a unique ServerID for each AUX_PERF_SERVERINFO block sent to the server. The ServerID is also used in other performance blocks to identify which server a client is communicating with to associate the performance data.
AUX_PERF_REQUESTID (see section 2.2.2.3)	Sent to the server as diagnostic information about a particular request for more robust reporting of networking issues. The client MUST assign a unique RequestID for each AUX_PERF_REQUESTID block sent to the server. The RequestID is also used in other performance blocks to identify which request to associate the performance data with. The client SHOULD have previously sent AUX_PERF_SESSIONINFO or AUX_PERF_SESSIONINFO_V2 to the server for the SessionID field within this block.
AUX_PERF_DEFMDB_SUCCESS (see section 2.2.2.9)	Sent to the server as diagnostic information to report a previously successful RPC call to the messaging server. The client SHOULD have previously sent AUX_PERF_REQUESTID to the server for the RequestID field within this block.
AUX_PERF_DEFGC_SUCCESS (see section 2.2.2.10)	Sent to the server as diagnostic information to report a previously successful call to the Active Directory directory service. The client SHOULD have previously sent AUX_PERF_SERVERINFO and AUX_PERF_SESSIONINFO/AUX_PERF_SESSIONINFO_V2 to the server for the ServerID and SessionID fields within this block.
AUX_PERF_MDB_SUCCESS (see section 2.2.2.11)	Sent to the server as diagnostic information to report a previously successful RPC call to the messaging server. The client SHOULD have previously sent AUX_PERF_REQUESTID, AUX_PERF_CLIENTINFO, AUX_PERF_SERVERINFO, and AUX_PERF_SESSIONINFO_V2 to the server for the RequestID, ClientID, ServerID, and SessionID fields within this block.

Block	Description
	If writing a client, it is recommended that AUX_PERF_MDB_SUCCESS_V2 be used instead. A server still supports this older session information auxiliary block.
AUX_PERF_MDB_SUCCESS_V2	Sent to the server as diagnostic information to report a previously successful RPC call to the messaging server.
(see section <u>2.2.2.12</u>)	The client SHOULD have previously sent AUX_PERF_REQUESTID, AUX_PERF_PROCESSINFO, AUX_PERF_CLIENTINFO, AUX_PERF_SERVERINFO, and AUX_PERF_SESSIONINFO/AUX_PERF_SESSIONINFO_V2 to the server for the RequestID, ProcessID, ClientID, ServerID, and SessionID fields within this block.
AUX_PERF_GC_SUCCESS	Sent to the server as diagnostic information to report a previously successful call to the directory service.
(see section <u>2.2.2.13</u>)	The client SHOULD have previously sent AUX_PERF_CLIENTINFO, AUX_PERF_SERVERINFO, and AUX_PERF_SESSIONINFO/AUX_PERF_SESSIONINFO_V2 to the server for the ClientID, ServerID, and SessionID fields within this block.
	If writing a client, it is recommended that AUX_PERF_GC_SUCCESS_V2 be used instead. A server still supports this older session information auxiliary block.
AUX_PERF_GC_SUCCESS_V2 (see section 2.2.2.14)	Sent to the server as diagnostic information to report a previously successful call to the directory service. The client SHOULD have previously sent AUX_PERF_PROCESSINFO, AUX_PERF_CLIENTINFO, AUX_PERF_SERVERINFO, and AUX_PERF_SESSIONINFO/AUX_PERF_SESSIONINFO_V2 to the server for the ProcessID, ClientID, ServerID, and SessionID fields within this block.
AUX_PERF_FAILURE	Sent to the server as diagnostic information to report a previously FAILED call to the messaging server or the directory service.
(see section <u>2.2.2.15</u>)	The client SHOULD have previously sent AUX_PERF_REQUESTID, AUX_PERF_CLIENTINFO, AUX_PERF_SERVERINFO, and AUX_PERF_SESSIONINFO/AUX_PERF_SESSIONINFO_V2 to the server for the RequestID, ClientID, ServerID, and SessionID fields within this block.
	If writing a client, it is recommended that AUX_PERF_FAILURE_V2 be used instead. A server still supports this older session information auxiliary block.
AUX_PERF_FAILURE_V2	Sent to the server as diagnostic information to report a previously FAILED call to the messaging server or the directory service.
(see section <u>2.2.2.16</u>)	The client SHOULD have previously sent AUX_PERF_REQUESTID, AUX_PERF_PROCESSINFO, AUX_PERF_CLIENTINFO, AUX_PERF_SERVERINFO, and AUX_PERF_SESSIONINFO/AUX_PERF_SESSIONINFO_V2 to the server for the RequestID, ProcessID, ClientID, ServerID, and SessionID fields within this block.

3.1.8.2 Server Topology Information

The following are sent from the server to the client in the *rgbAuxOut* auxiliary buffer on method **EcDoConnectEx**. Each of these auxiliary blocks MUST be preceded by a properly formatted **AUX_HEADER** header (see section 2.2.2.2).

Sent by server to client in EcDoConnectEx

Block	Description
AUX_CLIENT_CONTROL (see section 2.2.2.17)	Sent to the client to request a change in client behavior. This is a means for the server to dynamically change client behavior. See section 2.2.2.17 for details about what client behavior the server can adjust. The client alters its behavior based on this request.
AUX_OSVERSIONINFO (see section 2.2.2.18)	Sent to the client as informational data to help the client decide whether it needs to alter its behavior against the server. The data provided to the client is the server's operating system version and operating system service pack information. <19>
AUX_EXORGINFO (see section 2.2.2.19)	Sent to the client as informational data to help the client decide whether it needs to alter its behavior against the server. The data provided informs the client of the presence of public folders within the organization. A client MUST NOT try to open a public store if the server informs the client that it is not present or disabled. If this block is not returned to the client, the client assumes that public folders are available within the organization.

The following MAY<20> be sent from the server to the client in the rgbAuxOut auxiliary buffer on method **EcDoRpcExt2**. Each of these auxiliary blocks MUST be preceded by a properly formatted **AUX_HEADER** header (see section 2.2.2.2).

Sent by server to client in EcDoRpcExt2

Block	Description
AUX_CLIENT_CONTROL (see section 2.2.2.17)	Sent to the client to request a change in client behavior. This is a means for the server to dynamically change client behavior. See section 2.2.2.17 for details about what client behavior the server can adjust. The client alters its behavior based on this request.

3.1.9 Version Checking

In the method **EcDoConnectEx**, the client passes the client version to the server. In response, the server returns its version to the client. The server version information indicates to the client what functionality is supported on the server. The client version information indicates to the server what functionality the client supports.

Sometimes the functionality represents a change in the protocol wire format. This section describes the following:

- How version numbers are compared.
- Specific server versions and their associated functionality.
- Specific client versions and their associated functionality.

3.1.9.1 Version Number Comparison

On the wire, client and server versions numbers are passed as three WORD values. See section 3.1.4.11 for details about the **EcDoConnectEx** method. In this method, the fields **rgwClientVersion**, **rgwServerVersion**, and **rgwBestVersion** are all passed as three WORD values. However, manipulation MUST be performed before the numbers can be compared.

Because versions that are passed on the wire were historically represented as only three numbers, the version number was expressed as "XX.XXXX.XXX." The first number represented the product major version. The second number was the build major number. The third number was the build minor number. However, this representation prevented the inclusion of a required fourth number, the product minor number, which is used when shipping service packs.

Version numbers are now expressed in the format "XX.XX.XXXXXXX". For example, "08.01.0215.000" represents a specific server build. The first number is the product major version. The second number is the product minor version. The third number is the build major number. The fourth number is the build minor number.

However, the version size on the wire did not change: it is still represented as three WORD values. A scheme was devised that converts from the three WORD on-the-wire-format of the version into a four-number version. This is referred to as version number normalization.

All versions are converted into four-number versions before any version checks are performed. The following pseudo-code example describes a function that converts the three WORD value wire version format into a four-number format that can then be used for version comparisons.

```
// This routine converts a three WORD version value into a normalized
// four WORD version value.
//
// Version[] is an array of 3 WORD values on the wire.
// NormalizedVersion[] is an array of 4 WORD values for comparison.
//

IF high-bit of Version[1] is set THEN
        SET NormalizedVersion[0] to high-byte of Version[0]
        SET NormalizedVersion[1] to low-byte of Version[0]
        SET NormalizedVersion[2] to Version[1] with high-bit cleared
        SET NormalizedVersion[3] to Version[2]

ELSE
        SET NormalizedVersion[0] to Version[0]
        SET NormalizedVersion[1] to 0
        SET NormalizedVersion[2] to Version[1]
        SET NormalizedVersion[3] to Version[2]
ENDIF
```

The first WORD is divided into two BYTE values, one being the product major version and the other being the product minor version. On the wire, the client and server need to know whether the version that is being passed is in the old scheme or the new scheme. If the highest bit of the second WORD value on the wire is set, the version on the wire is in the new scheme. Otherwise, it is interpreted as the old scheme where the product minor version is not sent.

3.1.9.2 Server Versions

The following table shows server version values that are returned to the client on the **EcDoConnectEx** method call. The client can assume that the described functionality exists if the

58 / 91

[MS-OXCRPC] — v20100729 Wire Format Protocol Specification

Copyright © 2010 Microsoft Corporation.

Release: Thursday, July 29, 2010

version number that is passed in the RPC buffer is equal to or greater than the server version number in which the functionality was added, as shown in the table.

Server version	Description
6.0.6755.0	The server supports passing the sentinel value 0xBABE in the BufferSize field of a RopFastTransferSourceGetBuffer request ([MS-OXCFXICS] section 2.2.12.3).
8.0.295.0	The server supports passing the sentinel value 0xBABE in the ByteCount field of a RopReadStream request ([MS-OXCPRPT] section 2.2.15).
8.0.324.0	The server supports the flag CLI_WITH_PER_MDB_FIX in the OpenFlags field of a RopLogon request ([MS-OXCSTOR] sections 2.2.1.1 and 3.2.5.1).
8.0.358.0	The server supports the EcDoAsyncConnectEx and EcDoAsyncWaitEx RPC function calls.
14.0.324.0	The server supports passing the flag ConversationMembers (0x80) in the TableFlags field of a RopGetContentsTable request ([MS-OXCFOLD] section 2.2.14).
14.0.616.0	The server supports passing the flag HardDelete (0x02) in the Flags field of a RopSynchronizationImportDeletes request ([MS-OXCFXICS] section 2.2.3.2.4.5).
14.1.67.0	The server supports passing the flag FailOnConflict (0x40) in the ImportFlag field of a RopSynchronizationImportMessageChange request ([MS-OXCFXICS] section 2.2.3.2.4.2).<21>

A server implementation needs to determine which level of support it will offer clients. Based on this level of support, it MUST return a server version that corresponds to that support. A server cannot mix and match functionality. To support functionality at one server version level, the server MUST support all functionality from previous server version levels.

3.1.9.3 Client Versions

The following table shows client versions that are passed to the server on the **EcDoConnectEx** method call, where the client can expect the server behavior to change if the version that is transferred on the wire is equal to or greater than client version numbers as listed in the table.

Client version	Description
11.0.0.0	The client supports receiving Unicode strings for all string properties on Recipient row data that is returned from the server on RopOpenEmbeddedMessage . For details, see [MS-OXCROPS] section 2.2.6.6, section 2.2.6.1, and section 2.2.6.16.
11.00.0000.4920	The client supports receiving ecServerBusy in the ReturnValue field of the RopFastTransferSourceGetBuffer response. The BackoffTime field will be present when the ReturnValue is ecServerBusy. If ReturnValue is not ecServerBusy, the BackoffTime field is not present. For details, see [MS-OXCROPS] section 2.2.12.3 and [MS-OXCFXICS] section 2.2.3.1.1.5.
12.00.0000.000	The client supports receiving the errors ecCachedModeRequired, ecRpcHttpDisallowed, and ecProtocolDisabled on the EcDoConnectEx call; otherwise, the client will get back ecClientVerDisallowed instead.
12.00.3118.000	The client supports receiving an AUX_EXORGINFO block in the <i>rgbAuxOut</i> buffer on the EcDoConnectEx call.

Client version	Description
12.00.3619.000	The client supports receiving the errors ecNotEncrypted on the EcDoConnectEx call; otherwise, the client will get back ecClientVerDisallowed. This error is returned when the server is configured to only allow encrypted connections and the client is trying to connect on a nonencrypted connection.
12.00.3730.000	The client supports send optimization for Incremental Change Synchronization (ICS) using PidTagTargetEntryId . See [MS-OXCFXICS] for more details.
12.00.4207.000	The client supports "packing" of RopReadStream in the ROP response buffer of the EcDoRpcExt2 RPC call. The RopReadStream MUST be the last ROP in the request buffer on the EcDoRpcExt2 call. See section 3.1.7.4 for details about extended buffer "packing".
12.00.4228.0000	The client supports receiving RopBackoff in the ROP response buffer of the EcDoRpcExt2 call. For details, see [MS-OXCROPS] section 3.1.5.1.1.

A client implementation needs to determine which level of support it will offer servers. Based on this level of support, it MUST pass a client version that corresponds to that support. A client cannot mix and match functionality. To support functionality at one client version level, it MUST support all functionality from previous client version levels.

3.2 EMSMDB Client Details

3.2.1 Abstract Data Model

For some functionality on the **EMSMDB** interface, it is required that the client store a Session Context Handle (CXH) and use it on subsequent interface calls that require a CXH context handle.

3.2.2 Timers

No protocol timers are required beyond the internal timers that are used in RPC to implement resiliency to network outages. For details, see [MS-RPCE].

3.2.3 Initialization

The client creates an RPC connection to the remote server using the details described in section 2.1.

Establishing a connection with the server requires authentication. The RPC binding handle MUST have an authentication method defined.

3.2.4 Message Processing Events and Sequencing Rules

This protocol MUST indicate to the RPC runtime that it is to perform a strict NDR data consistency check at target level 5.0, as specified in section 3 of [MS-RPCE].

Upon the completion of the RPC method, the client returns the result unmodified to the higher layer. Some method calls require an RPC context handle, which is created in another method call. For details about method dependencies, see section 3.

A client SHOULD \leq 22> use different RPC methods based on the product version being run on the server that it is accessing.

3.2.4.1 Sending EcDoConnectEx

When issuing the interface call **EcDoConnectEx**, some parameters need additional client-side consideration beyond what is stated in section 3.1.4.11. The following is a list of parameters for which the client has specific handling:

hBinding: A valid RPC binding handle that MUST have a server name, protocol sequence, and authentication method defined. Some protocol sequences have named endpoints that MUST be used. See section <u>2.1</u> for details about how to create a binding handle.

pcxh: On success, this field will contain the Session Context Handle (CXH). On failure, this value is NULL. The CXH MUST be stored on the client and used in subsequent calls on the **EMSMDB** interface that require a valid CXH.

ulConMod: The connection modulus hash is determined by the client for a connection. How the client determines the hash value is not important. The client ensures that for a particular distinguished name passed in field **szUserDN**, the hash value is always the same. It is acceptable to have the same hash value for different distinguished names. The client is free to send any 32-bit value.

cbLimit: A client MUST pass a value of 0x00000000.

ullcxrLink: This value is used to link the Session Context that is created by this call with an existing Session Context on the server that was created by a previous call to EcDoConnectEx.<23>

A client can link two Session Contexts for the following reasons:

- To consume a single Client Access License (CAL) for all the connections made from a single client computer. This gives a client the ability to open multiple independent connections using more than one Session Context on the server, but be seen to the server as only consuming a single CAL.
- 2. To get pending notification information for other sessions on the same client computer. See <u>RopPending</u> in [MS-OXCNOTIF] section 3.1.5.1.1 for details.

If a client does not want to link two Session Contexts or if this is the first call to **EcDoConnectEx**, the client MUST pass a value of 0xFFFFFFFF.

Note that the *ulIcxrLink* parameter is defined as a 32-bit value. Other than passing 0xFFFFFFF for no Session Context link, the client passes a value with the high-order 16-bits set to zero and the low-order 16-bits MUST be the value returned in field *piCxr* from a previous **EcDoConnectEx** call.

usFCanConvertCodePages: The client MUST pass a value of 0x0001.

pcmsPollsMax: On success, this value is the number of milliseconds the client waits before polling the server for notification information. On failure, the value of this field is undefined and SHOULD be ignored. Other more dynamic options are available to the client for receiving notifications from the server. See [MS-OXCNOTIF] for details about working with Notifications. The client saves this value and associates it with the CXH.

pcRetry: On success, this value is the number of times the client retries a subsequent **EMSMDB** method call that uses the CXH that is returned in field *pcxh*. On failure, the value of this field is undefined and SHOULD be ignored. See section 3.2.4.3 for details about retrying RPC calls. The client saves this value and associates it with the CXH.

pcmsRetryDelay: On success, this value is the number of milliseconds a client waits before retrying a subsequent **EMSMDB** method call that uses the CXH that is returned in field *pcxh*. On failure, the value of this field is undefined and SHOULD be ignored. See section 3.2.4.3 for details about retrying RPC calls. The client saves this value and associates it with the CXH.

piCxr: On success, this value is a 16-bit session index that can be used in conjunction with the value returned in pulTimeStamp to link two Session Contexts on the server. On failure, the value of this field is undefined and SHOULD be ignored. See field *ulIcxrLink* for details about how to link Session Contexts and the reason why a client might want to do so.<25>

The client saves this value and associates it with the CXH. It is the session index returned in a RopPending response command on calls to **EcDoRpcExt2**. The RopPending response command tells the client that a Session Context on the server has pending notifications. If a client links Session Contexts, a RopPending can be returned for any linked Session Context. See [MS-OXCROPS] section 3.1.5.1.3 and [MS-OXCNOTIF] section 3.1.5.1.1 for details about RopPending.

rgwClientVersion: The client MUST pass the version number of the highest client protocol version it supports. This value will provide information to the server about the protocol functionality that the client supports. For details about how version numbers are interpreted from the wire data and the expected client behavior, see section 3.1.9.

rgwServerVersion: On success, this value is the server protocol version that the client uses to determine what protocol functionality the server supports. On failure, the value of this field is undefined and SHOULD be ignored. For details about how version numbers are interpreted from the wire data and the expected server behavior, see section 3.1.9. The client saves this value and associates it with the CXH.

pulTimeStamp: If a client requests to link the Session Context that is created by this call to a previously created Session Context, the client MUST pass on input the session creation time stamp returned in *pulTimeStamp* on a previous **EcDoConnectEx** call. If the client does not want to link Session Contexts, the client passes value 0x00000000. <26>

On success, this value is the Session Context creation time stamp. On failure, the value of this field is undefined and SHOULD be ignored. The server saves the Session Context creation time stamp and associate it with the CXH.

3.2.4.2 Sending EcDoRpcExt2

When issuing the interface call **EcDoRpcExt2** some parameters require additional client-side consideration beyond what is stated in section 3.1.4.12. The following is a parameter for which the client has specific handling:

pcxh: The client MUST pass a valid Session Context Handle (CXH) that was created by calling **EcDoConnectEx**. On output, the server might have prematurely closed the client's session by clearing the CXH to zero. If the value on output is zero, the Session Context on the server has been destroyed.

3.2.4.3 Handling Server Too Busy

All method calls that require a valid Session Context Handle (CXH) are to be retried if the call fails with RPC status RPC_S_SERVER_TOO_BUSY. The number of times the client retries and the amount of time the client waits before retrying is based on fields *pcRetry* and *pcmsRetryDelay* returned on **EcDoConnectEx**. **EcDoConnectEx** is the only method that creates a CXH, so it is a prerequisite for any method that requires a CXH.

3.2.4.4 Handling Connection Failures

If the client's connection to the server fails or if the server prematurely disconnects a client by clearing the Session Context Handle (CXH) in the response to an **EMSMDB** method call, the client cleans up any saved session state information and close the CXH if it is not already set to zero. The binding handle of the session is to be closed.

A client might choose to reconnect to the server automatically by creating a new binding handle and calling **EcDoConnectEx**. This will create a new Session Context on the server. Note that all Server objects previously opened on the server will no longer exist and the client MUST issue ROP commands if the client wants to recreate or reopen the Server objects.

3.2.5 Timer Events

None.

3.2.6 Other Local Events

None.

3.3 AsyncEMSMDB Server Details

The server responds to messages it receives from the client.

3.3.1 Abstract Data Model

This section describes a conceptual model of possible data organization that an implementation maintains to participate in this protocol. The described organization is provided to facilitate the explanation of how the protocol behaves. This document does not mandate that implementations adhere to this model as long as their external behavior is consistent with that described in this document.

The abstract data model for this interface is the same as that for the **EMSMDB** interface. See section 3.1.1 for details about Session Context and Session Context Handles (CXHs).

Some methods on this interface require Session Context information to be stored on the server and used across multiple interface calls for a long duration of time. For these method calls, this protocol is stateful. The server stores this Session Context information and provides a CXH to the client to make subsequent interface calls using this same Session Context information.

The **AsyncEMSMDB** uses Asynchronous Context Handles (ACXH), which are RPC context handles. Every ACXH maps to the Session Context that is associated with a CXH. There is only one ACXH for a Session Context.

All methods on the **AsyncEMSMDB** interface that use an ACXH are performed against the Session Context that is associated with the ACXH.

The server keeps a mapping between the ACXH and an active Session Context on the server. Session Context can be created and destroyed through the **EMSMDB** interface.

When the Session Context is destroyed or the client connection is lost, the ACXH becomes invalid and will be rejected if used.

3.3.2 Timers

None.

63 / 91

[MS-OXCRPC] — v20100729 Wire Format Protocol Specification

Copyright © 2010 Microsoft Corporation.

Release: Thursday, July 29, 2010

3.3.3 Initialization

The server MUST do the following:

- 1. Register the different protocol sequences that will allow clients to communicate with the server. The supported protocol sequences are specified in section <u>2.1</u>. Note that some protocol sequences use named endpoints, which are also specified in section <u>2.1</u>.
- 2. Register the different authentication methods that are allowed on the AsyncEMSMDB interface:
 - RPC C AUTHN WINNT
 - RPC_C_AUTHN_GSS_KERBEROS
 - RPC_C_AUTHN_GSS_NEGOTIATE

A client authenticates using one of these authentication methods.

- 3. Start listening for RPC calls.
- 4. Register the AsyncEMSMDB interface.
- 5. Register the **AsyncEMSMDB** interface to all the registered binding handles created previously.

3.3.4 Message Processing Events and Sequencing Rules

This protocol MUST indicate to the RPC runtime that it is to perform a strict NDR data consistency check at target level 5.0, as specified in [MS-RPCE] section 3.1.1.5.3.2.

This interface includes the following method: <27>

Method	opnum	Description
EcDoAsyncWaitEx	0	Asynchronous call that the server will not complete until there are pending events on the Session Context. The method requires an active Asynchronous Context Handle (ACXH) returned from EcDoAsyncConnectEx on interface EMSMDB .

3.3.4.1 EcDoAsyncWaitEx (opnum 0)

The method **EcDoAsyncWaitEx** is an asynchronous call that the server will not complete until there are pending events on the Session Context up to a five minute duration. If no events are available within five minutes of the time that the client last accessed the server through a call to **EcDoRpcExt2**, the server will return the call and will not set the NotificationPending flag in the *pulFlagsOut* field. If an event is pending, the server will complete the call immediately and return the NotificationPending flag in the *pulFlagsOut* field. This call requires an active Asynchronous Context Handle (ACXH) returned from **EcDoAsyncConnectEx** on interface **EMSMDB**. The ACXH is associated with the Session Context.

This method is part of Notification handling. For more information about notifications, see [MS-OXCNOTIF].

```
long __stdcall EcDoAsyncWaitEx(
   [in] ACXH acxh,
   [in] unsigned long ulFlagsIn,
   [out] unsigned long *pulFlagsOut
```

64 / 91

[MS-OXCRPC] — v20100729 Wire Format Protocol Specification

Copyright © 2010 Microsoft Corporation.

Release: Thursday, July 29, 2010

acxh: On input, the client MUST pass a valid ACXH that was created by calling **EcDoAsyncConnectEx** on interface **EMSMDB**. The server uses the ACXH to identify the Session Context to use for this call.

ulFlagsIn: Unused. Reserved for future use. Client MUST pass a value of 0x00000000.

pulFlagsOut: Output flags for the client.

Flag	Value	Description
NotificationPending	0x00000001	Signals that events are pending for the client on the Session Context on the server. The client MUST call EcDoRpcExt2 (with additional data in the ROP request buffer if there is additional data to send to the server, or with an empty ROP request buffer if there is no additional data to send to the server). The server will return the event details in the ROP response buffer.

Error Codes: If the method succeeds, the return value is 0. If the method fails, the return value is an implementation-specific error code or one of the protocol-defined error codes listed in the following table.

Name	Value	Meaning
Rejected	0x000007EE	There is already an EcDoAsyncWaitEx call outstanding on this ACXH.
Exiting	0x000003ED	The server is shutting down.

Exceptions Thrown: No exceptions are thrown beyond those thrown by the underlying RPC protocol [MS-RPCE].

3.3.5 Timer Events

None.

3.3.6 Other Local Events

None.

3.4 AsyncEMSMDB Client Details

3.4.1 Abstract Data Model

For some functionality on the **AsyncEMSMDB** interface, it is required that the client store an Asynchronous Context Handle (ACXH) and use it on subsequent interface calls that require an ACXH.

3.4.2 Timers

No protocol timers are required beyond those internal timers used in RPC to implement resiliency to network outages. For details, see [MS-RPCE].

65 / 91

3.4.3 Initialization

This interface can only be used after first obtaining an Asynchronous Context Handle (ACXH) from the method **EcDoAsyncConnectEx** from interface **EMSMDB**.

3.4.4 Message Processing Events and Sequencing Rules

This protocol MUST indicate to the RPC runtime that it is to perform a strict NDR data consistency check at target level 5.0, as specified in [MS-RPCE] section 3.1.1.5.3.2.

Upon the completion of the RPC method, the client returns the result unmodified to the higher layer. Some method calls require an RPC context handle, which is created in another method call. For details about method dependencies, see section 3.

A client SHOULD $\leq 28>$ use different RPC methods based on the product version being run on the server that it is accessing.

3.4.5 Timer Events

None.

3.4.6 Other Local Events

None.

4 Protocol Examples

The following are examples of how a client and server use this protocol connection, submit ROP commands, and disconnect.

4.1 Client Connecting to Server

- 1. Client creates an RPC binding handle to the server with the "ncacn_ip_tcp" protocol sequence and the RPC_C_AUTHN_WINNT authentication method.
- 2. Client makes **EMSMDB** interface method call **EcDoConnectEx** with the following parameters to establish a Session Context with the server:

hBinding: binding handle created in step 1.

pcxh: Pointer to CXH to hold output value. In this example the client initializes CXH to zero.

szUserDN: User's distinguished name. String that contains the distinguished name of the user who is making the **EcDoConnectEx** call in a directory service. Value: "/o=First Organization/ou=First Administrative Group/CN=recipients/CN=janedow".

ulFlags: Value 0x00000000. Regular user access.

ulConMod: Value 0x00340567. Client computed hash on szUserDN value.

cbLimit: Value 0x00000000.

ulCpid: Value 0x000004E4. code page 1252.

ulLcidString: Value 0x00000409. locale 1033 "en-us".

ulLcidSort: Value 0x00000409. locale 1033 "en-us".

ulIcxrLink: Value 0xFFFFFFF. No session link.

usFCanConvertCodePages: Value 0x0001.

rgwClientVersion: Pointer to unsigned short array containing values: 0x000C, 0x183E, and 0x03E8. Client supports protocol client version 12.6206.1000.

pulTimeStamp: Pointer to unsigned long value 0x00000000.

rgbAuxIn: Null pointer value.
cbAuxIn: Value 0x00000000.

rgbAuxOut: Pointer to buffer of size 0x1008.

pcbAuxOut: Pointer to unsigned long value 0x00001008.

3. Server processes **EcDoConnectEx** request. Verifies that authentication context associated with *hBinding* handle has ownership privileges to a directory service object that contains a distinguished name in field *szUserDN*. Server creates Session Context and assigns a CXH (using 0x00001234 for this example). Server returns the following output values:

pcxh: Value at CXH pointer is 0x00001234. Note that the actual RPC context handle returned to the client in this field might not be what the server returned. The RPC layer on the server and client might map the context handle. The context handle returned to the client is guaranteed to

be unique and will map back to the server assigned context handle if used on subsequent calls to the server.

pcmsPollsMax: Value at unsigned long pointer is 0x0000EA60. In this example the client is instructed to poll for events every 60 seconds.

pcRetry: Value at unsigned long pointer is 0x00000006. In this example the client is instructed to retry six times before failing.

pcmsRetryDelay: Value at unsigned long pointer is 0x00001770. In this example the client is instructed to wait 10 seconds between each retry.

picxr: Value at unsigned short pointer is a server assigned session index with value 0x0304.

szDNPrefix: Value at unsigned char pointer is a pointer to a null-terminated **ANSI** string with value "/o=First Group/ou=First Administrative Group/CN=Configuration/CN=Servers/CN=MBX-SRV-02".

szDisplayName: Value at unsigned char pointer is a pointer to a null-terminated ANSI string with value "MBX-SRV-02".

rgwServerVersion: Value at unsigned short array contains values: 0x0008, 0x82B4, and 0x0003. Server supports protocol server version 8.0.692.3.

rgwBestVersion: Value at unsigned short array contains values: 0x000C, 0x183E, and 0x03E8.

pulTimeStamp: Value at unsigned long pointer is a 32-bit value that represents the internal server time when the Session Context was created.

rgbAuxOut: Server returns the following extended buffer and payload containing auxiliary information.

RPC_HEADER_EXT				Payload				
				AUX_HEADER			AUX_EXORGINFO	
Version	on flags Size SizeAct		SizeActual	Size	Version	Туре	OrgFlags	
0x0000	0x0000 0x0004 0x0008 0x0008			0x0008	0x01	0x17	0x0000001	

Payload is not compressed and not obfuscated.

pcbAuxOut: Value at unsigned long pointer is 0x00000010. Field *rgbAuxOut* is 16 bytes in length.

Return Value: Value is 0x00000000.

4.2 Client Issuing ROP Commands to Server

- 1. Client has already established a Session Context with the server and has a valid CXH. For more information, see steps 1 through 3 of section 4.1.
- Client sends ROP commands to server by calling EcDoRpcExt2 using the CXH returned from the EcDoConnectEx call.

pcxh: Pointer to CXH value which is 0x00001234.

pulFlags: Pointer to unsigned long containing value 0x00000003. Client requests server to not compress or XOR payload of *rgbOut* and *rgbAuxOut*.

rgbIn: Client passes extended buffer and payload containing ROP commands to be processed by server. See [MS-OXCROPS] for details about ROP commands.

RPC_HEADER_EXT				Payload			
				ROP Request Commands			
Version	flags Size Si		SizeActual	RopSize	ize ROPs ServerObjectHand		
0x0000 0x0004 0x0152 0x0152				0x0142	320 bytes	16 bytes	

Payload is not compressed and not obfuscated.

cbIn: Value of 0x0000015A.

rgbAuxIn: Null pointer value.

cbAuxIn: Value of 0x00000000.

rgbOut: Pointer to buffer of size 0x00018008.

pcbOut: Pointer to unsigned long value 0x00018008.

rgbAuxOut: Pointer to buffer of size 0x1008.

pcbAuxOut: Pointer to unsigned long value 0x00001008.

3. Server processes **EcDoRpcExt2** request. Server verifies that CXH is for a valid Session Context for this user. Server processes **ROP request** commands and returns **ROP response** results to client. Server returns the following output values:

pcxh: Value at CXH pointer is 0x00001234.

pulFlags: Value at unsigned long is 0x00000000.

rgbOut: Server returns the following extended buffer and payload containing ROP response commands:

RPC_HEADER_EXT				Payload			
				ROP Response Commands			
Version	flags Size Si		SizeActual	RopSize	ROPs	ServerObjectHandleTable	
0x0000 0x0004 0x0052 0x0052				0x0042	64 bytes	16 bytes	

Payload is not compressed and not obfuscated.

pcbOut: Value is 0x0000005A.

rgbAuxOut: Server returns nothing in the auxiliary output buffer.

pcbAuxOut: Value is 0x00000000.

pulTransTime: Value at unsigned long pointer is 0x00000010. Contains the number of milliseconds it took the server to process the **EcDoRpcExt2** call.

Return Value: Value is 0x00000000.

4.3 Client Receiving "Packed" ROP Response from Server

- 1. Client has already established a Session Context with the server and has a valid Session Context Handle (CXH). For more information, see steps 1 through 3 of section 4.1.
- 2. Client sends ROP commands to server by calling **EcDoRpcExt2** using the CXH that is returned from the **EcDoConnectEx** call. The last ROP request contains <u>RopReadStream</u>, and so client requests response chaining (for example, "packing").

pcxh: Pointer to CXH value, which is 0x00001234.

pulFlags: Pointer to unsigned long containing value 0x00000007. Client requests server to not compress or XOR payload of *rgbOut* and *rgbAuxOut*. Client requests response chaining.

rgbIn: Client passes extended buffer and payload containing ROP commands to be processed by server. See [MS-OXCROPS] for details about ROP commands.

RPC_HEADER_EXT				Payload			
				ROP request Commands			
Version	version flags Size SizeActual		RopSize	ROPs	SOHT		
0x0000	0x0004	0x0152	0x0152	0x0142	320 bytes (last ROP command is RopReadStream)	16 bytes	

Payload is not compressed and not obfuscated.

cbIn: Value of 0x0000015A.

rgbAuxIn: Null pointer value.

cbAuxIn: Value of 0x00000000.

rgbOut: Pointer to buffer of size 0x00018008.

pcbOut: Pointer to unsigned long value 0x00018008.

rgbAuxOut: Pointer to buffer of size 0x1008.

pcbAuxOut: Pointer to unsigned long value 0x00001008.

3. Server processes **EcDoRpcExt2** request. Server verifies that CXH is for a valid Session Context for this user. Server processes ROP request commands and returns ROP response results to client. The last ROP was <u>RopReadStream</u>, and the client has requested chaining; there is more data to return in the stream being read, there is more room in the *rgbOut* output buffer and the server adds another extended buffer and payload. The server returns the following output values:

pcxh: Value at CXH pointer is 0x00001234.

pulFlags: Value at unsigned long is 0x00000000.

rgbOut: Server returns two extended buffer header and payload pairs containing ROP response commands. The last payload contains only the RopReadStream command.

RPC_HEADER_EXT	Payload			RPC_HEADER_EXT	Payload		
flags: 0x0000 Size: 0x7FFE	ROP response Commands			flags: 0x0004 Size: 0x2008	ROP respo	onse Co	mmand
	RopSize 0x7FEE	ROPs	SOHT 16 bytes		RopSize 0x1FF8	ROP	SOHT 16 bytes

Payloads are not compressed and not obfuscated.

pcbOut: Value is 0x0000A016.

rgbAuxOut: Server returns nothing in the auxiliary output buffer.

pcbAuxOut: Value is 0x00000000.

pulTransTime: Value at unsigned long pointer is 0x00000010. Contains the number of

milliseconds it took the server to process the **EcDoRpcExt2** call.

Return Value: Value is 0x00000000.

4.4 Client Disconnecting from Server

- 1. Client has already established a Session Context with the server and has a valid Session Context Handle (CXH). For more information, see steps 1 through 3 of section 4.1.
- 2. Client is exiting and requests to destroy the Session Context on the server. Client issues **EcDoDisconnect** using the CXH that was returned from the **EcDoConnectEx** call.

pcxh: Pointer to CXH value, which is 0x00001234.

3. Server processes **EcDoDisconnect** request. Server verifies that CXH is for a valid Session Context for this user. Server destroys Session Context and invalidates CXH. Server returns the following output values:

pcxh: Value at CXH pointer is 0x00000000.

Return Value: Value is 0x00000000.

5 Security

5.1 Security Considerations for Implementers

To reduce exploits of server code, it is recommended that anonymous access to the server not be granted. To make method calls on the **EMSMDB** and **AsyncEMSMDB** interfaces, only properly authenticated RPC binding handles are allowed.

Most of the **EMSMDB** and **AsynceMSMDB** interface methods require a Session Context Handle (CXH), which can only be created from a successful call to **EcDoConnectEx**. The server verifies that the authentication context on the RPC binding handle has sufficient **permissions** to access the server and create a Session Context. These method calls are used by the client to create a Session Context with the server. They are also used to declare to the server who is attempting to access messaging data on the server through the distinguished name passed in the *szUserDN* field. It is recommended that the server verify that the authentication context on the RPC binding handle has ownership permissions to the directory service object that is associated with the distinguished name. If the authentication context does not have adequate permissions, then the server fails the call and does not create a Session Context.

Although the protocol allows for data compression and data obfuscation on method call **EcDoRpcExt2**, it is recommended that data compression and data obfuscation not be used in place of proper encryption. It is recommended that RPC-level encryption be used by the client when establishing a connection with the server. This will properly encrypt all fields of all method calls on the **EMSMDB** and **AsynceMSMDB** interfaces.

5.2 Index of Security Parameters

None.

6 Appendix A: Full IDL

For ease of implementation, the full IDL is provided below, where "ms-rpce.IDL" refers to the IDL found in [MS-RPCE] Appendix A. The syntax uses the IDL syntax extensions as specified in [MS-RPCE] sections 2.2.4 and 3.1.5.1. For example, as specified in [MS-RPCE] section 2.2.4.8, a pointer_default declaration is not required and pointer_default(unique) is assumed.

```
import "ms-rpce.idl";
typedef [context_handle] void * CXH;
typedef [context_handle] void * ACXH;
// Special restricted types to prevent allocation of big buffers.
typedef [range(0x0, 0x40000)] unsigned long BIG RANGE ULONG;
typedef [range(0x0, 0x1008)] unsigned long SMALL RANGE ULONG;
[ uuid (A4F1DB00-CA47-1067-B31F-00DD010662DA),
 version(0.81),
 pointer default(unique)]
interface emsmdb
long __stdcall Opnum0Reserved(
long stdcall EcDoDisconnect(
[in, out, ref] CXH * pcxh
long stdcall Opnum2Reserved(
long stdcall Opnum3Reserved(
long stdcall EcRRegisterPushNotification(
[in, out, ref] CXH * pcxh,
[in] unsigned long iRpc,
[in, size is(cbContext)]unsigned char rgbContext[],
[in] unsigned short cbContext,
[in] unsigned long grbitAdviseBits,
[in, size is(cbCallbackAddress)] unsigned char rgbCallbackAddress[],
[in] unsigned short cbCallbackAddress,
[out] unsigned long *hNotification
long stdcall Opnum5Reserved(
long stdcall EcDummyRpc(
[in] handle t hBinding
long stdcall Opnum7Reserved(
long __stdcall Opnum8Reserved(
long stdcall Opnum9Reserved(
```

```
);
long stdcall EcDoConnectEx(
[in] handle t hBinding,
[out, ref] CXH * pcxh,
[in, string] unsigned char * szUserDN,
[in] unsigned long ulFlags,
[in] unsigned long ulConMod,
[in] unsigned long cbLimit,
[in] unsigned long ulCpid,
[in] unsigned long ulLcidString,
[in] unsigned long ulLcidSort,
[in] unsigned long ullcxrLink,
[in] unsigned short usFCanConvertCodePages,
[out] unsigned long * pcmsPollsMax,
[out] unsigned long * pcRetry,
[out] unsigned long * pcmsRetryDelay,
[out] unsigned short * picxr,
[out, string] unsigned char **szDNPrefix,
[out, string] unsigned char **szDisplayName,
[in] unsigned short rgwClientVersion[3],
[out] unsigned short rgwServerVersion[3],
[out] unsigned short rgwBestVersion[3],
[in, out] unsigned long * pulTimeStamp,
[in, size is(cbAuxIn)] unsigned char rgbAuxIn[],
[in] unsigned long cbAuxIn,
[out, length is(*pcbAuxOut), size is(*pcbAuxOut)] unsigned char rgbAuxOut[],
[in, out] SMALL RANGE ULONG *pcbAuxOut
);
long stdcall EcDoRpcExt2(
[in, out, ref] CXH * pcxh,
[in, out] unsigned long *pulFlags,
[in, size is(cbIn)] unsigned char rgbIn[],
[in] unsigned long cbIn,
[out, length_is(*pcbOut), size_is(*pcbOut)] unsigned char rgbOut[],
[in, out] BIG RANGE ULONG *pcbOut,
[in, size is(cbAuxIn)] unsigned char rgbAuxIn[],
[in] unsigned long cbAuxIn,
[out, length is(*pcbAuxOut), size is(*pcbAuxOut)] unsigned char rgbAuxOut[],
[in, out] SMALL RANGE ULONG *pcbAuxOut,
[out] unsigned long *pulTransTime
);
long stdcall Opnum12Reserved(
long stdcall Opnum13Reserved(
long stdcall EcDoAsyncConnectEx(
[in] CXH cxh,
[out, ref] ACXH * pacxh
}
[ uuid (5261574A-4572-206E-B268-6B199213B4E4),
  version(0.01),
```

74 / 91

[MS-OXCRPC] — v20100729 Wire Format Protocol Specification

Copyright © 2010 Microsoft Corporation.

```
pointer_default(unique)]
interface asyncemsmdb
{
long __stdcall EcDoAsyncWaitEx(
[in] ACXH acxh,
[in] unsigned long ulFlagsIn,
[out] unsigned long *pulFlagsOut
);
}
```

7 Appendix B: Product Behavior

The information in this specification is applicable to the following Microsoft products:

- Microsoft® Office Outlook® 2003
- Microsoft® Exchange Server 2003
- Microsoft® Office Outlook® 2007
- Microsoft® Exchange Server 2007
- Microsoft® Outlook® 2010
- Microsoft® Exchange Server 2010
- Microsoft® Exchange Server 2010 Service Pack 1 (SP1)

Exceptions, if any, are noted below. If a service pack number appears with the product version, behavior changed in that service pack. The new behavior also applies to subsequent service packs of the product unless otherwise specified. If a product edition appears with the product version, behavior is different in that product edition.

Unless otherwise specified, any statement of optional behavior in this specification prescribed using the terms SHOULD or SHOULD NOT implies product behavior in accordance with the SHOULD or SHOULD NOT prescription. Unless otherwise specified, the term MAY implies that product does not follow the prescription.

<1> Section 1.9: Exchange 2010 does not support MSExchangeIS LPC.

<2> Section 2.1: Exchange 2003 and Exchange 2007 allow all RPC protocol sequences listed in section 2.1. Exchange 2010 allows only the following RPC protocol sequences: ncacn_ip_tcp and ncacn_http. Office Outlook 2003, Office Outlook 2007, and Outlook 2010 use only the following RPC protocol sequences: ncacn_ip_tcp and ncacn_http.

<3> Section 2.1: Exchange 2010 does not support MSExchangeIS_LPC.

<4> Section 3.1.4: The following table indicates which EMSMDB methods are supported in which product versions.

Method	Exchange 2003	Exchange 2007	Exchange 2010
EcDoDisconnect	x	x	x
EcRRegisterPushNotification	x	x	
EcDummyRpc	x	х	x
EcDoConnectEx	x	x	x
EcDoRpcExt2	х	х	Х
EcDoAsyncConnectEx		х	х

<5> Section 3.1.4.5: Exchange 2003 and Exchange 2007 support EcRRegisterPushNotification. Exchange 2010 does not support EcRRegisterPushNotification, and the returned value will always be ecNotSupported.

- <a href="<><6> Section 3.1.4.11: Exchange 2010 does not support Session Context linking. If ulIcxrLink is not 0xFFFFFFF, then the server will not attempt to search for a session with the same Session Context and link to them. It will then return the same value in the **pulTimeStamp** that was passed in.
- <7> Section 3.1.4.11: In Exchange 2003 and the initial release version of Exchange 2007, the server counts individual connections for Client Access License accounting, so Session Context linking is useful in method call **EcDoConnectEx** on the **EMSMDB** interface.
- <8> Section 3.1.4.11: Exchange 2010 does not support Session Context linking.
- <9> Section 3.1.4.11: Exchange 2010 does not support Session Context linking. If ulIcxrLink is not 0xFFFFFFFF, the server will not attempt to search for a session with the same Session Context and link to it. Rather, it will then return the same value in the **pulTimeStamp** that was passed in.
- <10> Section 3.1.4.11: The initial release of Exchange 2010 will fail with ecInvalidParam (0x80070057) if cbAuxIn is greater than 0x00000000 and less than 0x00000008.
- <11> Section 3.1.4.11: Exchange 2003 and Exchange 2007 return ecRpcAuthentication (0x000004B6) if the authentication context associated with the binding handle does not have enough privilege or the szUserDN parameter is empty.
- <12> Section 3.1.4.12: Exchange 2003 and Exchange 2007 will fail with error code ecRpcFormat if the request buffer is larger than 0x00008007 bytes in size. The initial release version of Exchange 2010 will fail with error code ecRpcFailed (0x80040115) if the request buffer is larger than 0x00008007 bytes in size.
- \leq 13> Section 3.1.4.12: The initial release version of Exchange 2010 will not allow a *cbIn* value smaller than 0x00000008. Exchange 2010 SP1 will fail with error code ecRpcFailed (0x80040115) when *cbIn* is less than 0x00000008.
- <14> Section 3.1.4.12: Exchange 2010 does not require that the server fail if the output buffer is less than 0x00008007 bytes. It will fail with ecRpcFailed (0x80040115) if the output buffer is not more than 0x00000008 bytes in size.
- <15> Section 3.1.4.12: Exchange 2010 will fail with ecRpcFailed (0x80040115) if the cbAuxIn parameter is greater than 0x00000000 and less than 0x00000008.
- <16> Section 3.1.4.12: Exchange 2003 and Exchange 2007 support returning data in rgbAuxOut.
- <17> Section 3.1.7.1.2.4: Exchange 2003 and Exchange 2007 support returning data in rgbAuxOut.
- <18> Section 3.1.8.1: Outlook 2010 by default does not populate MachineName, UserName, ClientIP, and MacAddress within AUX_PERF_CLIENTINFO.
- <19> Section 3.1.8.2: Exchange 2010 does not support sending the AUX_OSVERSIONINFO block.
- <20> Section 3.1.8.2: Exchange 2003 and Exchange 2007 support returning data in rgbAuxOut.
- <21> Section 3.1.9.2: The initial release version of Exchange 2010 does not support the flag FailOnConflict.
- <22> Section 3.2.4: The following table indicates which **EMSMDB** interface methods are used by a client when accessing a computer that is running Exchange 2003.

Method	Office Outlook 2003	Office Outlook 2007	Outlook 2010
EcDoDisconnect	х	Х	x

Method	Office Outlook 2003	Office Outlook 2007	Outlook 2010
EcRRegisterPushNotification	X	Х	Х
EcDummyRpc			
EcDoConnectEx	Х	х	Х
EcDoRpcExt2	Х	х	Х
EcDoAsyncConnectEx			

The following table indicates which **EMSMDB** interface methods are used by a client when it is accessing a computer that is running Exchange 2007.

Method	Office Outlook 2003	Office Outlook 2007	Outlook 2010
EcDoDisconnect	X	Х	Х
EcRRegisterPushNotification	х	х	Х
EcDummyRpc			
EcDoConnectEx	Х	х	Х
EcDoRpcExt2	Х	Х	Х
EcDoAsyncConnectEx		х	Х

The following table indicates which **EMSMDB** interface methods are used by a client when it is accessing a computer that is running Exchange 2010.

Method	Office Outlook 2003	Office Outlook 2007	Outlook 2010
EcDoDisconnect	X	х	X
EcRRegisterPushNotification	х		
EcDummyRpc			
EcDoConnectEx	Х	х	Х
EcDoRpcExt2	Х	х	Х
EcDoAsyncConnectEx		Х	Х

<23> Section 3.2.4.1: Exchange 2010 does not support Session Context linking.

<24> Section 3.2.4.1: In Exchange 2003 and the initial release version of Exchange 2007, the server counts individual connections for Client Access License accounting, so Session Context linking is useful in method call **EcDoConnectEx** on the **EMSMDB** interface.

<25> Section 3.2.4.1: Exchange 2010 does not support Session Context linking.

<26> Section 3.2.4.1: Exchange 2010 does not support Session Context linking.

<27> Section 3.3.4: The following table indicates which **AsyncEMSMDB** methods are supported in which product versions.

Method	Exchange 2003	Exchange 2007	Exchange 2010
EcDoAsyncWaitEx		X	Х

<28> Section 3.4.4: The following table indicates which **AsyncEMSMDB** interface methods are used by a client when accessing a computer that is running Exchange 2003.

Method	Office Outlook 2003	Office Outlook 2007	Outlook 2010
EcDoAsyncWaitEx			

The following table indicates which **AsyncEMSMDB** interface methods are used by a client when accessing a computer that is running Exchange 2007.

Method	Office Outlook 2003	Office Outlook 2007	Outlook 2010
EcDoAsyncWaitEx		Х	Х

The following table indicates which **AsyncEMSMDB** interface methods are used by a client when accessing a computer that is running Exchange 2010.

Method	Office Outlook 2003	Office Outlook 2007	Outlook 2010
EcDoAsyncWaitEx		Х	Х

8 Change Tracking

This section identifies changes that were made to the [MS-OXCRPC] protocol document between the May 2010 and August 2010 releases. Changes are classified as New, Major, Minor, Editorial, or No change.

The revision class **New** means that a new document is being released.

The revision class **Major** means that the technical content in the document was significantly revised. Major changes affect protocol interoperability or implementation. Examples of major changes are:

- A document revision that incorporates changes to interoperability requirements or functionality.
- An extensive rewrite, addition, or deletion of major portions of content.
- The removal of a document from the documentation set.
- Changes made for template compliance.

The revision class **Minor** means that the meaning of the technical content was clarified. Minor changes do not affect protocol interoperability or implementation. Examples of minor changes are updates to clarify ambiguity at the sentence, paragraph, or table level.

The revision class **Editorial** means that the language and formatting in the technical content was changed. Editorial changes apply to grammatical, formatting, and style issues.

The revision class **No change** means that no new technical or language changes were introduced. The technical content of the document is identical to the last released version, but minor editorial and formatting changes, as well as updates to the header and footer information, and to the revision summary, may have been made.

Major and minor changes can be described further using the following change types:

- New content added.
- Content updated.
- Content removed.
- New product behavior note added.
- Product behavior note updated.
- Product behavior note removed.
- New protocol syntax added.
- Protocol syntax updated.
- Protocol syntax removed.
- New content added due to protocol revision.
- Content updated due to protocol revision.
- Content removed due to protocol revision.

- New protocol syntax added due to protocol revision.
- Protocol syntax updated due to protocol revision.
- Protocol syntax removed due to protocol revision.
- New content added for template compliance.
- Content updated for template compliance.
- Content removed for template compliance.
- Obsolete document removed.

Editorial changes are always classified with the change type "Editorially updated."

Some important terms used in the change type descriptions are defined as follows:

- **Protocol syntax** refers to data elements (such as packets, structures, enumerations, and methods) as well as interfaces.
- **Protocol revision** refers to changes made to a protocol that affect the bits that are sent over the wire.

The changes made to this document are listed in the following table. For more information, please contact protocol@microsoft.com.

Section	Tracking number (if applicable) and description	Major change (Y or N)	Change type
1.1 Glossary	56552 Removed "dynamic endpoint" and "exception" from the list of terms defined in [MS-OXGLOS]. Added definition numbers to several terms. Updated some terms to match entries in [MS-OXGLOS].	N	Content update.
1.2.1 Normative References	55751 Moved [MS-OXGLOS] from Normative References section to Informative References section.	N	Content update.
1.2.1 Normative References	57624 Added [MS-OXCPRPT], [MS-OXCFOLD], and [MS-OXCTABL] to list of references.	N	Content update.
1.2.2 Informative References	55633 Added reference for [MSDN-RpcBindingSetAuthInfoEx].	N	Content update.
1.2.2 Informative References	57624 Removed [MSDN-RPC] from list of references.	N	Content update.
2.1 Transport	55016 Removed RPC version number.	N	Content update.
2.1	51643	N	Content

Section	Tracking number (if applicable) and description	Major change (Y or N)	Change type
Transport	Added specific section for [MS-RPCE] reference.		update.
2.1 Transport	55033 Updated product behavior note.	N	Product behavior note updated.
2.1 Transport	57204 Updated product behavior note.	N	Product behavior note updated.
2.2 Common Data Types	55477 Added AUX_PERF_ACCOUNTINFO to the table of types defined in this specification.	N	Content update.
2.2 Common Data Types	55057 Added statement to specify client behavior for structures that are not defined in this specification.	N	Content update.
2.2.2.2 AUX HEADER	55477 Added AUX_PERF_ACCOUNTINFO to the table of block types and the corresponding structure that follows the AUX_HEADER when the Version field is AUX_VERSION_1.	N	Content update.
2.2.2.2 AUX HEADER	55000 Added section reference for each structure and updated table column names.	N	Content update.
2.2.2.2 AUX HEADER	54979 Removed statement about client/server behavior for block type and version combinations that are not included in this section.	N	Content removed.
2.2.2.6 AUX PERF CLIENTINFO	55156 Added information for what a value of zero represents for the MachineNameOffset, UserNameOffset, ClientIPOffset, ClientIPMaskOffset, AdapterNameOffset, and MacAddressOffset fields.	N	Content update.
2.2.2.7 AUX PERF SERVERINFO	55156 Added information about what a value of zero represents in for the ServerDNOffset and ServerNameOffset fields.	N	Content update.
2.2.2.8 AUX PERF PROCESSINFO	55156 Added information about what a value of zero represents for the ProcessNameOffset field.	N	Content update.
3.1.1 Abstract Data Model	48493 Removed normative language.	N	Content update.

Section	Tracking number (if applicable) and description	Major change (Y or N)	Change type
3.1.3 Initialization	55033 Added information about authentication methods.	N	Content update.
3.1.3 Initialization	55697 Updated content to remove mention of informative references.	N	Content update.
3.1.4 Message Processing Events and Sequencing Rules	51643 Added specific section for [MS-RPCE] reference.	N	Content update.
3.1.4 Message Processing Events and Sequencing Rules	55033 Added product behavior note that describes which EMSMDB methods are supported in which versions of Exchange.	N	New product behavior note added.
3.1.4 Message Processing Events and Sequencing Rules	57204 Removed product behavior note about opnums that are reserved for local use.	N	Product behavior note removed.
3.1.4.5 EcRRegisterPushNotification (opnum 4)	55162 Updated description of pcxh to specify that the reasons for destroying the CHX are implementation-dependent.	N	Content update.
3.1.4.5 EcRRegisterPushNotification (opnum 4)	56446 Updated information about error codes.	N	Content update.
3.1.4.11 EcDoConnectEx (opnum 10)	55546 Updated description of pcmsRetryDelay.	N	Content update.
3.1.4.11 EcDoConnectEx (opnum 10)	55271 Clarified the description of szDnPrefix.	N	Content update.
3.1.4.11 EcDoConnectEx (opnum 10)	55289 Added behavior note to the description of piCxr.	N	New product behavior note added.
3.1.4.11 EcDoConnectEx (opnum 10)	55102 Changed value from "0x01" to "0x0001" in the description of usFCanConvertCodePages.	N	Content update.
3.1.4.11 EcDoConnectEx (opnum 10)	Updated description of ulIcxrLink and behavior note corresponding to pulTimeStamp.	N	Content update.
3.1.4.11 EcDoConnectEx (opnum 10)	55633 Changed linked function name for more information about setting the authentication and authorization to reference for [MSDN-	N	Content update.

Section	Tracking number (if applicable) and description	Major change (Y or N)	Change type
	RpcBindingSetAuthInfoEx].		
3.1.4.11 EcDoConnectEx (opnum 10)	55729 Clarified the meaning for ecLoginFailure error code.	N	Content update.
3.1.4.11 EcDoConnectEx (opnum 10)	55033 Added a product behavior note to specify server behavior related to Client Access License accounting.	N	New product behavior note added.
3.1.4.11 EcDoConnectEx (opnum 10)	55047 Updated description of server behavior when cbAuxIn is greater than 0x00000000 and less than 0x000000008.	N	Product behavior note updated.
3.1.4.11 EcDoConnectEx (opnum 10)	55742 Added information about error code ecAccessDenied and moved information about error code ecRpcAuthentication to Appendix B: Product Behavior section.	N	Content update.
3.1.4.12 EcDoRpcExt2 (opnum 11)	55382 Changed "can" to "MAY" and added a product behavior note to description of rgbAuxOut.	N	New product behavior note added.
3.1.4.12 EcDoRpcExt2 (opnum 11)	55162 Updated description of pcxh to specify that the reasons for destroying the CHX are implementation-dependent.	N	Content update.
3.1.4.12 EcDoRpcExt2 (opnum 11)	56446 Updated information about error codes.	N	Content update.
3.1.4.12 EcDoRpcExt2 (opnum 11)	55046 Updated the server behavior that is specified for cbIn.	N	Product behavior note updated.
3.1.4.15 EcDoAsyncConnectEx (opnum 14)	56446 Updated information about error codes.	N	Content update.
3.1.7.1 Extended Buffer Format	54942 Added information about when the payload is not compressed.	N	Content update.
3.1.7.1.1.1 rgbAuxIn	55063 Updated text about information that is specified in the Compression Algorithm section and in the Obfuscation Algorithm section.	N	Content update.

Section	Tracking number (if applicable) and description	Major change (Y or N)	Change type
3.1.7.1.1.2 rgbAuxOut	55063 Updated text about information that is specified in the Compression Algorithm section and in the Obfuscation Algorithm section.	N	Content update.
3.1.7.1.2 EcDoRpcExt2	55075 Clarified the server's response to a client request for compression and/or obfuscation.	N	Content update.
3.1.7.1.2 EcDoRpcExt2	54942 Added information about when the payload is not compressed.	N	Content update.
3.1.7.1.2.1 rqbIn	55063 Updated text about information that is specified in the Compression Algorithm section and in the Obfuscation Algorithm section.	N	Content update.
3.1.7.1.2.2 rgbOut	55063 Updated text about information that is specified in the Compression Algorithm section and in the Obfuscation Algorithm section.	N	Content update.
3.1.7.1.2.3 rgbAuxIn	55063 Updated text about information that is specified in the Compression Algorithm section and in the Obfuscation Algorithm section.	N	Content update.
3.1.7.1.2.4 rgbAuxOut	55382 Added new product behavior note to specify support for returning data in rgbAuxOut.	N	New product behavior note added.
3.1.7.1.2.4 rgbAuxOut	55063 Updated text about information that is specified in the Compression Algorithm section and in the Obfuscation Algorithm section.	N	Content update.
3.1.7.4 Extended Buffer Packing	55411 Added information about server behavior related to RopFastTransferSourceGetBuffer.	N	Content update.
3.1.7.4 Extended Buffer Packing	55058 Added specific section references for RopQueryRows, RopReadStream, and RopFastTranserSourceGetBuffer.	N	Content update.
3.1.8 Auxiliary Buffer	55098 Clarified behavior when client or server receives an unrecognized version and type in AUX_HEADER.	N	Content update.
3.1.8.1 Client Performance	55457 Updated description of several blocks that are	N	Content

Section	Tracking number (if applicable) and description	Major change (Y or N)	Change type
<u>Monitoring</u>	sent by the client to the server in EcDoRpcExt2.		update.
3.1.8.2 Server Topology Information	55382 Added new product behavior note to specify support for returning data in rgbAuxOut.	N	New product behavior note added.
3.1.8.2 Server Topology Information	57458 Updated the product behavior note for AUX_OSVERSIONINFO (EcDoConnectEx).	N	Product behavior note updated.
3.1.9.1 Version Number Comparison	54938 Removed reference to a company name.	N	Content update.
3.1.9.2 Server Versions	55432 Specified supported functionality for additional server version values.	Y	Content update.
3.2.4 Message Processing Events and Sequencing Rules	55033 Added a product behavior note that specifies the EMSMDB interface methods that are used by an Outlook client.	N	New product behavior note added.
3.2.4.1 Sending EcDoConnectEx	55102 Changed value from "0x01" to "0x0001" in the description of usFCanConvertCodePages.	N	Content update.
3.2.4.1 Sending EcDoConnectEx	55417 Added endnotes to specify server behavior related to ulIcxrLink, piCxr, and pulTimeStamp.	N	New product behavior note added.
3.2.4.1 Sending EcDoConnectEx	55033 Added a product behavior note to specify server behavior related to Client Access License accounting.	N	New product behavior note added.
3.3.1 Abstract Data Model	48493 Removed normative language.	N	Content update.
3.3.1 Abstract Data Model	55076 Clarified what happens to the ACXH when the Session Context is destroyed or the client connection is lost.	N	Content update.
3.3.3 Initialization	55033 Added information about authentication methods.	N	Content update.
3.3.3	55697	N	Content

Section	Tracking number (if applicable) and description	Major change (Y or N)	Change type
Initialization	Updated content to remove mention of informative references.		update.
3.3.4 Message Processing Events and Sequencing Rules	51643 Added specific section for [MS-RPCE] reference.	N	Content update.
3.3.4 Message Processing Events and Sequencing Rules	55033 Added product behavior note to specify which AsyncEMSMDB methods are supported in which versions of Exchange.	N	New product behavior note added.
3.3.4.1 EcDoAsyncWaitEx (opnum 0)	56446 Updated information about error codes.	N	Content update.
3.3.4.1 EcDoAsyncWaitEx (opnum 0)	55097 Added information about when the five minute duration begins.	N	Content update.
3.3.4.1 EcDoAsyncWaitEx (opnum 0)	55106 Added information about the NotificationPending flag in pulFlagsOut.	N	Content update.
3.4.4 Message Processing Events and Sequencing Rules	51643 Added specific section for [MS-RPCE] reference.	N	Content update.
3.4.4 Message Processing Events and Sequencing Rules	55033 Added a product behavior note that specifies the AsyncEMSMDB interface methods that are used by an Outlook client.	N	New product behavior note added.
4.1 Client Connecting to Server	55102 Changed value from "0x01" to "0x0001" for usFCanConvertCodePages.	N	Content update.
6 Appendix A: Full IDL	57388 Moved IDL content into this section.	N	Content update.
Z Appendix B: Product Behavior	56119 Added Exchange 2010 SP1 to the list of product versions.	Y	Content update.
6.1 IDL	57388 Moved contents to Appendix A: Full IDL section.	N	Content removed.
6.2 ACF	57388 Removed section.	N	Content removed.
7.1 Protocol Sequences	55033 Moved contents to product behavior note in Transport section.	N	Content removed.

Section	Tracking number (if applicable) and description	Major change (Y or N)	Change type
7.1.1 Exchange Server Support	55033 Moved contents to product behavior note in Transport section.	N	Content removed.
7.1.2 Office Client Support	55033 Moved contents to product behavior note in Transport section.	N	Content removed.
7.2 Authentication Methods	55033 Moved contents to Initialization (EMSMDB Server Details) section and Initialization (AsyncEMSMDB Server Details) section.	N	Content removed.
7.3 RPC Methods	55033 Removed section.	N	Content removed.
7.3.1 Exchange Server Support	55033 Moved contents to product behavior notes in Message Processing Events and Sequencing Rules (EMSMDB Server Details) section and Message Processing Events and Sequencing Rules (AsyncEMSMDB Server Details) section.	N	Content removed.
7.3.2 Office Client Support	55033 Moved contents to Message Processing Events and Sequencing Rules (EMSMDB Client Details) section and Message Processing Events and Sequencing Rules (AsyncEMSMDB Client Details) section.	N	Content removed.
7.3.2.1 Accessing Exchange 2003	55033 Moved contents to product behavior notes in Message Processing Events and Sequencing Rules (EMSMDB Client Details) section and Message Processing Events and Sequencing Rules (AsyncEMSMDB Client Details) section.	N	Content removed.
7.3.2.2 Accessing Exchange 2007	55033 Moved contents to product behavior notes in Message Processing Events and Sequencing Rules (EMSMDB Client Details) section and Message Processing Events and Sequencing Rules (AsyncEMSMDB Client Details) section.	N	Content removed.
7.3.2.3 Accessing Exchange 2010	55033 Moved contents to product behavior notes in Message Processing Events and Sequencing Rules (EMSMDB Client Details) section and Message Processing Events and Sequencing Rules (AsyncEMSMDB Client Details) section.	N	Content removed.
7.4 Client Access Licenses	55033 Moved contents to product behavior notes in EcDoConnectEx (opnum 10) section (EMSMDB Server Details) and Sending EcDoConnectEx	N	Content removed.

Section	Tracking number (if applicable) and description	Major change (Y or N)	Change type
	section (EMSMDB Client Details).		

9 Index

Α	Examples - overview 67
Abstract data model	F
client 60	Fields wooden extensible 10
server 31 Applicability 10	Fields - vendor-extensible 10 Full IDL 73
AUX CLIENT CONTROL packet 28	<u> </u>
AUX EXORGINFO packet 29	G
AUX HEADER packet 14	Glossary 6
AUX OSVERSIONINFO packet 28 AUX PERF ACCOUNTINFO packet 30	Glossal y 0
AUX PERF CLIENTINFO packet 18	I
AUX PERF DEFGC SUCCESS packet 23	TD1 70
AUX PERF DEFMDB SUCCESS packet 22	IDL 73 Implementer - security considerations 72
AUX PERF FAILURE packet 26 AUX PERF FAILURE V2 packet 27	Index of security parameters 72
AUX PERF GC SUCCESS packet 24	<u>Informative references</u> 7
AUX PERF GC SUCCESS V2 packet 25	Initialization
AUX PERF MDB SUCCESS packet 23	client 60 server 32
AUX PERF MDB SUCCESS V2 packet 24 AUX PERF PROCESSINFO packet 21	Interfaces – client
AUX PERF REQUESTID packet 16	EMSMDB 60
AUX PERF SERVERINFO packet 20	Interfaces – server
AUX PERF SESSIONINFO packet 17	EMSMDB 31
AUX PERF SESSIONINFO V2 packet 17	Introduction 6
c	L
Capability negotiation 10	Local events
Change tracking 80	client 63
Client	server 44
abstract data model 60 EMSMDB interface 60	М
initialization 60	
local events 63	Message processing
message processing 60	client 60
overview 60	server 32 Messages
sequencing rules 60 timer events 63	common data types 11
timers 60	overview 11
Common data types 11	transport 11
D	N
Data model – abstract	Normative references 7
client 60	
server 31	0
Data types	Overview (synopsis) 8
common - overview 11	Overview (symopsis)
E	P
EMSMDB interface (section 3.1 31, section 3.2 60)	packet 13
Events	Parameters - security index 72
local - client 63	Preconditions 9
local - server 44 timer - client 63	Prerequisites 9 Product behavior 76
timer - server 44	TOGGE DETIGATION / O

R

```
References
  informative 7
  normative 7
Relationship to other protocols 9
S
Security
  implementer considerations 72
  overview 72
  parameter index 72
Sequencing rules
  client 60
  server 32
Server
  abstract data model 31
  EMSMDB interface 31
  initialization 32
  local events 44
  message processing 32
overview 31
  sequencing rules 32
  timer events 44
  timers 32
Standards assignments 10
Т
Timer events
  client 63
  server 44
Timers
  client 60
  server 32
Tracking changes 80
Transport 11
Vendor-extensible fields 10
```

Versioning 10