# [MS-OXCMAIL]: RFC2822 and MIME to E-Mail Object Conversion Protocol Specification

#### **Intellectual Property Rights Notice for Open Specifications Documentation**

- **Technical Documentation.** Microsoft publishes Open Specifications documentation for protocols, file formats, languages, standards as well as overviews of the interaction among each of these technologies.
- **Copyrights.** This documentation is covered by Microsoft copyrights. Regardless of any other terms that are contained in the terms of use for the Microsoft website that hosts this documentation, you may make copies of it in order to develop implementations of the technologies described in the Open Specifications and may distribute portions of it in your implementations using these technologies or your documentation as necessary to properly document the implementation. You may also distribute in your implementation, with or without modification, any schema, IDL's, or code samples that are included in the documentation. This permission also applies to any documents that are referenced in the Open Specifications.
- No Trade Secrets. Microsoft does not claim any trade secret rights in this documentation.
- Patents. Microsoft has patents that may cover your implementations of the technologies described in the Open Specifications. Neither this notice nor Microsoft's delivery of the documentation grants any licenses under those or any other Microsoft patents. However, a given Open Specification may be covered by Microsoft's Open Specification Promise (available here: <a href="http://www.microsoft.com/interop/osp">http://www.microsoft.com/interop/osp</a>) or the Community Promise (available here: <a href="http://www.microsoft.com/interop/cp/default.mspx">http://www.microsoft.com/interop/cp/default.mspx</a>). If you would prefer a written license, or if the technologies described in the Open Specifications are not covered by the Open Specifications Promise or Community Promise, as applicable, patent licenses are available by contacting iplg@microsoft.com.
- **Trademarks.** The names of companies and products contained in this documentation may be covered by trademarks or similar intellectual property rights. This notice does not grant any licenses under those rights.
- **Fictitious Names.** The example companies, organizations, products, domain names, e-mail addresses, logos, people, places, and events depicted in this documentation are fictitious. No association with any real company, organization, product, domain name, email address, logo, person, place, or event is intended or should be inferred.

**Reservation of Rights.** All other rights are reserved, and this notice does not grant any rights other than specifically described above, whether by implication, estoppel, or otherwise.

**Tools.** The Open Specifications do not require the use of Microsoft programming tools or programming environments in order for you to develop an implementation. If you have access to Microsoft programming tools and environments you are free to take advantage of them. Certain Open Specifications are intended for use in conjunction with publicly available standard specifications and network programming art, and assumes that the reader either is familiar with the aforementioned material or has immediate access to it.

# **Revision Summary**

Date	Revision History	Revision Class	Comments
04/04/2008	1.0.0	Major	Initial Availability.
04/25/2008	0.2		Revised and updated property names and other technical content.
06/27/2008	1.0		Initial Release.
08/06/2008	1.01		Revised and edited technical content.
09/03/2008	1.02		Revised and edited technical content.
12/03/2008	1.03		Revised and edited technical content.
02/04/2009	1.04		Revised and edited technical content.
03/04/2009	1.05		Revised and edited technical content.
04/10/2009	2.0		Updated technical content and applicable product releases.
07/15/2009	3.0	Major	Revised and edited for technical content.
11/04/2009	4.0.0	Major	Updated and revised the technical content.
02/10/2010	5.0.0	Major	Updated and revised the technical content.
05/05/2010	6.0.0	Major	Updated and revised the technical content.
08/04/2010	7.0	Major	Significantly changed the technical content.

# **Contents**

1 Introduction	
1.1 Glossary	
1.2 References	
1.2.1 Normative References	
1.2.2 Informative References	
1.3 Overview	
1.3.1 Data Models	12
1.4 Relationship to Protocols and Other Structures	
1.5 Applicability Statement	
1.6 Versioning and Localization	
1.7 Vendor-Extensible Fields	13
2 Structures	
2.1 MIME Generation	
2.1.1 Address Elements	
2.1.1.1 Recipients	
2.1.1.1.1 To and Cc Recipients	
2.1.1.1.2 Bcc recipients	
2.1.1.2 Reply-to	
2.1.1.3 From	
2.1.1.4 Sender	
2.1.1.5 Return Receipt	
2.1.1.6 Read Receipt	
2.1.1.7 Directory Lookups	
2.1.1.8 IMCEA Encapsulation	
2.1.1.9 PidTagAddressType	
2.1.2 Envelope Elements	
2.1.2.1 Message Class	
2.1.2.2 Content Class	
2.1.2.3 Unified Messaging Properties	
2.1.2.4 Arbitrary MIME Headers	
2.1.2.5 Importance	
2.1.2.6 Sensitivity	
2.1.2.7 Sent Time	
2.1.2.8 Subject	
2.1.2.9 Conversation Topic	
2.1.2.10 Conversation Index	
2.1.2.11 Message ID	
2.1.2.12 References	
2.1.2.13 Categories	
2.1.2.14 In-Reply-To Message ID	
2.1.2.15 List Server Properties	
2.1.2.16 Language Properties	
2.1.2.17 Classification Properties	
2.1.2.18 Payload Properties	
2.1.2.19 Has Attach	
2.1.2.20 Auto Response Suppress	
2.1.2.21 Is Auto Forwarded	
2.1.2.22 Sender Id Status	
2.1.2.23 Purported Sender Domain	29

2.1.2.24 Spam Confidence Level	29
2.1.2.25 Flag Request	
2.1.2.26 TNEF Correlation Key	
2.1.2.27 Received Headers	29
2.1.2.28 ReplyBy Time	30
2.1.2.29 Content-ID	30
2.1.2.30 XRef	30
2.1.3 Body Text	30
2.1.3.1 Client Actions	
2.1.3.2 Message Body in TNEF	
2.1.3.3 Simple Plain Text Message Body	
2.1.3.4 HTML Text Message Body Without Inline Attachments	
2.1.3.5 HTML Text Message Body from RTF Without Inline Attachments	
2.1.3.6 HTML Text Message Body with Inline Attachments	33
2.1.3.7 HTML Text Message Body from RTF with Inline (OLE) Attachments	33
2.1.3.8 Calendar Items and Meeting Messages	33
2.1.3.8.1 Plain Text Calendar Message	33
2.1.3.8.2 Calendar Message Without Inline Attachments	34
2.1.3.8.3 Calendar Message with Inline Attachments	34
2.1.4 Attachments	34
2.1.4.1 Inline Attachments	37
2.1.4.1.1 Inline Attachments in RTF Messages	37
2.1.4.1.2 Inline Attachments in HTML Messages	38
2.1.4.2 Attached Files	38
2.1.4.2.1 File Name	38
2.1.4.2.2 Content-Type, Content-Description, Content-Disposition	38
2.1.4.2.3 Content-ID, Content-Location, Content-Base	
2.1.4.2.4 Content-Transfer-Encoding, MIME Part Body	
2.1.4.3 MacBinary Attached Files	40
2.1.4.4 OLE Attachments	42
2.1.4.5 Embedded Message Attachments	42
2.1.4.6 vCard Generation	42
2.1.5 Generating Pure MIME Messages	43
2.1.5.1 Generation Process	43
2.2 MIME Analysis	
2.2.1 Address Elements	44
2.2.1.1 Mapping Internet E-Mail Address Elements to a Property Group	44
2.2.1.2 Recognizing and De-Encapsulating IMCEA-Encapsulated Addresses	
2.2.1.3 From	46
2.2.1.4 Sender	46
2.2.1.5 To, Cc, Bcc	46
2.2.1.6 Reply Recipients	47
2.2.1.7 Disposition Notification Recipients	47
2.2.1.8 Return-Receipt-To	47
2.2.2 Envelope Elements	47
2.2.2.1 MessageID	48
2.2.2.2 Sent time	
2.2.2.3 References	48
2.2.2.4 Sensitivity	
2.2.2.5 Importance	
2.2.2.6 Subject	
2.2.2.6.1 Normalizing the Subject	
2.2.2.7 Conversation Topic	
·	

2.2.2.8 Conversation Index	
2.2.2.9 In-Reply-To Message ID	
2.2.2.10 ReplyBy Time	50
2.2.2.11 Language Properties	
2.2.2.12 Categories	
2.2.2.13 Message Expiry Time	
2.2.2.14 Suppression of Automatic Replies	
2.2.2.15 Content Class	
2.2.2.16 Message Flagging	
2.2.2.17 List Server Properties	
2.2.2.18 Payload Properties	
2.2.2.19 Purported Sender Domain	
2.2.2.20 Sender Id Status	
2.2.2.21 Spam Confidence Level	
2.2.2.22 Classification Properties	
2.2.2.23 Unified Messaging Properties	
2.2.2.24 Content-ID	
2.2.2.25 Content-Base	
2.2.2.26 Content-Location	
2.2.2.27 XRef	
2.2.2.28 PidTagTransportMessageHeaders	56
2.2.2.29 Generic Headers in PS_INTERNET_HEADERS	
2.2.3 Body Text	
2.2.3.1 Client Actions	
2.2.3.2 Determining Which MIME Element Is the Message Body	
2.2.3.2.1 Selecting the Primary Message Text MIME Element	
2.2.4 Attachments	59
2.2.4.1 Regular File Attachment MIME Part Analysis	
2.2.4.1.1 File name	
2.2.4.1.2 Content Type	
2.2.4.1.3 Attachment Creation and Modification Date	
2.2.4.1.4 Attachment Content-Id, Content-Base, and Content-Location	
2.2.4.1.5 Attachment Content-Transfer-Encoding and MIME Part Body	
2.2.4.2 Apple File Formats	
2.2.4.2.1 Multipart/Appledouble	
2.2.4.2.2 Application/Applefile	
2.2.4.2.3 Application/Mac-binhex40	
2.2.4.3 Attached Messages	
2.2.4.4 Inbound vCard Conversion	
2.2.4.4.1 Content-Type	
2.2.4.4.2 General Parsing Guidelines	
2.2.5 External Body Attachments	
2.2.6 Reading Pure MIME Messages	
2.3 Additional Content Types	72
2.3.1 Analysis of Non-MIME Content	
2.3.2 Message/Partial	
2.3.3 Multipart/Digest	
2.4 Preserving Unconverted MIME Parts on MIME Messages	
2.4.1 PidTagMimeSkeleton	
2.4.3 MIME Conversion	/0
Structure Examples	80

3

4	Securi	ity Considerations	. 82
	4.1 Un	solicited Commercial E-mail (Spam)	. 82
	4.2 Inf	formation Disclosure	. 82
	4.3 Co	ntent-Type Versus File Extension Mismatch	. 82
	4.4 Do	Not Support Message/Partial	. 83
		nsiderations for Message/External-Body	
		eventing Denial of Service Attacks	
	4.6.1	Submission Limits	. 83
	4.6.2	Complexity of Nested Entities	. 83
	4.6.3	Number of Embedded Messages	. 84
	4.6.4	Compressed Attachments	. 84
5	Apper	ndix A: Product Behavior	. 85
6	Chang	ge Tracking	. 97
7	Index	1	L <b>0</b> 8

## 1 Introduction

The [RFC2822] and MIME to E-mail object Conversion protocol specifies what clients and servers do when they have data in one of these formats, but need it in the other. The process of converting Message object data to MIME format is referred to as MIME generation, while the reverse process is referred to as MIME analysis.

## 1.1 Glossary

The following terms are defined in <a>[MS-OXGLOS]</a>:

```
8.3 name
address book
ASCII
attachment
Attachment object
base64 encoding
best body
big-endian
binary large object (BLOB)
Bcc recipient
body part
calendar
Cc recipient
code page
character set
charset
Coordinated Universal Time (UTC)
distinguished name (DN)
Email object
EntryID
header
Hypertext Markup Language (HTML)
Internet Message Access Protocol - Version 4 (IMAP4)
locale
Mail User Agent (MUA)
message
message body
message class
Message object
MIME
MIME entity
MIME message
non-delivery report (NDR)
one-off EntryID
Out of Office (OOF)
Personal Information Manager (PIM)
plain text
plain text message body
property (1)
recipient (2)
restriction
Rich Text Format (RTF)
```

remote procedure call (RPC)
Simple Mail Transfer Protocol (SMTP)
spam
stream (1)
To recipient
top-level message
Transport Neutral Encapsulation Format (TNEF)
Unicode
universal unique identifier (UUID)
Unified messaging
Uniform Resource Identifier (URI)
UTF-16LE (Unicode Transformation Format, 16-bits, Little-Endian)
vCard

The following terms are specific to this document:

addressee property group: A group of four related properties – display name, EntryID, e-mail address type, and e-mail address – that together specify one addressee on a Message object.

**Internet Mail Connector Encapsulated Address (IMCEA):** A means of encapsulating an email address that is not compliant with <a href="[RFC2821">[RFC2821]</a>] within an e-mail address that is compliant with <a href="[RFC2821">[RFC2821]</a>].

**MIME analysis:** The process of converting data from an Internet wire protocol to a format suitable for **storage** by a server or a client.

**MIME body:** The content of a **MIME** entity, which follows the **header** of the **MIME** entity to which they both belong.

**MIME generation:** The process of converting data held by a server or a client to a format that is suitable for Internet-standard wire protocols.

MIME reader: An agent that performs MIME analysis; it might be either a client or server.

MIME writer: An agent that performs MIME generation; it might be either client or server.

**MUIDEMSAB:** A 128-bit quantity that prefixes an **EntryID** and identifies it as an Exchange **EntryID**.

MUIDOOP: A 128-bit quantity that prefixes an EntryID and identifies it as a one-off entry ID.

primary SMTP proxy address: The SMTP email address to be used to designate a message server user in all SMTP traffic. Proxy addresses are stored in the user's address book entry, in the multi-valued string property <a href="PidTagAddressBookProxyAddresses">PidTagAddressBookProxyAddresses</a>. The primary SMTP proxy address can be identified by its address type field, which is set to "SMTP" (all upper case). Non-primary SMTP proxy addresses have the address type field set to "smtp" (all lower case).

**PS\_INTERNET\_HEADERS:** An extensible namespace for custom **property** headers.

pure MIME message: A MIME representation of an e-mail message with no Transport Neutral Encapsulation Format (TNEF) body part.

**TNEF message:** A MIME representation of an e-mail **message** in which **attachments** and some **message properties** are carried in a **Transport Neutral Encapsulation Format (TNEF) body part**.

MAY, SHOULD, MUST, SHOULD NOT, MUST NOT: These terms (in all caps) are used as described in <a href="[RFC2119">[RFC2119]</a>. All statements of optional behavior use either MAY, SHOULD, or SHOULD NOT.

#### 1.2 References

#### 1.2.1 Normative References

We conduct frequent surveys of the normative references to assure their continued availability. If you have any issue with finding a normative reference, please contact <a href="mailto:dochelp@microsoft.com">dochelp@microsoft.com</a>. We will assist you in finding the relevant information. Please check the archive site, <a href="http://msdn2.microsoft.com/en-us/library/E4BD6494-06AD-4aed-9823-445E921C9624">http://msdn2.microsoft.com/en-us/library/E4BD6494-06AD-4aed-9823-445E921C9624</a>, as an additional source.

[IEEE1003.1] The Open Group, "IEEE Std 1003.1, 2004 Edition", 2004, <a href="http://www.unix.org/version3/ieee">http://www.unix.org/version3/ieee</a> std.html

[MS-DTYP] Microsoft Corporation, "Windows Data Types", March 2007, <a href="http://msdn.microsoft.com/en-us/library/cc230273.aspx">http://msdn.microsoft.com/en-us/library/cc230273.aspx</a>

[MS-LCID] Microsoft Corporation, "Windows Language Code Identifier (LCID) Reference", March 2007, <a href="http://msdn.microsoft.com/en-us/library/cc233965.aspx">http://msdn.microsoft.com/en-us/library/cc233965.aspx</a>

[MS-OXBBODY] Microsoft Corporation, "Best Body Retrieval Protocol Specification", April 2008.

[MS-OXCDATA] Microsoft Corporation, "Data Structures", April 2008.

[MS-OXCICAL] Microsoft Corporation, "iCalendar to Appointment Object Conversion Protocol Specification", April 2008.

[MS-OXCMSG] Microsoft Corporation, "Message and Attachment Object Protocol Specification", April 2008.

[MS-OXCROPS] Microsoft Corporation, "Remote Operations (ROP) List and Encoding Protocol Specification", April 2008.

[MS-OXCSPAM] Microsoft Corporation, "Spam Confidence Level Protocol Specification", April 2008.

[MS-OXOABK] Microsoft Corporation, "Address Book Object Protocol Specification", April 2008.

[MS-OXOCAL] Microsoft Corporation, "Appointment and Meeting Object Protocol Specification", April 2008.

[MS-OXOCNTC] Microsoft Corporation, "Contact Object Protocol Specification", April 2008.

[MS-OXOMSG] Microsoft Corporation, "E-Mail Object Protocol Specification", April 2008.

[MS-OXOPOST] Microsoft Corporation, "Post Object Protocol Specification", April 2008.

[MS-OXOSMIME] Microsoft Corporation, "S/MIME E-Mail Object Protocol Specification", April 2008.

[MS-OXPROPS] Microsoft Corporation, "Exchange Server Protocols Master Property List", April 2008.

[MS-OXPROTO] Microsoft Corporation, "Exchange Server Protocols System Overview", April 2008.

[MS-OXRTFEX] Microsoft Corporation, "Rich Text Format (RTF) Extensions Specification", April 2008.

[MS-OXTNEF] Microsoft Corporation, "<u>Transport Neutral Encapsulation Format (TNEF) Data Structure</u>", April 2008.

[MS-OXVCARD] Microsoft Corporation, "vCard to Contact Object Conversion Protocol Specification", April 2008.

[MS-WMF] Microsoft Corporation, "Windows Metafile Format Specification", June 2007, http://msdn.microsoft.com/en-us/library/cc215212.aspx

[MSFT-RTF] Microsoft Corporation, "Word 2007: Rich Text Format (RTF) Specification, version 1.9.1", March 2008, <a href="http://www.microsoft.com/downloads/details.aspx?FamilyID=DD422B8D-FF06-4207-B476-6B5396A18A2B&displaylang=en">http://www.microsoft.com/downloads/details.aspx?FamilyID=DD422B8D-FF06-4207-B476-6B5396A18A2B&displaylang=en</a>

[RFC1740] Faltstrom, P., Crocker, D., and Fair, E., "MIME Encapsulation of Macintosh files – MacMIME", RFC 1740, December 1994, <a href="macMime">ftp://ftp.rfc-editor.org/in-notes/rfc1740.txt</a>

[RFC1741] Faltstrom, P., Crocker, D., and Fair, E., "MIME Content Type for BinHex Encoded Files", RFC 1741, December 1994, <a href="mailto:tp://ftp.rfc-editor.org/in-notes/rfc1741.txt">tp://ftp.rfc-editor.org/in-notes/rfc1741.txt</a>

[RFC2045] Freed, N., and Borenstein, N., "Multipurpose Internet Mail Extensions (MIME) Part One: Format of Internet Message Bodies", RFC 2045, November 1996, http://www.ietf.org/rfc/rfc2045.txt

[RFC2046] Freed, N., and Borenstein, N., "Multipurpose Internet Mail Extensions (MIME) Part Two: Media Types", RFC 2046, November 1996, http://www.ietf.org/rfc/rfc2046.txt

[RFC2047] Moore, K., "MIME (Multipurpose Internet Mail Extensions) Part Three: Message Header Extensions for Non-ASCII Text", RFC 2047, November 1996, <a href="http://www.ietf.org/rfc/rfc2047.txt">http://www.ietf.org/rfc/rfc2047.txt</a>

[RFC2049] Freed, N., and Borenstein N., "Multipurpose Internet Mail Extensions (MIME) Part Five: Conformance Criteria and Examples", RFC 2049, November 1996, <a href="ftp://ftp.rfc-editor.org/in-notes/rfc2049.txt">ftp://ftp.rfc-editor.org/in-notes/rfc2049.txt</a>

[RFC2076] Palme, J., "Common Internet Message Headers", RFC 2076, February 1997, <a href="mailto:ttp://ftp.rfc-editor.org/in-notes/rfc2076.txt">ttp://ftp.rfc-editor.org/in-notes/rfc2076.txt</a>

[RFC2119] Bradner, S., "Key words for use in RFCs to Indicate Requirement Levels", BCP 14, RFC 2119, March 1997, <a href="http://www.ietf.org/rfc/rfc2119.txt">http://www.ietf.org/rfc/rfc2119.txt</a>

[RFC2156] Kille, S., "MIXER (Mime Internet X.400 Enhanced Relay): Mapping between X.400 and RFC 822/MIME", RFC 2156, January 1998, <a href="http://www.ietf.org/rfc/rfc2156.txt">http://www.ietf.org/rfc/rfc2156.txt</a>

[RFC2369] Neufeld, G., and Baer, J., "The Use of URLs as Meta-Syntax for Core Mail List Commands and their Transport through Message Header Fields", RFC 2369, July 1998, <a href="mailto:ttp://ftp.rfc-editor.org/in-notes/rfc2369.txt">ttp://ftp.rfc-editor.org/in-notes/rfc2369.txt</a>

[RFC2426] Dawson, F., and Howes, T., "vCard MIME Directory Profile", RFC 2426, September 1998, http://www.ietf.org/rfc/rfc2426.txt

[RFC2445] Dawson, F., and Stenerson, D., "Internet Calendaring and Scheduling Core Object Specification (iCalendar)", RFC 2445, November 1998, <a href="http://www.ietf.org/rfc/rfc2445.txt">http://www.ietf.org/rfc/rfc2445.txt</a>

[RFC2557] Palme, J., Hopmann, A., and Shelness, N., "MIME Encapsulation of Aggregate Documents, such as HTML (MHTML)", RFC 2557, March 1999, <a href="http://www.ietf.org/rfc/rfc2557.txt">http://www.ietf.org/rfc/rfc2557.txt</a>

[RFC2821] Klensin, J., Ed., "Simple Mail Transfer Protocol", RFC 2821, April 2001, http://www.ietf.org/rfc/rfc2821.txt

[RFC2822] Resnick, P., Ed., "Internet Message Format", RFC 2822, April 2001, http://www.ietf.org/rfc/rfc2822.txt

[RFC2387] Levinson, E., "The MIME Multipart/Related Content-type", RFC 2387, August 1998, ftp://ftp.rfc-editor.org/in-notes/rfc2387.txt

[RFC3030] Vaudreuil, G., "SMTP Service Extensions for Transmission of Large and Binary MIME Messages", RFC 3030, December 2000, <a href="http://www.rfc-editor.org/rfc/rfc3030.txt">http://www.rfc-editor.org/rfc/rfc3030.txt</a>

[RFC3282] Alvestrand, H., "Content Language Headers", RFC 3282, May 2002, <a href="ftp://ftp.rfc-editor.org/in-notes/rfc3282.txt">ftp://ftp.rfc-editor.org/in-notes/rfc3282.txt</a>

[RFC3464] Moore, K., and Vaudreuil, G., "An Extensible Message Format for Delivery Status Notifications", RFC 3464, January 2003, <a href="mailto:ftp://ftp.rfc-editor.org/in-notes/rfc3464.txt">ftp://ftp.rfc-editor.org/in-notes/rfc3464.txt</a>

[RFC3516] Nerenberg, L., "IMAP4 Binary Content Extension", RFC 3516, April 2003, <a href="http://www.rfc-editor.org/rfc/rfc3516.txt">http://www.rfc-editor.org/rfc/rfc3516.txt</a>

[RFC3798] Hansen, T., and Vaudreuil, G., Eds., "Message Disposition Notification", RFC 3798, May 2004, <a href="mailto:ttp://ftp.rfc-editor.org/in-notes/rfc3798.txt">ttp://ftp.rfc-editor.org/in-notes/rfc3798.txt</a>

[RFC4646] Phillips, A., and Davis, M., Eds., "Tags for Identifying Languages", RFC 4646, September 2006, <a href="http://www.ietf.org/rfc/rfc4646.txt">http://www.ietf.org/rfc/rfc4646.txt</a>

[RFC5234] Crocker, D., Ed., and Overell, P., "Augmented BNF for Syntax Specifications: ABNF", STD 68, RFC 5234, January 2008, <a href="http://www.ietf.org/rfc/rfc5234.txt">http://www.ietf.org/rfc/rfc5234.txt</a>

[RFC5751] Ramsdell, B., and Turner, S., "Secure/Multipurpose Internet Mail Extensions (S/MIME) Version 3.2 Message Specification", RFC 5751, January 2010, <a href="http://www.rfc-editor.org/rfc/rfc5751.txt">http://www.rfc-editor.org/rfc/rfc5751.txt</a>

#### 1.2.2 Informative References

[MS-OXGLOS] Microsoft Corporation, "Exchange Server Protocols Master Glossary", April 2008.

[RFC1521] Borenstein, N., and Freed, N., "MIME (Multipurpose Internet Mail Extensions) Part One: Mechanisms for Specifying and Describing the Format of Internet Message Bodies", RFC 1521, September 1993, <a href="mailto:tp://ftp:rfc-editor.org/in-notes/rfc1521.txt">tp://ftp:rfc-editor.org/in-notes/rfc1521.txt</a>

[X25] International Telecommunication Union, "Interface between Data Terminal Equipment (DTE) and Data Circuit-terminating Equipment (DCE) for terminals operating in the packet mode and connected to public data networks by dedicated circuit", ITU-T Recommendation X.25, October 1996, <a href="http://www.itu.int/rec/T-REC-X.25-199610-I/en">http://www.itu.int/rec/T-REC-X.25-199610-I/en</a>

## 1.3 Overview

The representation of electronic mail, calendar items, and other **Personal Information Manager** (**PIM**) objects by message objects and their **properties** is described in [MS-OXPROTO] and detailed in [MS-OXOMSG], [MS-OXOCAL], and related specifications.

In contrast, electronic mail, calendar items, and other PIM objects are represented as textual **streams** when sent over Internet protocols. The textual representation of these streams is commonly referred to as RFC2822 and/or MIME format, as specified by [RFC2822], and [RFC2045] through [RFC2049].

The RFC2822 and MIME to E-mail Object Conversion protocol specifies how to convert between message objects and MIME-formatted textual streams. The process of converting message object

11 / 108

data to MIME-formatted textual streams is referred to as MIME generation, while the reverse process is referred to as MIME analysis. Similarly, the agent that performs MIME generation (which might be either a client or server) is referred to as a **MIME writer**, and the agent that performs MIME analysis is referred to as a **MIME reader**.

#### 1.3.1 Data Models

Message objects model e-mail **messages** and other PIM objects after a business memo: there is a single **message body**, with zero or more **attachments** and zero or more **recipients**. Each Message object has a **message class** property that indicates its type, and an arbitrary collection of properties. Attached messages allow for the nesting of content.

MIME, in contrast, models e-mail messages as a nested set of **MIME entities**, each of which has **headers** and a (possibly empty) body. No entity is distinguished as the message body. The Content-Type header indicates the type of each **body part**; other headers indicate whether a body part is intended as a message body or an attachment. Recipients are modeled by e-mail addresses in certain headers on the top-level body part. Multipart body parts allow for grouping and nesting of content, including attached messages.

The following table shows, at a high level, how the parts of each data model correspond.

MIME	Message object
E-mail address	Recipient
Header	Property
Body part	Message body
Body part	Attachment

At the next level of detail, some problems become apparent. Because the data models do not match exactly, for each format, it becomes more difficult to convert lower-level items that originate in the other format.

One of the challenges in mapping the Message object content to MIME comes from the need to generate human-readable text. Many Message object properties have data types, including **binary large objects (BLOB)**, which do not lend themselves to representation as text. Two solutions are available for these problems:

- 1. Generate a pure MIME message, in which data that does not lend itself to representation in MIME is simply omitted from the MIME representation.
- 2. Generate a **Transport Neutral Encapsulation Format (TNEF)** message, in which data that does not lend itself to representation in MIME is placed in a TNEF body part with a Content-Type of application/ms-TNEF.

Challenges in mapping MIME content to Message objects include distinguishing message body from attachments; analyzing multi-part structures that do not fit the Message object data model; and mapping headers or header parameters that do not have any corresponding property.

Each Message object has a single **charset** (although nested Message objects can have different charsets). MIME, on the other hand, permits the charset of each header and message body to be specified separately.

## 1.4 Relationship to Protocols and Other Structures

Data on the MIME side of the conversion is specified by [RFC2822], [RFC2045] through [RFC2049], and related specifications as listed in section 1.2.1 or as referenced from the specifications themselves. Data on the message object side of the conversion is specified by [MS-OXCMSG], [MS-OXOMSG], [MS-OXOMSG], [MS-OXOCAL], and related specifications as listed in [MS-OXPROTO].

## 1.5 Applicability Statement

Conversion between MIME and message object format is performed in the context of several different protocols. For example:

- Clients and servers perform MIME generation for mail outbound to Simple Mail Transfer Protocol (SMTP).
- Servers perform MIME analysis for mail inbound from SMTP.
- Servers perform MIME generation for message objects that are downloaded via Post Office Protocol – Version 3 (POP3) or Internet Message Access Protocol – Version 4 (IMAP4).
   Clients perform MIME generation for messages that are uploaded via IMAP4.
- Servers perform MIME analysis for message objects that are uploaded via IMAP4. Clients perform MIME analysis for Message objects that are downloaded via POP3 or IMAP4.

#### 1.6 Versioning and Localization

This document covers localization issues in the following area:

Localization: Localization-dependent content is specified in section 2.1.3 and section 2.2.3.

Localization is supported by marking messages with locale and character set information.

#### 1.7 Vendor-Extensible Fields

[RFC2045] and related RFCs define extensibility mechanisms for MIME headers and content types.

[MS-OXPROPS] defines extensibility mechanisms for message object properties and message classes.

## 2 Structures

The bulk of this specification is divided into two symmetrical parts. Section <u>2.1</u> specifies how MIME writers set message object properties to produce the desired MIME data. <u><1></u> Section <u>2.2</u> specifies how MIME readers create MIME to produce a desired message object property or structure.

A wide variety of possible structures exist for MIME messages. One particular structure carries a Transport Neutral Encapsulation Format (TNEF) MIME element, which provides a high level of fidelity to original message object content. All **TNEF messages** have the same structure, as follows:

- At the top level, a MIME entity with a Content-Type of "multipart/mixed" that specifies all address elements, as well as the following two child entities:
  - A MIME entity with a Content-Type of "text/plain", that contains a plain text rendering of the message body.
  - A MIME entity with a Content-Type of "application/ms-tnef" and that contains all attachment content, the Hypertext Markup Language (HTML) or Rich Text Format (RTF) message body, and any message object properties for which no mapping to MIME headers is defined, encoded as specified in [MS-OXTNEF].

Because a TNEF message is a MIME structure, **MIME messages** without a TNEF element are sometimes referred to as "pure MIME" to distinguish them from TNEF messages.

#### 2.1 MIME Generation

This section specifies both conversion to pure MIME and conversion to TNEF from message objects.

When generating a MIME rendering of a message object, whether pure MIME or TNEF, MIME writers retrieve all properties of the message object by issuing one of the following **ROP** sequences (see <a href="MS-OXCROPS">[MS-OXCROPS]</a>):

- RopGetPropertiesList followed by RopGetPropertiesSpecific
- RopGetPropertiesAll

Clients can explicitly request conversion to pure MIME or TNEF by doing one of the following; a MIME writer SHOULD honor such a client request for message format:

- A client can request conversion to pure MIME for all recipients by setting the value of the <u>PidTagSendRichInfo</u> property to FALSE on the message object, and request conversion to TNEF for all recipients by setting the same property value to TRUE.
- A client can request conversion to pure MIME for an individual recipient by setting the value of the <u>PidTagSendRichInfo</u> property to FALSE on that recipient, and request conversion to TNEF for an individual recipient by setting the same property value to TRUE.
- A client can request conversion to pure MIME for an individual one-off recipient by setting the M bit in the one-off EntryID, as specified in [MS-OXCDATA] section 2.2.5.1, and request conversion to TNEF by resetting the same bit.

Similarly, when conversion to pure MIME is requested, clients can explicitly request plain text or HTML message body generation by one of the following means; again, a MIME writer SHOULD honor such a client request for message format:

• A client can request a specific **MIME body** format for all recipients by setting the value of the <a href="PidTagSendInternetEncoding">PidTagSendInternetEncoding</a> property on the message object.

14 / 108

 A client can request a specific MIME body format for an individual recipient by setting the value of the <u>PidTagSendInternetEncoding</u> property on the recipient.

The value of the <u>PidTagSendInternetEncoding</u> property is specified in the following table. The first value is the hexadecimal representation of the property value; the second is its representation in Advanced Backus-Naur Form (ABNF), as specified by <u>[RFC5234]</u>.

PidTagSendInternetEncoding property value (hex, ABNF)	Desired format
0x00060000 %x00.00.06.00	Plain text only
0x000E0000, %x00.00.0E.00	HTML only <2>
0x00160000, %x00.00.16.00	Both plain text and HTML

#### 2.1.1 Address Elements

In general, address elements are generated in pure MIME only and not in TNEF. However, when a TNEF message is generated, all address elements of messages that are included as attachments of the **top-level message** are generated in TNEF only, as specified in <a href="MS-OXTNEF">[MS-OXTNEF]</a>. This is because there is no MIME entity that corresponds to the attached messages; the attached messages are wholly contained in the TNEF.

MIME writers MUST generate e-mail addresses for MIME recipients in compliance with the address requirements specified in [RFC2822]. For example, in cases where a display name is generated in a MIME address header, servers use the encoding specified by [RFC2047] to encode any display name value that has characters that are not allowed in a MIME header per [RFC2822].<3> These addresses are always SMTP addresses. When a client supports other types of e-mail addresses through the PidTagAddressType property, servers SHOULD use Internet Mail Connector Encapsulated Address (IMCEA) encapsulation of the e-mail address to form an SMTP address, as specified in section 2.1.1.8.<4>

Address elements other than recipients, such as From and Sender, are represented in a message object by an **addressee property group** of four properties: display name, address type, e-mail address, and EntryID. In subsequent sections, such properties might be referred to as a group. For example, "The PidTagSentRepresenting property group" includes the following properties: <a href="PidTagSentRepresentingName">PidTagSentRepresentingAddressType</a>, <a href="PidTagSentRepresentingEmailAddress">PidTagSentRepresentingEntryId</a>.

## 2.1.1.1 Recipients

To create a recipient in a MIME recipient header, clients create a message object recipient with either a <a href="PidTagEntryId">PidTagEntryId</a> property or both the <a href="PidTagAddressType">PidTagAddressType</a> and <a href="PidTagEmailAddress">PidTagEmailAddress</a> properties, which suffice to fully represent the recipient's e-mail address type and e-mail address. Clients SHOULD, in addition, set <a href="PidTagAddress">PidTagSmtpAddress</a>, particularly to save the SMTP address when the value of <a href="PidTagAddressType">PidTagAddressType</a> is not SMTP.

Clients MUST set the <u>PidTagRecipientType</u> property value for each recipient as specified by the following table to indicate whether a recipient is a **To recipient**, a **Cc recipient**, or a **Bcc recipient**.

PidTagRecipientType value	Recipient header
0x00000001	То
0x00000002	Сс
0x00000003	Всс

When generating MIME or TNEF, MIME writers SHOULD ignore recipient types other than To, Cc, and Bcc. MIME writers generate one MIME recipient for a Message object recipient that has a value of To, Cc, or Bcc.<5>Each MIME recipient MUST be generated in the header that corresponds to the <a href="https://example.com/PidTagRecipientType">PidTagRecipientType</a> property value, as specified by the <a href="https://example.com/PidTagRecipientType">PidTagRecipientType</a> value table.

Clients SHOULD set the <a href="PidTagDisplayName">PidTagDisplayName</a> property for recipients, where that information is available. MIME writers SHOULD copy the <a href="PidTagDisplayName">PidTagDisplayName</a> property value, when it exists, when generating the display name of an <a href="IRFC2822">IRFC2822</a>] address specification. If the <a href="PidTagDisplayName">PidTagDisplayName</a> property is not assigned, then MIME writers SHOULD NOT generate a value for the display name. MIME writers can encode the display name, as specified in <a href="IRFC2047">IRFC2047</a>], in order to preserve non-ASCII characters.

MIME writers SHOULD generate the angle-address portion (angle-addr) of an ([RFC2822] section 3.4) address specification from addressee properties, used in the following order of preference: PidTagEntryId, PidTagAddressType / PidTagEmailAddress, PidTagSmtpAddress. <6>More specifically, MIME writers SHOULD do the following:

- 1. If <u>PidTagEntryId</u> is present and bytes 4-19 are equal to the <u>MUIDEMSAB universal unique identifier (UUID)</u> value "{%xdc.a7.40.c8.c0.42.10.1a.b4.b9.08.00.2b.2f.e1.82}", it is an <u>address book</u> EntryID. In this case, MIME writers SHOULD look up the address book entry that corresponds to the <u>distinguished name (DN)</u> that is contained in the EntryID, and use the <u>primary SMTP proxy address</u> that is found on the address book entry. Otherwise, continue to step 2. (EntryID format is specified in <u>[MS-OXCDATA]</u>, and the procedure for looking up address book entries is specified in <u>[MS-OXCDATA]</u>.)
- 2. If <a href="PidTagEntryId">PidTagEntryId</a> is present and bytes 4-19 are equal to the <a href="MUIDOOP">MUID value</a> "{%x81.2b.1f.a4.be.a3.10.19.9d.6e.00.dd.01.0f.54.02}", it is a <a href="mailto:one-off EntryID">one-off EntryID</a>. The e-mail type and address are encoded in the EntryID, as specified in [MS-OXCDATA]. If the e-mail type is SMTP, use this e-mail address; otherwise, continue to step 6.
- 3. If <a href="PidTagEntryId">PidTagEntryId</a> is present and bytes 4-19 are some value other than the values that are shown in items 1 and 2, the MIME writer rejects the recipient. If MIME generation is being done for SMTP, a failure Delivery Status Notification (DSN) is generated for that recipient. The format of a failure DSN is specified in <a href="RFC3464">[RFC3464]</a>. The corresponding message object structure is referred to as a non-delivery receipt; its format is specified in <a href="MS-OXOMSG">[MS-OXOMSG]</a>. Otherwise, continue to step 4.
- If both <u>PidTagAddressType</u> and <u>PidTagEmailAddress</u> are present and <u>PidTagAddressType</u> matches SMTP, continue at step 6 by using the value of <u>PidTagEmailAddress</u>. Otherwise, continue to step 5.
- 5. If the PidTagSmtpAddress property is present, use its value. Otherwise, continue to step 6.
- 6. If an e-mail address and **address type** are present, whether obtained from <a href="PidTagAddressType">PidTagAddressType</a> and <a href="PidTagEmailAddress">PidTagEmailAddress</a> or from an EntryID, but the address type does not match SMTP, the MIME writer SHOULD attempt IMCEA encapsulation of the e-mail address, as specified in section 2.1.1.8.

7. Finally, if all of the previous conditions fail, the MIME writer MUST reject the recipient. If MIME generation is being done for outbound SMTP, a failure DSN is generated for that recipient. The format of a failure DSN is specified in [RFC3464]. The corresponding message object structure is referred to as a non-delivery receipt; its format is specified in [MS-OXOMSG].

## 2.1.1.1.1 To and Cc Recipients

To generate a To or Cc MIME header, clients add a recipient to the message object and set the <u>PidTagRecipientType</u> property to the value that corresponds to the individual recipient type, as specified by the <u>PidTagRecipientType</u> value table in section 2.1.1.1.

MIME writers map recipients to the To or Cc MIME headers as requested by clients. An exceptional situation occurs when generating MIME for an attached DSN message. A DSN message is one that has the following <a href="PidTagMessageClass">PidTagMessageClass</a> value:

```
; The most common values are "REPORT.IPM.Note.NDR" and "REPORT.IPM.Note.DR" ReportMsgClass = "REPORT" 1*("." MsgClassToken) (".NDR" / ".DR") MsgClassToken = ALPHA *(ALPHA / DIGIT)
```

In that case, MIME writers ignore the recipients of the attached message and instead populate the To header of the attached message by using the PidTagReceivedRepresenting property group of the attached message (if it exists), or by using the PidTagReceivedBy property group of the attached message.

When generating TNEF, MIME writers MUST NOT generate attRecipTable for the **top-level message** <7>. For attached messages, MIME writers MUST copy all recipients, along with all their properties, into the attRecipTable TNEF attribute in the TNEF body part, as specified in [MS-OXTNEF]. This applies to attached DSN messages as well.

## 2.1.1.1.2 Bcc recipients

To generate a Bcc MIME header, clients add a recipient to the message object and set the <a href="PidTagRecipientType">PidTagRecipientType</a> property value for that recipient to "0x00000003".

When generating a message for outbound submission to SMTP, MIME writers MUST NOT copy Bcc recipients to the MIME Bcc header except for meeting and task messages. This also applies to the MIME Bcc header of attached messages. MIME writers MUST NOT copy Bcc recipients to the TNEF attRecipTable for attached messages.

When generating a message for protocols such as **POP3** and IMAP4, MIME writers SHOULD copy Bcc recipients to the MIME Bcc header. This also applies to the MIME Bcc header of the attached messages. MIME writers SHOULD copy Bcc recipients to the TNEF **recipient table** for attached messages.

## 2.1.1.2 Reply-to

To generate a Reply-To MIME header, clients set the <a href="PidTagReplyRecipientEntries">PidTagReplyRecipientEntries</a> and the <a href="PidTagReplyRecipientNames">PidTagReplyRecipientNames</a> properties to the desired values, as specified in <a href="MS-OXOMSG">[MS-OXOMSG]</a>.

When generating MIME, MIME writers generate a Reply-To MIME header by using the <a href="PidTagReplyRecipientEntries">PidTagReplyRecipientEntries</a> and the <a href="PidTagReplyRecipientNames">PidTagReplyRecipientNames</a> properties. MIME writers SHOULD ignore the <a href="PidTagReplyRecipientNames">PidTagReplyRecipientNames</a> value if the COUNT of names does not match the COUNT of entries in the <a href="PidTagReplyRecipientEntries">PidTagReplyRecipientEntries</a> property. Assuming the counts do match, each entry in the value of the <a href="PidTagReplyRecipientNames">PidTagReplyRecipientNames</a> property maps to one display name, and each EntryID in the value of the <a href="PidTagReplyRecipientEntries">PidTagReplyRecipientEntries</a> property maps to one address, as follows:

17 / 108

[MS-OXCMAIL] — v20100729 RFC2822 and MIME to E-Mail Object Conversion Protocol Specification

Copyright © 2010 Microsoft Corporation.

Release: Thursday, July 29, 2010

- 1. If bytes 4-19 are equal to the MUIDEMSAB UUID value "{%xdc.a7.40.c8.c0.42.10.1a.b4.b9.08.00.2b.2f.e1.82}", it is an address book EntryID. In this case, the MIME writer SHOULD look up the address book entry that corresponds to the DN that is contained in the EntryID, and use its primary SMTP proxy address.
- 2. If bytes 4-19 are equal to the MUIDOOP UUID value "{%x81.2b.1f.a4.be.a3.10.19.9d.6e.00.dd.01.0f.54.02}", it is a one-off EntryID. The e-mail type and address are encoded in the EntryID and SHOULD be extracted. If the e-mail type is SMTP, the e-mail address SHOULD be used as is; otherwise, the address MUST be IMCEA -encapsulated, as specified in section 2.1.1.8.

When generating TNEF, MIME writers SHOULD also copy the values of the <a href="PidTagReplyRecipientEntries">PidTagReplyRecipientEntries</a> and the <a href="PidTagReplyRecipientNames">PidTagReplyRecipientNames</a> properties to the attMsgProps attribute in the TNEF body part, as specified in <a href="[MS-OXTNEF]">[MS-OXTNEF]</a>.<a href="RecipientNames">RecipientNames</a> properties to the attMsgProps attribute in the TNEF body part, as specified in <a href="[MS-OXTNEF]">[MS-OXTNEF]</a>.<a href="RecipientNames">RecipientNames</a> properties to the attMsgProps attribute in the TNEF body part, as specified in <a href="[MS-OXTNEF]">[MS-OXTNEF]</a>.<a href="RecipientNames">RecipientNames</a> properties to the attMsgProps attribute in the TNEF body part, as specified in <a href="[MS-OXTNEF]">[MS-OXTNEF]</a>.<a href="RecipientNames">RecipientNames</a> properties to the attMsgProps attribute in the TNEF body part, as specified in <a href="[MS-OXTNEF]</a>.

## 2.1.1.3 From

To generate a From MIME header, clients set the **PidTagSentRepresenting** property group.

When generating MIME, MIME writers generate a From header by using the values of the **PidTagSentRepresenting** property group. The order of preference in that property group is as specified in section 2.1.1.1.

When generating TNEF, MIME writers SHOULD also copy the values of the **PidTagSentRepresenting** property group to **attSentFor** and **attMsgProps** in the TNEF body part, as specified in [MS-OXTNEF].<9>

#### 2.1.1.4 Sender

To generate a Sender MIME header, clients set the value of the <a href="PidTagSender">PidTagSender</a> property group.

MIME writers generate a Sender header by using the values of the <a href="PidTagSender">PidTagSender</a> property group. The order of preference in that property group is as specified in section <a href="2.1.1.1">2.1.1</a>. MIME writers SHOULD NOT generate the Sender header if the <a href="PidTagSender">PidTagSender</a> property group and the <a href="PidTagSentRepresenting">PidTagSentRepresenting</a> property group represent the same user.<10>

When generating TNEF, MIME writers SHOULD also copy the values of the <a href="PidTagSender">PidTagSender</a> property group to attFrom and attMsgProps in the TNEF body part, as specified in <a href="MS-OXTNEF">[MS-OXTNEF]</a>.<a href="MS-OXTNEF"><11></a>

#### 2.1.1.5 Return Receipt

To generate a (non-standard) Return-Receipt-To header, protocol clients set the <a href="PidTagOriginatorDeliveryReportRequested">PidTagOriginatorDeliveryReportRequested</a> property to TRUE and also set the <a href="PidTagSentRepresenting">PidTagSentRepresenting</a> property group to the desired values.

MIME writers check the <u>PidTagOriginatorDeliveryReportRequested</u> property value first. If the property is not set or the value is FALSE, MIME writers MUST NOT generate the Return-Receipt-To header.

If the <a href="PidTagOriginatorDeliveryReportRequested">PidTagSentRepresenting</a> property group is set, MIME writers MUST copy the <a href="PidTagSentRepresenting">PidTagSentRepresenting</a> property group to the Return-Receipt-To header. If any of these three conditions are not met, MIME writers MUST NOT copy the <a href="PidTagSentRepresenting">PidTagSentRepresenting</a> property group to the Return-Receipt-To header.

When generating TNEF, MIME writers SHOULD copy the values of the <a href="PidTagOriginatorDeliveryReportRequested">PidTagOriginatorDeliveryReportRequested</a> and the <a href="PidTagSentRepresenting">PidTagSentRepresenting</a> property group to attMsgProps in the TNEF body part, as specified in <a href="[MS-OXTNEF]">[MS-OXTNEF]</a> <12>.

## 2.1.1.6 Read Receipt

To generate a Disposition-Notification-To MIME header, protocol clients set the <a href="PidTagReadReceiptRequested">PidTagReadReceiptRequested</a> property to TRUE and also set either the PidTagReadReceipt property group or the <a href="PidTagSentRepresenting">PidTagSentRepresenting</a> property group to the desired values.

MIME writers check the <u>PidTagReadReceiptRequested</u> property value first. If the property is not set or the value is FALSE, MIME writers MUST NOT generate the Disposition-Notification-To header.

If the <u>PidTagReadReceiptRequested</u> property is set and its value is TRUE, MIME writers generate the Disposition-Notification-To header from the **PidTagReadReceipt** property group, if that property group is set. The order of preference in that property group is as specified in section <u>2.1.1.1</u>. If the **PidTagReadReceipt** property group is not set, protocol servers SHOULD generate the Disposition-Notification-To header from the **PidTagSentRepresenting** property group.

MIME writers MUST generate the Disposition-Notification-To MIME header as specified in [RFC3798].

When generating TNEF, MIME writers SHOULD also copy the values of the <a href="PidTagReadReceiptRequested">PidTagReadReceiptRequested</a>, the <a href="PidTagReadReceipt">PidTagReadReceipt</a>, and the <a href="PidTagSentRepresenting">PidTagSentRepresenting</a> groups of properties to attMsgProps in the TNEF body part, as specified in <a href="MS-OXTNEF">[MS-OXTNEF]</a>.<a href="13"><13</a>>

## 2.1.1.7 Directory Lookups

Clients SHOULD specify the primary SMTP proxy address or the address book (EX) proxy address in all address elements of a message. But clients can use any proxy address. MIME writers SHOULD perform a lookup on the proxy address in the address book directory, as specified in <a href="MS-OXOABK">[MS-OXOABK</a>]. If a matching address book entry is found, a MIME writer SHOULD substitute its primary SMTP proxy address for the address specified by the client.

#### 2.1.1.8 IMCEA Encapsulation

When no SMTP proxy address is available for an address element, protocol servers SHOULD encapsulate any other address type to produce the required SMTP address, using the Internet Mail Connector Encapsulated Address (IMCEA) encapsulation mechanism  $\leq 14 >$ . The **domain** part of the encapsulated SMTP address SHOULD be the MIME writer's local domain, or another domain that "knows" how to de-encapsulate and deliver to the encapsulated address.

The IMCEA encapsulation mechanism is defined for the address types listed in the following table.

Address Type	Value of PidTagAddressType or related property
Address Book	"EX"
Facsimile	"FAX"
X.400	"X400"

```
Encapsulated-address = "IMCEA" address-type "-" encoded-address "@" domain
address-type = *VCHAR
domain = dot-atom-text; see [RFC2822] section 3.2.4 for the definition.
encoded-address = * (Escaped-chars/ Normal-chars)
```

19 / 108

[MS-OXCMAIL] — v20100729 RFC2822 and MIME to E-Mail Object Conversion Protocol Specification

Copyright © 2010 Microsoft Corporation.

Release: Thursday, July 29, 2010

```
Escaped-chars = (ESCSLASH / ESCCHARS)
; Encoded form for "/" (%x2F) is "_"
ESCSLASH = %x5F
; All OCTETS not ALPHA, DIGIT, or in "-=/"
; These are a "+" and the two hex digits of the OCTET's value.
ESCCHARS = "+" 2 (HEXDIG)
; All other characters
Normal-chars= (ALPHA / DIGIT / HYPHEN / EQUALSIGN)
HYPHEN = %x2D
EQUALSIGN = %x3D
```

Encapsulated addresses MUST NOT include line breaks, and therefore can require longer line lengths than those recommended by [RFC2822] < 15 > < 16 >.

## 2.1.1.9 PidTagAddressType

The value of <u>PidTagAddressType</u> is a string that names the messaging system that the address is destined for. It is used to assign responsibility for an e-mail address to the right transport provider. The string value provided by <u>PidTagAddressType</u> contains only uppercase alphabetic characters from "A" through "Z", and the numbers from "0" through "9". The value of <u>PidTagAddressType</u> is also used to designate the correct format for the e-mail address itself, <u>PidTagEmailAddress</u>.

If a client tries to compose a message to a user whose address type is not in the server's list of known address types, the message will produce a **non-delivery report (NDR)** unless the client itself, acting as the message transfer agent, is able to deliver the message by using an alternate transport that bypasses the server.

The following table lists the address types that are known at this time. The common address types include "EX", "SMTP", "X400", and "X500".

Messaging system	PidTagAddressType value
Microsoft Exchange Server	"EX"
Internet	"SMTP"
X.400 Message Handling System	"X400"
X.500 Directory Services	"X500"

#### 2.1.2 Envelope Elements

Many message object properties that map to MIME headers have string values. Unless otherwise specified, the string values are simply copied from the property to the header. When MIME writers generate MIME header values, the encoding specified in <a href="[RFC2047]">[RFC2047]</a> MUST be used where necessary to encode Unicode characters.

Likewise, unless otherwise specified, when a MIME message with a TNEF body part is being generated, all message object properties SHOULD be copied to the **attMsgProps** attribute of the TNEF body part, even if there is also a corresponding MIME header. <17>

20 / 108

## 2.1.2.1 Message Class

When generating TNEF, MIME writers copy the value of the <a href="PidTagMessageClass">PidTagMessageClass</a> property to attMsgProps in the TNEF body part, as specified in <a href="MS-OXTNEF">[MS-OXTNEF]</a>. In addition, MIME writers SHOULD map the value of the <a href="PidTagMessageClass">PidTagMessageClass</a> property to the attMessageClass attribute, as specified in <a href="MS-OXTNEF">[MS-OXTNEF]</a>.

When generating pure MIME, the value of <a href="PidTagMessageClass">PidTagMessageClass</a> SHOULD NOT be copied to MIME messages. Instead, its value is reflected in the structure of the MIME message, as specified in the following table. The MIME structure is indicated by listing the value of the Content-Type header, indented according to how the MIME entities are nested.

PidTagMessageClass value	MIME structure
"IPM.Note.SMIME.MultipartSigned", or begins with "IPM.InfoPathForm." and ends with ".SMIME.MultipartSigned"	Multipart/signed, as specified in [RFC5751] and [MS-OXOSMIME].
"IPM.Note.SMIME", or begins with "IPM.InfoPathForm." and ends with ".SMIME"	Application/pkcs7-MIME, as specified in [RFC5751] and [MS-OXOSMIME].
"REPORT.IPM.Note.DR" or  "REPORT.IPM.Note.NDR" (other values MAY be substituted for "IPM.Note")	As specified in [RFC3464]: multipart/report text/HTML message/delivery-status <original message="" structure=""></original>
"REPORT.IPM.Note.IPNRN" or "REPORT.IPM.Note.IPNNRN" (other values MAY be substituted for "IPM.Note")	As specified in [RFC3798]: multipart/report text/HTML Message/disposition-notification
Begins with "IPM.Appointment."	Text/calendar, as specified in [RFC2445] and [MS-OXCICAL].<18>
Begins with "IPM.Schedule.Meeting."	Content mapped to text/calendar, as specified in <a href="[RFC2445">[RFC2445]</a> and [MS-OXCICAL]. <b>Top-level message</b> structure is multipart/alternative or multipart/mixed, depending on the presence and type of message body and attachments. For details, see section <a href="2.1.3">2.1.3</a> .
"IPM.Note" or any other value	Text/plain, text/HTML, multipart/alternative, multipart/related (specified in <a href="[RFC2387]">[RFC2387]</a> ), or multipart/mixed, depending on the presence and type of message body and attachments. For details, see section <a href="2.1.3">2.1.3</a> .

#### 2.1.2.2 Content Class

MIME writers SHOULD generate the following values for a Content-class header, based on the value of the  $\frac{\text{PidTagMessageClass}}{\text{PidTagMessageClass}}$  property. < 19>

PidTagMessageClass value	Content-class header value
"IPM.Note.Microsoft.Fax"	"fax"
"IPM.Note.Microsoft.Fax.CA"	"fax-ca" <u>&lt;20&gt;</u>
"IPM.Note.Microsoft.Missed.Voice"	"missedcall"
"IPM.Note.Microsoft. Conversation.Voice"	"voice-uc"
"IPM.Note.Microsoft.Voicemail.UM.CA"	"voice-ca"<21>
"IPM.Note.Microsoft.Voicemail.UM"	"voice"
PidTagMessageClass value begins with	Content-class header value
"IPM.Note.Custom."	"urn:content-class:custom.", followed by the value of the <u>PidTagMessageClass</u> property with the "IPM.Note.Custom." prefix removed.
"IPM.InfoPathForm."	If the <u>PidLidInfoPathFormName</u> property has some value, the Content-class header SHOULD be generated with the value of "InfoPathForm.", followed by a string, which is generated as follows:
	MIME writers SHOULD take the value of the <a href="PidTagMessageClass">PidTagMessageClass</a> property, and removes the "IPM.InfoPathForm." prefix.
	If the remaining string contains a '.' symbol, the value SHOULD be truncated before the period '.'.
	The value of the <a href="PidLidInfoPathFormName">PidLidInfoPathFormName</a> property SHOULD be appended to this string, preceded by a '.' character.

If the MIME writer was unable to generate a value for the Content-class MIME header based on the value of the <a href="PidTagMessageClass">PidTagMessageClass</a> property, it SHOULD look up the value of the <a href="PidNameContentClass">PidNameContentClass</a> property. If this property has a value, that value SHOULD be used as the value of the Content-class header; otherwise, a header SHOULD NOT be generated.

#### 2.1.2.3 Unified Messaging Properties

To generate an X-CallingTelephoneNumber header, <22> clients SHOULD set the value of the <a href="PidTagSenderTelephoneNumber">PidTagSenderTelephoneNumber</a> property to the desired value. They MAY instead use <a href="PidNameXSenderTelephoneNumber">PidNameXSenderTelephoneNumber</a>. MIME writers SHOULD copy either property to the X-CallingTelephoneNumber header, preferring <a href="PidTagSenderTelephoneNumber">PidTagSenderTelephoneNumber</a>. <23> <24>

To generate an X-VoiceMessageDuration header, clients SHOULD set the value of the <a href="PidTagVoiceMessageDuration">PidTagVoiceMessageDuration</a> property to the desired value. They MAY instead use <a href="PidNameXVoiceMessageDuration">PidNameXVoiceMessageDuration</a>. MIME writers SHOULD map either property to the X-VoiceMessageDuration header, preferring <a href="PidTagVoiceMessageDuration">PidTagVoiceMessageDuration</a>. <a href="PidTagVoiceMessageDuration">PidTagVoiceMessageDuration</a>. <a href="PidTagVoiceMessageDuration">PidTagVoiceMessageDuration</a> property is a positive valued <a href="PtypInteger32">PtypInteger32</a> and is formatted as a decimal string in the header without sign or separator characters.

To generate an X-VoiceMessageSenderName header, clients SHOULD set the value of the <a href="PidTagVoiceMessageSenderName">PidTagVoiceMessageSenderName</a> property to the desired value. They MAY instead use <a href="PidNameXVoiceMessageSenderName">PidNameXVoiceMessageSenderName</a>. MIME writers SHOULD copy either property to the X-VoiceMessageSenderName header, preferring <a href="PidTagVoiceMessageSenderName">PidTagVoiceMessageSenderName</a>. <27> <28>

To generate an X-FaxNumberOfPages header, clients SHOULD set the value of the <a href="PidTagFaxNumberOfPages">PidTagFaxNumberOfPages</a> property to the desired value. They MAY instead use <a href="PidNameXFaxNumberOfPages">PidNameXFaxNumberOfPages</a>. MIME writers SHOULD map either property to the X-FaxNumberOfPages header, preferring <a href="PidTagFaxNumberOfPages">PidTagFaxNumberOfPages</a>. <a href="PidTagFaxNumberOfPages">PidTagFaxNumberOfPages</a> and is formatted as a decimal string in the header without sign or separator characters.

To generate an X-AttachmentOrder header, clients SHOULD set the value of the <a href="PidTagVoiceMessageAttachmentOrder">PidTagVoiceMessageAttachmentOrder</a> property to the desired value. They MAY instead use <a href="PidNameXVoiceMessageAttachmentOrder">PidNameXVoiceMessageAttachmentOrder</a>. MIME writers SHOULD copy either property to the X-AttachmentOrder header, preferring <a href="PidTagVoiceMessageAttachmentOrder">PidTagVoiceMessageAttachmentOrder</a>. <a href="Red PidTagVoiceMessageAttachmentOrder">Red PidTagVoiceMessageAttachmentOrder</a>. <a href="Red PidTagVoiceMessageAttachmentOrder">Red PidTagVoiceMessageAttachmentOrder</a>.

To generate an X-CallID header, clients SHOULD set the value of the <a href="PidTagCallId">PidTagCallId</a> property to the desired value. They MAY instead use <a href="PidNameXCallId">PidNameXCallId</a>. MIME writers SHOULD copy either property to the X-CallID header, preferring <a href="PidTagCallId">PidTagCallId</a>. <a href="PidTagCallId">33</a> <a href="PidTagCallId</a>.

#### 2.1.2.4 Arbitrary MIME Headers

To generate an arbitrary header on a MIME message, a client creates a named property in the **PS\_INTERNET\_HEADERS property set**, with the **property name** equal to the header name and the data type equal to string. The value of this property is set to the desired MIME header value.

MIME writers use the name and value of such a property to create a header on the generated MIME message with the corresponding name and value. If necessary, MIME writers encode the header value as specified in <a href="[RFC2047].<35">[RFC2047].<35</a> But MIME writers MUST NOT create such a header if a different Message object property is already mapped to the same header, or if the header name begins with one of the reserved name prefixes "X-Microsoft-Exchange-Organization" or "X-Microsoft-Exchange-Forest".<36>

## 2.1.2.5 Importance

To generate an Importance header, a client sets the value of the <a href="PidTagImportance">PidTagImportance</a> property as specified in the following table.

PidTagImportance value	Importance header value
0×00000000	Low
0x00000001	Normal
0x00000002	High

MIME writers MUST map the value of the <a href="PidTagImportance">PidTagImportance</a> property to the Importance header, as specified in the table. MIME writers MAY generate no Importance header for a <a href="PidTagImportance">PidTagImportance</a> value of 1 (normal) or for values other than 0, 1, or 2.

When generating TNEF, MIME writers also copy the value of the <u>PidTagImportance</u> property to the attPriority and attMsgProps attributes, as specified in <u>[MS-OXTNEF]</u>.

## 2.1.2.6 Sensitivity

To generate a Sensitivity header, a client sets the value of the <u>PidTagSensitivity</u> property as specified in the following table.

23 / 108

PidTagSensitivity value	Sensitivity header value
0×00000000	Normal
0x00000001	Personal
0x00000002	Private
0x00000003	Company-Confidential

MIME writers MUST map the value of the <u>PidTagSensitivity</u> property to the Sensitivity header, as specified in the table. MIME writers MAY generate no Sensitivity header value for a <u>PidTagSensitivity</u> value of 0 (normal) or for values other than 0, 1, 2, or 3.

When generating TNEF, MIME writers also copy the value of the <u>PidTagSensitivity</u> property to the attMsgProps attribute, as specified in <u>[MS-OXTNEF]</u>.

#### 2.1.2.7 Sent Time

To generate a Date header, clients set the value of <a href="PidTagClientSubmitTime">PidTagClientSubmitTime</a> to the desired value. The property value is expressed in **Coordinated Universal Time (UTC)**.

MIME writers copy the value of the <a href="PidTagClientSubmitTime">PidTagClientSubmitTime</a> property to the Date header, formatting it as specified by <a href="[RFC2822">[RFC2822]</a>. MIME writers SHOULD include hours, minutes, and seconds in the generated Date header value. MIME writers MAY convert the date and time value from UTC to another time zone of their choice.

If no value is specified for <u>PidTagClientSubmitTime</u> when a message is submitted to SMTP, MIME writers SHOULD generate a Date header with a value of the current time.

When generating TNEF, MIME writers SHOULD also copy the value of the <a href="PidTagClientSubmitTime">PidTagClientSubmitTime</a> property to the attDateSent and attMsgProps attributes, as specified in <a href="MS-OXTNEF].<37></a>

## 2.1.2.8 **Subject**

To generate a Subject header, clients SHOULD set the <a href="PidTagSubjectPrefix">PidTagSubjectPrefix</a> and <a href="PidTagSubject">PidTagSubject</a> properties on the message object. Clients MAY set the <a href="PidTagSubject">PidTagSubject</a> property instead, but in that case, the separation of subject from subject prefix is vulnerable to limitations of the server's parsing procedure, which is specified in section <a href="2.2.2.6.1">2.2.2.6.1</a>. Subject property values SHOULD NOT contain line breaks.

MIME writers SHOULD generate the Subject header by combining the values of the PidTagSubjectPrefix and PidTagNormalizedSubject properties.<38>

If those two properties are not available, MIME writers MUST copy the value of the <a href="PidTagSubject">PidTagSubject</a> property to the Subject header. MIME writers MAY truncate the subject value; a typical size limit is the first 255 characters. The property value SHOULD NOT be truncated in the middle of a multibyte character.

When generating TNEF, MIME writers SHOULD also copy the message subject (however it is obtained) to the attSubject and attMsgProps attributes, as specified in <a href="MS-OXTNEF].<39">[MS-OXTNEF].<39</a> MIME writers SHOULD also copy the <a href="PidTagSubjectPrefix">PidTagSubjectPrefix</a> and <a href="PidTagNormalizedSubject">PidTagNormalizedSubject</a> properties, with their values, to the **attMsgProps** attribute.

#### 2.1.2.9 Conversation Topic

To generate a Thread-Topic header, clients set the value of the <a href="PidTagConversationTopic">PidTagConversationTopic</a> property to the desired value. Clients SHOULD set this property to the same value as <a href="PidTagNormalizedSubject">PidTagNormalizedSubject</a>, with any subject prefix removed, as specified in section 2.2.2.6.1.

MIME writers copy the value of the <a href="PidTagConversationTopic">PidTagConversationTopic</a> property to the Thread-Topic header.

#### 2.1.2.10 Conversation Index

To generate a Thread-Index header, clients set the value of the <a href="PidTagConversationIndex">PidTagConversationIndex</a> property to the desired value, as specified in <a href="MS-OXOMSG">[MS-OXOMSG]</a>.

MIME writers copy the value of the <a href="PidTagConversationIndex">PidTagConversationIndex</a> property to the Thread-Index header. The **property type** is binary; the value is encoded using **base64 encoding**, as specified in <a href="[RFC2045]">[RFC2045]</a>.

## 2.1.2.11 Message ID

MIME writers SHOULD copy the value of the <u>PidTagInternetMessageId</u> property to the Message-ID header.<u><40></u> If no value is specified for <u>PidTagInternetMessageId</u> when a message is submitted to SMTP, MIME writers SHOULD generate a value as specified in <u>[RFC2822]</u>.

Clients SHOULD NOT set the <u>PidTagInternetMessageId</u> property when submitting a message via **remote procedure call (RPC)**. As specified in <u>[RFC2822]</u>, the value of message-ID is unique, and for this reason it is normally assigned by servers. Servers MAY overwrite <u>PidTagInternetMessageId</u> from a client before submitting the message to SMTP.

Once set, the value of the message-ID header and the corresponding property value, <a href="PidTagInternetMessageId">PidTagInternetMessageId</a>, SHOULD remain constant. MIME writers SHOULD NOT overwrite the value of <a href="PidTagInternetMessageId">PidTagInternetMessageId</a> when generating MIME for protocols such as POP/IMAP.

#### 2.1.2.12 References

To generate a References header, clients set the value of the <a href="PidTagInternetReferences">PidTagInternetReferences</a> property to the desired value.

MIME writers copy the value of the <a href="PidTagInternetReferences">PidTagInternetReferences</a> property to the References header.

## 2.1.2.13 Categories

To generate a Keywords header, clients set the value of the <u>PidNameKeywords</u> property to the desired values. The type of <u>PidNameKeywords</u> is multiple strings; each category SHOULD be mapped to a single keyword.

MIME writers SHOULD copy each sub-value of the <u>PidNameKeywords</u> property to a separate keyword in the Keywords header, with a comma (U+002C) and space (U+0020) separating each keyword. MIME writers can drop the <u>PidNameKeywords</u> instead of copying it to the Keywords header, to avoid conflict among different sets of categories in different organizations.

## 2.1.2.14 In-Reply-To Message ID

To generate an In-Reply-To header, clients set the value of the <a href="PidTagInReplyToId">PidTagInReplyToId</a> property to the desired value.

MIME writers copy the value of the <a href="PidTagInReplyToId">PidTagInReplyToId</a> property to the In-Reply-To header.<a href="PidTagInReplyToId">41></a>

25 / 108

[MS-OXCMAIL] — v20100729 RFC2822 and MIME to E-Mail Object Conversion Protocol Specification

Copyright © 2010 Microsoft Corporation.

Release: Thursday, July 29, 2010

## 2.1.2.15 List Server Properties

To generate a List-Help header, clients set the value of the <a href="PidTagListHelp">PidTagListHelp</a> property to the desired value.

MIME writers copy the value of the PidTaqListHelp property to the List-Help header.

To generate a List-Subscribe header, clients set the value of the <a href="PidTagListSubscribe">PidTagListSubscribe</a> property to the desired value.

MIME writers copy the value of the PidTagListSubscribe property to the List-Subscribe header.

To generate a List-Unsubscribe header, clients set the value of the <a href="PidTagListUnsubscribe">PidTagListUnsubscribe</a> property to the desired value.

MIME writers copy the value of the PidTagListUnsubscribe property to the List-Unsubscribe header.

The List-Help, List-Subscribe, and List-Unsubscribe headers are specified in [RFC2369].

#### 2.1.2.16 Language Properties

To generate an [RFC3282] Accept-Language header, clients set the value of the PidNameAcceptLanguage property to the desired value.

MIME writers SHOULD copy the value of the <a href="PidNameAcceptLanguage">PidNameAcceptLanguage</a> property to the Accept-Language header.<a href="Missing">42><43></a> If the <a href="PidNameAcceptLanguage">PidNameAcceptLanguage</a> property is missing, MIME writers SHOULD identify the acceptable locales of the sender's <a href="mailbox">mailbox</a> and write the corresponding language tag, as specified by <a href="mailbox">[RFC4646]</a>, as the value of the Accept-Language header.

To generate an <a href="IRFC3282">[RFC3282]</a> Content-Language header, clients set the value of the <a href="PidTagMessageLocaleId">PidTagMessageLocaleId</a> property to the desired locale ID.</a> <a href="#">44></a>

MIME writers use the value of the <u>PidTagMessageLocaleId</u> property to write the Content-Language header. The value of <u>PidTagMessageLocaleId</u> is an LCID (a 32-bit integer value), but the header value is a language tag, as specified by <u>[RFC4646]</u>. Mapping between LCID and language tag is done as specified in <u>[MS-LCID]</u>.

#### 2.1.2.17 Classification Properties

To generate headers related to message classification, clients set the value of the <u>PidLidClassified</u> property to TRUE and the following properties to their desired values: <u>PidLidClassification</u>, <u>PidLidClassificationDescription</u>, <u>PidLidClassificationGuid</u>, and <u>PidLidClassificationKeep</u>.

When the value of the <u>PidLidClassified</u> property is TRUE, MIME writers SHOULD copy all classification property values to their corresponding headers, as specified in the following table. <45><46> If the value of <u>PidLidClassified</u> is FALSE, then no value is written for any of the five headers listed in the following table.

Classification property	Classification header	Property value mapping
<u>PidLidClassified</u>	X-Microsoft-Classified	TRUE maps to "true".  If the value of <u>PidLidClassified</u> is FALSE, then there is no header.
<u>PidLidClassificationKeep</u>	X-Microsoft-	TRUE maps to "true".

Classification property	Classification header	Property value mapping
	ClassKeep	FALSE maps to no header.
PidLidClassification	X-Microsoft- Classification	No mapping. The string value is copied directly.
PidLidClassificationDescription	X-Microsoft- ClassDesc	No mapping. The string value is copied directly.
PidLidClassificationGuid	X-Microsoft-ClassID	No mapping. The string value is copied directly.

## 2.1.2.18 Payload Properties

To generate an X-Payload-Provider-GUID header, clients set the value of the <a href="PidTagAttachPayloadProviderGuidString">PidTagAttachPayloadProviderGuidString</a> property to the desired value.<a href="PidTagAttachPayloadProviderGuidString">PidTagAttachPayloadProviderGuidString</a> property to the desired value.

MIME writers SHOULD copy the value of the  $\frac{PidTagAttachPayloadProviderGuidString}{AttachPayloadProviderGuidString}$  property to the X-Payload-Provider-GUID header.  $\frac{48}{49}$ 

To generate an X-Payload-Class header, clients set the value of the <a href="PidTagAttachPayloadClass">PidTagAttachPayloadClass</a> property to the desired value.

MIME writers SHOULD copy the value of the  $\underline{PidTagAttachPayloadClass}$  property to the X-Payload-Class header.  $\underline{<51><52><53>}$ 

## 2.1.2.19 Has Attach

To generate an X-MS-HasAttach header, clients MUST add at least one attachment to the **attachment table** of the message object.

When the message object's attachment table contains at least one attachment, MIME writers SHOULD generate an X-MS-HasAttach header with a value of "Yes". <54> When the message object's attachment table is empty, MIME writers generate an X-MS-HasAttach header with no value.

#### 2.1.2.20 Auto Response Suppress

To generate an X-Auto-Response-Suppress header, clients set the value of the <a href="PidTagAutoResponseSuppress">PidTagAutoResponseSuppress</a> property to its desired value.

When the <a href="PidTagAutoResponseSuppress">PidTagAutoResponseSuppress</a> property has a value of 0 (zero) or -1, MIME writers SHOULD map its value to the X-Auto-Response-Suppress header as shown in the following table. <a href="State-155">State-155</a> <a href="State-155">S

PidTagAutoResponseSuppress property value	X-Auto-Response-Suppress header value
0	"None"
-1	"All"

When the <u>PidTagAutoResponseSuppress</u> property has a value other than 0 (zero) or -1, MIME writers MUST construct the value of the X-Auto-Response-Suppress header as follows: For each bit of the value of <u>PidTagAutoResponseSuppress</u> that is set (left-hand column), append the string in the

center column to the header value. If the header value was nonempty, append a comma (U+0032) and space (U+0020) before the new value.

PidTagAutoResponseSuppress property value	X-Auto-Response- Suppress header value	Description
0x00000001	"DR"	Suppress delivery reports from transport.
0x00000002	"NDR"	Suppress non-delivery reports from transport.
0×00000004	"RN"	Suppress read notifications from receiving client.
0x00000008	"NRN"	Suppress non-read notifications from receiving client.
0x00000010	"OOF"	Suppress <b>Out of Office (OOF)</b> notifications.
0x000000020	"AutoReply"	Suppress auto-reply messages other than OOF notifications.

For example, if the value of  $\underline{\text{PidTagAutoResponseSuppress}}$  is 0x000C, the header MUST be written as:

X-Auto-Response-Suppress: RN, NRN

(Note: The order of these values in the header is not important.)

#### 2.1.2.21 Is Auto Forwarded

To generate an X-MS-Exchange-Organization-AutoForwarded header, clients set the value of the PidTagAutoForwarded property to TRUE.

If the value of the  $\underline{\text{PidTagAutoForwarded}}$  property is TRUE, MIME writers SHOULD generate the following header:  $\underline{<57><58>}$ 

 ${\tt X-MS-Exchange-Organization-AutoForwarded:}\ {\tt true}$ 

If the property is absent or the property value is false, a header SHOULD NOT be generated.

#### 2.1.2.22 Sender Id Status

To generate an X-MS-Exchange-Organization-SenderIdResult header, clients set the value of the <a href="PidTagSenderIdStatus">PidTagSenderIdStatus</a> property to its desired value.

MIME writers SHOULD copy the value of the <a href="PidTagSenderIdStatus">PidTagSenderIdStatus</a> property, which is a PtypInteger32, to the X-MS-Exchange-Organization-SenderIdResult header, formatting it as a string, without separator characters. <a href="SenderIdResult">SenderIdResult</a> header, formatting it as a string, without separator characters. <a href="SenderIdResult">SenderIdResult</a> header, formatting it as a string, without separator characters.

## 2.1.2.23 Purported Sender Domain

To generate an X-MS-Exchange-Organization-PRD header, clients set the value of the <a href="PidTagPurportedSenderDomain">PidTagPurportedSenderDomain</a> property to its desired value.

MIME writers SHOULD copy the value of the <a href="PidTagPurportedSenderDomain">PidTagPurportedSenderDomain</a> property to the X-MS-Exchange-Organization-PRD header.<a href="Sead-8-2">Sead-8-2</a> exchange-Organization-PRD header.</a>

## 2.1.2.24 Spam Confidence Level

To generate an X-MS-Exchange-Organization-SCL header, MIME writers set the value of the <a href="PidTagContentFilterSpamConfidenceLevel">PidTagContentFilterSpamConfidenceLevel</a> property to its desired value in the range "-1" to "10". The value of "-1" indicates the message is from a trusted sender and is never treated as **spam**. Values "0" through "10" indicate the confidence levels calculated from the message content, as specified in <a href="MS-OXCSPAM">[MS-OXCSPAM]</a>.

MIME writers SHOULD copy the value of the <a href="PidTagContentFilterSpamConfidenceLevel">PidTagContentFilterSpamConfidenceLevel</a> property, which is a PtypInteger32, to the X-MS-Exchange-Organization-SCL header, formatting it as a decimal numeric string without separator characters. <a href="#section-1609"><63><64></a>

## 2.1.2.25 Flag Request

To generate an X-Message-Flag header, clients set the value of the <u>PidLidFlagRequest</u> property to its desired value.

MIME writers copy the value of the PidLidFlagRequest property to the X-Message-Flag header.

## 2.1.2.26 TNEF Correlation Key

When creating a new TNEF message, MIME writers choose a unique key relating the TNEF body part to its parent message. (MIME writers SHOULD use the value of <a href="PidTagInternetMessageId">PidTagInternetMessageId</a> for this purpose.) The chosen value MUST be written in two places:

As the value of the X-MS-TNEF-Correlator header on the MIME message.

As the value of PidTagTnefCorrelationKey in the attMsgProps attribute of the TNEF body part itself.

This pair of values SHOULD be used by MIME writers to validate that the **top-level message** and its TNEF body part do, in fact, belong to each other, and are not (for example) the result of a non-TNEF-aware **Mail User Agent (MUA)** forwarding a message with an attached TNEF body part and retaining the attachment.

#### 2.1.2.27 Received Headers

MIME writers SHOULD, under certain circumstances, copy all Received headers from <a href="PidTagTransportMessageHeaders">PidTagTransportMessageHeaders</a> to the generated MIME header. MIME writers MUST NOT copy Received headers to a MIME message that is bound for SMTP, but SHOULD copy the Received headers to a MIME message that is bound for POP3 or IMAP4.

Clients SHOULD NOT set the value of <u>PidTagTransportMessageHeaders</u>. This property value SHOULD be set only upon delivery of a message from SMTP, in which case it SHOULD be set to the MIME message header.<a href="mailto:</a>

## 2.1.2.28 ReplyBy Time

To generate a Reply-By header, clients set the <a href="PidTagReplyTime">PidTagReplyTime</a> property to the date and time by which a reply is requested. Clients also MUST set the <a href="PidLidFlagRequest">PidLidFlagRequest</a> property, as specified in section <a href="2.1.2.25">2.1.2.25</a>, to any non-empty string value. If PidLidFlagRequest is not set, the Reply-By header will not be generated.

MIME writers copy the value of the PidTagReplyTime property to the Reply-By header. <66>

#### 2.1.2.29 Content-ID

To generate the Content-ID header, clients set the <a href="PidTagBodyContentId">PidTagBodyContentId</a> property to the desired string value.

#### 2.1.2.30 XRef

To generate an XRef header, clients set a named custom property in the PS\_INTERNET\_HEADERS property set with a property name of "XRef" and with the desired header value. Setting a value in the PS\_INTERNET\_HEADERS property set is specified in section <u>2.2.2.29</u>.

The XRef header maps to the PidNameCrossReference property, as specified in section 2.2.2.27.

## 2.1.3 Body Text

When generating pure MIME, MIME writers generate a single MIME entity for the message body, and it MUST be the first entity generated. (For message objects without attachments, it SHOULD be the only MIME entity generated.) The MIME entity generated for the message body can have several different structures, some of them fairly complex.

For diagrams of message structure with attachments, and for details about how to determine whether an **attachment object** represents an inline attached file, see section 2.1.4.

#### 2.1.3.1 Client Actions

To create a plain text message body in MIME, clients SHOULD set the value of the <a href="PidTagBody">PidTagBody</a> property. Additionally, clients SHOULD set the value of the <a href="PidTagInternetCodepage">PidTagInternetCodepage</a> property to a <a href="Codepage">Code page</a> that corresponds to the charset that the client wants to appear in MIME. If the client does not set <a href="PidTagInternetCodepage">PidTagInternetCodepage</a> for a plain text message body, the server SHOULD <a href="SHOULD SHOULD">SHOULD SHOULD SHO

To create an HTML message body in MIME, clients SHOULD set the value of the <a href="PidTagHtml">PidTagHtml</a> property to the desired HTML text. When this property is set, clients MUST set the value of the <a href="PidTagInternetCodepage">PidTagInternetCodepage</a> to the code page of the HTML text. Note that <a href="PidTagHtml">PidTagHtml</a> is a <a href="PtypBinary">PtypBinary</a> property, not a <a href="PtypString">PtypString</a> property. Clients can, instead, set the value of the <a href="PidTagRtfCompressed">PidTagRtfCompressed</a> property to the desired body text in compressed RTF format, depending on the MIME writer that is used to convert this text to HTML format. Clients MUST NOT create HTML message text in Unicode (UTF-16LE), and the value of <a href="PidTagInternetCodepage">PidTagInternetCodepage</a> MUST NOT be set to "1200". UTF-32 and UTF-16GE are also not acceptable for this purpose; UTF-7 (code page 65000) and UTF-8 (code page 65001) are acceptable.

To create a multipart/related message body in MIME with HTML body text and inline images, clients SHOULD set the value of the <a href="PidTagHtml">PidTagHtml</a> property to the desired HTML text. When this property is set, the value of the <a href="PidTagInternetCodepage">PidTagInternetCodepage</a> property is set to the code page of the HTML text. (Note that <a href="PidTagHtml">PidTagHtml</a> is a binary property, not a string property.) Clients supply a value for either

the <u>PidTagAttachContentId</u> or the <u>PidTagAttachContentLocation</u> property on related file attachments such as images; <u>PidTagAttachContentId</u> SHOULD be chosen for this purpose. Depending on the choice of attachment property, inline image links in the HTML body MUST use one of the following:

The "cid:" **Uniform Resource Identifier (URI)** scheme and a unique content **identifier** that matches the value of the <a href="PidTagAttachContentId">PidTagAttachContentId</a> property on the corresponding Attachment object.

A copy of the value of the <a href="PidTagAttachContentLocation">PidTagAttachContentLocation</a> property (see <a href="[MS-OXCMSG]">[MS-OXCMSG]</a>) on the corresponding Attachment object.

Instead of setting the value of the <u>PidTagHtml</u> property, clients can set the value of the <u>PidTagRtfCompressed</u> property and include OLE attachments, depending on the protocol server to convert the RTF text to HTML and the static renderings of the OLE attachments to image attachments. For details, see section 2.1.3.7.

For plain text messages, clients SHOULD write the value of the <u>PidTagBody</u> property in Unicode and SHOULD set the value of the <u>PidTagInternetCodepage</u> property to the code page that matches the sender's preferred charset. When generating a MIME element for the plain text body, MIME writers map this code page to a charset name, convert the Unicode text into that charset, and write that charset name to the value of the charset parameter of the Content-Type header. The plain text MIME element generated for a TNEF message SHOULD be treated in the same way.

For HTML messages, clients SHOULD write the value of the <a href="PidTagHtml">PidTagHtml</a> property by using text in the sender's preferred charset. Clients set the value of the <a href="PidTagInternetCodepage">PidTagInternetCodepage</a> property to the code page that corresponds to the preferred charset. Clients MUST NOT use UTF-16 (code page 1200) as the preferred charset. If the HTML document contains a content-type meta tag, its charset parameter value SHOULD match the preferred charset.

When generating a MIME element or elements for an HTML message body, MIME writers map the value of the <a href="PidTagInternetCodepage">PidTagInternetCodepage</a> property to a charset name, write the MIME element body in that charset, and write that charset name as the value of the Content-Type **header's** charset parameter. If the HTML document contains a content-type meta tag, its charset parameter value SHOULD match the Content-Type header's charset parameter value.

For RTF messages, clients SHOULD write the value of the <a href="PidTagRtfCompressed">PidTagInternetCodepage</a> property by using text in the sender's preferred charset. Clients SHOULD set the value of the <a href="PidTagInternetCodepage">PidTagInternetCodepage</a> property to the code page that corresponds to the preferred charset. The preferred charset MUST NOT be UTF-16 (code page 1200). MIME writers MUST NOT rely on the value of the <a href="PidTagInternetCodepage">PidTagInternetCodepage</a> property, but treat it as a preference; MIME writers SHOULD instead rely on the value of one or more \ansicpg elements in the RTF stream, as specified in <a href="MSFT-RTF">[MSFT-RTF]</a>, to determine the actual body code page.

When generating a MIME element or elements for an RTF message body, MIME writers SHOULD convert the RTF text to plain text or HTML, SHOULD map the body code page to a charset name, SHOULD write the MIME element body in that charset, and SHOULD write that charset name as the value of the Content-Type header's charset parameter. <68>

Even if a message object has no body, clients SHOULD set the value of the <a href="PidTagInternetCodepage">PidTagInternetCodepage</a> property to indicate a preferred charset for header text, to be used in <a href="[RFC2047]">[RFC2047]</a> encoding.

When generating headers for a MIME entity, it can be necessary to encode the characters as specified in [RFC2047]. MIME writers SHOULD use the same charset for all headers and the message body. Attachments that are themselves messages are independent and can have a different charset.

## 2.1.3.2 Message Body in TNEF

When generating TNEF, MIME writers SHOULD identify the "best body" property of the Message object, as specified in [MS-OXBBODY], and copy its value to the **attMsgProps** attribute of the TNEF body part. MIME writers also place a plain text version of the message body in the first child body part of the TNEF message, as specified in section 2, generating plain text from the value of the "best body" property if necessary. Finally, when the best body is plain text, MIME writers SHOULD also write a matching value for the PidTagRtfCompressed property to the **attMsgProps** attribute of the TNEF body part. <69>

## 2.1.3.3 Simple Plain Text Message Body

When the best body format type is plain text, MIME writers SHOULD generate a single MIME entity with the value of its Content-Type header set to text/plain.

The charset parameter value of this MIME entity's Content-Type header SHOULD be set to a charset that corresponds to the value of the <a href="PidTagInternetCodepage">PidTagInternetCodepage</a> property (a code page number). If there is no <a href="PidTagInternetCodepage">PidTagInternetCodepage</a> property, the value of the <a href="PidTagMessageCodepage">PidTagMessageCodepage</a> property can be used instead, but in that case the message code page SHOULD first be mapped to the corresponding Internet code page. MIME writers SHOULD verify that the plain text, which is stored as UTF-16, can actually be encoded in this charset and SHOULD, if necessary, choose a different charset that can in fact encode the entire message body; the code page properties express a preference rather than a requirement.

The value of the <a href="PidTagBody">PidTagBody</a> property is written to the content of the text/plain MIME element, after being converted to the chosen charset.

## 2.1.3.4 HTML Text Message Body Without Inline Attachments

When the best body format type is HTML and no inline attachment objects exist, MIME writers SHOULD generate a MIME entity with multipart/alternative for the value of its Content-Type header, and with the following two child entities:

- 1. The first child **entity** has "text/plain" for the value of its Content-Type header. Its body SHOULD be plain text generated from the value of the <u>PidTagHtml</u> property. The body MAY instead be copied from the value of the <u>PidTagBody</u> property, assuming that <u>PidTagBody</u> is equal to <u>PidTagHtml</u><70>.
- 2. The second child entity has "text/HTML" for the value of its Content-Type header. Its body is the value of the <a href="PidTagHtml">PidTagHtml</a> property.

The plain text and charset parameters SHOULD be processed as specified in section 2.1.3.3. HTML text MAY be processed in exactly the same way, or characters that do not fit the preferred charset can instead be encoded within the HTML.

## 2.1.3.5 HTML Text Message Body from RTF Without Inline Attachments

When the best body format type is RTF and no inline (OLE) attachment objects exist, MIME writers SHOULD generate a multipart/alternative MIME entity with the following two child entities:

The first child entity has "text/plain" for the value of its Content-Type header. Its body SHOULD
be plain text generated from the value of the <u>PidTagRtfCompressed</u> property, but can instead be
copied from the value of the <u>PidTagBody</u> property, assuming that it contains substantially similar
text.

2. The second child entity has "text/HTML" for the value of its Content-Type header. Its body is HTML text. The HTML text SHOULD be generated from the value of the <a href="PidTagRtfCompressed">PidTagRtfCompressed</a> property, but can instead be copied form the value of the <a href="PidTagHtml">PidTagHtml</a> property, assuming that it contains substantially similar text.

The text and charset parameters SHOULD be processed as specified in section 2.1.3.4.

## 2.1.3.6 HTML Text Message Body with Inline Attachments

When the best body format type is HTML and inline attachment objects exist, MIME writer SHOULD generate a MIME entity with "multipart/related" for the value of its Content-Type header and two or more child elements, as follows:

- 1. The first child entity is a "multipart/alternative" structure, exactly as specified in section 2.1.3.4
- 2. Subsequent child entities are generated from the message object's inline attachments. A child entity MUST be generated if and only if the attachment object is marked as specified in section 2.1.4.1.

MIME writers SHOULD verify that the HTML text actually contains a reference to each inline attachment object, either by its <a href="PidTagAttachContentId">PidTagAttachContentLocation</a> property, as specified in <a href="2.1.3.1">2.1.3.1</a>. If the HTML text contains no such reference, the MIME writer SHOULD consider this attachment object as not inline and generate its MIME entity as a peer of the multipart/related MIME entity, instead of as its child.<a href="471"><571</a>>

## 2.1.3.7 HTML Text Message Body from RTF with Inline (OLE) Attachments

When the best body format type is RTF and inline (OLE) Attachment objects exist, MIME writers SHOULD generate a MIME entity with multipart/related for the value of its Content-Type header and three or more child entities, as follows:

- 1. The first child entity is a multipart/alternative structure, exactly as specified in section 2.1.3.5.
- 2. Subsequent child entities are generated from the Message object's inline attachments. Each entity is generated as specified in <u>2.1.4.4</u>, because inline Attachment objects in RTF messages are always OLE attachments.

## 2.1.3.8 Calendar Items and Meeting Messages

A message object is a calendar item when the value of <a href="PidTagMessageClass">PidTagMessageClass</a> starts with "IPM.Appointment." or equals "IPM.Appointment". A message object is a <a href="mailto:meeting">meeting</a> message when the value of <a href="PidTagMessageClass">PidTagMessageClass</a> starts with "IPM.Schedule.Meeting." or equals "IPM.Schedule.Meeting". Clients SHOULD create items of these types with a best body format type of RTF. Clients can use a plain text body instead, but SHOULD NOT create calendar items or meeting messages with a best body format type of HTML.

Each of the leaf MIME entities specified in this section SHOULD use UTF-8 as its charset, as specified in <a href="mailto:IRFC2445">[RFC2445]</a>.<72>

#### 2.1.3.8.1 Plain Text Calendar Message

When the best body format type of a calendar item or meeting message is plain text, MIME writers SHOULD generate a MIME entity with multipart/alternative for the value of its Content-Type header and two child entities, as follows:

33 / 108

- 1. The first child entity has "text/plain" for the value of its Content-Type header, and its content is copied from PidTagBody.
- 2. The second child entity has text/calendar for the value of its Content-Type header, and its content is generated as specified in <a href="MS-OXCICAL">[MS-OXCICAL</a>].

## 2.1.3.8.2 Calendar Message Without Inline Attachments

When the best body format type of a calendar item or meeting message is RTF and there are no inline attachments, MIME writers SHOULD generate a MIME entity with "multipart/alternative" for the value of its Content-Type header and three child entities, as follows: <73>

- The first child entity has "text/plain" for the value of its Content-Type header. Its content SHOULD be plain text generated from the value of the <u>PidTagRtfCompressed</u> property, but can instead be copied from the value of the <u>PidTagBody</u> property, assuming that the two are equal.
- The second child entity has "text/HTML" for the value of its Content-Type header. Its content SHOULD be HTML text generated from the value of the <u>PidTagRtfCompressed</u> property, but MAY instead be copied from the value of the <u>PidTagHtml</u> property, assuming that the two are equal.
- 3. The third child entity has "text/calendar" for the value of its Content-Type header, and its content MUST be generated as specified in <a href="MS-OXCICAL">[MS-OXCICAL]</a>.<a href="MS-OXCICAL">(<75>)</a>

## 2.1.3.8.3 Calendar Message with Inline Attachments

When the best body format type of a calendar item or meeting message is RTF and there are inline attachments, MIME writers SHOULD generate a MIME entity with "multipart/related" for the value of its Content-Type header and two or more child entities, as follows: <76>

- 1. The first child entity is a multipart/alternative structure generated as specified in section 2.1.3.8.2.
- 2. Subsequent child entities is generated from the message object's inline attachments. Each entity MUST be generated as specified in section 2.1.4.1.

## 2.1.4 Attachments

Each attachment object in a message object represents one attachment. MIME writers SHOULD classify attachment objects based on the value of <a href="PidTagAttachMethod">PidTagAttachMethod</a> property, as specified in the following table.

PidTagAttachMethod value	Attachment object Classification
5	Embedded message attachments
6	OLE attachments
All other values	Ordinary file attachments

Note that ordinary file attachments can contain additional Macintosh-specific data. These attachments require special handling, as specified in section 2.1.4.3.

MIME writers SHOULD generate a **vCard** 3.0 attachment when generating **contact** information in a MIME message, as specified in section 2.1.4.6.

Additionally, MIME writers SHOULD classify attachment objects as inline or not inline, as specified in section 2.1.4.1.

MIME writers SHOULD generate different MIME structures for the message depending on the presence of inline and non-inline attachments, as specified in the following three examples:

If both inline and non-inline attachments are present, MIME writers SHOULD generate the structure shown in Example 1. Figure 1 shows a graphical representation of the actual message structure.

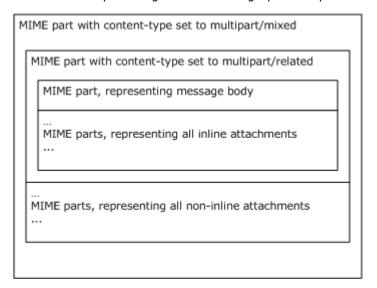


Figure 1: Inline and non-inline attachments present

#### Example 1:

```
From: <user1@example.com>
To: <user2@example.com>
Subject: Example with inline and non-inline attachments.
Date: Mon, 10 Mar 2008 14:36:46 -0700
MIME-Version: 1.0
Content-Type: multipart/mixed; boundary="simple boundary 1"
--simple boundary 1
Content-Type: multipart/related; boundary="simple boundary 2"
--simple boundary 2
Content-Type: multipart/alternative; boundary="simple boundary 3"
--simple boundary 3
Content-Type: text/plain
... Text without inline reference...
--simple boundary 3
Content-Type: text/html
... Text with inline reference...
--simple boundary 3--
--simple boundary 2
Content-Type: image/png; name="inline.PNG"
Content-Transfer-Encoding: base64
```

```
Content-ID: <6583CF49B56F42FEA6A4A118F46F96FB@example.com>
Content-Disposition: inline; filename="Inline.png"

...Attachment data encoded with base64...
--simple boundary 2--

--simple boundary 1
Content-Type: image/png; name=" Attachment "
Content-Transfer-Encoding: base64
Content-Disposition: attachment; filename="Attachment.png"

...Attachment data encoded with base64...
--simple boundary 1--
```

If only inline attachments are present, MIME writers SHOULD generate the structure shown in Example 2. Figure 2 shows a graphical representation of the actual Message structure.

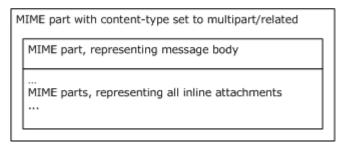


Figure 2: Only inline attachments present

#### Example 2:

```
From: <user1@example.com>
To: <user2@example.com>
Subject: Example with inline attachment.
Date: Mon, 10 Mar 2008 14:36:46 -0700
MIME-Version: 1.0
Content-Type: multipart/related; boundary="simple boundary"
--simple boundary
Content-Type: text/html;
...Text with reference...
--simple boundary
Content-Type: image/png; name="inline.PNG"
Content-Transfer-Encoding: base64
Content-ID: <6583CF49B56F42FEA6A4A118F46F96FB@example.com>
Content-Disposition: inline; filename=" inline.png"
...Attachment data encoded with base64...
--simple boundary--
```

If only non-inline attachments are present, MIME writers SHOULD generate the structure shown in Example 3. Figure 3 shows a graphical representation of the actual message structure.

36 / 108

[MS-OXCMAIL] — v20100729 RFC2822 and MIME to E-Mail Object Conversion Protocol Specification

Copyright © 2010 Microsoft Corporation.

Release: Thursday, July 29, 2010

```
MIME part with content-type set to multipart/mixed

MIME part, representing message body

MIME parts, representing attachments
```

Figure 3: Only non-inline attachments present

### Example 3:

```
From: <userl@example.com>
To: <userl@example.com>
Subject: Example with non-inline attachment.
Date: Mon, 10 Mar 2008 14:36:46 -0700
MIME-Version: 1.0
Content-Type: multipart/mixed; boundary="simple boundary"
--simple boundary
Content-Type: text/plain;
...Text without reference...
--simple boundary
Content-Type: image/png; name=" Attachment"
Content-Transfer-Encoding: base64
Content-Disposition: attachment; filename="Attachment.png"
...Attachment data encoded with base64...
--simple boundary--
```

### 2.1.4.1 Inline Attachments

Clients SHOULD NOT create inline attachments if the best body text format is plain text. MIME writers SHOULD ignore <a href="PidTagAttachFlags">PidTagAttachFlags</a> and other indications that an attachment is inline for plain text messages. Likewise, clients SHOULD NOT designate attached message objects as inline, and MIME writers SHOULD NOT treat attached message objects as inline. <a href="Text-attached-nessage-noise-text-attached-nessage-noise-noise-text-attached-nessage-noise-text-attached-nessage-noise-noise-noise-noise-no

## 2.1.4.1.1 Inline Attachments in RTF Messages

If the best body text format is RTF, MIME writers SHOULD treat all OLE attachments, and only OLE attachments, as inline attachments. <78>OLE attachments have 0x0000006 for the value of PidTagAttachMethod.

RTF text does not contain explicit references to inline attachments, as HTML text does. Instead, the position of an inline attachment in the RTF text is indicated by an "\objattph" tag; clients insert such a tag into the RTF text for each inline attachment, as specified in <a href="MS-OXRTFEX">[MS-OXRTFEX</a>]). Clients also set the value of the <a href="PidTagRenderingPosition">PidTagRenderingPosition</a> property to indicate the order of inline attachments: the attachment with the lowest value of this property matches the first "\objattph" tag; the next lowest matches the second "\objattph" tag, and so on. MIME writers sort inline attachments by the value of <a href="PidTagRenderingPosition">PidTagRenderingPosition</a> when converting RTF text with inline attachments to HTML, and insert an HTML IMG tag into the generated HTML at the position corresponding to the RTF "\objattph" tag.

## 2.1.4.1.2 Inline Attachments in HTML Messages

To mark an attachment object in a message the best body text format for which is HTML as inline, clients do the following:

- 1. Set bit 3 (0x00000004) in the value of the attachment object's <a href="PidTagAttachFlags">PidTagAttachFlags</a> property to TRUE.
- 2. Set the value of either <a href="PidTagAttachContentId">PidTagAttachContentLocation</a> on the attachment object. If <a href="PidTagAttachContentLocation">PidTagAttachContentLocation</a> is used, <a href="PidTagAttachContentBase">PidTagAttachContentBase</a> MAY be set to fully qualify a relative URI in <a href="PidTagAttachContentLocation">PidTagAttachContentLocation</a>. For details, see <a href="RFC2557">[RFC2557]</a>.
- 3. Include a tag that refers to the URI specified in (2) in the HTML message text. If <a href="PidTagAttachContentId">PidTagAttachContentId</a> is used, the URI MUST use the "cid:" scheme. < 79>

MIME writers SHOULD NOT rely entirely on bit 0x00000004 of the <u>PidTagAttachFlags</u> property value to be set correctly for all attachments. Instead, MIME writers SHOULD verify all three **conditions** specified when deciding whether to treat an attachment as inline. <80><81>

#### 2.1.4.2 Attached Files

This section concerns generating attachments for **pure MIME messages**. When generating a TNEF message, all attachment data is written to the TNEF body part, as specified in [MS-OXTNEF].

#### 2.1.4.2.1 File Name

For the file name in a MIME representation of an attached file, MIME writers SHOULD use the value of the <a href="PidTagAttachLongFilename">PidTagAttachLongFilename</a> property. If this value is not available, MIME writers SHOULD use the value of the <a href="PidTagAttachFilename">PidTagAttachFilename</a> property, and can use an empty string if this value is also not available. The attached file name SHOULD be written to several different MIME headers, as specified in the next section.

If a file extension is needed for mapping the attachment content type, it SHOULD be obtained by copying all characters after the last "." (U+002E) character in the file name.

# 2.1.4.2.2 Content-Type, Content-Description, Content-Disposition

MIME writers SHOULD determine the primary value of the Content-Type header for an attached file by using the following steps:

- 1. Acquire the value of the <a href="PidTagAttachMimeTag">PidTagAttachMimeTag</a> property.<a href="PidTagAttachMimeTag">Reproperty.<a href="PidTagAttachMimeTag">PidTagAttachMimeTag</a><a href="PidTagAttachMimeTag">PidTagAttachMimeTagAttachMimeTag</a><a href="PidTagAttachMimeTag">PidTagAttachMimeTagAttachMimeTagAttachMimeTagAttachMimeTagAttachMimeTagAttachMimeTagAttachMimeTagAttachMimeTagAttachMimeTagAttachMimeTagAttachMim
- 2. If the value acquired in the previous step does not match requirements for **MIME content-type**, as specified in [RFC2045], or if the value represents any multipart Content-Type, or if the value matches one of the following values, MIME writers replace it with "application/octet-stream":
  - application/applefile
  - application/mac-binhex40
  - message/rfc822

The value acquired as a result is then used as the value of the Content-Type MIME header. MIME writers SHOULD also generate the name parameter for this header, by using the attachment file name (determined as specified in section 2.1.4.2.1) as a value.

MIME writers SHOULD generate a Content-Description header by using the value of the <a href="PidTagDisplayName">PidTagDisplayName</a> property.<a href="Red State of the Content-Description">Red SHOULD be encoded as specified in [RFC2047]</a> when applicable.<a href="Red State of the Content-Description">RED State of the Content-Description header SHOULD be encoded as specified in [RFC2047]</a> when applicable.

The value for Content-Disposition header SHOULD be generated based on whether the attachment is inline or not, as specified in section 2.1.4.1. For inline attachments, the value is "inline", and for non-inline attachments, the value is "attachment". <85>MIME writers SHOULD generate the following parameters for this header:

- filename: the attachment file name determined as specified in 2.1.4.2.1 is used as a value.
- size: <u>PidTagAttachSize</u> property value SHOULD be used as a parameter value. The size parameter SHOULD be generated only if this property value is available and greater than 0 (zero).
- creation-date: <u>PidTagCreationTime</u> property value SHOULD be used as the parameter value; if
  the property value is not available, the current time SHOULD be used. In either case, the creation
  time SHOULD be converted from UTC to a local time zone of the MIME writer's choice and
  formatted as specified in [RFC2822].<88><89><90>
- modification-date: <u>PidTagLastModificationTime</u> property value SHOULD be used as the parameter value; if the property value is not available, the current time SHOULD be used. In either case, the modification time SHOULD be converted from UTC to a local time zone of the MIME writer's choice and formatted as specified in <a href="[RFC2822].<91><92><93></a>

# 2.1.4.2.3 Content-ID, Content-Location, Content-Base

MIME writers SHOULD generate a Content-ID MIME header if the value of the <a href="PidTagAttachContentId">PidTagAttachContentId</a> contains non-whitespace characters. All trailing and leading whitespace characters SHOULD be removed from this value. If the resulting value does not start with "<" (U+003C), or does not end with ">" (U+003E), it SHOULD be enclosed in angle brackets. The resulting string becomes the value of the Content-ID header.

MIME writers SHOULD generate a Content-Location MIME header if the <a href="PidTagAttachContentLocation">PidTagAttachContentLocation</a> property contains a value that is a valid URI. This value SHOULD be copied to the value of the Content-Location header.

MIME writers SHOULD generate a Content-Base MIME header if the <a href="PidTaqAttachContentBase">PidTaqAttachContentBase</a> property contains a value that is a valid absolute URI. This value SHOULD be copied to the value of the Content-Base header.

# 2.1.4.2.4 Content-Transfer-Encoding, MIME Part Body

MIME writers SHOULD use base64 (see <a href="[RFC2045">[RFC2045</a>]) as encoding for all ordinary file attachment MIME part bodies. As specified in <a href="[RFC2045">[RFC2045</a>], this also means that MIME writers SHOULD correspondingly generate the Content-Transfer-Encoding MIME header, and set its value to "base64".

MIME writers use the value of the <u>PidTagAttachDataBinary</u> property to generate the MIME entity body for this attachment. If the property does not exist or has 0 (zero) length, an empty MIME entity body SHOULD be generated.

# 2.1.4.3 MacBinary Attached Files

For interoperability with Macintosh-based mail clients, sometimes it is useful to encode message attachments in MIME by using one of the following Content-Types that are recommended for use in Macintosh environment:

- application/applefile, as specified in [RFC1740].
- application/mac-binhex40, as specified in [RFC1741].
- multipart/appledouble, as specified in [RFC1740].

MIME writers SHOULD generate multipart/appledouble, as this MIME type is recommended by [RFC1740] for use in most cases. <94>

As specified in [RFC1740], the multipart/appledouble **MIME part** contains two sub-parts: a header part, with a Content-Type of "application/applefile", and a data part that contains actual file data (with Content-Type set to the value that corresponds to the actual MIME type of the file that is encoded).

To trigger encoding of an Attachment object as multipart/appledouble, clients set property values on the attachment object as follows:

- 1. The value of the <a href="PidTagAttachMethod">PidTagAttachMethod</a> property is "0x00000001" (file attachment).
- 2. The value of the <a href="PidTagAttachEncoding">PidTagAttachEncoding</a> property is the following byte string (expressed in hexadecimal): "%x2A.86.48.86.F7.14.03.0B.01".
- 3. The attachment content, which is the value of the <a href="PidTagAttachDataBinary">PidTagAttachDataBinary</a> property, is encoded in MacBinary format.

MacBinary is a way of serializing all attributes of a Macintosh file, including both data and **resource** forks, into a single stream. The MacBinary format elements relied upon in this specification are summarized very briefly by the following two tables. What follows is intended to specify server behavior with respect to MacBinary data; it is not normative with respect to the MacBinary format itself.

MacBinary data field	Length	Description
MacBinary header	128 bytes.	See more detail later in this section.
Secondary header data	Length is specified in bytes 120:121 of MacBinary header.	SHOULD be ignored by MIME writers. <a href="mailto:show;">&lt; 95&gt;&lt; 96&gt;</a>
Data fork	Length is specified in bytes 83:86 of MacBinary header; begins on an even multiple of 128 bytes.	Contents of the file.
resource fork	Length is specified in bytes 87:90 of MacBinary header; begins on an even multiple of 128 bytes.	Resources associated with the file.
Get Info comment	Length is specified in byte 99 of MacBinary header.	SHOULD be ignored by MIME writers. <97><98>

Byte offset and length	Value
Byte 0	Old version number, MUST be zero.
Byte 1	Length of file name, MUST be less than 64.
Bytes 2 : 64	File name, in us- <b>ASCII</b> charset; characters beyond the length specified in byte 1 MUST be ignored. <a href="mailto:specified">&lt; 99&gt;</a>
Byte 65 : 68	File type, signed integer.
Byte 69 : 72	File creator, signed integer.
Byte 74	Pad, MUST be 0 (zero).
Byte 82	Pad, MUST be 0 (zero).
Bytes 83 : 86	Data fork length, signed 32-bit integer in <b>big-endian</b> format.
Bytes 87 : 90	Resource fork length, signed 32-bit integer in big-endian format.

MIME writers MUST create a MIME entity with a Content-Type value of "multipart/appledouble", as specified in <a href="[RFC1740]">[RFC1740]</a>. MIME writers SHOULD NOT write a name parameter for the Content-Type header in this MIME part. (This parameter is optional, as specified in <a href="[RFC1740]">[RFC1740]</a>.) As specified in <a href="[RFC1740]">[RFC1740]</a>.) As specified in <a href="[RFC1740]">[RFC1740]</a>.) all additional information (other than the file contents) for a file that is to be transmitted by using the multipart/appledouble MIME content-type SHOULD be put into a sub-part with Content-Type application/applefile.

If the attachment object's <u>PidNameAttachmentMacInfo</u> property has a value, MIME writers MUST use it as the body of the application/applefile body part. The value of this property SHOULD be application/applefile data, as specified in [RFC1740] and further detailed in section <u>2.2.4.2.2</u>, but containing only the header and resource fork sections.

If the attachment object's <u>PidNameAttachmentMacInfo</u> property has no value, MIME writers SHOULD generate the body of the application/applefile body part from the resource fork and header data present in the MacBinary structure from the <u>PidTagAttachDataBinary</u> property, by using the mappings specified in section <u>2.2.4.2.2</u>.

As specified in <a href="[RFC1740">[RFC1740</a>], the actual contents (or data fork) of the file that is to be transmitted by using the multipart/appledouble MIME content-type SHOULD be put into a second MIME sub-part under multipart/appledouble.

This MIME part is written out in the same way as in the case of an ordinary file attachment, with the following **exceptions**:

- MIME writers MUST generate this part's MIME body by extracting only the file's data fork from the MacBinary structure in the <u>PidTagAttachDataBinary</u> property on the attachment, instead of just using raw data from this property.
- 2. MIME writers SHOULD copy the value of the <a href="PidNameAttachmentMacContentType">PidNameAttachmentMacContentType</a> property to the attachment body part's Content-Type header.

If <u>PidNameAttachmentMacContentType</u> has no value, MIME writers SHOULD write Content-Type: "application/octet-stream". An application/octet-stream type SHOULD also be written if <u>PidNameAttachmentMacContentType</u> has one of the following values:

message/rfc822

- application/applefile
- application/mac-binhex40
- any multipart content-type

#### 2.1.4.4 OLE Attachments

This section describes the generation of MIME entities that correspond to OLE attachments. An attachment object is an OLE attachment if its <a href="PidTagAttachMethod">PidTagAttachMethod</a> property is set to 0x00000006.

MIME writers SHOULD generate a MIME part with "image/jpeg" for the value of its Content-Type MIME header to represent an OLE attachment in MIME. MIME writers SHOULD generate a description string for an OLE attachment, by using the value of the <a href="PidTagDisplayName">PidTagDisplayName</a> property, but ensuring that this value ends with ".jpg".<a href="Image: 100">100</a> The description string SHOULD be used as the name parameter of the Content-Type MIME header, and the value of the Content-Description MIME header SHOULD be generated with the same value.

A Content-Description header SHOULD be generated in the same way as for ordinary file attachments, with the following exceptions: <101>

- 1. The size parameter SHOULD NOT be generated.
- 2. The filename parameter value SHOULD be set to description string (see section 2.1.4.2.1).

The rest of MIME part headers SHOULD be generated in the same way as for ordinary file attachments, as specified in section 2.1.4.2.

OLE attachments SHOULD NOT have the <u>PidTagAttachDataBinary</u> property set, so MIME part body cannot be generated in the same way as for ordinary file attachments. Instead, the <u>PidTagAttachDataObject</u> property SHOULD be used. This property SHOULD contain a static rendition of an OLE object in **metafile** format, as specified in <u>[MS-WMF]</u>. MIME writers SHOULD use this data to generate a JPEG image that represents this OLE object, and generate the MIME part body by using this image data. If image generation fails, the server SHOULD use a generic icon representing an attachment.<a href="mailto:status">status</a> and status and status are status and status and status are status and status and status are status and status are status and status are status and status and status are status are status and status are status and status are status are status are status and status are status are status are status and status are status

### 2.1.4.5 Embedded Message Attachments

This section describes the generation of MIME entities that correspond to **embedded message** attachments. An attachment is considered by MIME writers to be an embedded message attachment if the value of its <a href="PidTagAttachMethod">PidTagAttachMethod</a> property is "0x00000005". MIME writers SHOULD generate a MIME entity with the Content-Type header set to "message/rfc822" (without parameters being generated). No other MIME headers SHOULD be generated. Instead, MIME writers SHOULD use properties of the embedded message to generate a pure MIME representation of this message, exactly as specified for ordinary messages, and use this data as the content of the message/rfc822 MIME entity. This MIME representation SHOULD be generated exactly as specified for ordinary messages, with the following exception: when writing MIME message headers by using PS\_INTERNET\_HEADERS properties, as specified in section <a href="2.1.2.4">2.1.2.4</a>, properties whose names begin with "X-MS-Exchange-Organization-" or "X-MS-Exchange-Forest-" SHOULD NOT be excluded from MIME generation (as they are for ordinary messages).

#### 2.1.4.6 vCard Generation

To generate a vCard attachment, clients attach a **contact object**, as specified in [MS-OXOCNTC], to a message. For MIME writers, an attached message with a PidTagMessageClass value that begins with "IPM.Contact" is the trigger for generating a vCard attachment in MIME. The vCard format is

generated from contact object properties, as specified in [MS-OXVCARD]. vCard information is included in outbound MIME messages as a file attachment, as described in section 2.1.4.2.2.

The vCard MIME part MUST use a Content-Type of "text/directory" with a profile of "vCard".  $\leq 103 >$  The charset is set to UTF-8. The vCard content uses quoted-printable encoding ([RFC2045] section 6.7).

### 2.1.5 Generating Pure MIME Messages

To generate a pure MIME message, the MIME writer reads the contents of <a href="PidTagMimeSkeleton">PidTagMimeSkeleton</a> associated with the message object, and then generates the pure MIME message by combining the contents of the skeleton with the saved message object content and attachments. The coupling of the generated MIME message to the original saved message by using the skeleton enables a more accurate reproduction of the MIME message provided by the server to MIME clients. For more details about how inbound MIME content is stored and saved, see section 2.4.

#### 2.1.5.1 Generation Process

Generating a pure MIME message using the saved message object contents in conjunction with <a href="PidTagMimeSkeleton">PidTagMimeSkeleton</a> follows these steps.

- 1. The contents of <a href="PidTagMimeSkeleton"><u>PidTagMimeSkeleton</u></a> are combined with the saved best body and message attachments from the Message object, using the order of the headers from <a href="PidTagMimeSkeleton"><u>PidTagMimeSkeleton</u></a> to place the message contents in the original order in the generated message.
  - 1. Use the <u>PidTagAttachContentId</u> value and the Content-ID (or X-ExchangeMime-Skeleton-Content-Id) in <u>PidTagMimeSkeleton</u> to determine the appropriate location of each attachment in the generated message.
  - 2. Use the <u>PidTagBodyContentId</u> value and header to determine the appropriate location of the body content in the generated message.
  - 3. The following headers are ignored in the skeleton and are regenerated from message object properties: <106>
    - Keywords
    - Importance
    - Priority
    - X-MsMail-Priority
    - X-Priority
    - X-Message-Flag
- 2. Encode attachment content using the Content-Transfer-Encoding value specified in the headers for the attachment in <a href="PidTaqMimeSkeleton">PidTaqMimeSkeleton</a>.

- If the specified Content-Transfer-Encoding is not supported by the server, then use the default base64 encoding for the attachment content, and modify the value of Content-Transfer-Encoding in <a href="PidTagMimeSkeleton">PidTagMimeSkeleton</a> and in the outbound message to reflect this change.
- 3. The X-ExchangeMime-Skeleton-Content-Id headers SHOULD be deleted from the generated MIME message.

### 2.2 MIME Analysis

This section specifies both conversion from pure MIME to Message objects, and from TNEF to Message objects. The agent that performs the conversion is referred to as a MIME reader for clarity, because both clients and servers perform this conversion for different protocols.

As a general **rule**, when data occurs both in MIME and in a TNEF body part, the version found in MIME is to be preferred.<a href="text-style-sty

#### 2.2.1 Address Elements

Most MIME address elements correspond to a group of four properties in the message object. The MIME address element itself has three parts, as specified in [RFC2822]: display name, comment, and e-mail address. The four properties are **DisplayName**, **EmailAddress**, **AddressType**, and **EntryID**. For a recipient in a message object, the four properties are referred to as the recipient property group, the members of which are the following:

- PidTagDisplayName
- PidTagEmailAddress
- PidTagAddressType
- PidTagEntryId

For other address elements in a message object, the four properties are grouped by name. For example, the four properties that correspond to the From header are the following:

- PidTagSentRepresentingName
- PidTagSentRepresentingEmailAddress
- PidTagSentRepresentingAddressType
- PidTagSentRepresentingEntryId

Collectively, these four properties are referred to as the PidTagSentRepresenting property group.

### 2.2.1.1 Mapping Internet E-Mail Address Elements to a Property Group

In general, MIME readers map the three elements of an Internet e-mail address to the four properties as follows. The comment part of the Internet e-mail address SHOULD be ignored. Property names are written as "\*DisplayName" to indicate that this algorithm applies to that member of any property group.

- \*DisplayName: If the Internet e-mail address has a **display name** part, convert it to a Unicode string, performing decoding as specified in <a href="[RFC2047">[RFC2047]</a> if required, and write it to this property value. If there is no display name part, use the Internet e-mail address part.
- \*AddressType: First check whether the Internet e-mail address was encoded by using IMCEA **encapsulation** (see section 2.1.1.8). <108>If it is, perform de-encapsulation (section 2.2.1.2) to obtain the Internet e-mail address and type, and write the type to this property. Otherwise, write "SMTP" to this property value. If there is no Internet e-mail address part, do not set this property value.
- \*EmailAddress: If the Internet e-mail address was IMCEA-encapsulated, use the Internet e-mail address obtained by de-encapsulation. Otherwise, convert the entire Internet e-mail address part to Unicode and write it to this property value. If there is no Internet e-mail address part, do not set this property value.
- \*EntryID: If there is an Internet e-mail address part, after the de-encapsulation step, perform a lookup against the address book for an entry any of whose proxy addresses matches this address. If an entry is found, construct an address book **entry ID** from that entry's DN, as specified in [MS-OXCDATA]. If no entry is found, construct a one-off entry ID from the display name, address type, and Internet e-mail address property values, according to the one-off entry ID specification in [MS-OXCDATA].

## 2.2.1.2 Recognizing and De-Encapsulating IMCEA-Encapsulated Addresses

For details about IMCEA encapsulation, see section 2.1.1.8. De-encapsulation SHOULD be attempted only if the domain part of the encapsulated address is recognized as local, or otherwise able to deliver mail to the de-encapsulated address. <109>

An IMCEA-encapsulated SMTP address consists of the following six elements:

- 1. The literal string "IMCEA" in any combination of upper or lowercase letters.
- 2. The original address type, one or more ASCII characters.
- 3. A literal hyphen character, U+002D.
- 4. The encoded original address. Legal characters are upper and lower case ASCII letters, digits, hyphen (U+002D), equal sign (U+003D), underscore (U+005F), and plus sign (U+002B). Any other characters MUST be encoded as a plus sign (U+002B) followed by two hex digits.
- 5. A literal "@" sign, U+0040.
- 6. The encapsulation domain, such as "example.com".

To identify an e-mail address as IMCEA-encapsulated, it is sufficient to match items 1-3.

To obtain the original e-mail address and type from an encapsulated address, use the following procedure:

- 1. Copy item 2 to the e-mail address type.
- 2. Extract item 4, the encoded e-mail address.
- 3. Decode item 4 by replacing any underscore (U+005F) with a forward slash (U+002F), and replacing any sequence of plus sign (U+002B) followed by two hex digits with the single character the hex value for which is those two digits.

### 2.2.1.3 From

To set the value of the **PidTagSentRepresenting** property group, MIME clients MUST set the From header value, as specified in [RFC2822].

MIME readers MUST set the value of the **PidTagSentRepresenting** property group to the value of the first e-mail address component of the From header (which can contain multiple e-mail addresses). If the From header contains multiple addresses, the first address MUST be used; the others are ignored.

When reading TNEF, MIME readers SHOULD use a From header value specified in MIME in preference to the **attSentFor** attribute or the **PidTagSentRepresenting** values of the attMsgProps attribute specified in TNEF, except for messages attached to a TNEF message, where a MIME header does not exist.<a href="mailto:status">status</a> except for messages attached to a TNEF message, where a MIME header does not exist.

### 2.2.1.4 Sender

To set the value of the <u>PidTagSender</u> property group, MIME clients MUST set either the Sender or the From header value, as specified in <u>[RFC2822]</u>.

MIME readers set the value of the <u>PidTagSender</u> property group to the value of the Sender header, if the Sender header is present in the MIME header. Otherwise, protocol servers SHOULD set the <u>PidTagSender</u> property group to the value of the first [RFC2822] mailbox of the From header.

When processing TNEF, MIME readers SHOULD use values specified in MIME in preference to the **attFrom** attribute or the <u>PidTagSender</u> property group values of the **attMsgProps** attribute specified in TNEF, except for messages attached to a TNEF message, where a MIME header does not exist.

# 2.2.1.5 To, Cc, Bcc

To set the value of a recipient property group, MIME clients MUST set one of the To, Cc, or Bcc header values, as specified in [RFC2822], that corresponds to the desired recipient type, as specified in the following table.

PidTagRecipientType value	Recipient type
0x00000001	То
0x00000002	Cc
0x00000003	Всс

MIME readers MUST add one recipient to the message object for each address in the To, Cc, and Bcc headers. MIME readers map the value of the recipient property group from address elements, as specified in section 2.2.1.1. Clients can specify multiple To, Cc, or Bcc headers, and MIME readers SHOULD process all of them.

MIME readers set the value of the <a href="PidTagRecipientType">PidTagRecipientType</a> property for each recipient row to the value specified in the table.

When processing TNEF, MIME readers SHOULD use values specified in MIME in preference to the value of the attRecipTable attribute specified in TNEF, except for TNEF DSN messages and any messages attached to a TNEF message.

## 2.2.1.6 Reply Recipients

To set the values of the <u>PidTagReplyRecipientEntries</u> and the <u>PidTagReplyRecipientNames</u> properties, MIME clients MUST set the Reply-To header value, as specified in [RFC2822].

Note that because Reply-to is an **address list** and not a single address, the property mapping is not a normal four-property group.

MIME readers set the values of the <u>PidTagReplyRecipientEntries</u> and the <u>PidTagReplyRecipientNames</u> properties (as specified in <u>MS-OXOMSG</u>) by mapping addresses from the Reply-To header.

When processing TNEF, MIME readers SHOULD use a Reply-To header value specified in MIME in preference to <a href="PidTagReplyRecipientEntries">PidTagReplyRecipientEntries</a> and the <a href="PidTagReplyRecipientNames">PidTagReplyRecipientNames</a> values of the attMsgProps attribute specified in TNEF (except for messages attached to a TNEF message, where the MIME counterpart is not available).

# 2.2.1.7 Disposition Notification Recipients

To set the value of the <u>PidTagReadReceiptRequested</u> and the PidTagReadReceipt property group, MIME clients MUST set the Disposition-Notification-To header value, as specified in <u>[RFC3798]</u>.

MIME readers set the value of the <u>PidTagReadReceiptRequested</u> property to TRUE if the MIME header contains the Disposition-Notification-To header.

MIME readers map the value of the PidTagReadReceipt property group from the value of the Disposition-Notification-To header, if the field exists.

When processing TNEF, MIME readers SHOULD use a Disposition-Notification-To header value specified in MIME in preference to the <a href="PidTagReadReceiptRequested">PidTagReadReceipt</a> and <a href="PidTagReadReceiptRequested">PidTagReadReceipt</a> property group values of the <a href="attMsgProps">attMsgProps</a> attribute specified in TNEF (except for messages attached to a TNEF message, where the MIME counterpart is not available).

### 2.2.1.8 Return-Receipt-To

To set the value of the <a href="PidTagOriginatorDeliveryReportRequested">PidTagOriginatorDeliveryReportRequested</a> property, MIME clients MUST set the [non-standard] Return-Receipt-To header value.

MIME readers set the value of the PidTagOriginatorDeliveryReportRequested property to TRUE if the message contains the Return-Receipt-To header. The actual value of the header is ignored, and receipts will be returned to the sender.

When processing TNEF, MIME readers SHOULD use a Return-Receipt-To header value specified in MIME in preference to the PidTagOriginatorDeliveryReportRequested property value of the **attMsgProps** attribute specified in TNEF (except for messages attached to a TNEF message, where the MIME counterpart is not available).

# 2.2.2 Envelope Elements

Many MIME headers that map directly to message object properties have string values. Unless otherwise specified, the string values are copied directly. All string values SHOULD be converted to Unicode (UTF-16) before they are copied to property values, and where applicable, the decoding specified in [RFC2047] is applied before generating the Unicode characters.

If there are multiple instances of a header, MIME readers SHOULD use the first instance to set the value of the corresponding property.  $\leq 111 >$  However, in the case of multiple recipient fields, MIME readers SHOULD combine the content of all instances to set the value of the corresponding property.

## 2.2.2.1 MessageID

To set the value of the <u>PidTagInternetMessageId</u> property, MIME clients MUST set the Message-ID header value, as specified in <u>[RFC2822]</u>. MIME readers copy the value of the Message-ID header to the <u>PidTagInternetMessageId</u> property.

### 2.2.2.2 Sent time

To set the value of the <a href="PidTagClientSubmitTime">PidTagClientSubmitTime</a> property, MIME clients MUST set the Date header value, as specified in <a href="IRFC2822">[RFC2822]</a>.

MIME readers set the value of the <u>PidTagClientSubmitTime</u> property to the value of the Date header, converted to UTC. Full precision of the Date header, including seconds, MUST be preserved. If the Date header is missing or contains an invalid value, MIME readers set the value of the <u>PidTagClientSubmitTime</u> property to the current UTC time.

When processing TNEF, MIME readers use a Date header value specified in MIME in preference to an attDateSent or <a href="PidTaqClientSubmitTime">PidTaqClientSubmitTime</a> value specified in TNEF.

### 2.2.2.3 References

To set the value of the <a href="PidTagInternetReferences">PidTagInternetReferences</a> property, MIME clients write the desired value to a References header.

MIME readers copy the value of the References header to the value of the <u>PidTagInternetReferences</u> property. MIME readers MAY truncate the value of the <u>PidTagInternetReferences</u> property if it exceeds 64 KB in length.

# 2.2.2.4 Sensitivity

To set the value of the <u>PidTagSensitivity</u> property to a value other than normal, MIME clients MUST write the desired value to a Sensitivity header.

MIME readers map Sensitivity header values to <a href="PidTagSensitivity">PidTagSensitivity</a> values as specified in the following table.

PidTagSensitivity value	Sensitivity header value
0×00000000	Normal
0x00000001	Personal
0x00000002	Private
0x00000003	Company-Confidential

### 2.2.2.5 Importance

To set the value of the <u>PidTagImportance</u> property, MIME clients SHOULD write the desired value to an Importance header.

MIME readers map Importance header values to  $\underline{\text{PidTagImportance}}$  values as specified in the following table.

Importance header value	PidTagImportance value
Low	0x00000000
Normal	0x0000001
High	0x00000002

MIME clients MAY use a Priority, X-Priority, or X-MSMail-Priority header instead of an Importance header to set the value of the <a href="PidTagImportance">PidTagImportance</a> property.<a href="Instance">112></a> In that case, MIME readers map the header values to <a href="PidTagImportance">PidTagImportance</a> values, as specified in the following tables. However, if an Importance header is present, MIME readers SHOULD use its value in preference to any of the others.

Priority header value	PidTagImportance value
Non-Urgent	0×0000000
Normal	0x0000001
Urgent	0x00000002 <u>&lt;113&gt;</u>

X-Priority header value	PidTagImportance value
5	0×00000000
4	0×00000000
3	0x0000001
2	0x00000002
1	0x00000002

X-MSMail-Priority header value	PidTagImportance value
Low	0×00000000
Normal	0×00000001
High	0x00000002

# 2.2.2.6 **Subject**

To set the value of the <a href="PidTagSubjectPrefix">PidTagSubjectPrefix</a> and <a href="PidTagNormalizedSubject">PidTagNormalizedSubject</a> properties, MIME clients MUST set the Subject header value, as specified in <a href="[RFC2822]">[RFC2822]</a>.

MIME readers SHOULD analyze the Subject header value into a prefix and a normalized subject value, as specified in section <u>2.2.2.6.1</u>, and then set the values of the <u>PidTagSubjectPrefix</u> and <u>PidTagNormalizedSubject</u> properties, rather than simply setting the value of <u>PidTagSubject</u>. MIME readers can truncate the Subject value; the first 255 characters is a typical length **restriction**.

MIME readers use a Subject header value specified in MIME in preference to an **attSubject** or <u>PidTagSubject</u> value specified in TNEF. They SHOULD, however, use <u>PidTagSubjectPrefix</u> and <u>PidTagNormalizedSubject</u> values from TNEF when they match the MIME subject, because of limitations in the subject normalization algorithm of section <u>2.2.2.6.1</u>.

### 2.2.2.6.1 Normalizing the Subject

If no values are available for <u>PidTagNormalizedSubject</u> and <u>PidTagSubjectPrefix</u> in the MIME message, protocol servers SHOULD parse the Subject property value and set those values as follows. If the Subject header value consists of one, two, or three characters (exclusive of colon (U+003A), blank (U+0020), or digits (U+0030 through U+0039)), followed by a colon (U+003A) and any number of blanks (U+0020), the protocol server SHOULD set the value of <u>PidTagSubjectPrefix</u> to the aforementioned one, two, or three characters appended with a colon and a space (": "), and SHOULD set the value of <u>PidTagNormalizedSubject</u> to the remainder of the Subject header value beginning immediately after the aforementioned blanks.

## 2.2.2.7 Conversation Topic

To set the value of the <u>PidTagConversationTopic</u> property, MIME clients MUST write the desired value to a Thread-Topic header. This value SHOULD be the same as the value of the Subject header, normalized as specified in section <u>2.2.2.6.1</u> to remove any prefix.

MIME readers copy the value of a Thread-Topic header to the value of the  $\underline{\text{PidTagConversationTopic}}$  property.  $\underline{<114>}$  MIME readers SHOULD also use this header value as a hint to normalize the subject, as specified in section  $\underline{2.2.2.6.1}$ , if this value matches the tail of the Subject header value.

#### 2.2.2.8 Conversation Index

To set the value of the <a href="PidTagConversationIndex">PidTagConversationIndex</a> property, MIME clients MUST write the desired value to a Thread-Index header. The property data type is binary, and protocol clients encode the header value using base64 encoding, as specified in <a href="[RFC2045]">[RFC2045]</a>. The format of the desired value is specified in <a href="[MS-OXOMSG]">[MS-OXOMSG]</a>.

MIME readers copy the value of a Thread-Index header to the value of the <a href="PidTagConversationIndex">PidTagConversationIndex</a> property, assuming the base64-encoded text can be successfully decoded to binary data. MIME readers SHOULD ignore a Thread-Index header that does not contain base64-encoded binary data.

### 2.2.2.9 In-Reply-To Message ID

To set the value of the <a href="PidTagInReplyToId">PidTagInReplyToId</a> property, MIME clients MUST write the desired value to an In-Reply-To header, as specified in <a href="IRFC28221">IRFC28221</a>.

MIME readers copy the value of an In-Reply-To header to the value of the <a href="PidTagInReplyToId">PidTagInReplyToId</a> property.

# 2.2.2.10 ReplyBy Time

To set the value of the <u>PidTagReplyTime</u> property, MIME clients MUST set the Reply-By header value, as specified in <u>[RFC2156]</u>.

MIME readers MUST set the value of the <u>PidTagReplyTime</u> property to the value of the Reply-By header, converted to UTC time.

When processing TNEF, MIME readers MUST use a Reply-By header value specified in MIME in preference to a <u>PidTagReplyTime</u> value specified in TNEF.

50 / 108

[MS-OXCMAIL] — v20100729 RFC2822 and MIME to E-Mail Object Conversion Protocol Specification

Copyright © 2010 Microsoft Corporation.

Release: Thursday, July 29, 2010

## 2.2.2.11 Language Properties

To set the value of the <a href="PidTagMessageLocaleId">PidTagMessageLocaleId</a> property, MIME clients MUST set the Content-Language header, as specified in <a href="RFC3282">[RFC3282]</a>.

MIME readers set the value of the <a href="PidTagMessageLocaleId">PidTagMessageLocaleId</a> property by extracting the first language tag from the value of the Content-Language header and mapping it to an LCID, as specified in <a href="MS-LCID">[MS-LCID</a>]. MIME readers SHOULD use the value of a Content-Language header in preference to the value of <a href="PidTagMessageLocaleId">PidTagMessageLocaleId</a> found in the attMsgProps attribute of a TNEF message.

To set the value of the <u>PidNameAcceptLanguage</u> property, MIME clients SHOULD write an Accept-Language header with the desired value. MIME clients MAY write an X-Accept-Language header instead.

MIME readers SHOULD copy the value of either header to the value of the  $\frac{PidNameAcceptLanguage}{PidNameAcceptLanguage}$  property. If both headers are present, MIME readers SHOULD use the Accept-Language header. <115><116>

### 2.2.2.12 Categories

To set the value of the <a href="PidNameKeywords">PidNameKeywords</a> property, MIME clients MUST set the Keywords header, as specified in <a href="RFC2076">[RFC2076]</a>.

MIME readers SHOULD map the value of a Keywords header to the value of the <u>PidNameKeywords</u> property by splitting the Keywords header value at each comma (U+0032), trimming whitespace, and storing each keyword as an individual value of the multiple string **property**.

To prevent conflicts among category schemes in different organizations, MIME readers MAY omit mapping the Keywords header to the <a href="PidNameKeywords">PidNameKeywords</a> property.

### 2.2.2.13 Message Expiry Time

To set the value of the <a href="PidTagExpiryTime">PidTagExpiryTime</a> property, MIME clients MUST set the Expires header to the desired value.

MIME readers copy the value of the Expires header to the value of the <a href="PidTagExpiryTime">PidTagExpiryTime</a> property, after converting it to UTC time.

MIME clients MAY use an Expiry-Date header instead of an Expires header. Protocol servers MUST use the value of the Expires header in preference to Expiry-Date, if both headers are present. <117>

### 2.2.2.14 Suppression of Automatic Replies

To set the value of the <u>PidTagAutoResponseSuppress</u> property to -1, indicating that all automatic replies to the message are to be suppressed, MIME clients SHOULD write an X-AUTO-Response-Suppress header with the value "All". MIME clients MAY, instead, write a Precedence header with any value.

To set the value of the <u>PidTagAutoResponseSuppress</u> property to a more specific value, MIME clients write an X-AUTO-Response-Suppress header with one or more values from the table in section <u>2.1.2.20</u> selected.

header is other than as specified in the table in section  $\underline{2.1.2.20}$ , MIME readers SHOULD ignore the entire header.  $<\underline{120}><\underline{121}>$ 

### 2.2.2.15 Content Class

To set the value of the  $\underline{PidNameContentClass}$  property, MIME clients MUST write a Content-Class header with the desired value.  $\underline{<122>}$ 

MIME readers copy the value of a Content-Class header to the value of the <a href="PidNameContentClass">PidNameContentClass</a> property.

MIME readers SHOULD also set the value of the <a href="PidTagMessageClass">PidTagMessageClass</a> property for certain Content-Class header values as specified in the following table, but only if the value of <a href="PidTagMessageClass">PidTagMessageClass</a> would otherwise be set to "IPM.Note".<123>

Content-Class header value	PidTagMessageClass property value
"fax"	"IPM.Note.Microsoft.Fax"
"fax-ca"	"IPM.Note.Microsoft.Fax.CA"
"missedcall"	"IPM.Note.Microsoft.Missed.Voice"
"voice-uc"	"IPM.Note.Microsoft.Conversation.Voice"
"voice-ca"	"IPM.Note.Microsoft.Voicemail.UM.CA"
"voice"	"IPM.Note.Microsoft.Voicemail.UM"
Starts with "urn:content- class:custom."	"IPM.Note.Custom.", followed by the value of Content-class header, with "urn:content-class:custom." prefix removed.

Additionally, if the Content-Class header value begins with "InfoPath.", then MIME readers SHOULD extract a substring from the header value beginning immediately after the prefix. If this string contains a period character (U+002E), and the first occurrence of this character is not the last one in the string, this string SHOULD be further separated into two substrings. The delimiting period is not included into either one of the substrings.

The first substring SHOULD be additionally checked to match the string format of a GUID string (see <a href="MS-DTYP">[MS-DTYP]</a>). If this check succeeds, the second substring SHOULD be saved as a value of the <a href="PidLidInfoPathFormName">PidLidInfoPathFormName</a> property. In addition, the first substring SHOULD be appended to "IPM.InfoPathForm." and written to the value of the <a href="PidTagMessageClass">PidTagMessageClass</a> property.

If a message that is being processed by a MIME reader is clear signed or opaque signed, as specified in <a href="MS-OXOSMIME">[MS-OXOSMIME]</a>, the appropriate suffix (".SMIME.MultipartSigned" or ".SMIME") SHOULD be appended to the value of <a href="PidTagMessageClass">PidTagMessageClass</a>.

### 2.2.2.16 Message Flagging

To set the value of the <a href="PidLidFlagRequest">PidLidFlagRequest</a> property, MIME clients MUST write an X-Message-Flag header with the desired value.

MIME readers copy the value of an X-Message-Flag header to the value of the  $\frac{PidLidFlagRequest}{PidLidFlagRequest}$  property. In addition, when an X-Message-Flag header is present, MIME readers SHOULD do all the following:  $\frac{<126>}{}$ 

- 1. Set the value of the PidTaqFlaqStatus property to 2 (denoting that the message is flagged).
- 2. Copy the value of the PidTagSubject property to the value of the PidLidToDoTitle property.
- 3. Set the value of the <a href="PidLidTaskStatus">PidLidTaskStatus</a> property to 0 (zero) (denoting that a task is not started).
- 4. Delete or disregard any existing property values for the following properties:

PidLidTaskDueDate

<u>PidLidTaskStartDate</u>

<u>PidTagFlagCompleteTime</u>

PidLidTaskDateCompleted

- 5. Set the value of the <a href="PidLidTaskComplete">PidLidTaskComplete</a> property to FALSE.
- 6. Set the value of the PidLidPercentComplete property to 0.0.
- 7. Set the value of the <a href="PidTagToDoItemFlags">PidTagToDoItemFlags</a> property to 8.

## 2.2.2.17 List Server Properties

To set the values of list server–related properties, MIME clients MUST write headers as specified in the following table.

Property	Preferred header name	Alternate header name
<u>PidTagListHelp</u>	List-Help	X-List-Help
<u>PidTagListSubscribe</u>	List-Subscribe	X-List-Subscribe
<u>PidTagListUnsubscribe</u>	List-Unsubscribe	X-List-Unsubscribe

MIME readers copy header values to property values as specified in the table.<127>

## 2.2.2.18 Payload Properties

To set the value of the <a href="PidTagAttachPayloadClass">PidTagAttachPayloadProviderGuidString</a> properties, MIME clients SHOULD write an X-Payload-Class and an X-Payload-Provider-GUID header, respectively. Such headers SHOULD be written to a MIME entity that will be analyzed as an attachment, as specified in section <a href="2.2.4.<128">2.2.4.<128</a>>

MIME readers MUST copy these header values to the values of the corresponding properties. <129> <130> MIME readers SHOULD ignore these headers when they appear on a MIME entity that is analyzed as a message or message body, rather than as an attachment. <131>

# 2.2.2.19 Purported Sender Domain

MIME readers copy the value of the X-MS-Exchange-Organization-PRD header to the <a href="PidTagPurportedSenderDomain">PidTagPurportedSenderDomain</a> <a href="property">property</a> ([MS-OXPROPS] section <a href="2.983">2.983</a>).<a href="2.983">2.983</a>).

### 2.2.2.20 Sender Id Status

MIME readers copy the value of the X-MS-Exchange-Organization-SenderIdResult header to the <a href="PidTagSenderIdStatus">PidTagSenderIdStatus</a> property ([MS-OXPROPS] section 2.1117).<133> The values of the header are mapped to PidTagSenderIdStatus as specified in [MS-OXCSPAM] section 2.2.1.4.

### 2.2.2.21 Spam Confidence Level

MIME readers parse the value of the X-MS-Exchange-Organization-SCL header as an integer value in the range -1 to 10, and assigns that value to the <a href="PidTagContentFilterSpamConfidenceLevel">PidTagContentFilterSpamConfidenceLevel</a> **property** ([MS-OXPROPS] section 2.720).<134>

# 2.2.2.22 Classification Properties

In order to preserve full client/server data fidelity in the MIME content, if the <a href="PidLidClassified">PidLidClassified</a> property is present in the mail object and is set to TRUE, then MIME clients SHOULD write the following header:<a href="Mailto:<a href="Mailto:SHOULD">MIME clients SHOULD</a> write the following header:<a href="Mailto:<a href="Mailto:SHOULD">MIME clients SHOULD</a> write the following header:<a href="Mailto:SHOULD">MIME clients SHOULD</a> write the following header:<a href="Mailto:Mailto

X-Microsoft-Classified: true

In addition, MIME clients SHOULD write header values for all of X-Microsoft-Classification, X-Microsoft-Classification-GUID, and X-Microsoft-Classification-Keep.

When the appropriate X-Microsoft-Classified header is present, MIME readers SHOULD map or copy all classification header values to their corresponding property values, as specified in the following table. If the X-Microsoft-Classified header is missing or has a value other than "true", MIME readers SHOULD NOT set any of the five property values listed in the table. <136><137>

Classification header	Classification property	Header value mapping
X-Microsoft-Classified	<u>PidLidClassified</u>	"true" maps to TRUE.
X-Microsoft-ClassKeep	<u>PidLidClassificationKeep</u>	"true" maps to TRUE. "false" maps to FALSE.
X-Microsoft- Classification	<u>PidLidClassification</u>	No mapping. The string value is copied directly.
X-Microsoft-ClassDesc	PidLidClassificationDescription	No mapping. The string value is copied directly.
X-Microsoft-ClassID	<u>PidLidClassificationGuid</u>	No mapping. The string value is copied directly.

## 2.2.2.23 Unified Messaging Properties

To set the values of **unified messaging** properties, MIME clients SHOULD write the desired value to the corresponding header, as specified in the following table.  $\leq 138 \geq$ 

Header name	Property
X-CallingTelephoneNumber	<u>PidTagSenderTelephoneNumber</u>
X-	<u>PidTaqVoiceMessageSenderName</u>

54 / 108

[MS-OXCMAIL] — v20100729 RFC2822 and MIME to E-Mail Object Conversion Protocol Specification

Copyright © 2010 Microsoft Corporation.

Release: Thursday, July 29, 2010

Header name	Property	
VoiceMessageSenderName		
X-AttachmentOrder	<u>PidTagVoiceMessageAttachmentOrder</u>	
X-CallID	<u>PidTagCallId</u>	
X-VoiceMessageDuration	<u>PidTagVoiceMessageDuration</u> ; header value MUST be parsed as PtypInteger32	
X-FaxNumberOfPages	<u>PidTagFaxNumberOfPages</u> ; header value MUST be parsed as PtypInteger32	

MIME readers SHOULD copy header values to property values, as specified in the table. <139>

#### 2.2.2.24 Content-ID

To set the value of the <a href="PidTagBodyContentId">PidTagBodyContentId</a> property, MIME clients MUST write the desired value to a Content-ID header on a MIME entity that maps to a message body, as specified in section <a href="2.2.3">2.2.3</a>.

MIME readers SHOULD copy the value of a Content-ID header on such a MIME entity to the value of the <a href="PidTagBodyContentId">PidTagBodyContentId</a> property.<a href="PidTagBodyContentId">PidTagBodyContentId</a> property.<a href="PidTagBodyContentId">PidTagBodyContentId</a> property.<a href="PidTagBodyContentId">PidTagBodyContentId</a> property.<a href="PidTagBodyContentId">PidTagBodyContentId</a> property.<a href="PidTagBodyContentId">PidTagBodyContentId</a> property.

MIME clients can write either a Content-ID or a Content-Location header, but SHOULD NOT write both on a single MIME entity.

## 2.2.2.25 Content-Base

To set the value of the <u>PidNameContentBase</u> property, MIME clients MUST write the desired value to a Content-Base header on a MIME entity that maps to a message body, as specified in section <u>2.2.3</u>.

MIME readers copy the value of a Content-Base header on such a MIME entity to the value of the <a href="PidNameContentBase">PidNameContentBase</a> property.

To set the value of the <u>PidNameContentBase</u> property, MIME clients SHOULD write the desired value to a Content-Base header on a MIME entity that maps to a Message object (top-level or attached).

MIME readers SHOULD copy the value of a Content-Base header on such a MIME entity to the value of the  $\underline{\text{PidNameContentBase}}$  property.  $\underline{<143>}$ 

### 2.2.2.26 Content-Location

To set the value of the <a href="PidTagBodyContentLocation">PidTagBodyContentLocation</a> property,<<a href="PidTagBodyContentLocation">144><145></a> MIME clients SHOULD write the desired value to a Content-Location header on a MIME entity that maps to a message body, as specified in section <a href="PidTagBodyContentLocation">2.2.3</a>.

MIME readers SHOULD copy the value of a Content-Location header on such a MIME entity to the value of the <a href="PidTagBodyContentLocation">PidTagBodyContentLocation</a> property.<a href="PidTagBodyContentLocation">PidTagBodyContentLocation</a> property.<a href="PidTagBodyContentLocation">PidTagBodyContentLocation</a> property.

#### 2.2.2.27 XRef

To set the value of the <u>PidNameCrossReference</u> property, MIME clients MUST write the desired value to an XRef header.

MIME readers copy the value of an XRef header to the value of the  $\frac{PidNameCrossReference}{PidNameCrossReference}$ 

55 / 108

[MS-OXCMAIL] — v20100729 RFC2822 and MIME to E-Mail Object Conversion Protocol Specification

Copyright © 2010 Microsoft Corporation.

Release: Thursday, July 29, 2010

## 2.2.2.28 PidTagTransportMessageHeaders

MIME readers SHOULD copy all headers, with certain exceptions, from an inbound message to the value of the <a href="PidTagTransportMessageHeaders">PidTagTransportMessageHeaders</a> property. With the exception of headers specifically mentioned in section <a href="2.1.2">2.1.2</a>, headers that begin with the reserved name prefixes "X-MS-Exchange-Organization-" and "X-MS-Exchange-Forest-" SHOULD NOT be copied to <a href="PidTagTransportMessageHeaders">PidTagTransportMessageHeaders</a>.

Clients SHOULD NOT set the value of <u>PidTagTransportMessageHeaders</u>. This property value is set only by MIME readers upon delivery of a message from SMTP, in which case it SHOULD be set to the header of the **top-level message** (with exceptions as already specified).

## 2.2.2.29 Generic Headers in PS\_INTERNET\_HEADERS

To create a named property in the PS\_INTERNET\_HEADERS property set, whose name is a header name and whose value is a header value, MIME clients MUST create a header with the desired name and value.

For each such header, MIME readers SHOULD create a **named property** as follows: <148><149><150>

- The PropertyName **GUID** is "%X86.03.02.00.00.00.00.00.00.C0.00.00.00.00.00.46".
- The PropertyName name is the header name.
- The property value is the header value. If the header value was encoded according to [RFC2047], MIME readers MUST decode it.

MIME readers MUST NOT create such named properties for any MIME header that is mapped to a different property, as specified elsewhere in this section. MIME readers SHOULD NOT create such named properties for any of the following MIME headers:

- Received
- Resent-From
- Resent-Sender
- Resent-Date
- Resent-Message-Id
- Content-Type
- Content-Disposition
- Content-Description
- Content-Transfer-Encoding
- Content-ID
- Content-MD5
- MIME-Version
- Return-Path

- Comments
- AdHoc
- Apparently-To
- Approved
- Control
- Distribution
- Encoding
- FollowUp-To
- Lines
- Bytes
- Article
- Supercedes
- NewsGroups
- NntpPostingHost
- Organization
- Path
- RR
- Summary
- Trace
- Encrypted
- X-MimeOle
- X-MS-TNEF-Correlator
- Any header the name of which begins with "X-MS-Exchange-Organization-" or "X-MS-Exchange-Forest-", except for the following:
  - X-MS-Exchange-Organization-AuthAs
  - X-MS-Exchange-Organization-AuthDomain
  - X-MS-Exchange-Organization-AuthMechanism
  - X-MS-Exchange-Organization-AuthSource

## 2.2.3 Body Text

Unlike MIME, which allows an arbitrary number of inline text body parts, message objects distinguish one text body part as the message body.

### 2.2.3.1 Client Actions

To send the value of <a href="PidTagBody">PidTagBody</a> as the definitive body text, MIME clients SHOULD create a MIME message in which the first or only element has "text/plain" as the value of the Content-Type header, and that element's body contains the text. MIME clients SHOULD specify the charset of the message body text on the corresponding MIME element.

To send the value of <u>PidTagHtml</u> as the definitive body text, MIME clients SHOULD create a MIME message in which the first or only MIME element has "text/HTML" as the value of the Content-Type header, and that element's body contains a well-formed HTML document. Clients SHOULD generate a multipart/alternative structure with a text/plain representation (see Example 1), so that a greater number of clients can process the message.

To send the value of <u>PidTagRtfCompressed</u> as the definitive body text, MIME clients SHOULD create a MIME message that contains a TNEF body part, as specified at the beginning of section <u>2</u>, and write the desired value of <u>PidTagRtfCompressed</u> into the attMsgProps attribute of the TNEF.

# 2.2.3.2 Determining Which MIME Element Is the Message Body

The rules a MIME reader follows for selecting a message body are both qualifying, or positive, and disqualifying, or negative. To qualify as a message body, a MIME entity MUST meet at least one of the following conditions:

- Content-Type header value is "text/plain", "text/HTML", "text/enriched", or "text/calendar".
- Content-Type header value is "multipart/alternative" and at least one child MIME entity is "text/plain", "text/HTML", "text/enriched", or "text/calendar".
- Content-Type header value is "multipart/related", and its first child MIME entity is either "text/HTML", or "multipart/alternative" with at least one text/HTML child MIME entity.

To qualify as a message body, a MIME entity MUST NOT have a Content-Disposition header with the value "attachment".

In all cases, it is the text body part and not the containing multipart itself that is mapped to the message body.

MIME readers select the first MIME entity that qualifies according to the rules as the message body. MIME readers SHOULD then map the content of the selected MIME entity to a message object property value according to the following rules:

- If the body MIME entity is a single text/plain, copy its content to the value of the <u>PidTagBody</u> property.
- 2. If the body MIME entity is a single text/HTML, copy its content to the value of the <a href="PidTagHtml">PidTagHtml</a> property.
- 3. If the body MIME entity is a single text/enriched, convert its content to HTML and copy the result to the value of the <a href="PidTagHtml">PidTagHtml</a> property.
- 4. If the body MIME entity is a single text/calendar, parse the iCalendar document and copy the value of the DESCRIPTION property to <u>PidTagBody</u>. If the DESCRIPTION property is missing, MIME readers can use the value of the COMMENT property instead. For details, see <u>[MS-OXCICAL]</u>.
- 5. If the body MIME entity is multipart/alternative, MIME readers SHOULD select the last child entity that has one of the four eligible types ("text/plain", "text/HTML", "text/enriched", or

"text/calendar") and map it. However, if the last child entity is text/calendar and one of the preceding entities is text/HTML, MIME readers SHOULD map the text/HTML, instead of the DESCRIPTION property of the text/calendar, to <a href="PidTagRtfCompressed">PidTagRtfCompressed</a>.

6. If the body MIME entity is multipart/related, identify the first child MIME entity that is either text/HTML or multipart/alternative and map it according to rules 1-5.

### 2.2.3.2.1 Selecting the Primary Message Text MIME Element

When alternative text MIME elements are present and eligible for use as the message body, as specified in section 2.2.3.2, MIME readers SHOULD choose a MIME element to populate the message body text by using the following ranking of content types:

- text/HTML
- text/enriched
- text/plain
- text/calendar (but only if the METHOD property value of the text/calendar body part is PUBLISH, REQUEST, REPLY, or CANCEL)

If text/HTML is selected, MIME readers copy the MIME element body text to the value of the <a href="PidTagHtml">PidTagHtml</a> property, map the charset parameter of the MIME element's Content-Type header to a code page, and set the value of the <a href="PidTagInternetCodepage">PidTagInternetCodepage</a> property to that code page. If the charset parameter is not present, MIME readers can use the value of a Content-Type meta tag in the HTML document, but SHOULD verify its validity before using it.

If text/plain is selected, MIME readers convert the plain text to UTF-16LE and write the resulting text to the value of the <a href="PidTagBody">PidTagBody</a> property. MIME readers SHOULD, in addition, map the value of the charset parameter of the MIME element's Content-Type header to a code page, and set the value of the <a href="PidTagInternetCodepage">PidTagInternetCodepage</a> property to that code page.

If text/enriched is selected, MIME readers convert the MIME element body text to either text/plain, text/HTML, or RTF, and handle that as previously specified.

If both text/HTML and text/calendar body parts are present and eligible for use as message body, instead of writing text to the <a href="PidTagHtml">PidTagHtml</a> property, MIME readers SHOULD convert the HTML text to RTF and write it to the value of the <a href="PidTagRtfCompressed">PidTagRtfCompressed</a> property. Alternatively, MIME readers can choose to use plain text from a text/plain body part or from data in the text/calendar body part, as specified in <a href="MS-OXCICAL">[MS-OXCICAL</a>]. MIME readers MUST NOT set the <a href="PidTagHtml">PidTagHtml</a> property on a calendar or meeting message object.

#### 2.2.4 Attachments

During MIME analysis, MIME readers classify all non-multipart MIME entities and multipart/appledouble MIME entities (that contain appropriate child MIME sub-parts) into the following three categories:

- 1. MIME entities that can potentially represent the message body.
- 2. MIME entities that represent non-inline attachments.
- 3. MIME entities that represent attachments that can potentially be inline.

All MIME entities that can be classified as attachments (2nd or 3rd category) SHOULD be treated by MIME readers as attachment MIME part, and an entry in an attachment table SHOULD be created for

each such MIME part. However, depending on the value of the Content-Type MIME header, analysis SHOULD be done differently, as follows:

- 1. message/rfc822 MIME entities SHOULD be treated as embedded message attachments, as specified in section 2.2.4.3.
- 2. Multipart/appledouble, application/applefile, and application/mac-binhex40 MIME entities SHOULD be treated as Macintosh attachments, as specified in section 2.2.4.2.
- 3. Message/external-body attachments SHOULD be treated as external body attachments, as specified in section 2.2.5.
- 4. All other attachments SHOULD be treated as regular file attachments, as specified in section 2.2.4.1.

If no Content-Type header is present on a MIME entity, MIME readers SHOULD treat it as text/plain (unless this MIME entity is a sub-part of multipart/digest, in which case the default value for the Content-Type MIME header is message/rfc822).

## 2.2.4.1 Regular File Attachment MIME Part Analysis

When creating an attachment object for a regular file attachment, MIME readers set the value of the <a href="PidTagAttachMethod">PidTagAttachMethod</a> property to 0x00000001.

#### 2.2.4.1.1 File name

The attachment file name SHOULD be determined by MIME readers in the following order:

- 1. If the Content-Disposition header exists on the attachment MIME entity, and a non-empty filename parameter is available on this header, the filename parameter value SHOULD be used.
- 2. Otherwise, if the Content-Type header is available on the attachment MIME entity, and a non-empty name parameter is available on this header, the name parameter value SHOULD be used.
- 3. Otherwise, if the Content-Transfer-Encoding header is set to "binhex", MIME readers SHOULD try to parse MIME part body as MacBinary structure, as specified in section 2.2.4.2.3. Only the first 128 bytes of the MIME body (decoded with binhex, see [RFC1741]) SHOULD be parsed. If parsing of MacBinary structure succeeds, file name data from this structure SHOULD be used.
- 4. Otherwise, if the attachment MIME part body is encoded with uuencode (see section 2.3.1 and [IEEE1003.1]), and it contains file name data, this file name SHOULD be used.
- 5. Otherwise, if the Content-Description header is available on the attachment and its value is non-empty, it SHOULD be used as the file name value for an attachment. (Even if a file name for an attachment was found in one of the previous steps, this value SHOULD be written to <a href="PidTagDisplayName">PidTagDisplayName</a> for an attachment.)

MIME readers SHOULD sanitize the resulting file name and display name by removing characters that are not legal. Invalid characters are listed in the following table. <151>

Description	Code point	Character
Control characters	U+0000 through U+001F<152>	
Double quote	U+0022	п
Forward slash	U+002F	/

Description	Code point	Character
Colon	U+003A	:
Left angle bracket	U+003C	<
Right angle bracket	U+003E	>
Pipe	U+007C	I
Backslash	U+005C	\

The following steps SHOULD then be applied both to the attachment file name and the display name (if the display name is not available, the empty string SHOULD be used): <153>

- Replace all Unicode separator characters with spaces.
- Separate name into base and extension parts. The extension is defined as the trailing part of a name that starts after the last appearance of a "." character (U+002E) in the name, or an empty string if name contains no such character.
- Remove all leading and trailing spaces and leading and trailing "." (U+002E) characters from both the base and the extension.<154>

If the extension part of the display name is not empty and does not match the extension part of file name, it SHOULD be appended to the base part of display name.

If the file name base and/or file name extension is empty, the MIME reader SHOULD generate an attachment file name base and/or extension. The filename can be created using any file name generation convention that conforms to the filename guidelines specified in this section.<155>

After that, if the base part of the display name is empty, it SHOULD be replaced with the base part of the file name. <156> Finally, the file name base, file name extension, and display name SHOULD be reassembled from the base and extension parts and saved in the appropriate properties, as specified in the following table.

Property	Value
<u>PidTagDisplayName</u>	<display base="" name="">.<file extension="" name=""></file></display>
<u>PidTagAttachLongFilename</u>	<file base="" name="">.<file extension="" name=""></file></file>
PidTagAttachExtension	. <file extension="" name=""></file>

The value saved to <a href="PidTagAttachLongFilename">PidTagAttachLongFilename</a> SHOULD be further processed to form a valid 8.3 name, and then written to <a href="PidTagAttachFilename">PidTagAttachFilename</a>, as follows:<a href="PidTagAttachFilename"><a href="PidTagAttachFilename">PidTagAttachFilename</a>, as follows:<a href="PidTagAttachFilename"><a href="PidTagAttachFilename">PidTagAttachFilename</a>, as follows:<a href="PidTagAttachFilename"><a href="PidTagAttachFilename">PidTagAttachFilename</a>, as follows:<a href="PidTagAttachFilenam

- The value SHOULD be first separated into name and extension parts, using the last "." character (U+002E) as a separator. If no such character is present, or the only appearance of this character is in the beginning of the file name, the name part is considered to be empty but the extension is not empty; <158> the separator character itself is not included into the name or extension.
- 2. Replace the following characters with an underscore (U+005F): plus sign "+" (U+002B), comma "," (U+002C), equal sign "=" (U+003D), left square bracket "[" (U+005B), right square bracket "]" (U+005D), semicolon ";" (U+003B).<159><160>

- 3. Remove the following characters: space (U+0020), period "." (U+002E), apostrophe "'' (U+0027), asterisk "\*" (U+002A), question mark "?" (U+003F), as well as characters with a UTF8 code greater than 127.<161>
- 4. If name is empty after removing such characters, MIME readers SHOULD generate a non-empty value.<162>
- 5. Trim the name part of the file name to 8 characters, and the extension part to 3 characters.<a href="mailto:s163"><a href="mailto
- 6. If either name or extension was shortened, the name part SHOULD additionally be trimmed to 6 characters, and "~1" SHOULD be added to its end.<164><165>
- 7. Recombine the file name and extension, separated by a single "." (U+002E).

### **2.2.4.1.2** Content Type

MIME readers SHOULD save the value of the Content-Type MIME header in the <a href="PidTagAttachMimeTag">PidTagAttachMimeTag</a> property during MIME analysis. The following notes apply for specific values of this header:

- The "application/ms-TNEF" value SHOULD be replaced with "application/octet-stream". This is in the rare case when a TNEF body part is corrupt and cannot be completely processed.<a href="square"><166</a>>Ordinarily, a TNEF body part SHOULD NOT be written to an attachment, but analyzed into message object properties and discarded.
- The values "application/x-pkcs7-MIME" and "application/pkcs7-MIME": the entire Content-Type header value, including all parameter names and values, SHOULD be written to the <u>PidNameContentType</u> property value.
- For Content-Type values that start with "text/", if a charset parameter is present, the parameter value SHOULD be written to the <a href="https://extAttachmentCharset">PidTagTextAttachmentCharset</a> property.

#### 2.2.4.1.3 Attachment Creation and Modification Date

If a Content-Disposition MIME header is present on the attachment MIME part, MIME readers SHOULD use its parameters to set creation and modification dates on the attachment object.<a href="font-section"><<167></a> If a parameter is missing or its value is not a valid date, the corresponding property value SHOULD NOT be set.<a href="font-section"><<168></a> Date and time values MUST be translated to UTC.

Content-Disposition parameter name	Property
creation-date	PidTagCreationTime
modification-date	PidTagLastModificationTime<169>

#### 2.2.4.1.4 Attachment Content-Id, Content-Base, and Content-Location

If a Content-Id MIME header is present on the attachment MIME part, MIME readers SHOULD copy its value to the <a href="PidTagAttachContentId">PidTagAttachContentId</a> property. If this value starts with "<" (U+003C) and/or ends with '>' (U+003E), these characters SHOULD be removed.

If a Content-Location MIME header is present on the attachment MIME part, its value SHOULD be saved in the <a href="https://example.com/PidTagAttachContentLocation">PidTagAttachContentLocation</a> property.

If a Content-Base MIME header is present on the attachment MIME part, MIME readers SHOULD copy its value to the <a href="PidTagAttachContentBase">PidTagAttachContentBase</a> property. <a href="PidTagAttachContentBase">170></a>

Additionally, if an attachment MIME part is a child of a multipart/related MIME element, and either a Content-Id or Content-Location MIME header is present, MIME readers SHOULD mark the attachment as inline, as specified in section 2.1.4.1.2. <171> MIME readers SHOULD verify whether the attachment is actually referenced from the message body, and mark it as inline only if that is the case; but MAY mark it as inline unconditionally. <172>

### 2.2.4.1.5 Attachment Content-Transfer-Encoding and MIME Part Body

As specified in [RFC2045], a Content-Transfer-Encoding header might be present on the attachment MIME part. MIME readers SHOULD support the following values for this header:

- Base64. See [RFC2045]
- Quoted-printable. See [RFC2045]
- 7bit. See [RFC2045]
- 8bit. See [RFC3516]
- Binary. See [RFC3030]
- Mac-binhex40
- X-uuencode
- X-uue

As specified in <a>[RFC2045]</a>, if the Content-Transfer-Encoding MIME header is missing, MIME readers MUST behave as if it were set to 7bit.

The attachment's content SHOULD be decoded by using the appropriate decoding procedure and saved as the value of the <a href="PidTagAttachDataBinary">PidTagAttachDataBinary</a> property. MIME readers SHOULD, as a rule, use <a href="RopOpenStream">RopOpenStream</a> (as specified in <a href="[MS-OXCROPS]">[MS-OXCROPS]</a>) to create this property value.

The encoding values mac-binhex40, x-uuencode, and x-uue are non-standard. If a "mac-binhex40" Content-Transfer-Encoding value is encountered, MIME readers SHOULD treat the MIME part body as if it had a Content-Type header value of "application/mac-binhex40" and process it as specified in section 2.2.4.2.3.

However, in the unlikely case of an actual "application/mac-binhex40" Content-Type, MIME readers SHOULD extract only the data fork from the MIME element content and use it as the value of the Attachment object's <a href="PidTagAttachDataBinary">PidTagAttachDataBinary</a> property. For X-uuencode and X-uue values, MIME readers SHOULD treat the attachment content as encoded with uuencode (see <a href="IEEE1003.1]</a>). The decoded value SHOULD be written to the attachment object's <a href="PidTagAttachDataBinary">PidTagAttachDataBinary</a> property value.

## 2.2.4.2 Apple File Formats

[RFC1740] and [RFC1741] specify the use of the MIME Content-Types multipart/appledouble, application/applefile, and application/mac-binhex40 to encode files that originate from a Macintosh operating system, to preserve additional data that might be available for these files in that operating system. MIME readers SHOULD preserve this additional data for attached files to enable full support of Macintosh-based client applications.

In particular, the Attachment object content that is stored in <a href="PidTagAttachDataBinary">PidTagAttachDataBinary</a> MUST contain a MacBinary stream. This stream format incorporates both the resource and data forks, as well as certain metadata.

Note that MIME analysis of application/applefile attachments is specified differently, depending on whether the application/applefile MIME entity is a sub-part of multipart/appledouble.

### 2.2.4.2.1 Multipart/Appledouble

A MIME element with Content-Type multipart/appledouble, as specified in [RFC1740], has two child MIME elements. The "header part" has a Content-Type of application/applefile; the "data part" can have any MIME content-type except application/applefile or another multipart Content-Type.

As a MIME reader copies data from a multipart/appledouble MIME entity to an Attachment object, it analyzes the three parts in the following sequence:

- 1. The header part (typically the first child of multipart/appledouble).
- 2. The data part (typically the second child of multipart/appledouble).
- 3. The multipart/appledouble envelope itself.

Property values that are set as a result of MIME header analysis of a particular MIME part overwrite property values that are set as a result of previous MIME part analysis.

The procedure of header analysis for any part of a multipart/appledouble MIME part is similar to the procedure for ordinary file attachments specified in section 2.2.4.1, with the following additions:

MIME readers set the value of the <a href="PidTagAttachMimeTag">PidTagAttachMimeTag</a> property to "multipart/appledouble".

MIME readers set the value of the <u>PidTagAttachEncoding</u> property to the following byte sequence (in hexadecimal): "%x2A.86.48.86.F7.14.03.0B.01".

MIME readers copy the value of the Content-Type header on the data part to the value of the  $\frac{\text{PidNameAttachmentMacContentType}}{\text{PidNameAttachmentMacContentType}}$  property. <173>

MIME readers SHOULD copy the entire MIME body of the header part to the value of the Attachment object's <a href="PidNameAttachmentMacInfo">PidNameAttachmentMacInfo</a> property.<a href="PidNameAttachmentMacInfo">PidNameAttachmentMacInfo</a> property.

MIME readers copy file creator and file type information taken from the MacBinary representation of the attachment, to the value of the <a href="PidTagAttachAdditionalInformation">PidTagAttachAdditionalInformation</a> property, with special formatting as follows; the file creator and type fields are both unsigned 32-bit integers in big-endian format:

A single byte, value "0x3A" (colon character).

The file creator, encoded by the rule that follows.

A single byte, value "0x3A" (colon character).

The file type, encoded by the rule that follows.

A single byte, value "0x00".

Encoding is done from the highest-order byte to the lowest-order byte, by using the following scheme:

- Single bytes with values for "\" (%x5C), ":" (%x3A), and ";" (%x3B) are replaced with two-byte sequences: "\\" (%x5C.5C), "\:" (%x5C.3A), and "\;" (%x5C.3B) respectively.
- Single bytes with values less than 32, greater than 251, or equal to 127 are encoded by a backslash (%x5C), followed by the byte value in octal, padded with zeroes to 3 digits. So, for example, a "0x01" byte is encoded as "\001", and "0xFF" is encoded as "\377".

If parsing of the header part fails, MIME readers SHOULD reject the entire message as not MIME compliant. <175>

If the AppleSingle structure from the header part contains a file name for this attachment, it SHOULD be used as the file name only if no file name was found during processing of the MIME headers. <176>

## 2.2.4.2.2 Application/Applefile

This section specifies MIME analysis for MIME parts with Content-Type application/applefile which are not sub-parts of a MIME part with Content-Type multipart/appledouble.

The procedure of MIME header analysis for application/applefile attachments is the same as for the procedure for ordinary file attachments specified in section 2.2.4.1, with one exception:

MIME readers set the value of the <a href="PidTagAttachMimeTag">PidTagAttachMimeTag</a> property to "application/applefile".

Processing of MIME content SHOULD include parsing the AppleSingle structure, defined in <a href="[RFC1740]">[RFC1740]</a>. MIME readers SHOULD use the data from this structure to fill the <a href="PidTagAttachDataBinary">PidTagAttachDataBinary</a> property and the <a href="PidNameAttachmentMacInfo">PidNameAttachmentMacInfo</a> property with appropriate structures, as specified in section <a href="2.2.4.2.1">2.2.4.2.1</a>.

If MIME body data does not match the definition of the AppleSingle structure (see [RFC1740]), MIME readers can choose to try to interpret the body of this MIME part as a MacBinary structure. If this succeeds, MIME readers SHOULD copy the resulting MacBinary structure to the value of the PidTagAttachDataBinary property, and PidNameAttachmentMacInfo SHOULD be filled with appropriate data from the MacBinary structure. The value of the PidNameAttachmentMacInfo property SHOULD be application/applefile data that contains only the header and resource fork sections. But if the MIME reader fails to parse the MIME body, the entire message SHOULD be rejected as not MIME compliant.<177>

If the AppleSingle or MacBinary structure contains a file name for this attachment, it SHOULD be used only if no file name was found during analysis of the attachment's MIME headers.<a href="mailto:structure">< 178></a>

The remainder of this section specifies how MIME readers SHOULD map elements from AppleSingle format, which can have Content-Type of multipart/appledouble, or application/applefile, to MacBinary data in the value of the PidTagAttachDataBinary property.<179>

The general structure of AppleSingle format is described in [RFC1740]. In short, this data structure contains a header part, followed by some number of entries. Each of these entries is identified by a number (AppleSingleEntryId, unsigned 32-bit integer), which defines the internal structure of its binary data. The value of each AppleSingleEntryId, along with the definition of the structure of each entry, is specified by [RFC1740]. Custom entries are also allowed in this format.

The MacBinary structure consists of the following five parts; each part is padded to a 128-byte boundary, and all parts except the header are optional: <180>

- 1. Header
- 2. Additional header data
- 3. Actual file data (data fork)
- 4. Resource fork
- 5. Comment

The structure of the MacBinary header, with comments on usage of each field by MIME readers, is shown in the following table. All offsets and lengths are in bytes, and all integers use big-endian byte ordering.

Field offset	Field length	Description	
0	1	Old version number, MUST be zero.	
1	1	Length of file name, unsigned byte; MUST be less than 64.	
2	63	File name, in ASCII; characters beyond the length specified in byte 1 MUST be ignored. <a href="mailto:specified">specified</a> in byte 1 MUST be	
65	4	File type data, normally expressed as four characters.	
69	4	File creator data, normally expressed as four characters.	
73	1	Finder <b>flags</b> , bits 15:8.	
74	1	Pad, MUST be 0 (zero).	
75	2	Icon vertical location, unsigned 16-bit integer.	
77	2	Icon horizontal location, unsigned 16-bit integer.	
79	2	File's folder ID.	
81	1	File protected flag, low order bit.	
82	1	Pad, MUST be 0.	
83	4	Data fork length, signed 32-bit integer, zero if there is no data fork.	
87	4	Resource fork length, signed 32-bit integer, zero if there is no resource fork.	
91	4	File creation date, signed 32-bit integer representing a number of seconds since (or before, if negative) midnight, 01/01/2000, UTC.	
95	4	File modification date, signed 32-bit integer representing a number of seconds since (or before, if negative) midnight, 01/01/2000, UTC.	
99	2	Comment length, unsigned 16-bit integer, MUST be 0 (zero).	
101	1	Finder flags, bits 7:0.	
102	4	Signature. MIME reader MUST set this value to "mBIN" (%x6D.42.49.4E).	

Field offset	Field length	Description	
107		Extended finder flags, MIME reader SHOULD set to 0 (zero).	
108	12	Zero fill.	
120	2	Secondary header length, MUST be 0 (zero).	
122	1	MacBinary version number. MUST be set to 130 (0x82), indicating MacBinary III, when the MIME reader creates the MacBinary structure.	
123	1	Minimum MacBinary version supported by this structure. MUST be set to 129 (0x81), indicating MacBinary II, when the MIME reader creates the MacBinary structure.	
124	2	CRC of previous 124 bytes. MIME writers SHOULD NOT validate this value. MIME readers SHOULD calculate this value by appling a Cyclic Redundancy Check algorithm on the first 124 bytes of the header. The CRC algorithm used by MacBinary is the CCITT algorithm, which uses the polynomial 0x1024. For more information on CRC-CCITT, see [X25].	
Bytes 126:127		Zero fill.	

When processing AppleSingle data, MIME readers MUST map AppleSingle fields to MacBinary fields as specified in the following table.

AppleSingleEntryId and type	MacBinary field	Comment
1, data fork	Bytes 83:86 – length; MacBinary data fork part	This mapping SHOULD only be used by MIME readers in MIME analysis of a stand-alone application/applefile, because (according to <a href="[RFC1740]">[RFC1740]</a> ) data fork SHOULD be in a separate MIME part in multipart/appledouble case.
2, Resource fork	Bytes 87:90 – length; MacBinary resource fork part	If length is 0 (zero), MIME writers SHOULD NOT create this entry in AppleSingle.
3, ASCII string	Byte 1 - length, Bytes 2:64 - ASCII string value (only length bytes used)	File name. Note that MacBinary limits this string to 63 bytes. Excess bytes MUST be truncated.
8, ASFileDates structure, create	Bytes 91:94	File creation date, MIME readers SHOULD map it for AppleSingle to MacBinary conversion.
8, ASFileDates structure, modify	Bytes 95:98	File modification date, MIME readers SHOULD map it for AppleSingle to MacBinary conversion.
8, ASFileDates structure, access	None	MIME writers SHOULD set to 0 (zero) on conversion to AppleSingle.
8, ASFileDates structure,	None	MIME writers SHOULD set to 0 (zero) on conversion to AppleSingle.

AppleSingleEntryId and type	MacBinary field	Comment
backup		
9, ASFinderInfo structure, ioFlFndrInfo.fdType	Bytes 65:68	File type information.
9, ASFinderInfo structure, ioFlFndrInfo.fdCreator	Bytes 69:72	File creator information.
9, ASFinderInfo structure, ioFlFndrInfo.fdFlags	Byte 73 – bits 15:8 Byte 101 – bits 7:0	File finder flags word. MIME readers SHOULD map this element for AppleSingle to MacBinary conversion.
9, ASFinderInfo structure ioFlFndrInfo.fdLocation.v	Bytes 75:76 <u>&lt;183&gt;</u>	Icon vertical location MIME readers SHOULD map this element for AppleSingle to MacBinary conversion.
9, ASFinderInfo structure, ioFlFndrInfo.fdLocation.h	Bytes 77:78 <u>&lt;184&gt;</u>	Icon horizontal location. MIME readers SHOULD map this element for AppleSingle to MacBinary conversion.
9, ASFinderInfo structure, ioFlFndrInfo.fdFldr	Bytes79:80	File folder ID. MIME readers SHOULD map this element for AppleSingle to MacBinary conversion.
9, ASFinderInfo structure, ioFlXFndrInfo	None	MIME writers SHOULD fill with zeros on conversion to AppleSingle.
10, ASMacInfo structure, filler	None	MIME writers SHOULD fill with zeros on conversion to AppleSingle.
10, ASMacInfo structure, ioFlAttrib, bit 1	Byte 81, low order bit	Protected flag. MIME readers SHOULD map this element for AppleSingle to MacBinary conversion.

Conversion from a full AppleSingle structure, found in a stand-alone application/applefile MIME element that is not a child of multipart/appledouble, to a reduced AppleSingle structure that SHOULD be used as a child of multipart/appledouble, is done simply by removing the entry with AppleSingleEntryId equal to 1 (the data fork) and adjusting the AppleSingle header accordingly.

### 2.2.4.2.3 Application/Mac-binhex40

This section specifies MIME analysis for MIME parts with Content-Type application/mac-binhex40, as specified in [RFC1741].

The procedure of MIME header analysis for application/mac-binhex40 attachments is the same as for the procedure for ordinary file attachments that is specified in section 2.2.4.1, with the following exceptions:

- 1. MIME readers set the value of the <a href="PidTagAttachMimeTag">PidTagAttachMimeTag</a> property to "application/mac-binhex40".
- 2. The value of the Content-Transfer-Encoding header MUST be ignored.<a href="mailto:<a href="mailto:186"><a href=mailto:186"><a href=mailto:186"><a href=mailto:186"><a href=mai

Processing of the MIME body SHOULD include parsing a binary structure of the decoded content, as specified in <a href="[RFC1741">[RFC1741]</a>. MIME readers SHOULD use the header and resource fork data from this structure to fill the <a href="PidNameAttachmentMacInfo">PidNameAttachmentMacInfo</a> property with appropriate data, as specified in

section <u>2.2.4.2.1</u>. MIME readers SHOULD also use this data to fill the MacBinary structure, which SHOULD be written to the value of the <u>PidTagAttachDataBinary</u> property.<<u>187></u>

If parsing of the BinHex data fails, the entire message SHOULD be rejected by the MIME reader as not MIME compliant.<188>

### 2.2.4.3 Attached Messages

If an attachment MIME part has its Content-Type MIME header set to message/rfc822 (or no Content-Type header is present, and this MIME part is a sub-part of the multipart/digest MIME part), MIME readers SHOULD treat this attachment as an embedded message attachment, and set the value of the attachment object's <a href="PidTagAttachMethod">PidTagAttachMethod</a> property to "5".

MIME analysis for MIME headers SHOULD be performed by the server in the same way as for ordinary file attachments, with the exception that the procedure for extracting the display name and file name for the attachment is different.

The display name for embedded message attachments is extracted from MIME part headers in the following order:

- 1. If a Content-Type MIME header is available on the attachment MIME part, and a non-empty name parameter is available on this header, its value SHOULD be used, else
- 2. If a Content-Disposition MIME header is available on the attachment MIME part, and a non-empty filename parameter is available on this header, its value SHOULD be used, else
- 3. If a Content-Description MIME header is available on the attachment, and its value is non-empty, it SHOULD be used,<191> else
- 4. If a Subject header is available on the attachments, and its value is non-empty, it SHOULD be used, else
- 5. The MIME reader SHOULD generate a name of its choosing.

The resulting value SHOULD be written to the <a href="PidTagDisplayName">PidTagDisplayName</a> property on the attachment, and then processed further to obtain a valid file name, as follows:

- 1. All Unicode separator characters in the file name SHOULD be replaced with the "?" character (U+003F).
- 2. All trailing and starting space and "." characters SHOULD be removed.

The file name is then separated into base and extension parts. To do this, the server SHOULD look for the last occurrence of any of the following characters:

- backslash, "\", U+005C
- forward slash, "/", U+002F
- colon, ":", U+003A
- period, ".", U+002E

If a "." (U+002E) character is the last one found, the part of the file name that precedes this character is considered to be base, and the rest is considered to be extension. In all other cases, extension is considered to be an empty string, and base part is considered to be the same as whole file name.

The resulting file name value SHOULD be written to the <a href="PidTagAttachLongFilename">PidTagAttachLongFilename</a> property, and the resulting extension value SHOULD be saved in the <a href="PidTagAttachExtension">PidTagAttachExtension</a> property.<a href="PidTagAttachExtension">PidTagAttachExtensi

- 1. The value SHOULD be first separated into base and extension parts, by using the last "." character as a separator (if no such character is present, the extension is considered to be empty; the separator character itself is not included in the name or extension).
- 2. "+", ",", "=", "[", "]", and ";" characters SHOULD be replaced with the "\_" (underscore) character.
- 3. Space, ".", "\", "/", "\*", "<", ">", "?", ":", and "|" characters, as well as characters with UTF8 code greater than 127, SHOULD be removed.
- 4. If the base becomes an empty string, some default, non-empty value SHOULD be used.
- 5. The base part of the file name SHOULD be trimmed to 8 characters; the extension part to 3 characters.

If either the name or the extension changed, the base part SHOULD additionally be trimmed to 6 characters, and " $\sim$ 1" SHOULD be added to its end.

The file name is saved in the <base>.<extension> format.

The resulting file name SHOULD be written to PidTagAttachFilename.<194>

The MIME part body for this attachment SHOULD be used for further MIME analysis that SHOULD result in assigning values to the properties of the embedded message from this attachment. This MIME analysis is performed in a way that is similar to that for ordinary MIME messages, with the following exceptions:

- 1. The X-MS-Exchange-Organization-Original-Sender MIME header value SHOULD be saved in the <a href="PidNameQuarantineOriginalSender">PidNameQuarantineOriginalSender</a> property, if the header value is present.</a><a href="PidNameQuarantineOriginalSender">PidNameQuarantineOriginalSender</a> property, if the header value is present.</a>
- 2. Unknown MIME headers, starting with "X-MS-Exchange-Organization-" or "X-MS-Exchange-Forest-", SHOULD NOT be excluded from analysis.<197><198>

After MIME analysis is done for the embedded message, the  $\underline{PidTagMessageFlags}$  property SHOULD be modified; the mfUnsent flag ("0x8") SHOULD be removed, and the mfRead flag (0x1) SHOULD be set.

### 2.2.4.4 Inbound vCard Conversion

How the vCard format is converted to a Contact object when received by the messaging server is specified in <a href="MS-OXVCARD">[MS-OXVCARD</a>]. This section describes additional information about converting an incoming vCard MIME part to its contact object counterpart.

vCard can appear in any multipart MIME part as well as the root content-type, as specified in <a href="[RFC2426]">[RFC2426]</a>: The vCard format can be sent as the primary body or as the alternative body of a message. In message object format, however, vCard/contact information is only exposed as an attachment.

- When the vCard format is encountered at the root level of a MIME message, MIME reader promotes the vCard as a contact attachment to a message object with no body.
- When the vCard format is encountered within a multipart/alternative MIME part, MIME reader promotes the vCard content as a contact attachment and disregards it as a message body.

## 2.2.4.4.1 Content-Type

The vCard MIME part is characterized by a Content-Type of "text/directory" with a profile of "vCard" for vCard format Version 3.0, as specified in [MS-OXVCARD]. If the Content-Type is "text/x-vCard", then the vCard MIME part uses vCard format Version 2.1, as described in [RFC2426]. <199>

### 2.2.4.4.2 General Parsing Guidelines

- If there are multiple instances of a property value that can be promoted to one single-valued MAPI property, then the last instance found is used, and others are dropped.
- vCard v2.1 allows parameters with the "type=" tag omitted. vCard v3.0 requires the "type=" tag.
- <grouping>.<property> is treated as <property>.
- This protocol handles both base64 encoding and quoted-printable encoding.
- Unknown properties will be dropped.

# 2.2.5 External Body Attachments

Attachment MIME parts with a Content-Type MIME header set to "message/external-body" SHOULD be analyzed in the same way as ordinary file attachments, with the exceptions specified in this section. <200>

If the Content-Type MIME header has no access-type parameter, or if the value of that parameter is not "anon-ftp", MIME readers SHOULD save the entire MIME part in the <a href="PidTagAttachDataBinary">PidTagAttachDataBinary</a> property on the attachment.

Otherwise, the following differences in MIME analysis apply:

- Different file name extraction logic SHOULD be applied, as specified later in this section.
- MIME readers SHOULD ignore the MIME part body. Instead, a specially formatted URL data string
  is saved in the <u>PidTagAttachDataBinary</u> property in ASCII format, as specified in this section.
- In this case, MIME readers expect the name, site, directory, and mode parameters to be present in the Content-Type MIME header. Clients SHOULD NOT create MIME that does not meet this criteria.

The URL data string to save in the PidTagAttachDataBinary property is constructed as follows:

```
"[Internet Shortcut]" CR LF "URL=ftp://" site "/" directory "/" name [mode]; contains header "site" parameter value site=1*xchar; xchar defined in [RFC1738]
; contains header "directory" parameter value directory=1*xchar; contains header "name" parameter value name=1*xchar; if header "mode" parameter is "ascii", contains ";type=a"
```

71 / 108

[MS-OXCMAIL] — v20100729 RFC2822 and MIME to E-Mail Object Conversion Protocol Specification

Copyright © 2010 Microsoft Corporation.

```
;if header "mode" parameter is "image, contains ";type=i";otherwise not present mode=";type=" 1*lowalpha ; lowalpha defined in [RFC1738]
```

The file name extraction logic is similar to that for ordinary file attachments, with the following exceptions:

- MIME readers use the name parameter value from the Content-Type MIME header as a value of the attachment file name. The file extension (a part of the file name after the last appearance of the "." character) SHOULD be replaced with "URL"; if the original file name has no extension, "URL" SHOULD be added at the end of the file name string. <201>
- 2. The sanitizing logic specified in section 2.2.4.1.1 SHOULD NOT be applied in this case. <202>
- 3. The file name value constructed in Step 1 SHOULD be used as an attachment display name as well.
- 4. All additional filtering logic specified in section 2.2.4.1.1 still applies in this case.
- 5. The procedure for calculating a value for the <a href="PidTagAttachFilename">PidTagAttachFilename</a> property is the same as for embedded message attachments described in section <a href="2.2.4.3.<203">2.2.4.3.<203</a>>

## 2.2.6 Reading Pure MIME Messages

The MIME reader is responsible for reading MIME messages and saving them in a way that minimizes changes to the original MIME content. See section  $\underline{2.4}$  for more information about this process.

After the MIME reader converts the MIME message to a message object as specified in section  $\underline{2.2}$ , the reader copies the structure of the MIME message plus the contents of any message parts that are not converted, into the <a href="PidTagMimeSkeleton">PidTagMimeSkeleton</a> property, specified in section  $\underline{2.4. < 204>}$  The conversion process is specified in section  $\underline{2.4.3}$ .

### 2.3 Additional Content Types

## 2.3.1 Analysis of Non-MIME Content

Internet message content that lacks a MIME-Version header can still be supported by MIME readers. The absence of a MIME-Version header makes the payload of SMTP or elsewhere non-MIME, with different behavior for inline attachments; headers such as Content-Type, Content-Disposition, and such have no special meaning. MIME readers can, nevertheless, assume the presence of a MIME-Version field and treat headers such as Content-Type in the usual way.

The following is an example of such a message.

```
From: <user1@example.com>
To: <user2@example.com>
Subject: Example Legacy 822 message with attachment.
Date: Mon, 10 Mar 2008 14:36:46 -0700

this is a test message

begin 664 Flag.png
MB5!.1PT*&@H````-24A$4@```!0````-"`8```"I4$Y>````!F)+1T0`_P#_
M`/^@O:>3````"7!(67,```L3```+$P$`FIP8````!W1)344'V`,+`!8G&XK)
```

72 / 108

[MS-OXCMAIL] — v20100729 RFC2822 and MIME to E-Mail Object Conversion Protocol Specification

Copyright © 2010 Microsoft Corporation.

Release: Thursday, July 29, 2010

```
MCP```1M) 1$%4., NMDTUJPE`4A; \7\Z, ET8$-07`@BE, 1.Q) T#2*X!-V+6^@J
M7 (2.Q14X<J+6@29$DZBOHTJA) GW0GO&Y'^=>SA6\O4O^49J*R;4#7#OX.W#2
MGU,I'6EZ6YK>EDKIR*0 SP2*M)6=_(6"D1!$%F%L`0!BQMA6Q#DQ\"]Y]82M
MZH919\G.=OXP@#`VV?D.H\Z25G6CGM#(W4ANN<S5TCP $FI",AW.L/1K*LS2
MKTR',S0AU1+FM#NW>W8!TCQ/IQKNGG%ODOH;]Q8TW+WZ#0M&@A`2VXKX"&SN
M4CS.\6H'!)&%E()S8J@E/"<&86PR:*^HE0]TZVNZ]36U\H%!>T48FT]AF3W\
F+J]X`F![*O[Z*;K*.ZF`OO0)9G1H4-$`H@T````245.1*Y"8((`
begin 664 Flag.png
MB5!.1PT*&@H````-24A$4@```!0```-"`8```"I4$Y>````!F)+1T0` P#
M'/^@O:>3```"7!(67,```L3```+$P$`FIP8````!W1)344'V`,+`!8G&XK)
MCP```1M) 1$%4., NMDTUJPE`4A;\7\Z, ET8$-07`@BE,1.Q) T#2*X!-V+6^@J
M7(2.014X<J+6@29$DZBOHTJA)GW0G0&Y'^=>SA6\040^49J*R;4#7#0X.W#2
MGU, I'6EZ6YK>EDKIR*0 SP2*M)6= (6"D1!$%F%L`O!BQMA6Q#DQ\"]Y]82M
MZH919\G.=QXP@#`VV?D.H\Z25G6CGM#(W4ANN<S5TCP $FI",AW.L/1K*LS2
MKTR',S0AU1+FM#NW>W8!TCQ/IQKNGG%OD0H;]Q8TW+WZ#0M&@A`2VXKX"&SN
M4CS.\6H'!)&%E()S8J@E/"<&86PR:*^HE0]TZVNZ]36U\H%!>T48FT]AF3W\
F+J]X`F![*O[Z*;K*.ZF`OO0)9G1H4-$`H@T````245.1*Y"8((`
end
```

MIME writers SHOULD NOT generate messages in this format; MIME SHOULD be generated instead. MIME readers SHOULD analyze messages in this format into headers, plain text body, and attached files (possibly including a TNEF attachment).

### 2.3.2 Message/Partial

The message/partial content type is not supported.<a href="mailto:supported"><205></a> MIME readers MUST reject messages that contain MIME entities with a Content-Type header of message/partial. This is to prevent virus scanning from being defeated by splitting up attachment content.

### 2.3.3 Multipart/Digest

This content type is treated exactly as multipart/mixed, except that the assumed Content-Type for body parts with no Content-Type header SHOULD be message/rfc822 rather than text/plain.

### 2.4 Preserving Unconverted MIME Parts on MIME Messages

The scenario where a server receives a pure MIME message using a MIME protocol (such as SMTP), and then must send it as a pure MIME message using a different MIME protocol (such as POP or IMAP), requires special functionality. The following diagram describes this process of "round-tripping."

```
SMTP => MIME reader => storage => MIME writer => POP or IMAP
```

On receipt, the MIME reader converts only selected portions of a pure MIME message to a Message object. In order for the MIME message to be round-tripped using the above scenario, a structure is needed that **stores** unconverted MIME parts in a way that minimizes changes to the original MIME content. <206>The structure used in this protocol is the <a href="PidTagMimeSkeleton">PidTagMimeSkeleton</a> property, specified in section 2.4.1, which is generated by the MIME reader during the MIME analysis process.<<a href="PidTagMimeSkeleton">PidTagMimeSkeleton</a> property, specified in

After the MIME reader converts the MIME message to a Message object, as specified in section 2.2, the reader copies the structure of the MIME message plus the contents of any message parts that are not converted into the <a href="PidTagMimeSkeleton">PidTagMimeSkeleton</a> property on the Message object.

73 / 108

[MS-OXCMAIL] — v20100729 RFC2822 and MIME to E-Mail Object Conversion Protocol Specification


Copyright © 2010 Microsoft Corporation.

Release: Thursday, July 29, 2010

# 2.4.1 PidTagMimeSkeleton

This **PtypBinary** property contains all of the top level MIME message headers, all MIME message body part headers, and body part content that is not already converted to Message object properties, including attachments. Also included in <a href="PidTagMimeSkeleton"><u>PidTagMimeSkeleton</u></a> are the contents of body parts that cannot be reliably reconstructed **from properties**, like iCalendar and vCard.

The following example illustrates how the contents of a MIME message are saved in <a href="PidTagMimeSkeleton">PidTagMimeSkeleton</a> and in Message properties.



# 2.4.2 Impact of Message Changes on the MIME Skeleton

When a stored message is modified through the RPC protocol, <u>PidTagMimeSkeleton</u> is deleted or left unchanged, depending on the changes made to the message:

- 1. Changes made to the following Message object properties SHOULD leave <u>PidTagMimeSkeleton</u> unchanged:
  - 1. PidTagIconIndex.
  - 2. Reminders on messages of type "IPM.NOTE".
  - 3. PidNameKeywords: which are mapped to the "Keywords" header in a MIME message.
- Changes made to the following Message object properties leave <u>PidTagMimeSkeleton</u> unchanged; however, MIME writers SHOULD prefer the values of these properties over data from the MIME skeleton when generating MIME:
  - Follow-up flags: These are stored in the <u>PidLidFlagRequest</u> property, which maps to the X-MessageFlag header in MIME. If this header already exists in <u>PidTagMimeSkeleton</u>, then its value SHOULD be updated when generating a message. If the X-MessageFlag header is updated, then it SHOULD be added to the top-level headers of a generated MIME message as well as to <u>PidTagMimeSkeleton</u>.
  - PidTagImportance: The importance property maps directly to the Importance MIME header. If
    the client allows the value of this property on a message to be modified, then the importance
    header should be included in a generated MIME message and the change included in the
    stored PidTagMimeSkeleton.
- 3. Changes to any other Message object properties that affect the MIME structure or content of a message SHOULD result in deletion of the <u>PidTagMimeSkeleton</u> property associated with the message. The following table details the list of other Message object properties that fall into this category.

Property name	Property name	Property name
<u>PidLidClassification</u>	<u>PidTagAttachExtension</u>	<u>PidTagMessageClass</u>
PidLidClassificationDescription	<u>PidTagAttachFilename</u>	<u>PidTagMessageCodepage</u>
<u>PidLidClassificationGuid</u>	<u>PidTagAttachFlags</u>	<u>PidTagMessageDeliveryTime</u>
<u>PidLidClassificationKeep</u>	<u>PidTagAttachLongFilename</u>	<u>PidTagMessageFlags</u>
<u>PidLidClassified</u>	<u>PidTagAttachMethod</u>	<u>PidTagMessageLocaleId</u>
<u>PidLidInfoPathFormName</u>	<u>PidTagAttachMimeTag</u>	<u>PidTagNormalizedSubject</u>
<u>PidLidPercentComplete</u>	<u>PidTagAttachPayloadClass</u>	<u>PidTagObjectType</u>
<u>PidLidTaskComplete</u>	PidTagAttachPayloadProviderGuid String	PidTagOriginatorDeliveryReportR equested
<u>PidLidTaskDateCompleted</u>	<u>PidTagAttachSize</u>	<u>PidTagPriority</u>
<u>PidLidTaskDueDate</u>	<u>PidTagAutoForwarded</u>	<u>PidTagPurportedSenderDomain</u>

Property name	Property name	Property name
<u>PidLidTaskStartDate</u>	<u>PidTagAutoResponseSuppress</u>	PidTagReadReceiptRequested
<u>PidLidTaskStatus</u>	<u>PidTagBody</u>	<u>PidTagRecipientType</u>
<u>PidLidToDoTitle</u>	<u>PidTagBodyContentId</u>	<u>PidTagRenderingPosition</u>
<u>PidNameAcceptLanguage</u>	PidTagBodyContentLocation	<u>PidTagReplyRecipientEntries</u>
PidNameAttachmentMacContentTyp <u>e</u>	<u>PidTaqCallId</u>	<u>PidTagReplyRecipientNames</u>
<u>PidNameAttachmentMacInfo</u>	<u>PidTagClientSubmitTime</u>	<u>PidTagReplyTime</u>
<u>PidNameContentBase</u>	PidTagContentFilterSpamConfiden ceLevel	<u>PidTagRtfCompressed</u>
<u>PidNameContentClass</u>	<u>PidTagConversationIndex</u>	<u>PidTagSenderIdStatus</u>
<u>PidNameContentType</u>	<u>PidTagConversationTopic</u>	<u>PidTagSenderName</u>
<u>PidNameCrossReference</u>	<u>PidTagCreationTime</u>	<u>PidTagSenderTelephoneNumber</u>
<u>PidNameKeywords</u>	<u>PidTagDisplayName</u>	<u>PidTagSendInternetEncoding</u>
<u>PidNameQuarantineOriginalSender</u>	<u>PidTagEmailAddress</u>	<u>PidTagSendRichInfo</u>
<u>PidNameXCallId</u>	<u>PidTagEntryId</u>	<u>PidTagSensitivity</u>
<u>PidNameXFaxNumberOfPages</u>	<u>PidTagExpiryTime</u>	PidTagSentRepresentingAddressT ype
<u>PidNameXSenderTelephoneNumber</u>	<u>PidTagFaxNumberOfPages</u>	PidTagSentRepresentingEmailAdd ress
PidNameXVoiceMessageAttachment Order	<u>PidTagFlagCompleteTime</u>	<u>PidTagSentRepresentingEntryId</u>
<u>PidNameXVoiceMessageDuration</u>	<u>PidTagFlagStatus</u>	<u>PidTagSentRepresentingName</u>
PidNameXVoiceMessageSenderNam	<u>PidTagHtml</u>	<u>PidTagSmtpAddress</u>
<u>PidTagAddressBookProxyAddresses</u>	<u>PidTagIconIndex</u>	PidTagSubject
<u>PidTagAddressType</u>	<u>PidTagInReplyToId</u>	<u>PidTagSubjectPrefix</u>
<u>PidTagAttachAdditionalInformation</u>	<u>PidTagInternetCodepage</u>	<u>PidTagTextAttachmentCharset</u>
<u>PidTagAttachContentBase</u>	<u>PidTagInternetMessageId</u>	<u>PidTagTnefCorrelationKey</u>
<u>PidTagAttachContentId</u>	<u>PidTagInternetReferences</u>	<u>PidTagToDoItemFlags</u>
<u>PidTagAttachContentLocation</u>	<u>PidTagLastModificationTime</u>	<u>PidTagTransportMessageHeaders</u>
<u>PidTagAttachDataBinary</u>	<u>PidTagListHelp</u>	PidTagVoiceMessageAttachmentO rder
<u>PidTagAttachDataObject</u>	<u>PidTagListSubscribe</u>	<u>PidTagVoiceMessageDuration</u>

Property name	Property name	Property name
<u>PidTagAttachEncoding</u>	<u>PidTagListUnsubscribe</u>	<u>PidTagVoiceMessageSenderName</u>
PidTagSentRepresentingEmailAddres <u>S</u>	<u>PidTaqSessionInitiationProtocolUri</u>	<u>PidTagSenderSmtpAddress</u>
<u>PidTagReadReceiptName</u>	<u>PidTagReadReceiptEmailAddress</u>	<u>PidTagReadReceiptAddressType</u>
PidNameXUnifiedMessagingPartnerC ontent	PidNameXUnifiedMessagingPartne rContext	<u>PidNameXUnifiedMessagingPartnerStatus</u>
PidNameXUnifiedMessagingPartnerA ssignedId	<u>PidNameAuthenticatedAs</u>	<u>PidNameAuthenticatedDomain</u>
<u>PidNameAuthenticatedMechanism</u>	<u>PidNameAuthenticatedSource</u>	PidNameApprovalAllowedDecision Makers
PidNameApprovalRequestor	<u>PidNameRightsProtectMessage</u>	PidNameOriginalSpamConfidence Level
PidTagContentFilterPhishingConfiden ceLevel	<u>PidLidInboundICalStream</u>	<u>PidNameLocationUrl</u>
<u>PidLidSingleBodyICal</u>	<u>PidTagReportingMessageTransfer</u> <u>Agent</u>	PidTagOriginalMessageId
PidTagRemoteMessageTransferAgen t	PidNameOutlookProtectionRuleVe rsion	PidNameOutlookProtectionRuleTi mestamp
PidNameOutlookProtectionRuleOverr idden		

### 2.4.3 MIME Conversion

During MIME conversion, MIME reader keeps track of which MIME parts are saved as attachments, and which MIME part is promoted as the message body. If any of these MIME parts is missing a Content-Id header, MIME reader generates an X-Exchange-MIME-Skeleton-Content-Id header and promotes it to <a href="PidTagBodyContentId">PidTagBodyContentId</a> or <a href="PidTagAttachContentId">PidTagAttachContentId</a> as appropriate. If the message did not have a TNEF MIME part, or it was not promoted, after the message is converted, the whole MIME message SHOULD be saved in <a href="PidTagMimeSkeleton">PidTagMimeSkeleton</a>, with the MIME part content filtered out for MIME parts that were promoted as a message attachment or message body.

Body part contents for the following content-types are included in <a href="PidTagMimeSkeleton">PidTagMimeSkeleton</a> even when MIME reader has copied their contents to the Message object.

- 1. MIME part content for vCard attachments is not removed from <a href="PidTagMimeSkeleton">PidTagMimeSkeleton</a>, even though the content is converted to a Contact object.
- 2. Calendar message HTML body part content is not filtered out from <a href="PidTagMimeSkeleton">PidTagMimeSkeleton</a>, because conversion to the **Calendar object** is saved in a different form (RTF).
- 3. iCalendar MIME parts are not filtered out of PidTagMimeSkeleton.
- 4. For SMIME messages, <u>PidTagMimeSkeleton</u> contains only root part headers since the rest of the data can be retrieved from the attachment.

_												/9/108
												79 / 108
	out.											
	as an	attach	nment.	Human-	-readable	body cor	itent is a	lways filt	ered. Rep	ort parts	are not fi	Itered
٥.	FOL D	SIN/IML	JN mes	sages, a	an origina	ii messag	e attachr	nent is fil	iterea out	only if it ort parts	was pron	10tea

# **3 Structure Examples**

This example shows a very simple e-mail message in both MIME and Message object formats. The following is the message in MIME format:

```
Received: from mailer01.example.com by mailer02.example.com
  with Microsoft SMTP Server; Mon, 11 Feb 2008 14:45:44 -0800
From: <user1@example.com>
To: <user2@example.com>; <user3@example.com>
Subject: test message
Date: Mon, 11 Feb 2008 14:45:32 -0800
Message-ID: <000001c86cff$cf0dd670$ae62379d@mail.example.com>
MIME-Version: 1.0
Content-Type: text/plain
Content-Transfer-Encoding: 7bit
Importance: normal
Priority: normal
this is a test message
```

The following table shows this simple message represented as a Message object. The message itself has several properties, and it contains recipients each with several properties of its own. The recipients are shown in the table that follows.

Message Property	Туре	Value
<u>PidTagMessageDeliveryTime</u>	PtypTime	%xF9.2D.82.D6.FF.6C.C8.01
<u>PidTagSentRepresentingName</u>	PtypString	Test user 1
PidTagSentRepresentingAddressTy pe	PtypString	SMTP
PidTagSentRepresentingEmailAddr ess	PtypString	user1@example.com
<u>PidTagSubject</u>	PtypString	test message
<u>PidTagClientSubmitTime</u>	PtypTime	%x00.8E.AD.CE.FF.6C.C8.01
<u>PidTagInternetMessageId</u>	PtypString	<000001c86cff\$cf0dd670\$ae62379d@mail.example.co m>
<u>PidTagImportance</u>	PtypInteger3 2	1
<u>PidTagPriority</u>	PtypInteger3 2	0
<u>PidTagBody</u>	PtypString	this is a test message
<u>PidTagInternetCodepage</u>	PtypInteger3 2	28591
<u>PidTaqObjectType</u>	PtypInteger3 2	5

Message Property	Туре	Value
<u>PidTagMessageFlags</u>	PtypInteger3 2	0x23

Row ID	Recipient property	Туре	Value
38714304	<u>PidTagDisplayName</u>	PtypString	Test user 2
38714304	<u>PidTagAddressType</u>	PtypString	EX
38714304	<u>PidTagEmailAddress</u>	PtypString	/O=Example1/OU= Administrative Group/CN=recipients/CN=user2
38714304	<u>PidTagSmtpAddress</u>	PtypString	user2@example.com
38714304	<u>PidTagRecipientType</u>	PtypInteger32	1
38714304	<u>PidTagObjectType</u>	PtypInteger32	6
38714305	<u>PidTagDisplayName</u>	PtypString	Test user 3
38714305	<u>PidTagAddressType</u>	PtypString	EX
38714305	<u>PidTagEmailAddress</u>	PtypString	/O=Example1/OU= Administrative Group/CN=recipients/CN=user3
38714305	<u>PidTagSmtpAddress</u>	PtypString	user3@example.com
38714305	<u>PidTagRecipientType</u>	PtypInteger32	1
38714305	<u>PidTagObjectType</u>	PtypInteger32	6

While obviously less compact than the MIME format, the Message object format makes strongly typed data available. Both client and server code can sort, find, and process messages according to specific criteria such as "all unread messages," "all messages tagged as Personal," or "all calendar items occurring in the week of 2/12/2008, sorted by start time."

# 4 Security Considerations

# 4.1 Unsolicited Commercial E-mail (Spam)

A significant business has evolved around the sending of unsolicited commercial e-mail (colloquially referred as spam). Unlike physical bulk mail where there exists built-in restrictions on who can send and what they have to pay, the general structure of SMTP allows anonymous sources to send e-mail virtually without restriction. Attempts are being made to reduce the volume of spam that makes it to a person's Mailbox, but care has to be taken to not affect legitimate senders.

Part of the success of this industry is the fact that people impute importance to unverifiable things (see [MS-OXCSPAM]). For example, the purported sender of a piece of mail (considering most mail is not digitally signed) is commonly used by people to attach importance and priority. If the Message appears to come from a person's boss, there is a higher probability that the employee would act on the Message. In this case, care needs to be taken when receiving mail over unauthenticated transports that, although the routing address of the sender matches a valid employee or contact, the address stored on the Message object remain as the external routing address, and not be replaced with its address book equivalent, which would convey more importance to the content.

#### 4.2 Information Disclosure

Content that is sent can contain hints about the source network's topology and structure. In MIME, this can be discerned from the Received headers (every SMTP server and potentially the client's computer are listed by its network address). In addition, if the optional algorithm specified in <a href="[RFC2822]">[RFC2822]</a> section 3.6.4 to generate a unique Message-Id header value is implemented, the client's network address and internal domain name is exposed. Alternately, a GUID can be used to satisfy the unique identifier, circumventing the first data exposure. The aforementioned problem also exists for Content-Id header and boundary parameter values. It is suggested that a GUID be used here as well.

Additionally, when sending recipient data other than the properties mentioned previously, implementations need to be aware that internal data can be exposed. For example, office numbers and phone numbers could be cached on each recipient. This is an issue on embedded messages that are transported via TNEF (see [MS-OXTNEF]), as TNEF has the ability to carry more recipient information than is available with MIME headers.

Care also needs to be taken when receiving mail to deal with some information disclosure issues. If the e-mail message leverages any feature that requires the client to "fetch" additional resources when displaying it, the act of fetching can expose the fact that the recipient is an actual employee, and the date and time that the message was read. Examples of this are external bodies, HTML stylesheets, and images.

## 4.3 Content-Type Versus File Extension Mismatch

Various clients accept the Content-Type received from the server, but then verify the content. This can include checking the file extension or looking for a thumbprint at the start of the file, and then mapping this data back to a verified Content-Type. If the file extension or thumbprint does not match the stated Content-Type, a Content-Type value derived from the file extension or thumbprint is used instead. This behavior is actually codified in <a href="[RFC2045">[RFC2045</a>], which allows the sender to set the Content-Type to "application/octet-stream" (or not set it at all). The recipient is then responsible for correctly determining the type of content via alternate means.

In addition, it was found that various clients incorrectly set the Content-Type either by mistake or intentionally. Support to address the former has existed for quite some time but has opened a path to potentially thwart policy scanning and protection applications running on the server.

82 / 108

[MS-OXCMAIL] — v20100729 RFC2822 and MIME to E-Mail Object Conversion Protocol Specification

Copyright © 2010 Microsoft Corporation.

Release: Thursday, July 29, 2010

Therefore MIME readers can correct mislabeled Content-Type header values so that server Policy Agents and clients can trust the header value. Clients need to offer a mechanism to do one or more of the following:

- Suppress correcting the Content-Type header.
- Block attachments by type or extension.
- Offer some sort of security barrier before running any script, or binary.

These steps are particularly important if the sender is unauthenticated.

### 4.4 Do Not Support Message/Partial

A Content-Type of "message/partial" allows large messages to be sent in pieces and re-assembled by the client. It was originally designed to work around transmission failures during slow delivery causing the complete message to be resent from scratch, and to work around message size restrictions of implementations of protocols like SMTP. With increased bandwidth speeds, and greater connectivity, the long transmission times are more a thing of the past. Continued support for this Content-Type allows an avenue for content that is inappropriate to reach (or leave) the email client's computer. This could include things such as "Information disclosure" of proprietary information, unsolicited commercial e-mail (spam), and computer virus attachments.

E-mail servers attempt to protect their users from inappropriate content by implementing Policy applications that run as part of the protocol. For them to work efficiently, the complete content is incorporated into one message. For this reason, servers need to prohibit sending or receiving messages with a Content-Type of "message/partial".

# 4.5 Considerations for Message/External-Body

The original MIME RFC [RFC1521] allowed the body of an entity to be referenced externally rather than requiring it to be inline. The current MIME RFC [RFC2046] specifies the form of this construct; the security implications are as follows:

- 1. The blind retrieval of the content by the client can disclose information about the recipient.
- 2. The authentication mechanism tied to the retrieval (access-type parameter) can result in a popup dialog box, leading the user to expose credential information.
- 3. The server (Policy or delivery application) that is attempting to check the content opens up a denial of service vector for the remote host to tie up server resources.

# 4.6 Preventing Denial of Service Attacks

#### 4.6.1 Submission Limits

Servers can limit the size of received messages to limit resource consumption. Such limits can be different for authenticated versus anonymous senders.

#### 4.6.2 Complexity of Nested Entities

It is possible to represent very complex hierarchies with MIME and to add superfluous entity layers (multipart content-types). Servers and clients need to protect themselves from stack overflows or heap starvation. This can involve limiting the nesting depth of attachments and body parts within a single message.

83 / 108

# 4.6.3 Number of Embedded Messages

A server that implements this protocol converts MIME content into a Message object representation. This causes each embedded message to be mapped individually and all attachments to be included therein. One implementation of this is to recursively handle each attached embedded message, but care needs to be taken not to encounter a stack overflow by doing so.

# **4.6.4 Compressed Attachments**

Analyzing each attachment on the server is a concern when decompression is required. It is possible to encounter compressed content that requires large volumes of disk space, memory, or other resources, leading to a denial of service.

# 5 Appendix A: Product Behavior

The information in this specification is applicable to the following Microsoft products:

- Microsoft® Office Outlook® 2003
- Microsoft® Exchange Server 2003
- Microsoft® Office Outlook® 2007
- Microsoft® Exchange Server 2007
- Microsoft® Outlook® 2010
- Microsoft® Exchange Server 2010
- Microsoft® Exchange Server 2010 Service Pack 1 (SP1)

Exceptions, if any, are noted below. If a service pack number appears with the product version, behavior changed in that service pack. The new behavior also applies to subsequent service packs of the product unless otherwise specified. If a product edition appears with the product version, behavior is different in that product edition.

Unless otherwise specified, any statement of optional behavior in this specification prescribed using the terms SHOULD or SHOULD NOT implies product behavior in accordance with the SHOULD or SHOULD NOT prescription. Unless otherwise specified, the term MAY implies that product does not follow the prescription.

- <1> Section 2: Exchange 2010 does not support MIME data generation for the Content-Base, Content-Location, and Expires headers.
- <2> Section 2.1: Outlook 2003 and Outlook 2007 do not use the HTML only setting.
- <3> Section 2.1.1: Exchange 2003 only generates recipients' display names if the SMTP policy for the domain is configured to preserve sender's address on message, which is off by default.
- <4> Section 2.1.1: Outlook 2003 and Outlook 2007 do not encapsulate addresses.
- <5> Section 2.1.1.1: Outlook 2003 and Outlook 2007 do not generate MIME recipients for Bcc recipients if it is generating a message to send via SMTP.
- <a><6> Section 2.1.1.1: Outlook 2003 and Outlook 2007 use the listed steps in the following order: 4, 5, 1, 2, 3, 7. Outlook 2003 and Outlook 2007 do not use step 6.</a>
- <7> Section 2.1.1.1.1: Exchange 2003 generates attRecipTable for top-level summary and legacy TNEF messages.
- <8> Section 2.1.1.2: Outlook 2003 and Outlook 2007 do not copy the values of PidTagReplyRecipientEntries and PidTagReplyRecipientNames to the TNEF body part.
- <9> Section 2.1.1.3: Outlook 2003 and Outlook 2007 do not copy the values of the PidTagSentRepresenting property group to the TNEF body part.
- <10> Section 2.1.1.4: Exchange 2003 does not generate a Sender header.
- <11> Section 2.1.1.4: Outlook 2003 and Outlook 2007 do not copy the values of the PidTagSender property group to the TNEF body part.

- <12> Section 2.1.1.5: Outlook 2003 and Outlook 2007 do not copy the values of PidTagOriginatorDeliveryReportRequested and the PidTagSentRepresenting property group to the TNEF body part.
- <a href="<><13> Section 2.1.1.6: Outlook 2003 and Outlook 2007 do not copy the values of the PidTagReadReceipt and PidTagSentRepresenting groups of properties. Note that they do copy <a href="PidTagReadReceiptRequested">PidTagReadReceiptRequested</a>.
- <14> Section 2.1.1.8: Outlook 2003 and Outlook 2007 do not encapsulate addresses.
- <15> Section 2.1.1.8: Exchange 2007 encodes only the address part and uses the address-type asis. On decoding, Exchange 2007 scans for the first hyphen ("-") after "IMCE" and uses the prefix asis without parsing for any escaped characters. Exchange 2007 has no limitation on the length of address-type. Exchange 2007 does not properly de-encapsulate if address-type contains an ASCII hyphen ("-").
- <16> Section 2.1.1.8: Exchange 2003 builds the entire string including address-type and address, and then encodes the whole string, escaping any non-alphanumeric characters contained in address-type. On decoding, Exchange 2003 unescapes the entire string and scans the first nine characters for a hyphen ("-"). If a hyphen is not found, then the address is not de-encapsulated. The address-type is limited to eight characters. Only ASCII alphanumeric characters are allowed in address-type. Exchange 2003 does not properly de-encapsulate if address-type contains an ASCII hyphen ("-").
- <17> Section 2.1.2: Outlook 2003 and Outlook 2007 do not copy properties to the TNEF body part if there is a corresponding MIME header.
- <18> Section 2.1.2.1: Outlook 2003 and Outlook 2007 do not convert appointment items to MIME.
- <19> Section 2.1.2.2: Exchange 2003 does not generate the Content-class header.
- <20> Section 2.1.2.2: When the <u>PidTagMessageClass</u> value is "IPM.Note.Microsoft.Fax.CA", Exchange 2007 writes the Content-class header value as "fax".
- <21> Section 2.1.2.2: When the PidTagMessageClass value is
- "IPM.Note.Microsoft.Voicemail.UM.CA", Exchange 2007 writes the Content-class header value as "voice".
- <22> Section 2.1.2.3: Outlook 2003 does not support unified messaging.
- <23> Section 2.1.2.3: Outlook 2003 and Outlook 2007 do not generate the X-CallingTelephoneNumber header.
- <24> Section 2.1.2.3: Exchange 2003 does not generate the X-CallingTelephoneNumber header.
- <25> Section 2.1.2.3: Outlook 2003 and Outlook 2007 do not generate the X-VoiceMessageDuration header.
- <26> Section 2.1.2.3:
- **Note** Exchange 2003 does not generate the X-VoiceMessageDuration header.
- <27> Section 2.1.2.3: Outlook 2003 and Outlook 2007 do not generate the X-VoiceMessageSenderName header.
- <28> Section 2.1.2.3: Exchange 2003 does not generate the X-VoiceMessageSenderName header.
- <29> Section 2.1.2.3: Outlook 2003 and Outlook 2007 do not generate the X-FaxNumberOfPages header.

- <30> Section 2.1.2.3: Exchange 2003 does not generate the X-FaxNumberOfPages header.
- <31> Section 2.1.2.3: Outlook 2003 and Outlook 2007 do not generate the X-AttachmentOrder header.
- <32> Section 2.1.2.3: Exchange 2003 does not generate the X-AttachmentOrder header.
- <33> Section 2.1.2.3: Outlook 2003 and Outlook 2007 do not generate the X-CallID header.
- <34> Section 2.1.2.3: Exchange 2003 does not generate the X-CallID header.
- <35> Section 2.1.2.4: Exchange 2003 only implements encoding for three specific headers: "Subject", "Thread-Topic", and "X-Message-Flag", which is not fully compliant with [RFC2047].
- <36> Section 2.1.2.4: Exchange 2003 does not check to prevent the use of the reserved name headers "X-Microsoft-Exchange-Organization" and "X-Microsoft-Exchange-Forest".
- <37> Section 2.1.2.7: Outlook 2003 and Outlook 2007 do not copy PidTagClientSubmitTime to the TNEF body part.
- <38> Section 2.1.2.8: Outlook 2003 and Outlook 2007 instead copy PidTagSubject to the Subject header.
- <39> Section 2.1.2.8: Outlook 2003 and Outlook 2007 do not copy the message subject to the TNEF body part.
- <40> Section 2.1.2.11: Outlook 2003 and Outlook 2007 will generate a new Message-ID if it is generating a message to send via SMTP.
- <41> Section 2.1.2.14: Exchange 2003 does not copy the value of the <a href="PidTagInReplyToId">PidTagInReplyToId</a> property to the In-Reply-To header.
- <42> Section 2.1.2.16: Outlook 2003 and Outlook 2007 do not generate the Accept-Language header.
- <43> Section 2.1.2.16: Exchange 2003 does not generate the Accept-Language header.
- <44> Section 2.1.2.16: Exchange 2003 does not generate the Content-Language header.
- <45> Section 2.1.2.17: Outlook 2003 and Outlook 2007 do not generate any classification headers.
- <46> Section 2.1.2.17: Exchange 2003 does not generate any classification headers.
- <47> Section 2.1.2.18: Exchange 2010 and Exchange 2007 only generates X-Payload-headers when they are properties on a message, which includes message attachments. These headers are not generated when they are properties of file attachments.
- <48> Section 2.1.2.18: Outlook 2003, Outlook 2007, and Outlook 2010 do not generate the X-Payload-Provider-GUID header.
- <49> Section 2.1.2.18: Outlook 2010 sets the <a href="PidTagAttachPayloadProviderGuidString">PidTagAttachPayloadProviderGuidString</a> property of the attachment, not of the message.
- <50> Section 2.1.2.18: Exchange 2003 does not copy the value of the <u>PidTagAttachPayloadProviderGuidString</u> property to the X-Payload-Provider-Guid header.

- <51> Section 2.1.2.18: Outlook 2003, Outlook 2007, and Outlook 2010 do not generate the X-Payload-Class header, nor will Outlook 2003 generate a <a href="PidTagAttachPayloadClass">PidTagAttachPayloadClass</a> property from the X-Payload-class header on incoming messages.
- <52> Section 2.1.2.18: Outlook 2010 sets the <u>PidTagAttachPayloadClass</u> property on the attachment, not on the message.
- <53> Section 2.1.2.18: Exchange 2003 does not copy the value of the PidTagAttachPayloadClass property to the X-Payload-Class header.
- <54> Section 2.1.2.19: Outlook 2003 generates the X-MS-HasAttach header with no output.
- <55> Section 2.1.2.20: Outlook 2003 and Outlook 2007 do not generate the X-Auto-Response-Suppress header.
- <56> Section 2.1.2.20: Exchange 2003 does not generate the X-Auto-Response-Suppress header.
- <57> Section 2.1.2.21: Outlook 2003 and Outlook 2007 do not generate the X-MS-Exchange-Organization-AutoForwarded header.
- <58> Section 2.1.2.21: Exchange 2003 does not generate the X-MS-Exchange-Organization-AutoForwarded header.
- <59> Section 2.1.2.22: Outlook 2003 and Outlook 2007 do not generate the X-MS-Exchange-Organization-SenderIdResult header.
- <60> Section 2.1.2.22: Exchange 2003 does not generate the X-MS-Exchange-Organization-SenderIdResult header.
- <a href="Mailto:</a> <a href="Section 2.1.2.23">Section 2.1.2.23</a>: Outlook 2003 and Outlook 2007 do not generate the X-MS-Exchange-Organization-PRD header.
- <62> Section 2.1.2.23: Exchange 2003 does not generate the X-MS-Exchange-Organization-PRD header.
- <63> Section 2.1.2.24: Outlook 2003 and Outlook 2007 do not generate the X-MS-Exchange-Organization-SCL header.
- <64> Section 2.1.2.24: Exchange 2003 does not generate the X-MS-Exchange-Organization-SCL header.
- <65> Section 2.1.2.27: Outlook 2003 and Outlook 2007 also set PidTagTransportMessageHeaders when **downloading** messages via POP3 or IMAP.
- <66> Section 2.1.2.28: Exchange 2003 does not write the Reply-By header.
- <67> Section 2.1.3.1: Exchange 2003 defaults to ISO-8859-1 when <a href="PidTagInternetCodepage">PidTagInternetCodepage</a> is not set by the client for plain text message bodies.
- <68> Section 2.1.3.1: Outlook 2003 and Outlook 2007 either convert the RTF text to HTML or generate a TNEF attachment that contains the RTF body.
- <a><69> Section 2.1.3.2: This is for compatibility with the Exchange 2003 TNEF Reader, which loses body text if only a plain text body is encoded in TNEF.</a>
- <70> Section 2.1.3.4: Exchange 2003 relies on store for text conversions, so it copies the value of PidTagBody.

- <71> Section 2.1.3.6: Exchange 2003 and Exchange 2007 do not check to determine whether an apparently inline attachment is, in fact, referenced from the message body.
- <72> Section 2.1.3.8: Exchange 2007 and Exchange 2010 support a configuration option to select a charset encoding other than UTF-8 for the MIME headers and MIME entities of a message object. The iCal message body, however, always remains encoded in UTF-8.
- <73> Section 2.1.3.8.2: Exchange 2003 uses "quoted-printable" Content-Transfer-Encoding. Exchange 2007 uses base64 Content-Transfer-Encoding. Both encodings produce conformant MIME entities, and both encodings are consistent with the description in this section.
- <74> Section 2.1.3.8.2: Exchange 2003 relies on the store for text conversions, so it copies the value of the PidTagHtml property.
- <75> Section 2.1.3.8.2: Exchange 2003 uses Content-Transfer-Encoding: 8bit for the text/calendar MIME entity referred to in this section, whereas Exchange 2007 uses Content-Transfer-Encoding: base64. Both are conformant MIME, and both are consistent with the description in this section.
- <76> Section 2.1.3.8.3: Exchange 2003 generates a MIME entity with "multipart/mixed" for the value of its Content-Type header.
- <77> Section 2.1.4.1: Exchange 2007 does not exclude attached Message objects or attachments to plain text messages from being considered inline.
- <78> Section 2.1.4.1.1: Exchange 2007 does not exclude non-OLE attachments in an RTF Message from being considered inline.
- <79> Section 2.1.4.1.2: Exchange 2003 does not generate the cid URI.
- <80> Section 2.1.4.1.2: The MIME writer in Exchange 2007 only checks condition 1, not conditions 2 or 3, when classifying attachments as inline.
- <81> Section 2.1.4.1.2: Exchange 2003 does not automatically generate the Content-Disposition header for inline attachments.
- <82> Section 2.1.4.2.2: Exchange 2003 only generates PidTagAttachMimeTag on inbound MIME, and does not provide the property value for an outbound MIME message.
- <83> Section 2.1.4.2.2: Outlook 2003 and Outlook 2007 do not generate the Content-Description header.
- <84> Section 2.1.4.2.2: Outlook 2003 does not perform any encoding of the non-ASCII characters in the Content-Description header. It uses the attachment's <a href="PidTagDisplayName">PidTagDisplayName</a> value with no further encoding.
- <85> Section 2.1.4.2.2: Outlook 2003 does not generate the Content-Disposition header for inline attachments.
- <86> Section 2.1.4.2.2: Outlook 2003 and Outlook 2007 do not generate the size parameter for the Content-Disposition header.
- <87> Section 2.1.4.2.2: Exchange 2003 does not generate the size parameter for the Content-Disposition header.
- <88> Section 2.1.4.2.2: Outlook 2003 and Outlook 2007 do not generate the creation-date parameter for the Content-Disposition header.

- <89> Section 2.1.4.2.2: Exchange 2003 does not generate the creation-date parameter for the Content-Disposition header.
- <90> Section 2.1.4.2.2: Exchange 2007 appends the word "GMT" to the creation-date parameter without adjusting the time from the server time zone to GMT.
- <91> Section 2.1.4.2.2: Outlook 2003 and Outlook 2007 do not generate the modification-date parameter for the Content-Disposition header.
- <92> Section 2.1.4.2.2: Exchange 2003 does not generate the modification-date parameter for the Content-Disposition header.
- <93> Section 2.1.4.2.2: Exchange 2007 appends the word "GMT" to the modification-date parameter without adjusting the time from the server time zone to GMT.
- <94> Section 2.1.4.3: Outlook 2003 and Outlook 2007 do not encode attachments in the MacBinary format.
- <95> Section 2.1.4.3: Exchange 2007 does not ignore the presence of secondary header data in a MacBinary stream; the behavior of Exchange 2007 is undefined if secondary header data is present.
- <96> Section 2.1.4.3: If bytes 120:121 have non-zero values, then Exchange 2003 writes the attachment content type as application/octet-stream instead of application/appledouble. The resource and data fork are not returned as separate attachments.
- <97> Section 2.1.4.3: Exchange 2007 does not ignore the presence of additional data in a MacBinary stream; the behavior of Exchange 2007 is undefined if additional data is present.
- <98> Section 2.1.4.3: If byte 99 has a non-zero value, then Exchange 2003 and Exchange 2007 write the attachment content type as application/octet-stream instead of application/appledouble. The resource and data fork are not returned as separate attachments.
- <99> Section 2.1.4.3: Exchange 2003 uses a maximum field length of 62 bytes for the file name, rather than 63 bytes.
- <100> Section 2.1.4.4: Exchange 2003 sets the Content-Type header to "image/BMP" and uses "ole#.BMP" as the file name, where "#" is a digit representing the index number of the attached file. Exchange 2007 converts OLE renderings to jpeg. Exchange 2003 keeps OLE renderings in their bitmap type.
- <101> Section 2.1.4.4: Exchange 2003 does not produce a Content-Description header for OLE attachments.
- <102> Section 2.1.4.4: Outlook 2003 and Outlook 2007 do not convert OLE attachments. OLE attachments are omitted from the MIME version of the message.
- <103> Section 2.1.4.6: Exchange 2010 does not support vCard Version 2.1 on outbound MIME messages.
- <104> Section 2.1.5: Exchange 2003 and Exchange 2007 do not support the functionality specified in this section.
- <105> Section 2.1.5: Outlook 2010 does not use the PidTagMimeSkeleton property.
- <106> Section 2.1.5.1: Exchange 2010 sets the MIME-Version header to "1.0".
- <107> Section 2.2: Outlook 2010 preferences TNEF body part data, but will discard information from the TNEF (such as **recipients**) that it does not need.

- <108> Section 2.2.1.1: Outlook 2003 and Outlook 2007 do not check for IMCEA encapsulation and do not perform de-encapsulation.
- <109> Section 2.2.1.2: Outlook 2003 and Outlook 2007 do not check for IMCEA encapsulation and do not perform de-encapsulation.
- <110> Section 2.2.1.3: Outlook 2003 and Outlook 2007 will not use the attSentFor attribute or the PidTagSentRepresenting value if the From header is absent.
- <111> Section 2.2.2: Exchange 2007 uses the last **instance** to set the value of the corresponding property.
- <112> Section 2.2.2.5: Exchange 2003 only generates the Importance header, not the X-Priority header.
- <113> Section 2.2.2.5: Exchange 2003 maps the header "Priority: Urgent" to PidTagImportance with value 0x00000001.
- <114> Section 2.2.2.7: Exchange 2007 sets the PidTagConversationTopic property differently depending on which MIME header, Subject header, or Thread-Topic header is present, the value of the header, and which header comes first. If neither header is available, then PidTagConversationTopic is not set. If only the Subject header is available and the header can be parsed to set the <u>PidTagNormalizedSubject</u>, then <u>PidTagConversationTopic</u> is set to PidTagNormalizedSubject; however, if the message class is "IPM.Post" (denoting a Post object as defined in [MS-OXOPOST]), then PidTaqConversationTopic is not set. If only a Thread-Topic is available, then PidTagConversationTopic is set from the value of the Thread-Topic header. If both Subject and Thread-Topic are present, and the Subject header precedes Thread-Topic, then Exchange 2007 attempts to normalize the Subject value, as specified in section 2.2.2.6.1. If normalization is successful, then Exchange 2007 sets PidTagConversationTopic to PidTagNormalizedSubject. If unsuccessful, then Exchange 2007 looks to see whether the Subject header value ends with the Thread-Topic header value. If this is successful, then Exchange 2007 sets PidTagConversationTopic to the value of Thread-Topic. If neither of the above conditions are successful, then Exchange 2007 sets PidTagConversationTopic to the value of the Subject header. If both Subject and Thread-Topic are present, and Thread-Topic precedes Subject, then Exchange 2007 first looks to see whether the Subject header value ends with the Thread-Topic header value. If successful, then Exchange 2007 sets <a href="PidTagConversationTopic">PidTagConversationTopic</a> to the value of Thread-Topic. If unsuccessful, then Exchange 2007 normalizes the value of the Subject header, as specified in section 2.2.2.6.1, producing PidTagSubjectPrefix and PidTagNormalizedSubject, and sets PidTagConversationTopic to PidTagNormalizedSubject. If neither of the above conditions are successful, then Exchange 2007 sets PidTagConversationTopic to the value of the Subject header.
- <115> Section 2.2.2.11: Outlook 2003 and Outlook 2007 do not copy the value of the Accept-Language or X-Accept-Language header.
- <116> Section 2.2.2.11: Exchange 2003 does not copy the value of the Accept-Language or X-Accept-Language header.
- <117> Section 2.2.2.13: Exchange 2007 uses whichever header shows up last in the list of header information, either the Expires header or the Expiry-Date header, as the header used to set <a href="PidTagExpiryTime">PidTagExpiryTime</a>.
- <118> Section 2.2.2.14: Outlook 2010 does not read the X-Auto-Response-Suppress header.
- <119> Section 2.2.2.14: Exchange 2003, Exchange 2007, and Exchange 2010 set the value of the PidTagAutoResponseSuppress property to 0x00000000 in this instance.

- <120> Section 2.2.2.14: Outlook 2003 and Outlook 2007 ignore the X-AUTO-Response-Suppress and Precedence headers.
- <121> Section 2.2.2.14: Exchange 2003 ignores the X-AUTO-Response-Suppress and Precedence headers.
- <122> Section 2.2.2.15: Exchange 2003 does not generate the Content-class header.
- <123> Section 2.2.2.15: Exchange 2003 sets the value of the PidTagMessageClass property for all Content-Class header values specified in section to "IPM.Note".
- <124> Section 2.2.2.15: Outlook 2003 and Outlook 2007 do no special processing for "urn:content-class:custom."
- <125> Section 2.2.2.15: Exchange 2003 does no special processing for "urn:content-class:custom."
- <126> Section 2.2.2.16: Exchange 2003 does not support the id-mapped properties used in this section: PidLidToDoTitle, PidLidTaskStatus, PidLidTaskDueDate, PidLidTaskStartDate, PidLidTaskDateCompleted, PidLidTaskComplete, and PidLidPercentComplete.
- <127> Section 2.2.2.17: Outlook 2010 does not read the X-List-Help, X-List-Subscribe, or X-List-Unsubscribe headers.
- <128> Section 2.2.2.18: Exchange 2003 does not write an X-Payload-class and an X-Payload-Provider-GUID header.
- <129> Section 2.2.2.18: Outlook 2010 does not read or write the X-Payload-Class and X-Payload-Provider-GUID headers.
- <130> Section 2.2.2.18: Outlook 2010 sets the PidTagAttachPayloadClass and PidTagAttachPayloadProviderGuidString properties, but sets them on the attachment instead of the message.
- <131> Section 2.2.2.18: Exchange 2007 does not ignore these headers when they appear on a MIME entity that is analyzed as a message attachment as opposed to a file attachment.
- <132> Section 2.2.2.19: Office Outlook 2003 and Office Outlook 2007 neither read nor write the PidTagPurportedSenderDomain property.
- <133> Section 2.2.2.20: Office Outlook 2003 and Office Outlook 2007 neither read nor write the PidTagSenderIdStatus property.
- <134> Section 2.2.2.21: Office Outlook 2003 and Office Outlook 2007 neither read nor write the PidTagContentFilterSpamConfidenceLevel **property**.
- <135> Section 2.2.2.22: Office Outlook 2010 and Outlook 2007 neither read nor write the X-Microsoft-Classified header.
- <136> Section 2.2.2.22: Outlook 2003 and Outlook 2007 do not read or set any of the classification headers.
- <137> Section 2.2.2.22: Exchange 2003 does not read or set any of the classification headers.
- <138> Section 2.2.2.23: Outlook 2003 does not support unified messaging.
- <139> Section 2.2.2.23: Outlook 2003 and Outlook 2007 do not read or set any of the unified messaging headers.

- <140> Section 2.2.2.23: Exchange 2003 does not read or set any of the unified messaging headers.
- <141> Section 2.2.2.24: Outlook 2003 and Outlook 2007 do not copy the value of the Content-ID header to <a href="PidTagBodyContentId">PidTagBodyContentId</a> and do not copy the value of <a href="PidTagBodyContentId">PidTagBodyContentId</a> to the Content-ID header.
- <142> Section 2.2.2.24: Exchange 2003 and Exchange 2007 do not copy the value of the Content-ID header to <a href="PidTagBodyContentId">PidTagBodyContentId</a> and do not copy the value of <a href="PidTagBodyContentId">PidTagBodyContentId</a> to the Content-ID header. Exchange 2010 copies the value of the Content-ID header to <a href="PidTagBodyContentId">PidTagBodyContentId</a>.
- <143> Section 2.2.2.25: Outlook 2003 and Outlook 2007 do not copy the value of a Content-Base header to the PidNameContentBase property.
- <144> Section 2.2.2.26: Exchange 2003 does not support the PidTagBodyContentLocation property.
- $\leq$ 145> Section 2.2.2.26: Exchange 2007 does not copy the value of PidTagBodyContentLocation to the Content-Location header.
- <146> Section 2.2.2.26: Outlook 2003 and Outlook 2007 do not copy the value of a Content-Location header to the PidTagBodyContentLocation property.
- <147> Section 2.2.2.27: Outlook 2010 does not read the XRef header.
- <148> Section 2.2.2.29: Both Exchange 2003 and Exchange 2007 cannot create the named property corresponding to a generic header if (1) the mailbox database named property quota has been exceeded; or (2) measures adopted to prevent exhausting the named property quota interfere with creating the named property.
- <149> Section 2.2.2.29: Outlook 2003 and Outlook 2007 do not create named properties for headers.
- <150> Section 2.2.2.29: Exchange 2003 does not support setting ad-hoc headers as named properties.
- <151> Section 2.2.4.1.1: Exchange 2003 replaces all of the illegal characters with the underscore "\_" (U+005F), except for the backslash "\" (U+005C), which is removed.
- $\leq$ 152> Section 2.2.4.1.1: Exchange 2007 does not strip control characters U+0001 through U+0004 from the attachment filename.
- <153> Section 2.2.4.1.1: Exchange 2003 does not perform the following steps when it creates PidTagAttachLongFilename and PidTagDisplayName.
- <154> Section 2.2.4.1.1: Exchange 2007 removes leading spaces from the start of the base. It removes trailing spaces from the end of the extension. It does not remove "." (U+002E) characters from the base.
- <155> Section 2.2.4.1.1: Exchange 2007 does not generate an extension for <a href="PidTagAttachLongFilename">PidTagAttachLongFilename</a> when only the name portion is in MIME. Exchange 2003 copies a sanitized version of the filename to <a href="PidTagAttachLongFilename">PidTagAttachLongFilename</a>; it generates a base and extension only when there is no MIME filename.
- <156> Section 2.2.4.1.1: Exchange 2003 does not replace an empty display name with the base part of the file name. The display name contains only the file extension.

- <157> Section 2.2.4.1.1: Exchange 2003 copies <u>PidTagAttachLongFilename</u> from the MIME header value after removing invalid filename characters. Only step 1 of the included list of seven steps is completed before the MIME header value is copied.
- <158> Section 2.2.4.1.1: When the first character of the MIME header value is "." (U+002E), Exchange 2003 considers the name part to be empty, but not the extension part.
- <159> Section 2.2.4.1.1: Exchange 2003 also replaces the question mark "?" (U+003F) and the asterisk "\*" (U+002A) with the underscore "\_" (U+005F).
- <160> Section 2.2.4.1.1: Exchange 2003 removes plus "+" (U+002B), equal "=" (U+003D), left square bracket "[" (U+005B), right square bracket "]" (U+005D), and semicolon ";" (U+003B).
- <161> Section 2.2.4.1.1: Exchange 2003 does not delete the apostrophe "'" (U+0027), and replaces the question mark "?" (U+003F) and asterisk "\*" (U+002A) with the underscore " $_$ " (U+005F)
- <162> Section 2.2.4.1.1: Exchange 2003 sets PidTagAttachFilename to "NONAME" when PidTagAttachLongFilename is empty.
- <163> Section 2.2.4.1.1: Exchange 2003 deletes the extension portion of the filename when copied to PidTagAttachFilename when the original extension is greater than three characters in length.
- <164> Section 2.2.4.1.1: Exchange 2003 truncates the name part of PidTagAttachLongFilename to 8 characters and does not add "~1".
- <165> Section 2.2.4.1.1: Exchange 2003 does not generate the extension part of PidTagAttachFilename.
- <166> Section 2.2.4.1.2: Exchange 2003 only replaces the "application/ms-TNEF" value with "application/octet-stream" when it is content-type for the root body part.
- <167> Section 2.2.4.1.3: Outlook 2003 and Outlook 2007 do not use the parameters of the Content-Disposition header to set creation or modification dates.
- <168> Section 2.2.4.1.3: Exchange 2007 uses current system time to set <a href="PidTagCreationTime">PidTagLastModificationTime</a> when the Content-Disposition header values are missing or invalid.
- <169> Section 2.2.4.1.3: Exchange 2003 uses current system time to set PidTagLastModificationTime.
- <170> Section 2.2.4.1.4: Exchange 2003 does not map the Content-Base header to PidTagAttachContentBase on attachments.
- <171> Section 2.2.4.1.4: Exchange 2007 MIME reader sets the value of PidTagAttachFlags to "0x00000001" for inline attachments.
- <172> Section 2.2.4.1.4: The MIME reader in Exchange 2007 does not verify that inline attachment candidates are in fact referenced from the message body before marking them as inline.
- <173> Section 2.2.4.2.1: The PidNameAttachmentMacContentType property is not written by Exchange 2003.
- <174> Section 2.2.4.2.1: The PidNameAttachmentMacInfo property is not written by Exchange 2003.
- <175> Section 2.2.4.2.1: Exchange 2003 does not reject the message as not MIME compliant when parsing of the header part fails.

- <176> Section 2.2.4.2.1: Exchange 2007 gets the attachment file name from AppleSingle data, instead of preferring a file name found in MIME headers.
- <177> Section 2.2.4.2.2: Exchange 2003 does not reject the message when the MIME reader fails to parse the MIME body.
- <178> Section 2.2.4.2.2: Exchange 2007 gets the attachment file name from AppleSingle or MacBinary data, instead of preferring a file name found in MIME headers.
- <179> Section 2.2.4.2.2: Exchange 2003 does not map the MacBinary version number (MacBinary header offset 122) or the minimum MacBinary version number (MacBinary header offset 123) into the <a href="PidTagAttachDataBinary">PidTagAttachDataBinary</a> property.
- <180> Section 2.2.4.2.2: Exchange 2007 does not support a MacBinary structure with additional header data or comment part present.
- <181> Section 2.2.4.2.2: Exchange 2003 uses a maximum field length of 62 bytes for file name, not 63 bytes.
- <182> Section 2.2.4.2.2: Exchange 2003 does not set the signature.
- <183> Section 2.2.4.2.2: Exchange 2003 uses bytes 75:76 to map the horizontal location of the icon.>
- <184> Section 2.2.4.2.2: Exchange 2003 uses bytes 77:78 to map the vertical location of the icon.
- <185> Section 2.2.4.2.2: Exchange 2007 and Exchange 2003 conversion handle only EntryID values of "1", "2", "3", "8", and "9". Other EntryID values are ignored.
- <186> Section 2.2.4.2.3: Exchange 2007 does not ignore the Content-Transfer-Encoding header when dealing with BinHex60 attachments. If the Content-Transfer-Encoding header is present, then Exchange 2007 uses the encoding method specified in the header to process the data.
- <187> Section 2.2.4.2.3: Exchange 2003 does not decode the attachment data and sets PidTagAttachDataBinary to the encoded binhex40 attachment data. Exchange 2003 does not set the value of PidNameAttachmentMacInfo.
- <188> Section 2.2.4.2.3: Exchange 2003 does not parse the binhex40-encoded data, and does not detect or reject data that is not MIME compliant.
- <189> Section 2.2.4.2.3: Exchange 2007 gets the attachment file name from BinHex data, instead of preferring a file name found in MIME headers.
- <190> Section 2.2.4.2.3: Exchange 2003 generates the PidTagDisplayName and PidTagAttachLongFilename properties from BinHex data, instead of preferring a file name found in MIME headers. The PidTagAttachFilename property is generated from the MIME headers.
- <191> Section 2.2.4.3: Exchange 2003 uses the Subject header in preference to the Content-Description header value when generating the <a href="PidTagDisplayName"><u>PidTagDisplayName</u></a> property.
- <192> Section 2.2.4.3: Exchange 2003 does not write the file name value of an embedded attachment to the <a href="PidTagAttachLongFilename">PidTagAttachLongFilename</a> property.
- <193> Section 2.2.4.3: Exchange 2003 does not save the resulting extension value in the PidTagAttachExtension property.
- <194> Section 2.2.4.3: Exchange 2003 does not generate the PidTagAttachFilename for embedded message attachments.

- <195> Section 2.2.4.3: Outlook 2003 and Outlook 2007 do not save the X-MS-Exchange-Organization-Original-Sender header value.
- <196> Section 2.2.4.3: Exchange 2003 does not save the X-MS-Exchange-Organization-Original-Sender header value.
- <197> Section 2.2.4.3: Outlook 2003 and Outlook 2007 exclude unknown MIME headers that start with "X-MS-Exchange-Organization-" or "X-MS-Exchange-Forest-" from analysis.
- <198> Section 2.2.4.3: Exchange 2003 excludes unknown MIME headers that start with "X-MS-Exchange-Organization-" or "X-MS-Exchange-Forest-" from analysis.
- <199> Section 2.2.4.4.1: vCard Version 2.1 is used by Outlook 2003, Outlook 2007, and Outlook 2010. vCard Version 2.1 is supported on incoming messages by Exchange 2010, but not by Exchange 2007 and Exchange 2003.
- <200> Section 2.2.5: Outlook 2003 and Outlook 2007 analyze attachment MIME parts with the Content-Type set to "message/external-body" the same as they do ordinary file attachments. No special analysis is performed.
- <201> Section 2.2.5: Exchange 2007 does not append the "URL" extension when the name is empty.
- <202> Section 2.2.5: Exchange 2003 sanitizes the external body attachment file name by replacing the following characters with the underscore "\_" (U+005F): double quote """ (U+0022), forward slash "/" (U+002F), colon ":" (U+003A), left angle bracket "<" (U+003C), right angle bracket ">" (U+003E), pipe "|" (U+007C), and backslash "\" (U+005C).
- <203> Section 2.2.5: Exchange 2003 sets PidTagAttachFilename to "NONAME.URL" when the base part of the external body attachment file name is empty. PidTagAttachLongFilename contains no base part name and the extension is set to "URL".
- <204> Section 2.2.6: Outlook 2010 does not copy data into the PidTagMimeSkeleton property.
- <205> Section 2.3.2: Exchange 2003 does not reject a message containing the Content-Type header of message/partial.
- <206> Section 2.4: Exchange 2007 does not have this functionality. Exchange 2003 does not have this functionality, but does save the entire original MIME message.
- <207> Section 2.4: Outlook 2010 does not create the <u>PidTagMimeSkeleton</u> property (<u>[MS-OXPROPS]</u> section 2.903).

# 6 Change Tracking

This section identifies changes that were made to the [MS-OXCMAIL] protocol document between the May 2010 and August 2010 releases. Changes are classified as New, Major, Minor, Editorial, or No change.

The revision class **New** means that a new document is being released.

The revision class **Major** means that the technical content in the document was significantly revised. Major changes affect protocol interoperability or implementation. Examples of major changes are:

- A document revision that incorporates changes to interoperability requirements or functionality.
- An extensive rewrite, addition, or deletion of major portions of content.
- The removal of a document from the documentation set.
- Changes made for template compliance.

The revision class **Minor** means that the meaning of the technical content was clarified. Minor changes do not affect protocol interoperability or implementation. Examples of minor changes are updates to clarify ambiguity at the sentence, paragraph, or table level.

The revision class **Editorial** means that the language and formatting in the technical content was changed. Editorial changes apply to grammatical, formatting, and style issues.

The revision class **No change** means that no new technical or language changes were introduced. The technical content of the document is identical to the last released version, but minor editorial and formatting changes, as well as updates to the header and footer information, and to the revision summary, may have been made.

Major and minor changes can be described further using the following change types:

- New content added.
- Content updated.
- Content removed.
- New product behavior note added.
- Product behavior note updated.
- Product behavior note removed.
- New protocol syntax added.
- Protocol syntax updated.
- Protocol syntax removed.
- New content added due to protocol revision.
- Content updated due to protocol revision.
- Content removed due to protocol revision.
- New protocol syntax added due to protocol revision.

- Protocol syntax updated due to protocol revision.
- Protocol syntax removed due to protocol revision.
- New content added for template compliance.
- Content updated for template compliance.
- Content removed for template compliance.
- Obsolete document removed.

Editorial changes are always classified with the change type "Editorially updated."

Some important terms used in the change type descriptions are defined as follows:

- Protocol syntax refers to data elements (such as packets, structures, enumerations, and methods) as well as interfaces.
- **Protocol revision** refers to changes made to a protocol that affect the bits that are sent over the wire.

The changes made to this document are listed in the following table. For more information, please contact <a href="mailto:protocol@microsoft.com">protocol@microsoft.com</a>.

Section	Tracking number (if applicable) and description	Major change (Y or N)	Change type
1.1 Glossary	56243 Added "base64 encoding" to the list of terms defined in [MS-OXGLOS].	N	New content added.
1.1 Glossary	55940 Added "non-delivery report (NDR)" to the list of terms defined in [MS- OXGLOS].	N	Content update.
1.1 Glossary	57321 Added "top-level message" to the list of terms defined in [MS-OXGLOS].	Y	New content added.
1.2.1 Normative References	55751 Moved [MS-OXGLOS] from Normative References section to Informative References section.	N	Content update.
1.2.1 Normative References	56243 Removed [RFC4648].	N	Content removed.
1.2.1 Normative References	56322 Added reference to [RFC5751] annnd deleted obsolete reference [RFC3851].	N	Content update.
1.2.1 Normative References	57661 Replaced [MS-RTF] with [MSFT-RTF]. Added references for [RFC2821] and [MS-OXOPOST]. Removed unused	N	Content update.

Section	Tracking number (if applicable) and description	Major change (Y or N)	Change type
	references for [RFC1738] and [RFC2048].		
1.2.2 Informative References	49711 Removed [vCARD21] reference.	N	Content removed.
1.3.1 Data Models	55040 Changed "header fields" to "headers".	N	Content update.
1.7 Vendor-Extensible Fields	55040 Changed "header fields" to "headers".	N	Content update.
2 Structures	55040 Changed "header fields" to "headers".	N	Content update.
2.1.1 Address Elements	55040 Changed "header field" to "header".	N	Content update.
2.1.1.1 Recipients	55938 Clarified the conditions under which MIME writers encode the display name.	N	Content update.
2.1.1.1 Recipients	55936 Clarified the MIME writer behavior when PidTagDisplayName is not assigned.	N	Content update.
2.1.1.1 Recipients	55040 Updated "header field" to "header".	N	Content update.
2.1.1.1.1 To and Cc Recipients	55040 Changed "header fields" to "header".	N	Content update.
2.1.1.1.2 Bcc recipients	55040 Changed "header fields" to "header".	N	Content update.
2.1.1.2 Reply-to	55040 Changed "header fields" to "header".	N	Content update.
2.1.1.3 From	55040 Changed "header field" to "header".	N	Content update.
2.1.1.4 Sender	55937 Changed "recipient" to "user".	N	Content update.
2.1.1.4 Sender	55040 Changed "header field" to "header".	N	Content update.
2.1.1.5 Return Receipt	55939 Clarified MIME writer behavior when any of the three conditions for generating this header are not met.	N	Content update.
2.1.1.5 Return Receipt	55040 Changed "header field" to "header".	N	Content update.

Section	Tracking number (if applicable) and description	Major change (Y or N)	Change type
2.1.1.6 Read Receipt	55040 Changed "header fields" to "header".	N	Content update.
2.1.1.7 Directory Lookups	57320 Clarified that a "directory lookup" in this context means a search against the address book.	N	Content update.
2.1.1.9 PidTagAddressType	55940 Changed "Network Data Representation" to "non-delivery report".	N	Content update.
2.1.1.9 PidTagAddressType	55942 Clarified that an "alternate transport" is one that bypasses the server.	N	Content update.
2.1.2 Envelope Elements	55040 Changed "header fields" to "header".	N	Content update.
2.1.2.1 Message Class	55040 Changed "header fields" to "header".	N	Content update.
2.1.2.1 Message Class	56322 Changed [RFC3851] to [RFC5751].	N	Content update.
2.1.2.2 Content Class	55040 Changed "header field" to "header".	N	Content update.
2.1.2.3 Unified Messaging Properties	55040 Updated "header field" to "header".	N	Content update.
2.1.2.4 Arbitrary MIME Headers	55040 Changed "header fields" to "header".	N	Content update.
2.1.2.5 Importance	55040 Changed "header field" to "header".	N	Content update.
2.1.2.6 Sensitivity	55040 Changed "header field" to "header".	N	Content update.
2.1.2.7 Sent Time	55040 Changed "header field" to "header".	N	Content update.
2.1.2.8 Subject	55040 Changed "header field" to "header".	N	Content update.
2.1.2.9 Conversation Topic	55040 Changed "header field" to "header".	N	Content update.
2.1.2.10 Conversation Index	55040 Updated "header fields" to "header".	N	Content update.
2.1.2.11 Message ID	55040 Changed "header field" to "header".	N	Content update.

Section	Tracking number (if applicable) and description	Major change (Y or N)	Change type
2.1.2.12 References	55040 Changed "header field" to "header".	N	Content update.
2.1.2.13 Categories	55040 Changed "header field" to "header".	N	Content update.
2.1.2.14 In-Reply-To Message ID	55040 Changed "header field" to "header".	N	Content update.
2.1.2.15 List Server Properties	55040 Changed "header field" to "header".	N	Content update.
2.1.2.16 Language Properties	55040 Changed "header field" to "header".	N	Content update.
2.1.2.17 Classification Properties	55040 Changed "header fields" to "headers".	N	Content update.
2.1.2.18 Payload Properties	55040 Changed "header field" to "header".	N	Content update.
2.1.2.19 Has Attach	55040 Changed "header field" to "header".	N	Content update.
2.1.2.20 Auto Response Suppress	55040 Changed "header field" to "header".	N	Content update.
2.1.2.21 Is Auto Forwarded	55040 Changed "header field" to "header".	N	Content update.
2.1.2.22 Sender Id Status	55040 Changed "header field" to "header".	N	Content update.
2.1.2.23 Purported Sender Domain	55040 Changed "header field" to "header".	N	Content update.
2.1.2.24 Spam Confidence Level	55953 Changed "clients" to "MIME writers".	N	Content update.
2.1.2.24 Spam Confidence Level	55040 Changed "header field" to "header".	N	Content update.
2.1.2.25 Flag Request	55040 Changed "header field" to "header".	N	Content update.
2.1.2.26 TNEF Correlation Key	55040 Changed "header fields" to "header".	N	Content update.
2.1.2.27 Received Headers	55040 Changed "header fields" to "headers".	N	Content update.
2.1.2.28 ReplyBy Time	55945 Added the MIME writer behavior for this header field.	Y	New content added.

Section	Tracking number (if applicable) and description	Major change (Y or N)	Change type
2.1.2.28 ReplyBy Time	55040 Updated "header field" to "header".	N	Content update.
2.1.2.29 Content-ID	55040 Changed "header field" to "header".	N	Content update.
2.1.2.30 XRef	55949 Specified that the XRef header maps to the PidNameCrossReference property.	N	New content added.
2.1.2.30 XRef	55040 Updated "header field" to "header".	N	Content update.
2.1.3.1 Client Actions	55040 Changed "header field" to "header".	N	Content update.
2.1.3.3 Simple Plain Text Message Body	55040 Changed "header field" to "header".	N	Content update.
2.1.3.4 HTML Text Message Body Without Inline Attachments	55040 Changed "header field" to "header".	N	Content update.
2.1.3.5 HTML Text Message Body from RTF Without Inline Attachments	55040 Changed "header field" to "header".	N	Content update.
2.1.3.6 HTML Text Message Body with Inline Attachments	55040 Changed "header field" to "header".	N	Content update.
2.1.3.7 HTML Text Message Body from RTF with Inline (OLE) Attachments	55040 Changed "header field" to "header".	N	Content update.
2.1.3.8.1 Plain Text Calendar Message	55040 Changed "header field" to "header".	N	Content update.
2.1.3.8.2 Calendar Message Without Inline Attachments	55040 Updated "header fields" to "header".	N	Content update.
2.1.3.8.3 Calendar Message with Inline Attachments	55040 Changed "header field" to "header".	N	Content update.
2.1.4.1.1 Inline Attachments in RTF Messages	55961 Removed text that recommended setting PidTagAttachFlags to 0x000000000.	Y	Content update.
2.1.4.1.1 Inline Attachments in RTF Messages	55962 Clarified that the HTML IMG tag is inserted at the same position as the RTF \objattph tag. Removed description of the tags as "mapped" to one another.	Y	Content update.

Section	Tracking number (if applicable) and description	Major change (Y or N)	Change type
2.1.4.2.2 Content-Type, Content-Description, Content-Disposition	55040 Changed "header field" to "header".	N	Content update.
2.1.4.2.3 Content-ID, Content-Location, Content-Base	55040 Changed "header field" to "header".	N	Content update.
2.1.4.2.4 Content-Transfer-Encoding, MIME Part Body	56243 Changed reference for base64 from [RFC4648] to [RFC2045].	N	Content removed.
2.1.4.2.4 Content-Transfer-Encoding, MIME Part Body	57323 Changed "server" to "MIME writers".	N	Content update.
2.1.4.2.4 Content-Transfer-Encoding, MIME Part Body	55040 Updated "header fields" to "header".	N	Content update.
2.1.4.3 MacBinary Attached Files	55040 Changed "header field" to "header".	N	Content update.
2.1.4.4 OLE Attachments	55040 Changed "header field" to "header".	N	Content update.
2.1.4.5 Embedded Message Attachments	55040 Changed "header field" to "header".	N	Content update.
2.2.1 Address Elements	55040 Changed "header field" to "header".	N	Content update.
2.2.1.1 Mapping Internet E-Mail Address Elements to a Property Group	57322 Changed "address," "Internet address," and "e-mail address" to "Internet e-mail address".	N	Content update.
2.2.1.3 From	55040 Changed "header field" to "header".	N	Content update.
2.2.1.4 Sender	55040 Changed "header field" to "header".	N	Content update.
2.2.1.5 To, Cc, Bcc	55040 Changed "header field" to "header".	N	Content update.
2.2.1.6 Reply Recipients	55040 Changed "header fields" to "header".	N	Content update.
2.2.1.7 Disposition Notification Recipients	55040 Changed "header field" to "header".	N	Content update.
2.2.1.8 Return-Receipt-To	55040 Changed "header fields" to "header".	N	Content update.

Section	Tracking number (if applicable) and description	Major change (Y or N)	Change type
2.2.2 Envelope Elements	55040 Changed "header field" to "header".	N	Content update.
2.2.2.1 MessageID	55040 Changed "header field" to "header".	N	Content update.
2.2.2.2 Sent time	55040 Changed "header field" to "header".	N	Content update.
2.2.2.3 References	55040 Changed "header field" to "header".	N	Content update.
2.2.2.4 Sensitivity	55040 Changed "header field" to "header".	N	Content update.
2.2.2.5 Importance	55040 Changed "header field" to "header".	N	Content update.
2.2.2.6 Subject	55040 Changed "header field" to "header".	N	Content update.
2.2.2.6.1 Normalizing the Subject	55040 Changed "header field" to "header".	N	Content update.
2.2.2.7 Conversation Topic	55040 Changed "header field" to "header".	N	Content update.
2.2.2.8 Conversation Index	55040 Updated "header fields" to "header".	N	Content update.
2.2.2.9 In-Reply-To Message ID	55040 Changed "header field" to "header".	N	Content update.
2.2.2.10 ReplyBy Time	55040 Changed "header field" to "header".	N	Content update.
2.2.2.11 Language Properties	55040 Changed "header field" to "header".	N	Content update.
2.2.2.12 Categories	55040 Changed "header field" to "header".	N	Content update.
2.2.2.13 Message Expiry Time	55040 Changed "header field" to "header".	N	Content update.
2.2.2.14 Suppression of Automatic Replies	55040 Changed "header field" to "header".	N	Content update.
2.2.2.15 Content Class	55040 Changed "header fields" to "header".	N	Content update.
2.2.2.17 List Server Properties	55040 Changed "header field" to "header".	N	Content update.
2.2.2.18	55040	N	Content

Section	Tracking number (if applicable) and description	Major change (Y or N)	Change type
Payload Properties	Changed "header field" to "header".		update.
2.2.2.19 Purported Sender Domain	55952 Added new topic.	Y	New content added.
2.2.2.20 Sender Id Status	55951 Added new topic.	Y	Content update.
2.2.2.21 Spam Confidence Level	55953 Added new topic.	Y	Content update.
2.2.2.22 Classification Properties	55955 Changed "MIME writers" to "MIME clients."	N	Content update.
2.2.2.22 Classification Properties	55040 Updated "header fields" to "header".	N	Content update.
2.2.2.23 Unified Messaging Properties	55040 Updated "header fields" to "header".	N	Content update.
2.2.2.24 Content-ID	55040 Changed "header field" to "header".	N	Content update.
2.2.2.25 Content-Base	55040 Changed "header field" to "header".	N	Content update.
2.2.2.26 Content-Location	55040 Changed "header fields" to "header".	N	Content update.
2.2.2.27 XRef	55040 Changed "header field" to "header".	N	Content update.
2.2.2.28 PidTagTransportMessageHeaders	55040 Changed "header fields" to "header".	N	Content update.
2.2.2.29 Generic Headers in PS INTERNET HEADERS	55040 Changed "header field" to "header".	N	Content update.
2.2.3.1 Client Actions	55040 Changed "header field" to "header".	N	Content update.
2.2.3.2 Determining Which MIME Element Is the Message Body	55956 Changed second bulleted list to numbered list.	N	Content update.
2.2.3.2 Determining Which MIME Element Is the Message Body	55933 Enumerated the "four eligible types" in step 5.	N	Content update.
2.2.3.2  Determining Which MIME Element Is the Message Body	55040 Updated "header field" to "header".	N	Content update.

Section	Tracking number (if applicable) and description	Major change (Y or N)	Change type
2.2.3.2.1 Selecting the Primary Message Text MIME Element	55040 Changed "header field" to "header".	N	Content update.
2.2.4 Attachments	55040 Changed "header field" to "header".	N	Content update.
2.2.4.1.1 File name	55959 Revised sentence structure for items in the bulleted list.	N	Content update.
2.2.4.1.1 File name	55040 Changed "header field" to "header".	N	Content update.
2.2.4.1.2 Content Type	55040 Changed "header field" to "header".	N	Content update.
2.2.4.1.3 Attachment Creation and Modification Date	55040 Changed "header fields" to "header".	N	Content update.
2.2.4.1.5 Attachment Content-Transfer- Encoding and MIME Part Body	56243 Removed reference to [RFC4648] and replaced with [RFC2045].	N	Content removed.
2.2.4.1.5 Attachment Content-Transfer- Encoding and MIME Part Body	55040 Updated "header fields" to "header".	N	Content update.
2.2.4.2.1 Multipart/Appledouble	55040 Changed "header field" to "header".	N	Content update.
2.2.4.2.2 Application/Applefile	55040 Changed "header field" to "header".	N	Content update.
2.2.4.2.3 Application/Mac-binhex40	55040 Changed "header field" to "header".	N	Content update.
2.2.4.3 Attached Messages	55040 Changed "header fields" to "headers".	N	Content update.
2.2.4.4.1 Content-Type	49711 Changed reference for vCard Version 2.1 from [vCARD21] to [RFC2426].	N	Content update.
2.2.5 External Body Attachments	57323 Changed "server" to "MIME readers".	N	Content update.
2.2.5 External Body Attachments	55040 Changed "header field" to "header".	N	Content update.
2.3.1 Analysis of Non-MIME Content	55040 Changed "header field" to "header".	N	Content update.
2.3.2	55040	N	Content

Section	Tracking number (if applicable) and description	Major change (Y or N)	Change type
Message/Partial	Changed "header field" to "header".		update.
2.3.3 Multipart/Digest	55040 Changed "header field" to "header".	N	Content update.
4.3 Content-Type Versus File Extension Mismatch	56322 Changed [RFC1521] to [RFC2045].	N	Content update.
5 Appendix A: Product Behavior	56663 Removed "Beta" from Exchange Server 2010 SP1 product name.	N	Content update.

# 7 Index

C Change tracking 97 Common data types and fields 14 Data types and fields - common 14 Details common data types and fields 14 Ε Example 80 F Fields - vendor-extensible 13 G **Glossary** 7 Informative references 11 **Introduction** 7 L Localization 13 Ν Normative references 9 Overview (synopsis) 11 Product behavior 85 R References informative 11 normative 9 Relationship to protocols and other structures (section 1.4 13, section 1.5 13) S Structures overview 14 Т

**Tracking changes** 97 Vendor-extensible fields 13 Versioning and Localization 13

108 / 108

Release: Thursday, July 29, 2010