[MS-OXCDATA]: Data Structures Protocol Specification

Intellectual Property Rights Notice for Protocol Documentation

- Copyrights. This protocol documentation is covered by Microsoft copyrights. Regardless of any other terms that are contained in the terms of use for the Microsoft website that hosts this documentation, you may make copies of it in order to develop implementations of the protocols, and may distribute portions of it in your implementations of the protocols or your documentation as necessary to properly document the implementation. This permission also applies to any documents that are referenced in the protocol documentation.
- No Trade Secrets. Microsoft does not claim any trade secret rights in this documentation.
- Patents. Microsoft has patents that may cover your implementations of the protocols. Neither this notice nor Microsoft's delivery of the documentation grants any licenses under those or any other Microsoft patents. However, the protocols may be covered by Microsoft's Open Specification Promise (available here: http://www.microsoft.com/interop/osp). If you would prefer a written license, or if the protocols are not covered by the OSP, patent licenses are available by contacting protocol@microsoft.com.
- **Trademarks.** The names of companies and products contained in this documentation may be covered by trademarks or similar intellectual property rights. This notice does not grant any licenses under those rights.

Reservation of Rights. All other rights are reserved, and this notice does not grant any rights other than specifically described above, whether by implication, estoppel, or otherwise.

Tools. This protocol documentation is intended for use in conjunction with publicly available standard specifications and network programming art, and assumes that the reader either is familiar with the aforementioned material or has immediate access to it. A protocol specification does not require the use of Microsoft programming tools or programming environments in order for you to develop an implementation. If you have access to Microsoft programming tools and environments you are free to take advantage of them.

Revision Summary										
Author	Date	Version	Comments							
Microsoft Corporation	April 4, 2008	0.1	Initial Availability.							
Microsoft Corporation	April 25, 2008	0.2	Revised and updated property names and other technical content.							
Microsoft Corporation	June 27, 2008	1.0	Initial Release.							
Microsoft Corporation	August 6, 2008	1.01	Revised and edited technical content.							

Microsoft	September	1.02	Revised and edited technical content.
Corporation	3, 2008		

Table of Contents

1	Int	troduc	tion	7
	1.1	Glossa	ry	7
	1.2	Refere	nces	. 7
	1.2	2.1	Normative References	. 7
	1.2	2.2	Informative References	8
	1.3	Structi	ıre Overview	8
	1.4	Relatio	onship to Protocols and Other Structures	9
	1.5	Applic	ability Statement	9
	1.6	Versio	ning and Localization	9
	1.7	Vendo	r-Extensible Fields	9
2	Str	ructure	2S	9
			ss Lists	
	2.1		AddressEntry	
	2.1		AddressList 1	
	2.2	Entryl	d and Related Types1	10
	2.2	2.1	FID, MID, and GID	10
		2.2.1.1	Folder ID (FID)	11
		2.2.1.2	Message ID (MID)	11
		2.2.1.3	GID	11
		2.2.	1.3.1 Long Term EntryId Structure	12
	2.2	2.2	NNTP Newsgroup Folder EntryID Structure	12
	2.2	2.3	General EntryId Structure1	12
	2.2	2.4	Message Database Object EntryIDs	14
		2.2.4.1	Folder EntryId1	14
		2.2.4.2	Message EntryId	15
	,	2.2.4.3	Message Database EntryIDs	17
	2.2	2.5	Recipient EntryIDs	18
		2.2.5.1	J	
		2.2.5.2	Address Book EntryId	20
		2.2.5.3	J	
		2.2.5.4	3	
		_	d Lists	
			EntryList	
	2.3		FlatEntry	
	2.3		FlatEntryList2	
			Codes 2	
	2.4		Additional Error Codes	
	2.4		Property Error Codes	
	2.4		Warning Codes	
			ID	
	2.5	5.1	FlatUID5	53

2.5.2 FlatUID_r 2.6 Notifications	53
Z U I INCW IVIAII DCIIVCIV	
2.6.2 Object Creation	54
2.6.2.1 FolderCreatedNotification	
2.6.2.2 MessageCreatedNotification	
2.6.2.3 SearchMessageAddedNotification	
2.6.3 Object Modification	
2.6.3.1 FolderModifiedNotification	
2.6.3.2 MessageModifiedNotification	
2.6.3.3 SearchMessageModifiedNotification	
2.6.4 Object Deletion	
2.6.4.1 FolderDeletedNotification	
2.6.4.2 MessageDeletedNotification	59
2.6.4.3 SearchMessageRemovedNotification	
2.6.5 Object Moved or Copied	
2.6.5.1 FolderMoveCopyNotification	61
2.6.5.2 MessageMoveCopyNotification	61
2.6.6 Search Complete	
2.6.7 Contents or Hierarchy Table Change	63
2.6.7.1 TableRowAdded Notifications	64
2.6.7.1.1 HierarchyRowAdded Notification	
2.6.7.1.2 ContentsRowAdded Notification	
2.6.7.2 TableRowDeleted Notifications	
2.6.7.2.1 HierarchyRowDeleted Notification	
2.6.7.2.2 ContentsRowDeleted Notification	
2.6.7.3 TableRowModified Notifications	
2.6.7.3.1 HierarchyRowModified Notification	
2.6.7.3.2 ContentsRowModified Notification	
2.6.7.4 TableChanged Notification	
2.6.7.5 TABLE_RESTRICT_DONENotification	
2.6.7.6 TableReload Notification	
2.6.8 ICS Notification	
2.7 PropertyName	
2.7.1 PropertyName	
2.7.2 PropertyName_r	
2.8 PropertyProblem	
2.9 PropertyProblemArray	
2.10 PropertyRows	
2.10.1 PropertyRow	
2.10.1.1 StandardPropertyRow	
2.10.1.2 FlaggedPropertyRow	
2.10.1.3 PropertyRow_r	76

2.10.2	Prop	ertyRowSet	76
	2.1	•	
2.10.	2.2	PropertyRowSet r	77
2.10.3	Reci	pientRow	
	3.1	•	
2.10.	3.2	RecipientRow	
2.11 Prop	ertyTa	g, PropertyId	
_		gArray	
-	-	ertyTagArray	
2.12.2	-	ertyTagArray r	
2.13 Prop	-	alues	
-	-	erty Value Types	
2.13.	_	String Property Values	
2.13.	1.2	Multi-Valued Property Value Instances	86
2.13.	1.3		
2.13.	1.4	PtypObject and PtypEmbeddedTable	
2.13.2	Prop	ertyValue	
2.13.	2.1		
2.13.	2.2	PropertyValue r	87
2.13.3	Type	edPropertyValue	88
2.13.4	Tagg	gedPropertyValue	88
2.13.5		gedPropertyValue	
2.13.6	Flagg	gedPropertyValueWithType	89
2.13.7		edString	
2.14 Restr	rictions	S	90
2.14.1	Andl	Restriction	92
2.14.	1.1	AndRestriction	93
2.14.	1.2	AndRestriction_r	93
2.14.2	OrRe	estriction	93
2.14.	2.1	OrRestriction	94
2.14.	2.2	OrRestriction_r	94
2.14.3	NotR	Restriction	
2.14.	3.1	NotRestriction	94
2.14.	3.2	NotRestriction_r	95
2.14.4	Cont	tentRestriction	95
2.14.	4.1	ContentRestriction	
2.14.	4.2	ContentRestriction_r	97
2.14.5	Prop	ertyRestriction	97
2.14.	5.1	PropertyRestriction	97
2.14.	5.2	PropertyRestriction_r	101
		nparePropertiesRestriction	
2.14.		ComparePropertiesRestriction	
2.14.	6.2	ComparePropsRestriction_r	103

	2.14.7	BitMaskRestriction	103
	2.14.	7.1 BitMaskRestriction	103
	2.14.	7.2 BitMaskRestriction_r	104
	2.14.8	SizeRestriction	105
	2.14.	8.1 SizeRestriction	105
	2.14.	8.2 SizeRestriction_r	106
	2.14.9	ExistRestriction	106
	2.14.	9.1 ExistRestriction	107
	2.14.	9.2 ExistRestriction_r	107
	2.14.10	SubObjectRestriction	107
	2.14.	10.1 SubObjectRestriction	108
	2.14.	_ · · · _ · · · · · · · · = · · · · · ·	
	2.14.11	CommentRestriction	108
	2.14.12	CountRestriction	109
	2.15 Sortin	ng	110
	2.15.1	SortOrder	110
	2.15.2	SortOrderSet	111
3	Structu	re Examples	112
		riction Example	
		ertyRow Example	
4	-	y Considerations	
5	•	lix A: Office/Exchange Behavior	
	ndov	JJ	124

1 Introduction

Certain data structures appear repeatedly in different **remote operations (ROPs)** and property values, and in both store and address book protocols.

The Data Structures Protocol specifies certain common data structures that are used repeatedly in the ROPs specified in the Remote Operations (ROP) List and Encoding Protocol and in the Office Exchange Protocols Master Property List. This protocol includes structure layouts and semantics.

1.1 Glossary

The following terms are defined in [MS-OXGLOS]:

EntryID
folder ID (FID)
LongTermID
message ID (MID)
Message object
Personal Information Manager (PIM)
remote operation (ROP)
X500 DN

The following terms are specific to this document:

multiple-byte character set (MBCS): A charset, such as iso-2022-jp, in which more than 1 byte is required to encode at least some characters.

MAY, SHOULD, MUST, SHOULD NOT, MUST NOT: These terms (in all caps) are used as described in [RFC2119]. All statements of optional behavior use either MAY, SHOULD, or SHOULD NOT.

1.2 References

1.2.1 Normative References

[MS-DTYP] Microsoft Corporation, "Windows Data Types", March 2007, http://go.microsoft.com/fwlink/?LinkId=111558.

[MS-NSPI] Microsoft Corporation, "Name Service Provider Interface (NSPI) Protocol Specification", June 2008.

[MS-OAUT] Microsoft Corporation, "OLE Automation Protocol Specification", March 2007, http://go.microsoft.com/fwlink/?LinkId=112419.

[MS-OXCROPS] Microsoft Corporation, "Remote Operations (ROP) List and Encoding Protocol Specification", June 2008.

[MS-OXCRPC] Microsoft Corporation, "Wire Format Protocol Specification", June 2008.

[MS-OXCTABL] Microsoft Corporation, "Table Object Protocol Specification", June 2008.

[MS-OXGLOS] Microsoft Corporation, "Exchange Server Protocols Master Glossary", June 2008.

[MS-OXOAB] Microsoft Corporation, "Offline Address Book (OAB) Format and Schema Protocol Specification", June 2008.

[MS-OXOCNTC] Microsoft Corporation, "Contact Object Protocol Specification", June 2008.

[MS-OXOMSG] Microsoft Corporation, "E-mail Object Protocol Specification", June 2008.

[MS-OXORULE] Microsoft Corporation, "E-mail Rules Protocol Specification", June 2008.

[MS-OXOSFLD] Microsoft Corporation, "Special Folders Protocol Specification", June 2008.

[MS-OXOSRCH] Microsoft Corporation, "Search Folder List Configuration Protocol Specification", June 2008.

[MS-OXPROPS] Microsoft Corporation, "Exchange Server Protocols Master Property List Specification", June 2008.

[RFC2119] Bradner, S., "Key words for use in RFCs to Indicate Requirement Levels", BCP 14, RFC 2119, March 1997, http://www.ietf.org/rfc/rfc2119.txt.

1.2.2 Informative References

None.

1.3 Structure Overview

The Data Structures Protocol specifies several commonly used data structures. These structures are primarily concerned with property values, folder and **Message object** identifiers, and folder queries.

There are some apparent redundancies; for example, **EntryIDs** are specified in several different ways in section 2.2. This is because information is formatted differently in different contexts. For example, store EntryIDs are formatted differently in the context of a **remote operation (ROP)** than in the context of a binary property value created by clients.

As a rule, integers in the data structures here specified are transmitted in little-endian byte order, with the *least significant byte* first. But when individual bits within a byte field are specified, they are numbered *starting with the most significant bit*. Therefore, in a 1-byte field, bit 0 is the 0x80 bit, bit 1 is the 0x40 bit, and bit 7 ix the 0x01 bit.

1.4 Relationship to Protocols and Other Structures

This specification defines structures used by more than one of the **ROPs** as specified in [MS-OXCROPS]. It also defines structures used by more than one of the **PIM** object type specifications, such as [MS-OXOMSG] and the protocols that extend it.

The descriptions and list of properties in [MS-OXPROPS] provides context for many of the structures defined in this specification.

1.5 Applicability Statement

This specification applies to communication between clients and mailbox or public folder servers via the protocol as specified in [MS-OXCRPC].

1.6 Versioning and Localization

None.

1.7 Vendor-Extensible Fields

None

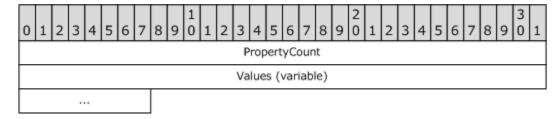
2 Structures

2.1 Address Lists

In the context of a **ROP**, addressees or recipients of a **Message object** are represented either by a few property values or by a **RecipientRow** structure. In certain other contexts, such as in saved search folder criteria, addressees are represented less compactly by counted lists of property tags and values, called AddressLists.

2.1.1 AddressEntry

An AddressEntry is a set of properties representing one addressee.

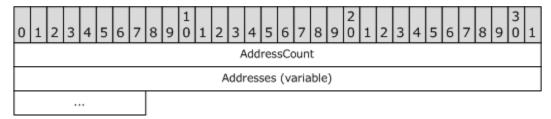


PropertyCount (4 bytes): A 32-bit unsigned integer giving the number of **TaggedPropertyValues** to follow. Please refer to section 0 for the specification of **TaggedPropertyValue**.

Values (variable): 'PropertyCount' TaggedPropertyValue structures representing one addressee

2.1.2 AddressList

An AddressList is simply a counted set of **AddressEntry** structures. Each AddressEntry represents one addressee.



AddressCount (4 bytes): A 32-bit unsigned integer giving the number of addressees to follow.

Addresses (variable size): 'AddressCount' AddressEntry structures.

2.2 EntryId and Related Types

EntryId is an abstraction of an identifier for many different types of objects including folders, messages, recipients, address book entries, and message stores.

For the most common **ROPs**, concrete identifiers such as **folder ID** and **message ID** – which are much more compact than **EntryId** – are used instead. However, there are many cases where EntryIDs are stored as part or all of a binary property value, for example:

- Address book IDs are stored in a Message object's PidTagSentRepresentingEntryId property
- Address book and one-off EntryIDs are stored in a recipient's PidTagEntryId property
- Contact address EntryIDs are stored in a contact distribution list's PidLidDistributionListMembers property

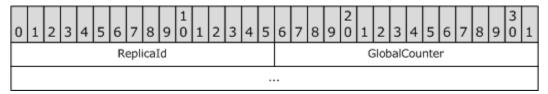
This section first describes the compact **FID**, **MID**, and **GID** structures, then the general **EntryId** structure, followed by folder, message, and message database EntryIDs, and finally recipient EntryIDs.

2.2.1 FID, MID, and GID

These are compact structures used in **ROPs** where the message database context of the objects they refer to is known.

2.2.1.1 Folder ID (FID)

A **folder ID** uniquely identifies a folder in the context of a logon to a message database. The folder ID is serialized compactly in the context of a **ROP**, such as **RopOpenFolder**, where the message database context is already established. It is an 8-byte structure:

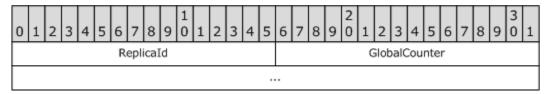


Replicald (2 bytes): A 16-bit unsigned integer identifying a message database.

GlobalCounter (6 bytes): An unsigned 48-bit integer identifying the folder within its message database.

2.2.1.2 Message ID (MID)

A **message ID** uniquely identifies a message in the context of a logon to a message database. The message ID is serialized compactly in the context of a ROP, such as **RopOpenMessage**, where the message database context is already established. It is an 8-byte structure:



Replicald (2 bytes): A 16-bit unsigned integer identifying a message database.

GlobalCounter (6 bytes): An unsigned 48-bit integer identifying the message within its message database.

2.2.1.3 GID

A GID identifies a folder or message in a message database. It differs from a FID or MID in that the **Replicald** is replaced by the corresponding message database's GUID. The last fields of a folder or message **EntryId** are effectively a **GID**.

0	1	2	3	4	5	6	7	8	9	1 0	1	2	3	4	5	6	7	8	9	2 0	1	2	3	4	5	6	7	8	9	3	1
	DatabaseGuid (16 bytes)																														
	GlobalCounter																														
Г																															

DatabaseGuid (16 bytes): A 128-bit unsigned integer identifying a message database.

GlobalCounter (6 bytes): An unsigned 48-bit integer identifying the folder within its message database.

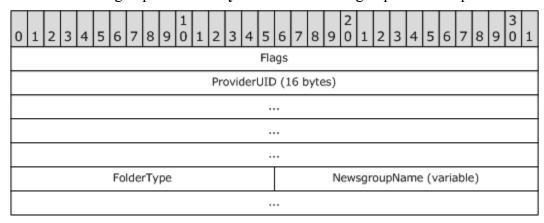
2.2.1.3.1 Long Term EntryId Structure

A Long Term **EntryId** (also referred to as a **LongTermID**) is a **GID**, as defined in section 2.2.1.3, plus a 2-byte Pad field containing "0x0000". The total length of the Long Term **EntryId** is 24 bytes.

Long Term EntryIDs can be generated from the **MID** and **FID** by using **RopLongTermIdFromId**. Going the other way, **MID** and **FID** can be generated from their Long Term EntryIDs by using **RopIdFromLongTermId**. See [MS-OXCROPS] for the **ROP** specifications.

2.2.2 NNTP Newsgroup Folder EntryID Structure

The NNTP Newsgroup Folder **EntryId** identifies a newsgroup folder in a public store. <1>



Flags (4 bytes): MUST be set to 0x00000000.

ProviderUID (16 bytes): MUST be set to

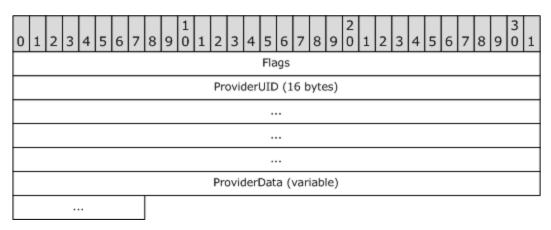
%x38.A1.BB.10.05.E5.10.1A.A1.BB.08.00.2B.2A.56.C2.

FolderType (2 bytes): MUST be set to 0x000C.

NewsgroupName (variable): The name of the newsgroup formatted as a null-terminated string of 8-bit characters.

2.2.3 General EntryId Structure

An **EntryId** carries a sequence of bytes used to identify and access an object. Note that the length of an **EntryId** is specified externally, not in the structure itself.



Flags (4 bytes): MUST be set to "0x00000000". Bits in this field indicate under what circumstances a short-term **EntryId** is valid. However, in any **EntryId** stored in a property value, these 4 bytes MUST be zero indicating a long-term EntryId.

ProviderUID (16 bytes): Identifies the provider that created the EntryId, and used to route EntryIDs to the correct provider. A table of values for this field appears below at Table 1.

ProviderData (variable): Provider-specific data, further specified below for several different types.

The following table specifies possible values for the **ProviderUID** field.

EntryId UID type	ProviderUID value
object in private store	MUST be set to the MailboxGuid field value provided in the RopLogon response buffer, as specified in [MS-OXCROPS].
object in public store	%x1A. 44.73.90.AA.66.11.CD.9B.C8.00.AA.00.2F.C4.5A
Address book recipient	%xDC.A7.40.C8.C0.42.10.1A.B4.B9.08.00.2B.2F.E1.82
One-off recipient	%x81.2B.1F.A4.BE.A3.10.19.9D.6E.00.DD.01.0F.54.02
Contact address or personal distribution list recipient	%xFE.42.AA.0A.18.C7.1A.10.E8.85.0B.65.1C.24.00.00

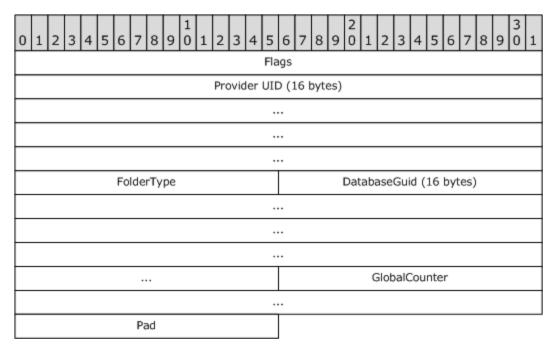
2.2.4 Message Database Object EntryIDs

All EntryIDs for objects in a message database include, at the beginning of the **ProviderData** field, a 16-bit unsigned integer indicating the type of object to which the **EntryId** corresponds. Here are the valid values for that type.

Message database object type (alternate name)	Hexadecimal value
PrivateFolder	0x0001
(eitLTPrivateFolder)	%x01.00
PublicFolder (eitLTPublicFolder)	0x0003 %x03.00
MappedPublicFolder (eitLTWackyFolder)	0x0005 %x05.00
PrivateMessage	0x0007
(eitLTPrivateMessage)	%x07.00
PublicMessage	0x0009
(eitLTPublicMessage)	%x09.00
MappedPublicMessage	0x000B
(eitLTWackyMessage)	%x0B.00
PublicNewsgroupFolder	0x000C
(eitLTPublicFolderByName)	%x0c.00

2.2.4.1 Folder EntryId

In the context of an EntryId, a **folder ID** looks quite different than in the context of a **ROP**. The **ReplicaId** is mapped to a **DatabaseGuid**; the **RopLongTermIdFromId** operation supports this mapping. This less compact format is necessary because no assumptions can be made about the message database context in which a folder **EntryId** is used.



Flags (4 bytes): MUST be zero.

Provider UID (16 bytes): For a folder in a private mailbox MUST be set to the **MailboxGuid** field value from the **RopLogon** response buffer. For a folder in the public store MUST be set to %x1A.44.73.90.AA.66.11.CD.9B.C8.00.AA.00.2F.C4.5A.

FolderType (2 bytes): One of several types as specified in Table 2 above.

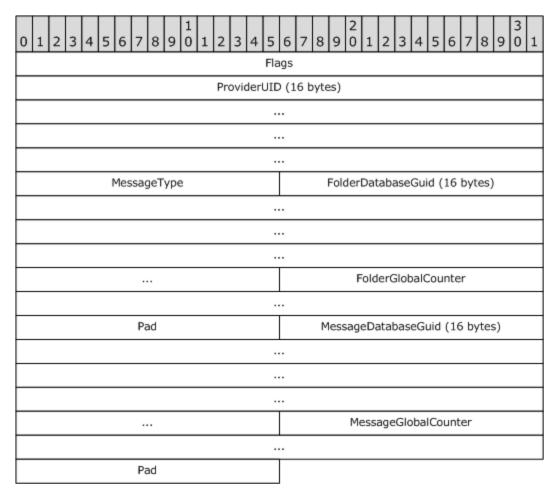
DatabaseGuid (16 bytes): A GUID associated with the message database, and corresponding to the **ReplicaId** field of the **FID**.

GlobalCounter (6 bytes): An unsigned 48-bit integer identifying the folder.

Pad (2 bytes): MUST be zero.

2.2.4.2 Message EntryId

In the context of an EntryId, a **message ID** looks quite different than in the context of a ROP. The **DatabaseReplicationId** is mapped to a **MessageDatabaseGuid** (perhaps using the **RopLongTermIdFromId** operation) and the whole ID is prefixed with flags and a provider UID. In addition, the **folder ID** of the folder in which the message resides is included.



Flags (4 bytes): MUST be "0x00000000".

ProviderUID (16 bytes): For a folder in a private mailbox MUST be set to the **MailboxGuid** field value from the **RopLogon** response buffer.. For a folder in the public store MUST be set to "%x1A.44.73.90.AA.66.11.CD.9B.C8.00.AA.00.2F.C4.5A".

MessageType (2 bytes): One of several types as specified in Table 2 above.

FolderDatabaseGuid (16 bytes): A GUID associated with the message database of the folder in which the message resides, and corresponding to the **DatabaseReplicationId** field of the **folder ID**.

FolderGlobalCounter (6 bytes): An unsigned 48-bit integer identifying the folder in which the message resides.

Pad (2 bytes): MUST be zero.

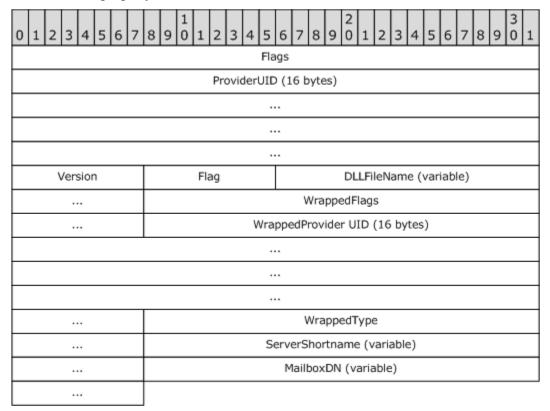
MessageDatabaseGuid (16 bytes): A GUID associated with the message database of the message and corresponding to the DatabaseReplicationId field of the message ID.

MessageGlobalCounter (6 bytes): An unsigned 48-bit integer identifying the message.

Pad (2 bytes): MUST be zero.

2.2.4.3 Message Database EntryIDs

A message database **EntryId** identifies a mailbox message database or a public folder message database itself, rather than a message or folder object residing in such a database. It is used in certain property values.



Flags (4 bytes): MUST be "0x00000000".

ProviderUID (16 bytes): MUST be either

%xEE.C1.BD.78.61.11.D0.11.91.7B.00.00.00.00.00.01, for a folder in a private mailbox, or %x38.A1.BB.10.05.E5.10.1A.A1.BB.08.00.2B.2A.56.C2, for a folder in the public store.

Version (1 byte): MUST be zero.

Flag (1 byte): MUST be zero.

DLLFileName (variable): MUST be set to the following value which represents

"emsmdb.dll": %x45.4D.53.4D.44.42.2E.44.4C.4C.00.00.00.00

WrappedFlags (4 bytes): MUST be 0x00000000.

WrappedProvider UID (16 bytes): MUST be one of the following values:

Message database type	ProviderUID value							
Mailbox message database	%x1B.55.FA.20.AA.66.11.CD.9B.C8.00.AA.00.2F.C4.5A							
Public folder message database	%x1C.83.02.10.AA.66.11.CD.9B.C8.00.AA.00.2F.C4.5A							

WrappedType (4 bytes): MUST be %x0C.00.00.00 for a mailbox store, or %x06.00.00.00 for a public store.

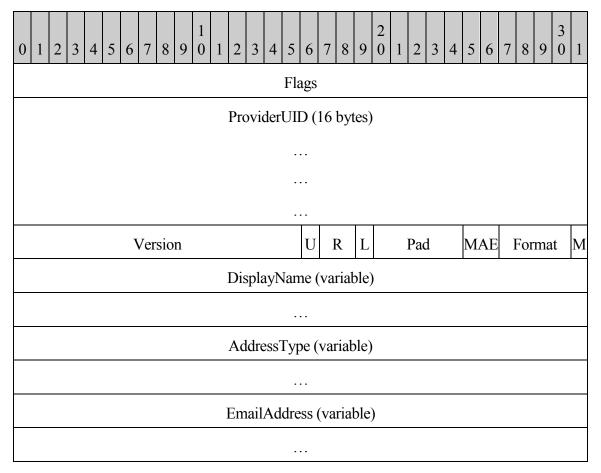
ServerShortname (variable): A string of single-byte characters terminated by a single zero byte, indicating the shortname or NetBIOS name of the server.

MailboxDN (variable): A string of single-byte characters terminated by a single zero byte and representing the **X500 DN** of the mailbox, as specified in [MS-OXOAB]. This field is present only for mailbox databases.

2.2.5 Recipient EntryIDs

2.2.5.1 One-Off EntryId

One-off EntryIDs are used to hold information about recipients that do not exist in the directory. All information about a one-off recipient is contained in the **EntryId** itself.



Flags (4 bytes): MUST be "0x00000000".

ProviderUID (16 bytes): MUST be

"%x81.2B.1F.A4.BE.A3.10.19.9D.6E.00.DD.01.0F.54.02".

Version (2 bytes): MUST be "0x0000".

U (1 bit): 1-bit flag (0x8000). If b'1', the string fields following are in Unicode (UTF-16) with two-byte null terminators; if b'0', the string fields following are **MBCS** characters terminated by a single 0 byte.

R (2 bits): Reserved (mask 0x6000), MUST be b'00'.

L (1 bit): 1-bit flag (0x1000). If b'1', server SHOULD NOT attempt to look up this user's email address in the address book.

Pad (5 bits): Reserved (mask 0x0F80), MUST be b'00000'.

MAE (2 bits): (2-bit flag, mask 0x0060) The encoding used for Mac attachments, as specified in the following table.

Name Word Field	Description
-----------------	-------------

	value	value	
BinHex	0x0000	b'00'	BinHex encoded.
UUENCODE	0x0020	b'01'	UUENCODED. Not valid if the message is in MIME, in which case the flag will be ignored and BinHex used instead.
AppleSingle	0x0040	b'10'	Apple Single encoded. Allowed only when the message format is MIME.
AppleDouble	0x0060	b'11'	Apple Double encoded. Allowed only when the message format is MIME.

Format (4 bits): (4-bit enumeration, mask 0x001E) The message format desired for this recipient, as specified in the following table.

Name	Word value	Field value	Description
TextOnly	0x0006	b'0011'	Send a plain text message body.
HtmlOnly	0x000E	b'0111'	Send an HTML message body.
TextAndHtml	0x0016	b'1011'	Send a multipart/alternative body with both plain text and HTML.

M (1 bit): 1-bit flag (0x0001). If b'0', recipient SHOULD receive messages in TNEF format; if b'1', recipient SHOULD receive messages in MIME format.


DisplayName (variable): The recipient's display name (in the recipient table, **PidTagDisplayName**) as a null-terminated string. If the U field is b'1', the null terminator is 2 bytes long; otherwise, 1 byte.

AddressType (variable): The recipient's e-mail address type (in the recipient table, **PidTagAddressType**) as a null-terminated string. If the U field is b'1', the null terminator is 2 bytes long; otherwise, 1 byte.

EmailAddress (variable): The recipient's e-mail address (in the recipient table, **PidTagEmailAddress**) as a null-terminated string. If the U field is b'1', the null terminator is 2 bytes long; otherwise, 1 byte.

2.2.5.2 Address Book EntryId

Address book EntryIDs can represent several types of address book objects including individual users, distribution lists, containers, and templates as specified in Table 4.



Flags (4 bytes): MUST be "0x00000000".

ProviderUID (16 bytes): MUST be

"%xDC.A7.40.C8.C0.42.10.1A.B4.B9.08.00.2B.2F.E1.82". (Directory)

Version (4 bytes): MUST be set to "%x01.00.00.00".

Type (4 bytes): A 32-bit integer representing the type of the object. It MUST be one of the values from the following table. For more information, see [MS-OXABK].


Value (hex bytes)	Address book EntryId type
0x00000000 %x00.00.00.00	Local mail user
0x00000001 %x01.00.00.00	Distribution list
0x00000002 %x02.00.00.00	Bulletin board or public folder
0x00000003 %x03.00.00.00	Automated mailbox
0x00000004 %x04.00.00.00	Organizational mailbox
0x00000005 %x05.00.00.00	Private distribution list
0x00000006	Remote mail user

Value (hex bytes)	Address book EntryId type
%x06.00.00.00	
0x00000100 %x00.01.00.00	Container
0x00000101 %x01.01.00.00	Template
0x00000102 %x02.01.00.00	One-off user
0x00000200 %x00.02.00.00	Search

X500DN (variable): The **X500 DN** of the address book object. X500DN is a null-terminated string of 8-bit characters.

2.2.5.3 Contact Address EntryId

Contact Address EntryIDs represent recipients whose information is stored in a Contact object, as specified in [MS-OXOCNTC].



Flags (4 bytes): MUST be "%x00.00.00.00".

ProviderUID (16 bytes): MUST be

"%xFE.42.AA.0A.18.C7.1A.10.E8.85.0B.65.1C.24.00.00".

Version (4 bytes): MUST be "%x03.00.00.00".

Type (4 bytes): MUST be "%x04.00.00.00".


Index (4 bytes): 4-byte unsigned integer value. This value MUST be a number between "0" and "5" (inclusive) and represents which electronic address in the contact information to use. A value of "0", "1", and "2" represents Email1, Email2, and Email3 respectively, and a value of "3", "4", and "5" represents Fax1, Fax2 and Fax3 respectively. For more information, see [MS-OXOCNTC].

EntryIdCount (4 bytes): 4-byte unsigned integer value representing the count of bytes in the **EntryIdBytes** field.

EntryIdBytes (variable): EntryId of the Contact object that contains this address, which in turn has a format specified in section 2.2.4.2. The size of this structure is specified by the EntryIdCount field <2>.

2.2.5.4 Personal Distribution List EntryId

The Personal Distribution List **entry IDs** represents recipients whose information is stored in a Personal Distribution List object, as specified in [MS-OXOCNTC].



Flags (4 bytes): MUST be"%x00.00.00.00".

ProviderUID (16 bytes): MUST be

"%xFE.42.AA.0A.18.C7.1A.10.E8.85.0B.65.1C.24.00.00".

Version (4 bytes): MUST be "%x03.00.00.00".

Type (4 bytes): MUST be "%x05.00.00.00".

Index (4 bytes): MUST be "%xFF.00.00.00".

EntryIdCount (4 bytes): 4-byte unsigned integer value representing the count of bytes in the EntryIdBytes field.

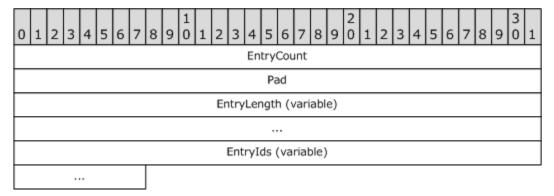
EntryIdBytes (variable): EntryId of the Personal Distribution List object to which this address refers, which in turn has the format specified in section 2.2.4.2. The size of this structure is specified by the EntryIdCount field <3>.

2.3 EntryId Lists

2.3.1 EntryList

EntryList is used in search folder criteria to serialize a list of EntryIDs. Briefly, there are three parts to this structure:

- The count of entries in the list
- "count" structures giving the length of individual entries
- Data for each of the individual entries



EntryCount (4 bytes): An unsigned 32-bit integer giving the number of EntryIDs in the list. It MUST be followed by that many **EntryLength** and that many **EntryId** structures.

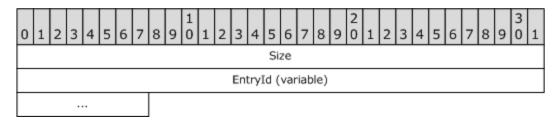
Pad (4 bytes): Clients MAY store any value; servers MUST ignore the value.

EntryLength (EntryCount * 8 bytes): A series of **EntryCount** pairs: an unsigned 32-bit integer giving the size of one EntryId, followed by 4-byte pad that MAY have any value.

EntryIDs (variable size): A series of EntryCount EntryIDs. There is no padding between EntryIDs. The length of the i-th EntryId is specified by the first 32 bits of the i-th element of the EntryLength.

2.3.2 FlatEntry

A **FlatEntry** structure is simply the size of an EntryId, followed by the **EntryId** itself, for ease of serialization.

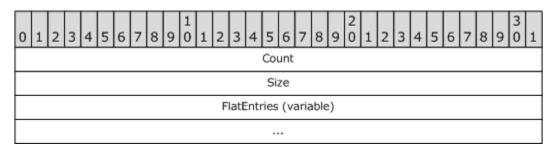


Size (4 bytes): An unsigned 32-bit integer giving the size of the following EntryId, not including the Size field itself.

EntryId: The EntryId itself. It MUST be exactly Size bytes long.

2.3.3 FlatEntryList

A **FlatEntryList** gives the number of EntryIDs and their total size, followed by a series of **FlatEntry** structures.



Count (4 bytes): An unsigned 32-bit integer giving the number of **FlatEntry** structures in the list.

Size (4 bytes): The total size of all the **FlatEntry** structures, not including the Count and Size fields themselves.

FlatEntries (variable size): A series of **FlatEntry** structures with the actual **EntryId** data. There MUST be exactly **Count** structures, and their total size MUST be exactly **Size**.

2.4 Error Codes

When encoded in **ROP** buffers, all error codes are transmitted as 32-bit integers in littleendian format. Error codes are presented in the following table.

Name	Description (alternate names)	Numeric value (hex)
Success	The operation succeeded. (S_OK, SUCCESS_SUCCESS)	00000000, %x00.00.00.00

Name	Description (alternate names)	Numeric value (hex)
GeneralFailure	The operation failed for an unspecified reason (E_FAIL, MAPI_E_CALL_FAILED, ecError, SYNC_E_ERROR)	80004005, %x05.40.00.80
OutOfMemory	Not enough memory was available to complete the operation (E_NOMEMORY, MAPI_E_NOT_ENOUGH_MEMORY, ecMAPIOOM, ecPropSize)	8007000E, %x0E.00.07.80
InvalidParameter	An invalid parameter was passed to a remote procedure call (E_INVALIDARG, MAPI_E_INVALID_PARAMETER, ecInvalidParam, ecInvalidSession, ecBadBuffer, SYNC_E_INVALID_PARAMETER)	80070057, %x57.00.07.80
NoInterface	The requested interface is not supported (E_NOINTERFACE, MAPI_E_INTERFACE_NOT_SUPPOR TED, ecinterfacenotsupported)	80004002 %x02.40.00.80
AccessDenied	The caller does not have sufficient access rights to perform the operation (E_ACCESSDENIED, MAPI_E_NO_ACCESS, ecaccessdenied, ecpropsecurityviolation)	80070005, %x05.00.07.80
NotSupported	The server does not support this method call. (MAPI_E_NO_SUPPORT, ecNotSupported, ecNotImplemented)	80040102, %x02.01.04.80
InvalidCharacterWidth	Unicode characters were requested when only 8-bit characters are supported, or vice versa. (MAPI_E_BAD_CHARWIDTH, ecBadCharwidth)	80040103, %x03.01.04.80

Name	Description (alternate names)	Numeric value (hex)
StringTooLong	In the context of this method call, a string exceeds the maximum permitted length. (MAPI_E_STRING_TOO_LONG, ecStringTooLarge)	80040105, %x05.01.04.80
InvalidFlag	An unrecognized flag bit was passed to a method call. (MAPI_E_UNKNOWN_FLAGS, ecUnknownFlags, SYNC_E_UNKNOWN_FLAGS)	80040106, %x06.01.04.80
InvalidEntryID	An incorrectly formatted EntryId was passed to a method call. (MAPI_E_INVALID_ENTRYID, ecInvalidEntryId)	80040107, %x07.01.04.80
InvalidObject	A method call was made using a reference to an object that has been destroyed or is not in a viable state. (MAPI_E_INVALID_OBJECT, ecInvalidObject)	80040108, %x08.01.04.80
ObjectChanged	An attempt to commit changes failed because the object was changed separately. (MAPI_E_OBJECT_CHANGED, ecObjectModified)	80040109, %x09.01.04.80
ObjectDeleted	An operation failed because the object was deleted separately. (MAPI_E_OBJECT_DELETED, ecObjectDeleted)	8004010A, %x0A.01.04.80
ServerBusy	A table operation failed because a separate operation was in progress at the same time. (MAPI_E_BUSY, ecBusy)	8004010B, %x0B.01.04.80

Name	Description (alternate names)	Numeric value (hex)
OutOfDisk	Not enough disk space was available to complete the operation. (MAPI_E_NOT_ENOUGH_DISK, ecDiskFull)	8004010D, %x0D.01.04.80
OutOfResources	Not enough of an unspecified resource was available to complete the operation. (MAPI_E_NOT_ENOUGH_RESOURC ES, ecInsufficientResrc)	8004010E, %x0E.01.04.80
NotFound	The requested object could not be found at the server. (MAPI_E_NOT_FOUND, ecNotFound, ecAttachNotFound, ecUnknownRecip, ecPropNotExistent)	8004010F, %x0F.01.04.80
VersionMismatch	Client and server versions are not compatible. (MAPI_E_VERSION, ecVersionMismatch, ecVersion)	80040110, %x10.01.04.80
LogonFailed	A client was unable to log on to the server. (MAPI_E_LOGON_FAILED, ecLoginFailure)	80040111, %x11.01.04.80
TooManySessions	A server or service is unable to create any more sessions. (MAPI_E_SESSION_LIMIT, ecTooManySessions)	80040112, %x12.01.04.80
UserCanceled	An operation failed because a user cancelled it. (MAPI_E_USER_CANCEL, ecUserAbort)	80040113, %x13.01.04.80
AbortFailed	A RopAbort or RopAbortSubmit request was unsuccessful. (MAPI_E_UNABLE_TO_ABORT, ecUnableToAbort)	80040114, %x14.01.04.80

Name	Description (alternate names)	Numeric value (hex)
NetworkError	An operation was unsuccessful because of a problem with network operations or services. (MAPI_E_NETWORK_ERROR, ecNetwork)	80040115, %x15.01.04.80
DiskError	There was a problem writing to or reading from disk. (MAPI_E_DISK_ERROR, ecWriteFault, ecReadFault)	80040116, %x16.01.04.80
TooComplex	The operation requested is too complex for the server to handle; often applied to restrictions. (MAPI_E_TOO_COMPLEX, ecTooComplex)	80040117, %x17.01.04.80
InvalidColumn	The column requested is not allowed in this type of table. (MAPI_E_BAD_COLUMN)	80040118, %x18.01.04.80
ComputedValue	A property cannot be updated because it is read-only, computed by the server. (MAPI_E_COMPUTED, ecComputed)	8004011A, %x1A.01.04.80
CorruptData	There is an internal inconsistency in a database, or in a complex property value. (MAPI_E_CORRUPT_DATA, ecCorruptData)	8004011B, %x1B.01.04.80
InvalidCodepage	The server is not configured to support the code page requested by the client. (MAPI_E_UNKNOWN_CPID)	8004011E, %x1E.01.04.80
InvalidLocale	The server is not configured to support the locale requested by the client. (MAPI_E_UNKNOWN_LCID)	8004011F, %x1F.01.04.80

Name	Description (alternate names)	Numeric value (hex)
TimeSkew	The operation failed due to clock skew between servers. (MAPI_E_INVALID_ACCESS_TIME, ecTimeSkew)	80040123, %x23.01.04.80
EndOfSession	Indicates that the server session has been destroyed, possibly by a server restart, and the client SHOULD reconnect. (MAPI_E_END_OF_SESSION)	80040200, %x00.02.04.80
UnknownEntryId	Indicates that the EntryId passed to OpenEntry was created by a different MAPI provider. (MAPI_E_UNKNOWN_ENTRYID)	80040201, %x01.02.04.80
NotCompleted	A complex operation such as building a table row set could not be completed. (MAPI_E_UNABLE_TO_COMPLETE, ecUnableToComplete)	80040400, %x00.04.04.80
Timeout	An asynchronous operation did not succeed within the specified timeout. (MAPI_E_TIMEOUT, ecTimeout)	80040401, %x01.04.04.80
EmptyTable	A table essential to the operation is empty. (MAPI_E_TABLE_EMPTY, ecTableEmpty)	80040402, %x02.04.04.80
TableTooBig	The table is too big for the requested operation to complete. (MAPI_E_TABLE_TOO_BIG, ecTableTooBig)	80040403, %x03.04.04.80
InvalidBookmark	The bookmark passed to a table operation was not created on the same table. (MAPI_E_INVALID_BOOKMARK, ecInvalidBookmark)	80040405, %x05.04.04.80
ErrorWait	A wait timeout has expired. (MAPI_E_WAIT, ecWait)	80040500, %x00.05.04.80

Name	Description (alternate names)	Numeric value (hex)
ErrorCancel	The operation had to be canceled, (MAPI_E_CANCEL, ecCancel)	80040501, %x01.05.04.80
NoSuppress	The server does not support the suppression of read receipts. (MAPI_E_NO_SUPPRESS)	80040602, %x02.06.04.80
CollidingNames	A folder or item cannot be created because one with the same name or other criteria already exists. (MAPI_E_COLLISION, ecDuplicateName)	80040604, %x04.06.04.80
NotInitialized	The subsystem is not ready. (MAPI_E_NOT_INITIALIZED, ecNotInitialized)	80040605, %x05.06.04.80
NoRecipients	A message cannot be sent because it has no recipients. (MAPI_E_NO_RECIPIENTS)	80040607, %x07.06.04.80
AlreadySent	A message cannot be opened for modification because it has already been sent. (MAPI_E_SUBMITTED, ecSubmitted)	80040608, %x08.06.04.80
HasFolders	A folder cannot be deleted because it still contains subfolders. (MAPI_E_HAS_FOLDERS, ecFolderHasChildren)	80040609, %x09.06.04.80
HasMessages	A folder cannot be deleted because it still contains messages. (MAPI_E_HAS_MESSAGES, ecFolderHasContents)	8004060A, %x0A.06.04.80

Name	Description (alternate names)	Numeric value (hex)
FolderCycle	A folder move or copy operation would create a cycle (typically when the request is to copy a parent folder to one of its subfolders). (MAPI_E_FOLDER_CYCLE, ecRootFolder)	8004060B, %x0B.06.04.80
TooManyLocks	Too many locks have been requested. (MAPI_E_LOCKID_LIMIT, ecLockIdLimit)	8004060D, %x0D.06.04.80
AmbiguousRecipient	An unresolved recipient matches more than one entry in the directory. (MAPI_E_AMBIGUOUS_RECIP, ecAmbiguousRecip)	80040700, %x00.07.04.80
ObjectDeleted	The requested object was previously deleted. (SYNC_E_OBJECT_DELETED)	80040800, %x00.08.04.80
IgnoreFailure	An error occurred but it's safe to ignore the error, perhaps because the change in question has been superseded. (SYNC_E_IGNORE)	80040801 %x01.08.04.80
SyncConflict	Conflicting changes to an object have been detected. (SYNC_E_CONFLICT)	80040802 %x02.08.04.80
NoParentFolder	The parent folder could not be found. (SYNC_E_NO_PARENT)	80040803 %x03.08.04.80
CycleDetected	An operation would create a cycle (for instance, by copying a parent folder to one of its subfolders).	80040804 %x04.08.04.80
NotSynchronized	A sync operation did not take place, possibly due to a conflicting change. (SYNC_E_UNSYNCHRONIZED)	80040805 %x05.08.04.80

Name	Description (alternate names)	Numeric value (hex)
NamedPropertyQuota	The message database cannot store any more named property mappings. (MAPI_E_NAMED_PROP_QUOTA_E XCEEDED, ecNPQuotaExceeded)	80040900, %x00.09.04.80

2.4.1 Additional Error Codes

When encoded in **ROP** buffers, all error codes are transmitted as 32-bit integers in little-endian format. Additional error codes are presented in the following table.

Name	Description (alternate names)	Numeric value (hex)
JetError	Unspecified database failure. (ecJetError)	0x000003EA
UnknownUser	Unable to identify a home message database for this user. (ecUnknownUser)	0x000003EB
Exiting	The server is in the process of stopping. (ecExiting)	0x000003ED
BadConfiguration	Protocol settings for this user are incorrect. (ecBadConfig)	0x000003EE
UnknownCodePage	The specified code page is not installed on the server. (ecUnknownCodePage)	0x000003EF
ServerMemory	The server is out of memory. (ecServerOOM, ecMemory)	0x000003F0
LoginPermission	This user does not have access rights to the mailbox. (ecLoginPerm)	0x000003F2
DatabaseRolledBack	The database has been restored and needs fixup, but cannot be fixed up. (ecDatabaseRolledBack)	0x000003F3

Name	Description (alternate names)	Numeric value (hex)
DatabaseCopiedError	The database file has been copied from another server. (ecDatabaseCopiedError)	0x000003F4
AuditNotAllowed	Auditing of security operations is not permitted. (ecAuditNotAllowed)	0x000003F5
ZombieUser	User has no security identifier. (ecZombieUser)	0x000003F6
UnconvertableACL	An access control list cannot be converted to NTFS format. (ecUnconvertableACL)	0x000003F7
NoFreeJetSessions	No Jet session is available. (ecNoFreeJses)	0x0000044C
DifferentJetSession	Warning, a Jet session other than the one requested was returned. (ecDifferentJses)	0x0000044D
FileRemove	An error occurred when attempting to remove a database file. (ecFileRemove)	0x0000044F
ParameterOverflow	Parameter value overflow. (ecParameterOverflow)	0x00000450
BadVersion	Bad message store database version number. (ecBadVersion)	0x00000451
TooManyColumns	Too many columns requested in SetColumns. (ecTooManyCols)	0x00000452
HaveMore	A ROP has more data to return. (ecHaveMore)	0x00000453
DatabaseError	General database problem (ecDatabaseError)	0x00000454

Name	Description (alternate names)	Numeric value (hex)
IndexNameTooBig	An index name is larger than what Jet allows (ecIndexNameTooBig)	0x00000455
UnsupportedProperty	The property data type is not supported. (ecUnsupportedProp)	0x00000456
MessageNotSaved	During AbortSubmit, a message was not saved. (ecMsgNotSaved)	0x00000457
UnpublishedNotification	A notification could not be published at this time. (ecUnpubNotif)	0x00000459
DifferentRoot	Moving or copying folders to a different top- level hierarchy is not supported. (ecDifferentRoot)	0x0000045B
BadFolderName	Invalid folder name. (ecBadFolderName)	0x0000045C
AttachmentOpen	The attachment is open. (ecAttachOpen)	0x0000045D
InvalidCollapseState	The collapse state given to SetCollapseState is invalid. (ecInvClpsState)	0x0000045E
SkipMyChildren	While walking a folder tree, do not consider children of this folder. (ecSkipMyChildren)	0x0000045F
SearchFolder	The operation is not supported on a search folder. (ecSearchFolder)	0x00000460
NotSearchFolder	The operation is valid only on a search folder. (ecNotSearchFolder)	0x00000461
FolderSetReceive	This is a receive folder and cannot be deleted.	0x00000462

Name	Description (alternate names)	Numeric value (hex)
	(ecFolderSetReceive)	
NoReceiveFolder	No receive folder is available (even no default). (ecNoReceiveFolder)	0x00000463
DeleteSubmittedMessage	Deleting a message that has been submitted for sending is not permitted. (ecNoDelSubmitMsg)	0x00000465
InvalidRecipients	It was impossible to deliver to this recipient. (ecInvalidRecips)	0x00000467
NoReplicaHere	No replica of the public folder in this message database. (ecNoReplicaHere)	0x00000468
NoReplicaAvailable	No available message database has a replica of this public folder. (ecNoReplicaAvailable)	0x00000469
PublicDatabase	The operation is invalid on a public message database. (ecPublicMDB)	0x0000046A
NotPublicDatabase	The operation is valid only on a public message database. (ecNotPublicMDB)	0x0000046B
RecordNotFound	The record was not found. (ecRecordNotFound)	0x0000046C
ReplicationConflict	A replication conflict was detected. (ecReplConflict)	0x0000046D
FXBufferOverrun	Prevented an overrun while reading a fast transfer buffer. (ecFxBufferOverrun)	0x00000470
FXBufferEmpty	No more in a fast transfer buffer. (ecFxBufferEmpty)	0x00000471

Name	Description (alternate names)	Numeric value (hex)
FXPartialValue	Partial long value in a fast transfer buffer. (ecFxPartialValue)	0x00000472
FxNoRoom	No room for an atomic value in a fast transfer buffer. (ecFxNoRoom)	0x00000473
TimeExpired	Housekeeping functions have exceeded their time window. (ecMaxTimeExpired)	0x00000474
DestinationError	An error occurred on the destination folder during a copy operation. (ecDstError)	0x00000475
DatabaseNotInitialized	The message database was not properly initialized. (ecMDBNotInit)	0x00000476
WrongServer	This server does not host the user's mailbox database. (ecWrongServer)	0x00000478
BufferTooSmall	A buffer passed to this function is not big enough. (ecBufferTooSmall)	0x0000047D
AttachmentResolutionRe quired	Linked attachments could not be resolved to actual files. (ecRequiresRefResolve)	0x0000047E
ServerPaused	The service is in a paused state. (ecServerPaused)	0x0000047F
ServerBusy	The server is too busy to complete an operation. (ecServerBusy)	0x00000480
NoSuchLogon	No such logon exists in the message database's Logon list.	0x00000481

Name	Description (alternate names)	Numeric value (hex)
	(ecNoSuchLogon)	
LoadLibraryFailed	Internal error: the service cannot load a required DLL. (ecLoadLibFailed)	0x00000482
AlreadyConfigured	A synchronization object has already been configured. (ecObjAlreadyConfig)	0x00000483
NotConfigured	A synchronization object has not yet been configured. (ecObjNotConfig)	0x00000484
DataLoss	A code page conversion incurred when data loss. (ecDataLoss)	0x00000485
MaximumSendThreadEx ceeded	The maximum number of send threads has been exceeded. (ecMaxSendThreadExceeded)	0x00000488
FxErrorMarker	A fast transfer error marker was found, and recovery is necessary. (ecFxErrorMarker)	0x00000489
NoFreeJtabs	There are no more free Jet tables. (ecNoFreeJtabs)	0x0000048A
NotPrivateDatabase	The operation is only valid on a private mailbox database. (ecNotPrivateMDB)	0x0000048B
IsintegMDB	The message database has been locked by the ISINTEG utility. (ecIsintegMDB)	0x0000048C
RecoveryMismatch	A recovery storage group operation was attempted on a non-RSG message database, or vice-versa. (ecRecoveryMDBMismatch)	0x0000048D

Name	Description (alternate names)	Numeric value (hex)
TableMayNotBeDeleted	Attempt to delete a critical table, such as the Messages or Attachments table. (ecTableMayNotBeDeleted)	0x0000048E
RpcRegisterIf	Error in registering RPC interfaces. (ecRpcRegisterIf)	0x000004B1
RpcListen	Error in starting the RPC listener. (ecRpcListen)	0x000004B2
RpcFormat	A badly formatted RPC buffer was detected. (ecRpcFormat)	0x000004B6
NoCopyTo	Single instance storage cannot be used in this case. (ecNoCopyTo)	0x000004B7
NullObject	An object handle reference in the RPC buffer could not be resolved. (ecNullObject)	0x000004B9
RpcAuthentication	Server requests client to use authentication. (ecRpcAuthentication)	0x000004BC
RpcBadAuthenticationLe vel	The server doesn't recognize a client's authentication level. (ecRpcBadAuthenticationLevel)	0x000004BD
NullCommentRestriction	The sub-restriction of a comment restriction is empty. (ecNullCommentRestriction)	0x000004BE
RulesLoadError	Rule data was unavailable for this folder. (ecRulesLoadError)	0x000004CC
RulesDeliverErr	Delivery-time failure in rule execution. (ecRulesDeliverErr)	0x000004CD
RulesParsingErr	Invalid syntax in a stored rule condition or action.	0x000004CE

Name	Description (alternate names)	Numeric value (hex)
	(ecRulesParsingErr)	
RulesCreateDAE	Failure creating a deferred rule action error message. (ecRulesCreateDaeErr)	0x000004CF
RulesCreateDAM	Failure creating a deferred rule action message. (ecRulesCreateDamErr)	0x000004D0
RulesNoMoveCopyFolde r	A move or copy rule action could not be performed due to a problem with the target folder. (ecRulesNoMoveCopyFolder)	0x000004D1
RulesNoFolderRights	A move or copy rule action could not be performed due to a permissions problem with the target folder. (ecRulesNoFolderRights)	0x000004D2
MessageTooBig	A message could not be delivered because it exceeds a size limit. (ecMessageTooBig)	0x000004D4
FormNotValid	There is a problem with the form mapped to the message's message class. (ecFormNotValid)	0x000004D5
NotAuthorized	Delivery to the desired folder was not authorized. (ecNotAuthorized)	0x000004D6
DeleteMessage	The message was deleted by a rule action. (ecDeleteMessage)	0x000004D7
BounceMessage	Delivery of the message was denied by a rule action. (ecBounceMessage)	0x000004D8
QuotaExceeded	The operation failed because it would have exceeded a resource quota.	0x000004D9

Name	Description (alternate names)	Numeric value (hex)
	(ecQuotaExceeded)	
MaxSubmissionExceeded	A message could not be submitted because its size exceeds the defined maximum. (ecMaxSubmissionExceeded)	0x000004DA
MaxAttachmentExceeded	The maximum number of message attachments has been exceeded. (ecMaxAttachmentExceeded)	0x000004DB
SendAsDenied	The user account does not have permission to send mail as the owner of this mailbox. (ecSendAsDenied)	0x000004DC
ShutoffQuotaExceeded	The operation failed because it would have exceeded the mailbox's shutoff quota. (ecShutoffQuotaExceeded)	0x000004DD
TooManyOpenObjects	A client has opened too many objects of a specific type. (ecMaxObjsExceeded)	0x000004DE
ClientVersionBlocked	The server is configured to block clients of this version. (ecClientVerDisallowed)	0x000004DF
RpcHttpDisallowed	The server is configured to block RPC connections via HTTP. (ecRpcHttpDisallowed)	0x000004E0
CachedModeRequired	The server is configured to block online mode connections; only cached mode connections are allowed. (ecCachedModeRequired)	0x000004E1
FolderNotCleanedUp	The folder has been deleted but not yet cleaned up. (ecFolderNotCleanedUp)	0x000004E3
FormatError	Part of a ROP buffer was incorrectly formatted.	0x000004ED

Name	Description (alternate names)	Numeric value (hex)
	(ecFmtError)	
NotExpanded	Error in expanding or collapsing rows in a categorized view. (ecNotExpanded)	0x000004F7
NotCollapsed	Error in expanding or collapsing rows in a categorized view. (ecNotCollapsed)	0x000004F8
NoExpandLeafRow	Leaf rows cannot be expanded; only category header rows can be expanded. (ecLeaf)	0x000004F9
UnregisteredNameProp	An operation was attempted on a named property ID for which no name has been registered. (ecUnregisteredNameProp)	0x000004FA
FolderDisabled	Access to the folder is disabled, perhaps because form design is in progress. (ecFolderDisabled)	0x000004FB
DomainError	There is an inconsistency in the message database's association with its server. (ecDomainError)	0x000004FC
NoCreateRight	The operation requires create access rights which the user does not have. (ecNoCreateRight)	0x000004FF
PublicRoot	The operation requires create access rights at a public folder root. (ecPublicRoot)	0x00000500
NoReadRight	The operation requires read access rights which the user does not have. (ecNoReadRight)	0x00000501
NoCreateSubfolderRight	The operation requires create subfolder access rights which the user does not have. (ecNoCreateSubfolderRight)	0x00000502

Name	Description (alternate names)	Numeric value (hex)
MessageCycle	The source message contains the destination message and cannot be attached to it. (ecMsgCycle)	0x00000504
NullDestinationObject	The RPC buffer contains a destination object handle that could not be resolved to a server object. (ecDstNullObject)	0x00000503
TooManyRecips	A hard limit on the number of recipients per message was exceeded. (ecTooManyRecips)	0x00000505
VirusScanInProgress	The operation failed because the target message is being scanned for viruses. (ecVirusScanInProgress)	0x0000050A
VirusDetected	The operation failed because the target message is infected with a virus. (ecVirusDetected)	0x0000050B
MailboxInTransit	The mailbox is in transit and is not accepting mail. (ecMailboxInTransit)	0x0000050C
BackupInProgress	The operation failed because the message database is being backed up. (ecBackupInProgress)	0x0000050D
VirusMessageDeleted	The operation failed because the target message was infected with a virus and has been deleted. (ecVirusMessageDeleted)	0x0000050E
InvalidBackupSequence	Backup steps were performed out of sequence. (ecInvalidBackupSequence)	0x0000050F
InvalidBackupType	The requested backup type was not recognized.	0x00000510

Name	Description (alternate names)	Numeric value (hex)
	(ecInvalidBackupType)	
TooManyBackups	Too many backups are already in progress. (ecTooManyBackupsInProgress)	0x00000511
RestoreInProgress	A restore is already in progress. (ecRestoreInProgress)	0x00000512
DuplicateObject	The object already exists. (ecDuplicateObject)	0x00000579
ObjectNotFound	An internal database object could not be found. (ecObjectNotFound)	0x0000057A
FixupReplyRule	A rule object MUST be fixed up with the reply template message ID. (ecFixupReplyRule)	0x0000057B
TemplateNotFound	The reply template could not be found for a message that triggered an auto-reply rule. (ecTemplateNotFound)	0x0000057C
RuleExecution	An error occurred while executing a rule action. (ecRuleExecution)	0x0000057D
DSNoSuchObject	A server object could not be found in the directory. (ecDSNoSuchObject)	0x0000057E
AlreadyTombstoned	An attempt to tombstone a message already in the message tombstone list failed. (ecMessageAlreadyTombstoned)	0x0000057F
ReadOnlyTransaction	A write operation was attempted in a read- only transaction. (ecRequiresRWTransaction)	0x00000596
Paused	Attempt to pause a server that is already paused.	0x0000060E

Name	Description (alternate names)	Numeric value (hex)
	(ecPaused)	
NotPaused	Attempt to unpause a server that is not paused. (ecNotPaused)	0x0000060F
WrongMailbox	The operation was attempted on the wrong mailbox. (ecWrongMailbox)	0x00000648
ChangePassword	The account password MUST be changed. (ecChgPassword)	0x0000064C
PasswordExpired	The account password has expired. (ecPwdExpired)	0x0000064D
InvalidWorkstation	The account has logged on from the wrong workstation. (ecInvWkstn)	0x0000064E
InvalidLogonHours	The account has logged on at the wrong time of day. (ecInvLogonHrs)	0x0000064F
AccountDisabled	The account is disabled. (ecAcctDisabled)	0x00000650
RuleVersion	The rule data contains an invalid rule version. (ecRuleVersion)	0x000006A4
RuleFormat	The rule condition or action was incorrectly formatted. (ecRuleFormat)	0x000006A5
RuleSendAsDenied	The rule is not authorized to send from this mailbox. (ecRuleSendAsDenied)	0x000006A6
NoServerSupport	A newer client requires functionality that an older server does not support. (ecNoServerSupport)	0x000006B9

Name	Description (alternate names)	Numeric value (hex)
LockTimedOut	An attempt to unlock a message failed because the lock had already timed out. (ecLockTimedOut)	0x000006BA
ObjectLocked	The operation failed because the target object is locked. (ecObjectLocked)	0x000006BB
InvalidLockNamespace	Attempt to lock a nonexistent object. (ecInvalidLockNamespace)	0x000006BD
MessageDeleted	Operation failed because the message has been deleted. (ecMessageDeleted)	0x000007D6
ProtocolDisabled	The requested protocol is disabled in the server configuration. (ecProtocolDisabled)	0x000007D8
CleartextLogonDisabled	Clear text logons were disabled. (ecCleartextLogonDisabled)	0x000007D9
Rejected	The operation was rejected, perhaps because it is not supported. (ecRejected)	0x000007EE
AmbiguousAlias	User account information did not uniquely identify a user. (ecAmbiguousAlias)	0x0000089A
UnknownMailbox	No mailbox object for this logon exists in the address book. (ecUnknownMailbox)	0x0000089B
ExpressionReserved	Internal error in evaluating an expression. (ecExpReserved)	0x000008FC
ExpressionParseDepth	The expression tree exceeds a defined depth limit. (ecExpParseDepth)	0x000008FD

Name	Description (alternate names)	Numeric value (hex)
ExpressionArgumentTyp e	An argument to a function has the wrong type. (ecExpFuncArgType)	0x000008FE
ExpressionSyntax	Syntax error in expression. (ecExpSyntax)	0x000008FF
ExpressionBadStringTok en	Invalid string token in expression. (ecExpBadStrToken)	0x00000900
ExpressionBadColToken	Invalid column name in expression. (ecExpBadColToken)	0x00000901
ExpressionTypeMismatc h	Property types in, for example, a comparison expression, are incompatible. (ecExpTypeMismatch)	0x00000902
ExpressionOperatorNotS upported	The requested operator is not supported. (ecExpOpNotSupported)	0x00000903
ExpressionDivideByZero	Divide by zero doesn't work. (ecExpDivByZero)	0x00000904
ExpressionUnaryArgume nt	The argument to a unary expression is of incorrect type. (ecExpUnaryArgType)	0x00000905
NotLocked	An attempt to lock a resource failed. (ecNotLocked)	0x00000960
ClientEvent	A client-suplied event has fired. (ecClientEvent)	0x00000961
CorruptEvent	Data in the event table is bad. (ecCorruptEvent)	0x00000965
CorruptWatermark	A watermark in the event table is bad. (ecCorruptWatermark)	0x00000966
EventError	General event processing error.	0x00000967

Name	Description (alternate names)	Numeric value (hex)
	(ecEventError)	
WatermarkError	An event watermark is out of range or otherwise invalid. (ecWatermarkError)	0x00000968
NonCanonicalACL	A modification to an access control list failed because the existing ACL is not in canonical format. (ecNonCanonicalACL)	0x00000969
MailboxDisabled	Logon was unsuccessful because the mailbox is disabled. (ecMailboxDisabled)	0x0000096C
RulesFolderOverQuota	A move or copy rule action failed because the destination folder is over quota. (ecRulesFolderOverQuota)	0x0000096D
AddressBookUnavailable	The address book server could not be reached. (ecADUnavailable)	0x0000096E
AddressBookError	Unspecified error from the Address Book server. (ecADError)	0x0000096F
AddressBookObjectNotF ound	An object was not found in the Address Book. (ecADNotFound)	0x00000971
AddressBookPropertyErr or	A property was not found in the Address Book. (ecADPropertyError)	0x00000972
NotEncrypted	The server is configured to force encrypted connections, but the client requested an unencrypted connection. (ecNotEncrypted)	0x00000970
RpcServerTooBusy	An external RPC call failed because the	0x00000973

Name	Description (alternate names)	Numeric value (hex)
	server was too busy. (ecRpcServerTooBusy)	
RpcOutOfMemory	An external RPC call failed because the local server was out of memory. (ecRpcOutOfMemory)	0x00000974
RpcServerOutOfMemory	An external RPC call failed because the remote server was out of memory. (ecRpcServerOutOfMemory)	0x00000975
RpcOutOfResources	An external RPC call failed because the remote server was out of an unspecified resource. (ecRpcOutOfResources)	0x00000976
RpcServerUnavailable	An external RPC call failed because the remote server was unavailable. (ecRpcServerUnavailable)	0x00000977
SecureSubmitError	A failure occurred while setting the secure submission state of a message. (ecSecureSubmitError)	0x0000097A
EventsDeleted	Requested events were already deleted from the queue. (ecEventsDeleted)	0x0000097C
SubsystemStopping	A component service is in the process of shutting down. (ecSubsystemStopping)	0x0000097D
AttendantUnavailable	The system attendant service is unavailable. (ecSAUnavailable)	0x0000097E
CIStopping	The content indexer service is stopping. (ecCIStopping)	0x00000A28
FxInvalidState	An internal fast transfer object has invalid state. (ecFxInvalidState)	0x00000A29

Name	Description (alternate names)	Numeric value (hex)
FxUnexpectedMarker	Fast Transfer parsing has hit an invalid marker. (ecFxUnexpectedMarker)	0x00000A2A
DuplicateDelivery	A copy of this message has already been delivered. (ecDuplicateDelivery)	0x00000A2B
ConditionViolation	The condition was not met for a conditional operation. (ecConditionViolation)	0x00000A2C

2.4.2 Property Error Codes

Property errors appear in two different contexts. When an error occurs in getting a property of an object, or a column of a table, from the server, then the type of the returned property value is ErrorCode(0x000A) and the property value itself is the error code. When an error occurs in setting a property of an object on the server, then the **RopSetProperties** returns an array of **PropertyProblem** structures that includes the error code.

Most property error codes are also used as general error codes, but they have a special meaning in the context of a property operation.

Property Error Codes are presented in the following table.

Name	Description (alternate names)	Numeric value (hex)
NotEnoughMemory	On get, indicates that the property or column value is too large to be retrieved by the request, and property value MUST instead be accessed with a stream interface. (E_NOMEMORY, MAPI_E_NOT_ENOUGH_MEMORY)	8007000E, %x0E.00.07.80
NotFound	On get, indicates that the property or column has no value for this object. (MAPI_E_NOT_FOUND)	8004010F, %x0F.01.04.80

Name	Description (alternate names)	Numeric value (hex)
BadValue	On set, indicates that the property value is not acceptable to the server. (MAPI_E_BAD_VALUE, ecPropBadValue)	80040301, %x01.03.04.80
InvalidType	On get or set, indicates that the data type passed with the property or column is undefined. (MAPI_E_INVALID_TYPE, ecInvalidType)	80040302, %x02.03.04.80
UnsupportedType	On get or set, indicates that the data type passed with the property or column is not acceptable to the server. (MAPI_E_TYPE_NO_SUPPORT, ecTypeNotSupported)	80040303, %x03.0.04.80
UnexpectedType	On get or set, indicates that the data type passed with the property or column is not the type expected by the server. (MAPI_E_UNEXPECTED_TYPE, ecPropType)	80040304, %x04.03.04.80
TooBig	Indicates that the result set of the operation is too big for the server to return. (MAPI_E_TOO_BIG, ecTooBig)	80040305, %x05.03.04.80
DeclineCopy	On a copy operation, indicates that the server cannot copy the object – possibly because the source and destination are on different types of servers – and wishes to delegate the copying to client code. (MAPI_E_DECLINE_COPY)	80040306, %x06.03.04.80
UnexpectedId	On get or set, indicates that the server does not support property IDs in this range, usually the named property ID range (0x8000-0xFFFF). (MAPI_E_UNEXPECTED_ID)	80040307, %x07.03.04.80

2.4.3 Warning Codes

Warning codes indicate that while the operation as a whole was processed successfully by the server, individual items or properties were not processed successfully. For example, if three properties are requested from a **Message object** in a **RopGetPropertiesSpecific** operation and one of the three properties does not exist on the Message object, then in the return buffer:

- a) The ROP returns an ErrorsReturned warning.
- b) The type in the property tag of the missing property is errorcode.
- c) The property value of the missing property is notfound.

Warning codes are presented in the following table.

Name	Description (alternate names)	Numeric value (hex)
ErrorsReturned	A request involving multiple properties failed for one or more individual properties, while succeeding overall. (MAPI_W_ERRORS_RETURNED, ecWarnWithErrors)	00040380, %x80.03.04.00
PositionChanged	A table operation succeeded, but the bookmark specified is no longer set at the same row as when it was last used. (MAPI_W_POSITION_CHANGED, ecWarnPositionChanged)	00040481, %x81.04.04.00
ApproximateCount	The row count returned by a table operation is approximate, not exact. (MAPI_W_APPROX_COUNT, ecWarnApproxCount)	00040482, %x82.04.04.00
PartiallyComplete	A move, copy, or delete operation succeeded for some messages but not for others. (MAPI_W_PARTIAL_COMPLETION, ecPartialCompletion)	00040680, %x80.06.04.00
SyncProgress	The operation succeeded but there is more to do. (SYNC_W_PROGRESS)	00040820, %x20.08.04.00
NewerClientChange	In a change conflict, the client has the more recent change.	00040821, %x21.08.04.00

Name	Description (alternate names)	Numeric value (hex)
	(SYNC_W_CLIENT_CHANGE_NEWER)	

2.5 Flat UID

The **FlatUID** structure is a byte-order independent version of a **GUID** structure and is used to uniquely identify a service provider. It appears in EntryIDs.

The **FlatUID_r** structure is an encoding of the **FlatUID** data structure. The semantic meaning is unchanged from the **FlatUID** data structure.

2.5.1 FlatUID

A **FlatUID** is a **GUID** structure put into little-endian byte order. That is, **FlatUID** and **GUID** structures have the same byte order when used on a little-endian processor. However, on a big-endian processor, the **FlatUID** has the same byte order as on the little-endian machine, but the **GUID** uses big-endian format for certain fields

FlatUID (16 bytes): A flat 16-byte little-endian sequence used as a unique identifier in various structures.

2.5.2 FlatUID r



FlatUID (16 bytes): A flat 16-byte little-endian sequence used as a unique identifier in various structures.

2.6 Notifications

A client can use **RopRegisterNotification** to request a server to notify it when one of the following events occurs:

- New mail delivery
- Object creation
- Object modification
- Object deletion
- Search completion
- Contents or hierarchy table change

In addition a client can use **RopRegisterSynchronizationNotifications** to request a server to notify it when the following event occurs:

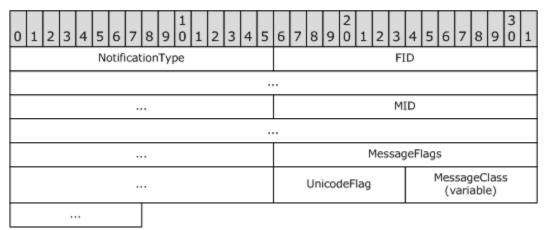
• Folder(s) need to be resynched

The server queues notifications for the client as events occur, and when the client makes an RPC call (of any sort), the pending notifications are returned as NotificationData structures in individual **RopNotify** packets, as specified in [MS-OXCROPS], as part of the response to the RPC call.

This section describes the formats of the **NotificationData** structures returned by servers.

2.6.1 New Mail Delivery

A client MAY request notification of new mail delivery to a mailbox store or to a specified folder within a mailbox store or the public store. When a new message is delivered, the server creates a **NewMailNotification** structure for the client.



NotificationType (2 bytes): Unsigned 16-bit integer. This value indicates the type of notification and in this case MUST be set to "0x0002" by the server.

FID (8 bytes): FID structure. The value identifies the folder where the new mail was received.

MID (8 bytes): **MID** structure. The value identifies the new mail message.

MessageFlags (4 bytes): Unsigned 4-byte integer giving the value of the **PidTagMessageFlags** property for the new mail message.

UnicodeFlag (1 byte): Unsigned 1-byte integer. If TRUE ("0x01"), indicates that the **MessageClass** field which follows is a Unicode (UTF-16) string; otherwise, the **MessageClass** field is an **MBCS** string.

MessageClass (Variable): A null-terminated string which is in Unicode if the value of **UnicodeFlag** is TRUE ("0x01") or in MBCS if the value of **UnicodeFlag** is FALSE ("0x00").

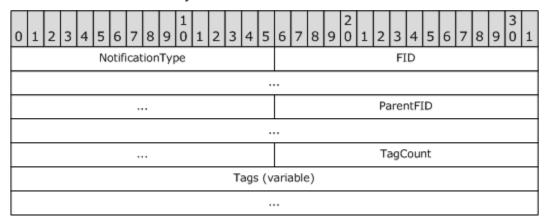
2.6.2 Object Creation

A client MAY request notification when objects are created within an entire mailbox store or as immediate child objects of a specified folder. Note: Move and Copy operations generate object creation notifications for the destination folder.

The next subsections describe the three different formats for object creation notifications.

2.6.2.1 FolderCreatedNotification

This structure is used to notify a client that a new folder has been created.



NotificationType (2 bytes): Unsigned 16-bit integer. This value indicates the type of notification and MUST be set to "0x0004" by the server.

FID (8 bytes): FID structure. The value identifies the new folder which was created.

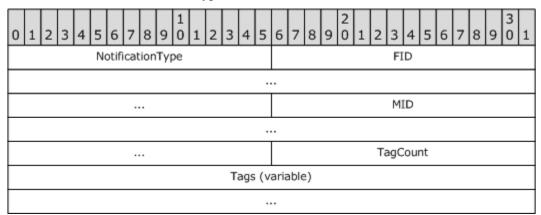
ParentFID (8 bytes): FID structure. The value identifies the parent folder which contains the new folder.

TagCount (2 bytes): Unsigned 16-bit integer. When it has the value "0xFFFF", the **Tags** field is not present. Otherwise, it indicates how many **PropertyTag** elements are present in **Tags**.

Tags (variable): Array of **PropertyTag** structures. This field MUST contain **TagCount** tags; it simply lists properties that were set on the new folder, without specifying their values.

2.6.2.2 MessageCreatedNotification

This structure is used to notify a client when a new message is created in a normal folder. There is a different notification type for search folders.



NotificationType (2 bytes): Unsigned 16-bit integer. This value indicates the type of notification and MUST be set to "0x8004" by the server.

FID (8 bytes): FID structure. The value identifies the folder containing the message.

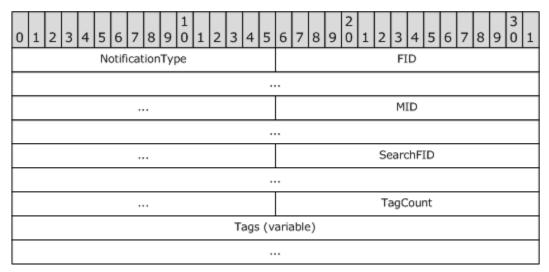
MID (8 bytes): MID structure. The value identifies the message.

TagCount (2 bytes): Unsigned 16-bit integer. When it has the value "0xFFFF", the **Tags** field is not present. Otherwise, it indicates how many **PropertyTag** elements are present in **Tags**.

Tags (variable): Array of **PropertyTag** structures. This field MUST contain **TagCount** structures. It lists properties that were initially set or updated on the message.

2.6.2.3 SearchMessageAddedNotification

This structure is used to notify when a new message is added to the search results in a search folder. When the server discovers a message that meets the folder's search criteria, it inserts a link to the message into the search folder's contents table and generates this notification for the client.



NotificationType (2 bytes): Unsigned 16-bit integer. This value indicates the type of notification and MUST be set to "0xC004" by the server.

FID (8 bytes): FID structure. The value identifies the folder the message is actually stored in, and not the search folder itself.

MID (8 bytes): MID structure. The value identifies the message.

SearchFID (8 bytes): FID structure. The value identifies the search folder the message was added to.

TagCount (2 bytes): Unsigned 16-bit integer. When it has the value 0xFFFF, the **Tags** field is not present. Otherwise, it indicates how many **PropertyTag** elements are present in **Tags**.

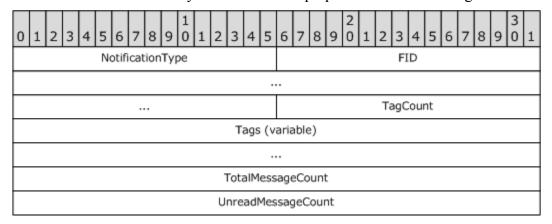
Tags (variable): Array of **PropertyTag** structures. This field MUST contain **TagCount** tags. It lists properties that were initially set or updated on the message.

2.6.3 Object Modification

A client MAY request notification about the changes to properties of objects. The following subsections describe the three different formats for object modification notifications.

2.6.3.1 FolderModifiedNotification

This structure is used to notify a client when the properties of a folder change.



NotificationType (2 bytes): Unsigned 16-bit integer. This value indicates the type of notification and MUST be set to one of four values: '0x0010", "0x1010", "0x2010", or "0x3010" by the server. These different values indicate the presence or absence of the **TotalMessageCount** and **UnreadMessageCount** fields.

FID (8 bytes): FID structure. The value identifies the folder which was modified.

TagCount (2 bytes): Unsigned 16-bit integer. When it has the value "0xFFFF", the **Tags** field is not present. Otherwise, it indicates how many **PropertyTag** elements are present in **Tags**.

Tags (variable): Array of **PropertyTag** structures. This field MUST contain **TagCount** structures. This field gives a list of properties that were changed on the folder.

TotalMessageCount (4 bytes): Unsigned 32-bit integer. This field is ONLY present when **NotificationType** is "0x1010" or "0x3010". This value gives the new number of messages in the folder.

UnreadMessageCount (4 bytes): Unsigned 32-bit integer. This field is ONLY present when **NotificationType** is "0x2010" or "0x3010". This value gives the new number of unread messages in the folder.

2.6.3.2 MessageModifiedNotification

This structure is used to notify a client when the properties of a message in a normal, non-search folder change. A different type of notification is issued for search folders.

0	1	2	3	4	5	6	7	8	9	1 0	1	2	3	4	5	6	7	8	9	2 0	1	2	3	4	5	6	7	8	9	3	1
					N	otifi	icat	ion	Тур	Эе													FI	D							
Г	MID																														
																						Τā	agC	ou	nt						
													Ta	ags	(v	aria	ble	:)													

NotificationType (2 bytes): Unsigned 16-bit integer. This value indicates the type of notification and MUST be set to "0x8010" by the server.

FID (8 bytes): FID structure. The value identifies the folder containing the message.

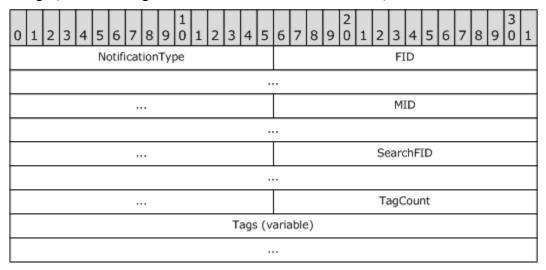
MID (8 bytes): MID structure. The value identifies the message.

TagCount (2 bytes): Unsigned 16-bit integer. When it has the value "0xFFFF", the **Tags** field is not present. Otherwise, it indicates how many **PropertyTag** elements are present in **Tags**.

Tags (variable): Array of **PropertyTag** structures. This field MUST contain **TagCount** structures. This field gives a list of properties that were initially set or updated on the message.

2.6.3.3 SearchMessageModifiedNotification

This structure is used to notify a client when the properties of a message in a search folder change (but the message still meets the folder's search criteria).



NotificationType (2 bytes): Unsigned 16-bit integer. This value indicates the type of notification and MUST be set to "0xC010" by the server.

FID (8 bytes): FID structure. The value identifies the folder the message is actually stored in.

MID (8 bytes): MID structure. The value identifies the message.

SearchFID (8 bytes): FID structure. The value identifies the search folder the message is in.

TagCount (2 bytes): Unsigned 16-bit integer. When it has the value "0xFFFF", the **Tags** field is not present. Otherwise, it indicates how many **PropertyTag** elements are present in **Tags**.

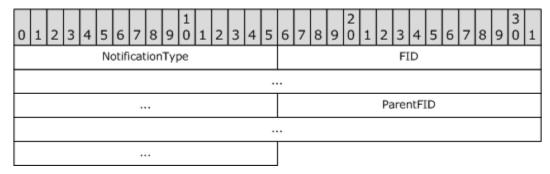
Tags (variable): Array of **PropertyTag** structures. This field MUST contain **TagCount** structures. This field gives a list of properties that were initially set or updated on the message.

2.6.4 Object Deletion

A client MAY request notification about deletion of objects. The following subsections describe the three different formats for object deletion notifications. Note: Move operations generate object deletion notifications for the source folder.

2.6.4.1 FolderDeletedNotification

This structure is used to notify a client when a folder has been deleted.



NotificationType (2 bytes): Unsigned 16-bit integer. This value indicates the type of notification and in this case MUST be set to "0x0008" by the server.

FID (8 bytes): FID structure. The value identifies the folder which was deleted.

ParentFID (8 bytes): FID structure. The value identifies the parent folder which used to contain the deleted folder.

2.6.4.2 MessageDeletedNotification

This structure is used to notify a client when a message has been deleted.

0	1	2	3	4	5	6	7	8	9	1 0	1	2	3	4	5	6	7	8	9	2 0	1	2	3	4	5	6	7	8	9	3	1
NotificationType FID																															
																							M)	D							

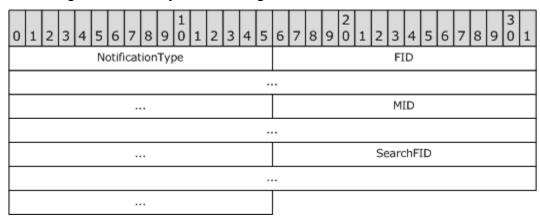
NotificationType (2 bytes): Unsigned 16-bit integer. This value indicates the type of notification and in this case MUST be set to "0x8008" by the server.

FID (8 bytes): FID structure. The value identifies the folder containing the message which was deleted.

MID (8 bytes): MID structure. The value identifies the message which was deleted.

2.6.4.3 SearchMessageRemovedNotification

This structure is used to notify clients that a message is no longer part of a search folder. This can occur because the message was actually deleted, or because properties of the message have changed in such a way that it no longer meets the search criteria.



NotificationType (2 bytes): Unsigned 16-bit integer. This value indicates the type of notification and in this case MUST be set to "0xC008" by the server.

FID (8 bytes): FID structure. The value identifies the folder that contained the message (if it was deleted) or still contains the message (if its properties have changed in such a way that it no longer meets the search criteria).

MID (8 bytes): **MID** structure. The value identifies the message.

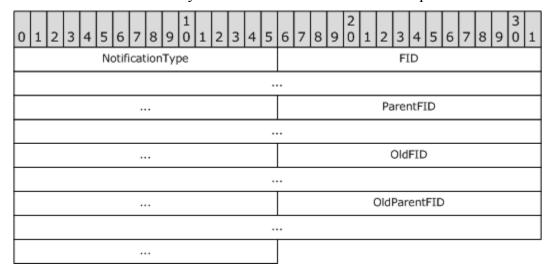
SearchFID (8 bytes): FID structure. The value identifies the search folder the message has been removed from.

2.6.5 Object Moved or Copied

A client MAY request notification about objects that are moved or copied. The following subsections describe the two different formats for object modification notifications.

2.6.5.1 FolderMoveCopyNotification

This structure is used to notify clients when a folder is moved or copied.



NotificationType (2 bytes): Unsigned 16-bit integer. This value indicates the type of notification and MUST be set by the server to "0x0020" to indicate a move notification, or "0x0040" to indicate a copy notification.

FID (8 bytes): FID structure. The value gives the new **FID** of the folder which was moved or copied.

ParentFID (8 bytes): FID structure. The value identifies the parent folder which now contains the folder which was moved or copied.

OldFID (8 bytes): FID structure. In the case of a move notification, this gives the **FID** of the folder before it was moved. In the case of copy notification, this gives the **FID** of the folder which was copied.

OldParentFID (8 bytes): **FID** structure. The value identifies the parent folder from which the folder was moved or copied.

2.6.5.2 MessageMoveCopyNotification

This structure is used to notify clients when a message is moved or copied.

0	1	2	3	4	5	6	7	8	9	1 0	1	2	3	4	5	6	7	8	9	2 0	1	2	3	4	5	6	7	8	9	3	1
					N	otifi	icat	ion	Тур	ре													FI	D							
	MID																														
	OldFID																														
																						(Oldl	MIC)						
																															_

NotificationType (2 bytes): Unsigned 16-bit integer. This value indicates the type of notification and MUST be set by the server to "0x8020" to indicate a move notification, or "0x8040" to indicate a copy notification.

FID (8 bytes): FID structure. The value identifies the new parent folder of the message which was moved or copied.

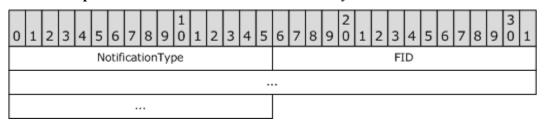
MID (8 bytes): MID structure. The value gives the new MID of the message that was moved or copied.

OldFID (8 bytes): FID structure. The value identified the parent folder that the message was moved or copied from.

OldMID (8 bytes): **MID** structure. In the case of a move notification, this gives the **MID** of the message before it was moved. In the case of copy notification, this gives the **MID** of the message which was copied.

2.6.6 Search Complete

A client MAY request notification when a search is complete, that is, when all messages within the scope of the search have been evaluated. When this occurs, a **SearchCompleteNotification** structure is used to notify the client.



NotificationType (2 bytes): Unsigned 16-bit integer. This value indicates the type of notification and MUST be set to "0x0080" by the server.

FID (8 bytes): FID structure. The value identifies the search folder where the search has completed.

2.6.7 Contents or Hierarchy Table Change

A client can register for notification on changes to an open hierarchy or contents table object. Servers SHOULD generate rich table notifications that allow the client to update its view of the table without making additional queries for row information. The following table lists table notification types:

Name	Value	Description	Alternate names
TableRowAdded	3	A new row has been added to the table.	TABLE_ROW_ADDED
TableRowDeleted	4	A row has been removed from the table	TABLE_ROW_DELETE D
TableRowModified	5	One or more property values in a row have been changed.	TABLE_ROW_MODIFI ED
TableChanged	1	When it is not possible to generate a rich notification, the server SHOULD generate this notification.	TABLE_CHANGED
		Indicates at a high level that something about the table has changed. The table's state is as it was before the event, meaning that the values of the instance key property, bookmarks, current positioning, and user interface	

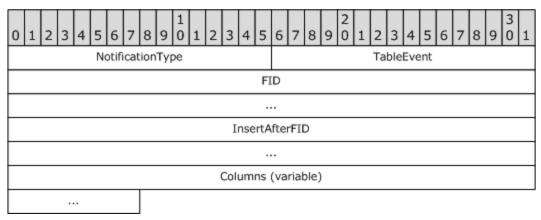
Name	Value	Description	Alternate names
		selections are still valid, but the table MUST be reread from the server.	
TableRestrictDone	7	Servers MUST generate the this table event after the computation of a new view has been completed:	TABLE_RESTRICT_DO NE
		Indicates that an asynchronous restriction operation has completed.	
TableReload	9	Servers SHOULD generate this notification when the database containing the underlying table data is replaced. Clients SHOULD re-read the entire table.	TABLE_RELOAD

2.6.7.1 TableRowAdded Notifications

A client can use a **TableRowAdded** notification to directly update its row cache without pulling new data from the server.

There are two formats for **TableRowAdded** notifications, one for hierarchy tables and another for contents tables.

2.6.7.1.1 HierarchyRowAdded Notification



NotificationType (2 bytes): Unsigned 16-bit integer. This value indicates the type of notification and MUST be set to "0x0100" by the server.

TableEvent (2 bytes): Unsigned 16-bit integer. This value indicates the type of table event and MUST be set to "0x0003" by the server.

FID (8 bytes): FID structure. This value gives the **FID** of the folder that was added.

InsertAfterFID (8 bytes): FID structure. This value gives the **FID** of the folder row that the new row SHOULD be inserted after. If the new folder row SHOULD be placed first, then this field MUST consist of "0x00000000000000000".

Columns (variable): PropertyRow structure, as specified in section 2.10. This field gives the values for the columns of the new row.

The **FID** value is the unique identifier for a row of a hierarchy table. In order to update its view of a hierarchy table when a new row notification arrives, the client SHOULD cache the rows it is currently displaying, and store the **FID** with each row.

2.6.7.1.2 ContentsRowAdded Notification

0	1	2	3	4	5	6	7	8	9	1	1	2	3	4	5	6	7	8	9	2	1	2	3	4	5	6	7	8	9	3	1
Г					No	otif	icat	ion	Typ	е												Та	ble	Εve	ent						
Г	FID																														
Г																															
Г	MID																														
Г																															
Г	Instance																														
Г													Ι	nse	rtA	fte	FII)													
Г													I	nse	rtA	fter	MII	D													
Г																															
Г]	Ins	ert/	Afte	rIn	sta	nce	<u>.</u>												
Г													Col	um	ns	(va	riat	ole)													П
Г																															_

NotificationType (2 bytes): Unsigned 16-bit integer. This value indicates the type of notification and MUST be set to "0x8100" by the server.

TableEvent (2 bytes): Unsigned 16-bit integer. This value indicates the type of table event and MUST be set to "0x0003" by the server.

FID (8 bytes): FID structure. This value gives the **FID** of the row that was added.

MID (8 bytes): **MID** structure. When the table is categorized, this gives the category id of the new row. In other cases it gives the **MID** of the new row.

Instance (4 bytes): Unsigned 32-bit integer. When the table is categorized and one of the columns is multi-valued and specified as **MultivalueInstance**, this gives the instance number of the new row. In other cases it will be "0x00000000".

InsertAfterFID (8 bytes): FID structure. This value gives the **FID** of the row that the new row SHOULD be inserted after. If the new folder row SHOULD be placed first, then this field will consist of "0x00000000000000000".

InsertAfterMID (8 bytes): MID structure. This value gives the **MID** (or category id) of the row that the new row SHOULD be inserted after. If the new folder row SHOULD be placed first, then this field will consist of "0x00000000000000".

InsertAfterInstance (4 bytes): Unsigned 32-bit integer. This value gives the instance value for the row that new row SHOULD be inserted after. If the new folder row SHOULD be placed first, then this value will be "0x00000000".

Columns (variable): PropertyRowSet structure. This field gives the values for the columns of the new row.

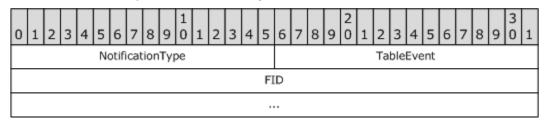
The combination of the **FID**, **MID**, and Instance makes a unique identifier for a row of a contents table. In order to update its view of a contents table when a new row notification arrives, a client SHOULD cache the rows it is currently displaying, and store the **FID**, **MID**, and **Instance** values with each row.

2.6.7.2 TableRowDeleted Notifications

A client can use a **TableRowDeleted** notification to directly update its row cache without pulling new data from the server.

There are two formats for **TableRowDeleted** notifications: one for hierarchy tables and another for contents tables.

2.6.7.2.1 HierarchyRowDeleted Notification



NotificationType (2 bytes): Unsigned 16-bit integer. This value indicates the type of notification and MUST be set to "0x0100" by the server.

TableEvent (2 bytes): Unsigned 16-bit integer. This value indicates the type of table event and MUST be set to "0x0004" by the server.

FID (8 bytes): FID structure. This value gives the FID of the folder row that was deleted.

The **FID** value is the unique identifier for a row of a hierarchy table. In order to update its view of a hierarchy table when a new row notification arrives, the client SHOULD cache the rows it is currently displaying, and store the **FID** with each row.

2.6.7.2.2 ContentsRowDeleted Notification

0	1	2	3	4	5	6	7	8	9	1 0	1	2	3	4	5	6	7	8	9	2 0	1	2	3	4	5	6	7	8	9	3	1
	NotificationType													TableEvent																	
Г	FID																														
Г																															
Г	MID																														
Г																															
														I	nsta	anc	е														

NotificationType (2 bytes): Unsigned 16-bit integer. This value indicates the type of notification and MUST be set to "0x8100" by the server.

TableEvent (2 bytes): Unsigned 16-bit integer. This value indicates the type of table event and MUST be set to "0x0004" by the server.

FID (8 bytes): FID structure. This value gives the FID of the row that was deleted.

MID (8 bytes): **MID** structure. When the table is categorized, this gives the category id of the row that was deleted. In other cases, it gives the **MID** of the deleted row.

Instance (4 bytes): Unsigned 32-bit integer. When the table is categorized and one of the columns is multi-valued and specified as **MultivalueInstance**, this gives the instance number of the deleted row; the instance number is the value of **PidTagInstanceKey** column in that row. In other cases it will be "0x00000000".

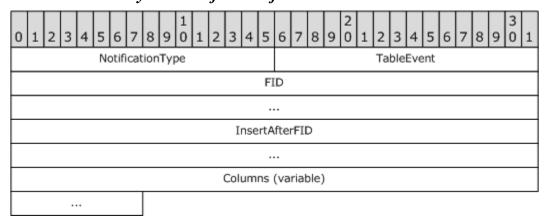
The combination of the **FID**, **MID**, and Instance makes a unique identifier for a row of a contents table. In order to update its view of a contents table when a new row notification arrives, the client SHOULD cache the rows it is currently displaying, and store the **FID**, **MID**, and **Instance** values with each row.

2.6.7.3 TableRowModified Notifications

A client can use a **TableRowModified** notification to directly update its row cache without pulling new data from the server.

There are two formats for **TableRowModified** notifications: one for hierarchy tables and another for contents tables.

2.6.7.3.1 HierarchyRowModified Notification



NotificationType (2 bytes): Unsigned 16-bit integer. This value indicates the type of notification and MUST be set to "0x0100" by the server.

TableEvent (2 bytes): Unsigned 16-bit integer. This value indicates the type of table event and MUST be set to "0x0005" by the server.

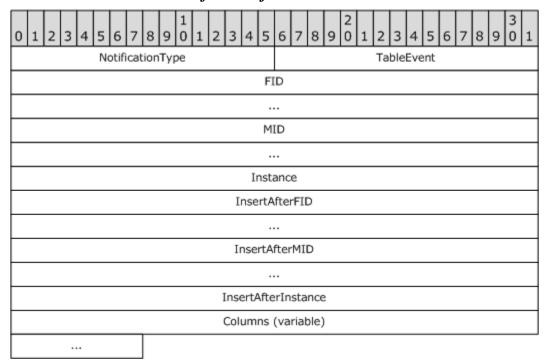
FID (8 bytes): FID structure. This value gives the FID of the row that was modified.

InsertAfterFID (8 bytes): FID structure. This value gives the **FID** of the folder row that the modified row SHOULD be moved after. If the modified folder row SHOULD be placed first, then this field MUST consist of "0x000000000000000".

Columns (variable): PropertyRow structure, as specified in section 2.10. This field gives the new values for the columns of the modified row.

The **FID** is the unique identifier for a row of a hierarchy table. In order to update its view of a hierarchy table when a new row notification arrives, a client SHOULD cache the rows it is currently displaying and store the **FID** with each row.

2.6.7.3.2 ContentsRowModified Notification



NotificationType (2 bytes): Unsigned 16-bit integer. This value indicates the type of notification and MUST be set to "0x8100" by the server.

TableEvent (2 bytes): Unsigned 16-bit integer. This value indicates the type of table event and MUST be set to "0x0005" by the server.

FID (8 bytes): FID structure. This value gives the **FID** of the folder whose contents table has been modified.

MID (8 bytes): **MID** structure. When the table is categorized, this gives the category id of the modified row. In other cases, it gives the **MID** of the modified **Message object**.

Instance (4 bytes): Unsigned 32-bit integer. When the table is categorized and one of the columns is multi-valued and specified as MultivalueInstance, this gives the instance number of the modified row. In other cases it will be "0x00000000".

InsertAfterFID (8 bytes): FID structure. This value gives the **FID** of the row that the modified row SHOULD be moved after. If the modified folder row SHOULD be placed first, then this field will consist of "0x0000000000000000".

InsertAfterMID (8 bytes): MID structure. This value gives the MID (or category id) of the row that the modified row SHOULD be moved after. If the modified folder row SHOULD be placed first, then this field will consist of "0x00000000000000".

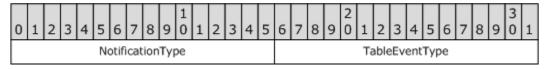
InsertAfterInstance (4 bytes): Unsigned 32-bit integer. This value gives the instance value (the value of **PidTagInstanceKey**) of the row after which the modified row SHOULD be inserted. If the modified folder row SHOULD be placed first, then this value will be "0x00000000".

Columns (variable): PropertyRow structure. This field gives the new values for the columns of the modified row.

The combination of the **FID**, **MID**, and **Instance** makes a unique identifier for a row of a contents table. In order to update its view of a contents table when a new row notification arrives, the client SHOULD cache the rows it is currently displaying, and store the **FID**, **MID**, and **Instance** values with each row.

2.6.7.4 TableChanged Notification

When a client receives a **TableChanged** notification, it MUST discard its current rendering of the table and any cached data from the server, reread that data from the server, and recreate the rendering.

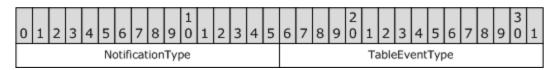


NotificationType (2 bytes): Unsigned 16-bit integer. This value indicates the type of notification and MUST be set by the server to either "0x0100" (for a hierarchy table) or "0x8100" (for a contents table).

TableEventType (2 bytes): An unsigned 16-bit integer. This value indicates the type of table event and MUST be set to "0x0001" by the server.

2.6.7.5 TABLE_RESTRICT_DONENotification

The **TABLE_RESTRICT_DONE** notification tells a client that an asynchronous Restrict operation has completed on the server.



NotificationType (2 bytes): Unsigned 16-bit integer. This value indicates the type of notification and MUST be set to "0x0100" by the server.

TableEventType (2 bytes): Unsigned 16-bit integer. This value indicates the type of table event and MUST be set to "0x0007".

2.6.7.6 TableReload Notification

The **TableReload** notification tells a client that the database containing the underlying table data has been replaced. The client SHOULD re-read the entire table.

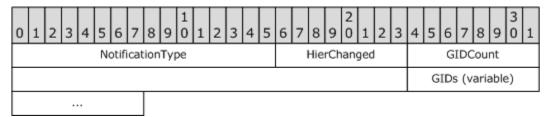


NotificationType (2 bytes): Unsigned 16-bit integer. This value indicates the type of notification and MUST be set by the server to either "0x0100" (for a hierarchy table) or "0x8100" (for a contents table).

TableEventType (2 bytes): Unsigned 16-bit integer. This value indicates the type of table event and MUST be set to "0x0009".

2.6.8 ICS Notification

An **IcsNotification** signals the client that one or more folders have changed on the server. The client SHOULD respond by resyncing the indicated folder or folders.



NotificationType (2 bytes): Unsigned 16-bit integer. This value indicates the type of notification and MUST be set to "0x0200" by the server.

HierChanged (1 byte): Unsigned 8-bit integer. This value will be either **TRUE** ("0x01") or **FALSE** ("0x00") and indicates whether the folder hierarchy information has changed since the last ICS synchronization.

GIDCount (4 bytes): Unsigned 32-bit integer. This value indicates how many **GID** elements are present in **GIDs**.

GIDs (Variable): Array of **GID** structures. Each **GID** in this array specifies a folder whose contents have changed since the last ICS synchronization.

2.7 PropertyName

The **PropertyName** structure describes a named property. It is used in **RopGetPropertyIdsFromNames** and **RopGetNamesFromPropertyIds** requests.

The **PropertyName_r** structure, specified in [MS-NSPI], is an encoding of the **PropertyName** data structure, as specified in section 2.7.1. Strictly speaking, **PropertyName_r** and **PropertyName** are distinct encodings off the same abstract data structure rather than **PropertyName_r** being an encoding of **PropertyName**. In this case, the semantics of the **PropertyName_r** structure is different from the **PropertyName** structure; **PropertyName_r** uses no string names, only **LIDs**. The packet diagrams in sections 2.7.1 and 2.7.2 illustrate the differences between the two structures.

2.7.1 PropertyName

0	1	2	3	4	5	6	7	8	9	1 0	1	2	3	4	5	6	7	8	9	2 0	1	2	3	4	5	6	7	8	9	3	1
Kind									Guid (16 bytes)																						
	LID (optional)																														
								N	lan	neS	ize	(ot	otio	nal)				١	Nar	ne	(va	rial	ole,	op	tio	nal))			

Kind (1 byte): "0x00" if the property is identified by a **LID**, and "0x01" if the property is identified by a name.

Guid (16 bytes): The **GUID** that identifies the property set for the named property. **Note:** Servers MUST NOT swap bytes for this **GUID**; it is treated as a **FLATUID**. Client code on big-endian systems MUST therefore place **GUID** fields in little-endian byte order in the request buffer.

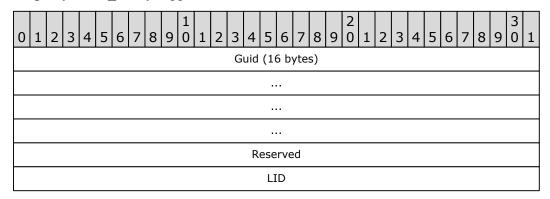
LID (4 bytes, optional): Present only if Kind = "0x00". An unsigned 32-bit integer that identifies the named property within its property set.

NameSize (1 byte, optional): Present only if Kind = "0x01". A single byte giving the number of bytes in the Name string that follows it.

Name (variable, optional): Present only if Kind = "0x01". A Unicode (UTF-16) string, followed by two zero bytes as a null terminator, that identifies the property within its property set.

2.7.2 PropertyName r

The **PropertyName_r** structure does not support string names for named properties. **PropertyName_r** only supports **LID**s.



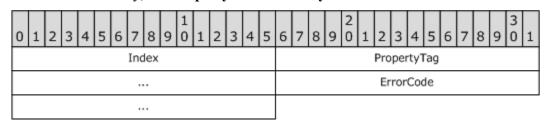
Guid (16 bytes): Encodes the **Guid** field of the **PropertyName** structure. For more details, see section 2.7.1.

Reserved (4 bytes): All clients and servers MUST set this value to "0x00000000".

LID (4 bytes):Encodes the **LID** field in the **PropertyName** structure. For more details, see section 2.7.1. Unlike the **LID** field in the **PropertyName** structure, the **LID** field is always present in the **PropertyName_r** structure. It is not optional. Also, string names for named properties are not allowed.

2.8 PropertyProblem

A **PropertyProblem** describes an error relating to an operation involving a property. It is often used in an array; see **PropertyProblemArray**.



Index (2 bytes): Unsigned 16-bit integer. This value specifies an index into an array of property tags.

PropertyTag (4 bytes): PropertyTag structure. This value specifies the property for which there was an error.

ErrorCode (4 bytes): Unsigned 32-bit integer. This value specifies the error that occurred when processing this property.

An array of **PropertyProblem** structures is returned from the following **ROPs**:

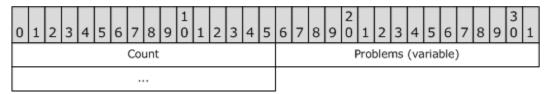
RopDeleteProperties

- RopDeletePropertiesNoReplicate
- RopSetProperties
- RopSetPropertiesNoReplicate
- RopCopyProperties
- RopCopyTo

A **PropertyProblem** structure contains an error value that is a result of an operation attempting to modify or delete a property, as specified in Table 7. That property is identified by its **PropertyTag**, and also by its index in the property array passed to the request.

2.9 PropertyProblemArray

A **PropertyProblemArray** is a set of **PropertyProblems** that describe errors relating to an operation involving one or more properties.



Count (2 bytes): Unsigned 16-bit integer, specifying the number of **PropertyProblems** to follow.

Problems: Count PropertyProblem structures, as specified in section 2.8.

2.10 PropertyRows

2.10.1 PropertyRow

A **PropertyRow** structure is used to pass back a list of property values without including the property tag values that correspond to them. It is used to format property data returned to the client when the list of property tags is known in advance.

For instance, this data structure is used to format the response buffers of

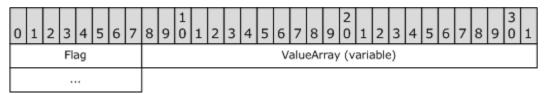
RopGetPropertiesSpecific, **RopFindRow**, and **RopGetReceiveFolderTable**. In addition, an array of **PropertyRow** structures makes up the key part of the **PropertyRowSet** structure returned in the response buffer for **RopQueryRows**. Finally, **PropertyRow** structures used in table notification structures to indicate the column values of a new added or modified row.

Since the property tags are not returned, clients SHOULD maintain state—perhaps from the request that receives a **PropertyRow** in its response, or perhaps from a previous request such as **ROPSetColumns** – in order to match property values from the row with their property tags.

There are three **PropertyRow** variants. A **StandardPropertyRow** contains no error values and no type data; it is simply a sequence of property values. A **FlaggedPropertyRow** MAY contain type data, if the request included **PtypUnspecified** for any property or column, and it

MAY contain error values if a property value is missing or there was a problem retrieving the value. By examining the first byte of the property row, the client can identify the variant. A **PropertyRow_r**, as specified in [MS-NSPI], is an encoding of the **StandardPropertyRow** data structure, as specified in section 2.10.1.1. The semantic meaning is unchanded form the **StandardPropertyRow** structure.

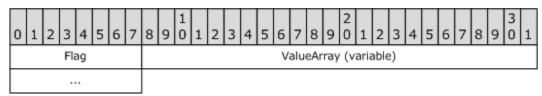
2.10.1.1 StandardPropertyRow



Flag (1 byte): Unsigned 8-bit integer. This MUST be set to "0x00" to indicate that all property values are present and without error.

ValueArray (Variable): An array of variable-sized structures. At each position of the array, the structure will either be a **PropertyValue** structure (see section 2.13.2) if the type of the corresponding property tag was specified, or a **TypedPropertyValue** structure (see section 2.13.30) if the type of the corresponding property tag was **PtypUnspecified**.

2.10.1.2 FlaggedPropertyRow

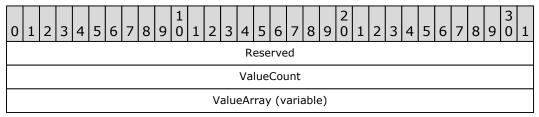


Flag (1 byte): Unsigned 8-bit integer. This MUST be set to "0x01" to indicate that there are errors or some property values are missing. This MUST also be set to "0x01" to indicate when **PtypUnspecified** was used in the ROP request and the ROP response includes a type.

ValueArray (Variable): An array of variable-sized structures. At each position of the array, the structure will either be a **FlaggedPropertyValue** structure (see section 2.13.5) if the type of the corresponding property tag was previously specified, or a

FlaggedPropertyValueWithTypeSpecified structure (see section 2.13.6) if the type of the corresponding property tag was **PtypUnspecified**.

2.10.1.3 PropertyRow r



Reserved (4 bytes): All clients and servers MUST set this value to "0x000000000".

ValueCount (4 bytes): The number of property values represented in the **ValueArray** field. This value MUST NOT exceed 100,000.

ValueArray (variable size): Encodes the ValueArray field of StandardPropertyRow structure. For more details, see section 2.10.1.1.

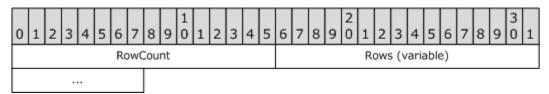
2.10.2 PropertyRowSet

A **PropertyRowSet** is a counted series of **PropertyRows**. As for **PropertyRow**, the number of columns in each **PropertyRow** is not included in the **PropertyRowSet**. Clients SHOULD maintain state from a previous request, such as **RopSetColumns**, that includes the number of columns.

In table operations, such as in the response to a **RopQueryRows** request, servers SHOULD truncate long column values to a maximum of 255 bytes (for binary types) or 255 characters (for string types). Clients analyzing data returned from table operations SHOULD assume that if the length of such a value is exactly 255 bytes or characters, then the value of the same property obtained by opening the message and issuing a **RopGetPropertiesSpecific** request is likely to be larger.

The **PropertyRowSet_r** structure, as specified in [MS-NSPI], is an encoding of the **PropertyRowSet** data structure, as specified in section 2.10.2.1. The permissible number of **PropertyRowSet_r** data structure exceeds that of the **PropertyRowSet** data structure. For more details, see section 2.10.2.2. The semantic meaning is otherwise unchanged from the **PropertyRowSet** data structure.

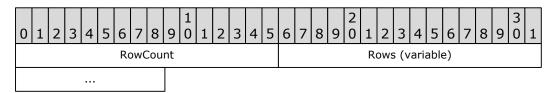
2.10.2.1 PropertyRowSet



RowCount (2 bytes): An unsigned 16-bit integer specifying the number of **PropertyRows** that follow.

Rows (variable size): A series of RowCount PropertyRow structures.

2.10.2.2 PropertyRowSet r



RowCount (2 bytes): Encodes the **RowCount** field of the **PropertyRowSet** structure. For more details, see section 2.10.21. This value MUST NOT exceed 100,000.

Rows (variable size): Encodes the **Rows** field of the **PropertyRowSet** structure. For more details, see section 2.10.2.1.

2.10.3 RecipientRow

A **RecipientRow** structure represents a single recipient belonging to a **Message object**. It is rather complex, but can be considered as a sequence of three different parts:

- A flags field indicating which of several standard properties are present
- Standard property values
- Arbitrary property values outside the standard set

This structure is used by several ROPs including:

- RopFlushRecipients
- RopReadRecipients
- RopOpenMessage
- RopOpenEmbeddedMessage
- RopRefreshCache

First, we specify the **RecipientFlags** field.

2.10.3.1 RecipientFlags



R (1 bit): 1-bit flag (mask 0x0080). If b'1', a different transport is responsible for delivery to this recipient.

S (1 bit): 1-bit flag (mask 0x0040). If b'1', the Transmittable Display Name is the same as the Display Name.

T (1 bit): 1-bit flag (mask 0x0020). If b'1', the TransmittableDisplayName field is included.

D (1 bit): 1-bit flag (mask 0x0010). If b'1', the **DisplayName** field is included.

E (1 bit): 1-bit flag (mask 0x0008). If b'1', the EmailAddress field is included.

Type (3 bits): 3-bit enumeration (mask 0x0007). This enumeration specifies the type of address. The valid types are:

- NoType ("0x0")
- X500DN ("0x1")
- MsMail ("0x2")
- SMTP ("0x3")
- Fax ("0x4")
- ProfessionalOfficeSystem ("0x5")
- PersonalDistributionList1 ("0x6")
- PersonalDistributionList2 ("0x7")

O (1 bit): 1-bit flag (mask 0x8000). If b'1',this recipient has a non-standard address type and the AddressType field is included.

Reserved (4 bits): (mask 0x0078) The server MUST set this to b'0000'.

I (1 bit): 1-bit flag (mask 0x0400). If b'1', the SimpleDisplayName is included.

U (1 bit): 1-bit flag (mask 0x0200). If b'1', the associated string properties are in Unicode with a 2-byte null terminator; if b'0', string properties are **MBCS** with a single null terminator, in the code page sent to the server in **EcDoConnect** (as specified in [MS-OXCRPC]).

N (1 bit): 1-bit flag (mask 0x0100). This flag specifies that the recipient does not support receiving rich text messages.

2.10.3.2 RecipientRow

0 1 2 3 4 5 6 7	8 9 1 8 9 0	1	2	3	4	5	6	7	8	9	2	1	2	3	4	5	6	7	8	9	3	1
Recipie	ntFlags						AddressPrefixUsed DisplayType (optional) (optional)															
		X.	500	DN	(v	aria	able	e, o	ptio	ona	al)											
EntryIdSize (optional)							E	Entr	yId	(va	aria	ble	e, o	ptic	na	l)						
		:	Sea	rch	Ke	ySi	ze	(ор	tior	nal	I)				S	ear			/ (v ona		able	2,
	AddressType (variable, optional)																					
		EmailAddress (variable, optional)																				
	DisplayName (variable, optional)																					
	SimpleDisplayName (variable, optional)																					
	TransmittableDisplayName (variable, optional)																					
	RecipientColumnCount				RecipientProperties (variable)			,														

RecipientFlags (2 bytes): RecipientFlags structure. The format of this structure is defined in section 2.10.3.1. This value specifies the type of recipient and which standard properties are included.

AddressPrefixUsed (1 byte, optional): Unsigned 8-bit integer. This field MUST be present when the **Type** field of the **RecipientFlags** field is set to **X500DN** ("0x1") and MUST NOT be present otherwise. This value specifies the amount of the Address Prefix is used for this X500 DN.

DisplayType (1 byte, optional): 8-bit enumeration. This field MUST be present when the **Type** field of the **RecipientFlags** field is set to **X500DN** ("0x1") and MUST NOT be present otherwise. This value specifies the display type of this address.

X500DN (variable, optional): Null-terminated ASCII string. This field MUST be present when the **Type** field of the **RecipientFlags** field is set to **X500DN** ("0x1") and MUST NOT be present otherwise. This value specifies the X500 DN of this recipient.

EntryIdSize (2 bytes, optional): Unsigned 16-bit integer. This field MUST be present when the Type field of the RecipientFlags field is set to PersonalDistributionList1 ("0x6") or PersonalDistributionList2 ("0x7"). This field MUST NOT be present otherwise. This value specifies the size of the EntryId field.

EntryId (variable, optional): Array of bytes. This field MUST be present when the Type field of the **RecipientFlags** field is set to PersonalDistributionList1 ("0x6") or **PersonalDistributionList2** ("0x7"). This field MUST NOT be present otherwise. The number of bytes in this field MUST be the same as specified in the **EntryIdSize** field. This array specifies the Address Book **EntryId** of the Distribution List.

SearchKeySize (2 bytes, optional): Unsigned 16-bit integer. This field MUST be present when the **Type** field of the **RecipientFlags** field is set to **PersonalDistributionList1** ("0x6") or **PersonalDistributionList2** ("0x7"). This field MUST NOT be present otherwise. This value specifies the size of the **SearchKey** field.

SearchKey (variable, optional): Array of bytes. This field MUST be present when the **Type** field of the **RecipientFlags** field is set to **PersonalDistributionList1** ("0x6") or **PersonalDistributionList2** ("0x7"). This field MUST NOT be present otherwise. The number of bytes in this field MUST be the same as specified in the **SearchKeySize** field. This array specifies the Search Key of the Distribution List.

AddressType (variable, optional): Null-terminated ASCII string. This field MUST be present when the **Type** field of the **RecipientFlags** field is set to **NoType** ("0x0") and the **O** flag of the **RecipientsFlags** field is set. This field MUST NOT be present otherwise. This string specifies the address type of the recipient.

EmailAddress (variable, optional): Null-terminated string. This field MUST be present when the **E** flag of the **RecipientsFlags** field is set and MUST NOT be present otherwise. This field MUST be specified in Unicode characters if the **U** flag of the **RecipientsFlags** field is set and 8-bit character set otherwise. This string specifies the Email Address of the recipient.

DisplayName (variable, optional): Null-terminated string. This field MUST be present when the **D** flag of the **RecipientsFlags** field is set and MUST NOT be present otherwise. This field MUST be specified in Unicode characters if the **U** flag of the **RecipientsFlags** field is set and 8-bit character set otherwise. This string specifies the Email Address of the recipient.

SimpleDisplayName (variable, optional): Null-terminated string. This field MUST be present when the **I** flag of the **RecipientsFlags** field is set and MUST NOT be present otherwise. This field MUST be specified in Unicode characters if the **U** flag of the **RecipientsFlags** field is set and 8-bit character set otherwise. This string specifies the Email Address of the recipient.

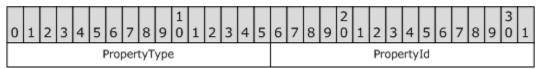
TransmittableDisplayName (variable, optional): Null-terminated string. This field MUST be present when the **T** flag of the **RecipientsFlags** field is set and MUST NOT be present otherwise. This field MUST be specified in Unicode characters if the **U** flag of the **RecipientsFlags** field is set and 8-bit character set otherwise. This string specifies the Email Address of the recipient.

RecipientColumnCount (2 bytes): Unsigned 16-bit integer. This value specifies the number of columns from the **RecipientColumns** field that are included in **RecipientProperties.**

RecipientProperties (variable): PropertyRow structures. The format of the **PropertyRow** structure is defined in section 2.10 and the columns used for this row are those specified in **RecipientProperties**.

2.11 PropertyTag, PropertyId

A property tag both identifies a property and gives the data type of its value. Please refer to [MS-OXPROPS] and other sections of this document for further information about **PropertyIds** and **PropertyValues**.



PropertyType (2 bytes): A 16-bit unsigned integer that identifies the data type of the property value, as specified by the table in section 2.13.3.

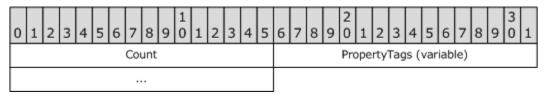
PropertyId (2 bytes): A 16-bit unsigned integer that identifies the property.

2.12 PropertyTagArray

A **PropertyTagArray** is simply a counted set of property tags, as specified in section 2.12.1

The **PropertyTagArray_r** structure is an encoding of the **PropTagArray** data structure. The permissible number of proptag values in the **PropertyTagArray_r** structure exceeds that of the **PropertyTagArray** data structure. The semantic meaning is otherwise unchanged from the **PropTagArray** data structure.

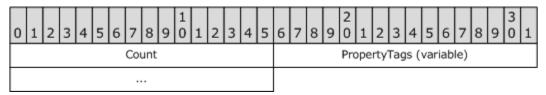
2.12.1 PropertyTagArray



Count (2 bytes): Unsigned 16-bit integer, specifying the number of property tags to follow.

PropertyTags: Count unsigned 32-bit integers representing property tags.

2.12.2 PropertyTagArray_r



Count (2 bytes): Encodes the **Count** Field in **PropTagArray**. For more details, see section 2.12.1. This field MUST NOT exceed 100,000.

PropertyTags (variable size): Encodes the **PropertyTags** field of **PropTagArray**. For more details, see section 2.12.1.

2.13 Property Values

There are a variety of structures used for conveying the value of a property to and from the server. Some variants contain only the value, because the usage context dictates the type. Other variants include the type, or the full property tag. Still others include an indication of whether an error occurred.

2.13.1 Property Value Types

For all variants, the structure of a property value is the same and is specified by the property value type, whether or not the property value type is actually encoded in the buffer. The following table lists both the property value type identifiers and the format of the property values themselves.

There is one variation in the width of count fields. In the context of **ROP** buffers, such as **RopGetPropertiesSpecific**, byte counts for **PtypBinary** property values and value counts for all **PtypMultiple** property values are 16 bytes wide. But in the context of Extended Rules, as specified in [MS-OXRULE], byte counts and property value counts are 32 bits wide (for example, **COUNT** in the table below represents a 32-bit integer). Such count fields have a width designation of **COUNT**, rather than an explicit 1-byte width, throughout section 2.13.

In the context of a table operation, properties are referred to as columns. The format of property identifiers, types, and values in table operations such as **RopQueryRows** is the same

as in property operations such as **RopGetPropertiesSpecific**. Property value types are presented in the following table. The property value type values specified are 16-bit integers. The NSPI protocol uses the same numeric values, but expresses them as 32-bit integers, with the high-order 16 bits of the 32-bit representation used by the NSPI protocol always set to "0x0000." For more information, see [MS-NSPI].

Property type name	Property type value	Property type specification	Alternate names
PtypInteger16	0x0002, %x02.00	2 bytes, a 16-bit integer [MS-DTYP]: INT16	PT_SHORT, PT_I2
PtypInteger32	0x0003, %x03.00	4 bytes, a 32-bit integer [MS-DTYP]: INT32	PT_LONG, PT_I4
PtypFloating32	0x0004, %x04.00	4 bytes, a 32-bit floating point number [MS-DTYP]: FLOAT	PT_FLOAT, PT_R4
PtypFloating64	0x0005, %x05.00	8 bytes, a 64-bit floating point number [MS-DTYP]: DOUBLE	PT_DOUBLE, PT_R8
PtypCurrency 0x0006, %x06.0		8 bytes, a 64-bit signed, scaled integer representation of a decimal currency value, with 4 places to the right of the decimal point [MS-DTYP]: LONGLONG [MS-OAUT]: CURRENCY	PT_CURRENCY
PtypFloatingTime 0x0007, %x07.00		8 bytes, a 64-bit floating point number in which the whole number part represents the number of days since December 30, 1899, and the fractional part represents the fraction of a day since midnight [MS-DTYP]: DOUBLE [MS-OAUT]: DATE	PT_APPTIME
PtypErrorCode	0x000A,	4 bytes, a 32-bit integer encoding error information as specified in	PT_ERROR

Property type name	Property type value	Property type specification	Alternate names
	%x0A.00	2.4.1	
PtypBoolean	0x000B, %x0B.00	1 byte, restricted to 1 or 0 [MS-DTYP]: BOOLEAN	PT_BOOLEAN
PtypInteger64	0x0014, %x14.00	8 bytes, a 64-bit integer [MS-DTYP]: LONGLONG	PT_LONGLONG, PT_I8
PtypString	0x001F, %x1F.00	Variable size, a string of Unicode characters in UTF-16LE encoding with terminating null character (2 bytes of zero)	PT_UNICODE
PtypString8	0x001E, %z1E.00	Variable size, a string of multi- byte characters in externally specified encoding with terminating null character (single 0 byte)	PT_STRING8
PtypTime	0x0040, %x40.00	8 bytes, a 64-bit integer representing the number of 100- nanosecond intervals since January 1, 1601 [MS-DTYP]: FILETIME	PT_SYSTIME
PtypGuid	0x0048, %x48.00	16 bytes, a GUID with Data1, Data2, and Data3 fields in little- endian format [MS-DTYP]: GUID	PT_CLSID
PtypServerId	0x00FB, %xFB.00	Variable size, a 16-bit count followed a structure specified in section 2.13.1.3.	PT_SVREID
PtypRestriction 0x00FD, %xFD.00		Variable size, a byte array representing one or more Restriction structures as specified in section 2.14	PT_SRESTRICT

Property type name	Property type value	Property type specification	Alternate names
PtypRuleAction	0x00FE, %xFE.00	Variable size, a 16-bit count of actions (not bytes) followed by that many Rule Action structures, as specified in [MS-OXORULE]	PT_ACTIONS
PtypBinary	0x0102, %x02.01	Variable size, a COUNT followed by that many bytes	PT_BINARY
PtypMultipleInteger1	0x1002, %x02.10	Variable size, a COUNT followed by that many PtypInteger16 values	PT_MV_SHORT, PT_MV_I2
PtypMultipleInteger3 2	0x1003, %x03.10	Variable size, a COUNT followed by that many PtypInteger32 values	PT_MV_LONG, PT_MV_I4
PtypMultipleFloating3 2	0x1004, %x04.10	Variable size, a COUNT followed by that many PtypFloating32 values	PT_MV_FLOAT, PT_MV_R4
PtypMultipleFloating6	0x1005, %x05.10	Variable size, a COUNT followed by that many PtypFloating64 values	PT_MV_DOUBLE, PT_MV_R8
PtypMultipleCurrenc y	0x1006, %x06.10	Variable size, a COUNT followed by that many PtypCurrency values	PT_MV_CURREN CY
PtypMultipleFloating Time	0x1007, %x07.10	Variable size, a COUNT followed by that many PtypFloatingTime values	PT_MV_APPTIME
PtypMultipleInteger6	0x1014, %x14.10	Variable size, a COUNT followed by that many PtypInteger64 values	PT_MV_I8, PT_MV_LONGLO NG
PtypMultipleString	0x101F, %x1F.10	Variable size, a COUNT followed by that PtypString values	PT_MV_UNICOD E

Property type name	Property type value	Property type specification	Alternate names
PtypMultipleString8	0x101E, %x1E.10	Variable size, a COUNT followed by that many PtypString8 values	PT_MV_STRING8
PtypMultipleTime	0x1040, %x40.10	Variable size, a COUNT followed by that many PtypTime values	PT_MV_SYSTIME
PtypMultipleGuid	0x1048, %x48.10	Variable size, a COUNT followed by that many PtypGuid values	PT_MV_CLSID
PtypMultipleBinary	0x1102, %x02.11	Variable size, a COUNT followed by that many PtypBinary values	PT_MV_BINARY
PtypUnspecified	0x0000, %x00.00	Any: this property type value matches any type; a server MUST return the actual type in its response. Servers MUST NOT return this type in response to a client request other than NspiGetIDsFromNames or RopGetPropertyIdsFromName s.	PT_UNSPECIFIED
PtypNull	0x0001, %x01.00	None: This property is a placeholder	PT_NULL
PtypObject or PtypEmbeddedTable	0x000D, %x0d.00	The property value is a COM object, as specified in section 2.13.1.4	PT_OBJECT

2.13.1.1 String Property Values

Clients SHOULD work with **PtypString** and **PtypMultipleString** properties in Unicode format. When working with strings in Unicode format, string data MUST be encoded as UTF-16LE, and property data types MUST be specified as "0x001F" (**PtypString**) and "0x101F" (**PtypMultipleString**).

Clients MAY, instead, work with **PtypString8** and **PtypMultipleString8** properties in a specific 8-bit or multibyte code page. In this case, property data types MUST be formatted as "0x001E"(**PtypString8**) and "0x101E" (**PtypMultipleString8**).

In requests sent to a store server, the code page of strings MUST match the code page sent to the server in **EcDoConnect** or similar RPC, as specified in [MS-OXCRPC]. Address book server rules for working with **PtypString8** properties are somewhat more involved, and are specified in [MS-NSPI].

2.13.1.2 Multi-Valued Property Value Instances

When working with multi-valued columns in the context of table operations, clients MAY set the "0x2000" (MultivalueInstance, "%x00.20") flag bit in the column's PropertyType field to indicate that the multi-valued column is to be treated as individual values. The MultivalueInstance flag MUST NOT be set for any column that does not also set the "0x1000" (Multivalue) bit in its property type. All PtypMultiple types in Table 10 let the "0x1000" bit.

The **MultivalueInstance** flag causes table operations to treat multi-valued columns as if they were multiple instances of a single-valued column. Please refer to [MS-OXCTABL] for table **ROP** specifications.

2.13.1.3 The PtypServerId Type

This property type encapsulates a message database EntryID. A **ServerId** identifies either a folder object or a **Message object**.

Ours (1 byte): "0x01" indicates the remaining bytes conform to this structure; "0x00" indicates this is a client-defined value, and has whatever size and structure the client has defined.

folder ID (8 bytes): A **FID**, as specified in section 2.2.2.1, identifying a folder.

message ID (8 bytes): A **MID**, as specified in section 2.2.2.2, identifying a message in the folder identified by folder ID. If the object is a folder, this field MUST be all zeros.

Instance (4 bytes): A 32-bit unsigned instance number within an array of **ServerIds** to compare against. This field is used only for searches against multi-value properties and MUST be zero in any other context.

2.13.1.4 PtypObject and PtypEmbeddedTable

Store and address book servers treat this property type somewhat differently, but in both cases a property of this type represents a complex structure. Access to properties of this type requires the server to construct an object, and the client to issue requests similar to those used for top-level objects.

 Store servers do not allow access to properties of type PtypObject through RopGetPropertiesSpecific or RopGetPropertiesAll. Instead, properties of this type MUST be accessed with **RopOpenStream** or **RopOpenEmbeddedMessage** requests, as specified in [MS-OXCROPS].

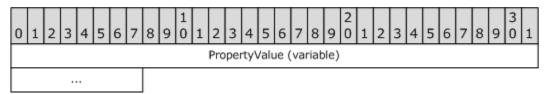
• Address book servers use **PtypEmbeddedTable** to designate properties whose value is a table, for example, the members of a distribution list. The necessary methods are specified in [MS-NSPI].

2.13.2 PropertyValue

The **PropertyValue** structure simply specifies the value of the property. It contains no information about the property type or id.

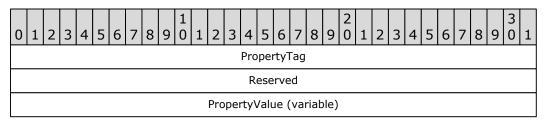
The **PropertyValue_r** structure, as specified in [MS-NSPI], is an encoding of the **PropertyValue** data structure, as specified in section 2.13.2.1. For property values with uninterpreted byte values, the permissible number of bytes in the **PropertyValue_r** structure exceeds that of the **PropertyValue** data structure, as specified in [MS-NSPI] section 2.3.1.12. For property values with multiple values, the permissible number of values in the **PropertyValue_r** structure exceeds that of the **PropertyValue** data structure. The semantic meaning is otherwise unchanged from the **PropertyValue** data structure.

2.13.2.1 PropertyValue



PropertyValue (variable size): The size varies depending on the property type which can be understood from the usage context. All numeric values are in little-endian format. For multivalued types, the first element in the **ROP** buffer is a 16-bit integer specifying the number of entries. If the property value being passed is a string then the data includes the null terminators, as described in Table 10.

2.13.2.2 PropertyValue r



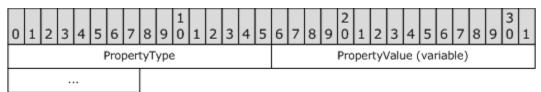
PropertyTag (4 bytes): Encodes the property tag with the value represented by the **PropertyValue r** structure.

Reserved (4 bytes): All clients and servers MUST set this value to "0x000000000".

PropertyValue (variable size): Encodes the **PropertyValue** field of the **PropertyValue** structure. For more details, see section 2.13.2.1. This is the actual value of the property represented by the **PropertyValue_r** structure. The type value is specified by the **PropertyTag** field.

2.13.3 TypedPropertyValue

The **TypedPropertyValue** structure includes the property type with the value of the property.

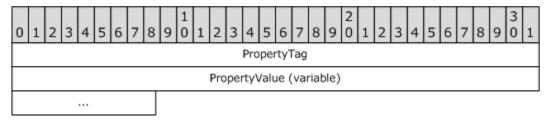


PropertyType (2 bytes): A 16-bit unsigned integer that specifies the data type of the property value, according to the table in section 2.13.1.

PropertyValue (variable size): A **PropertyValue** structure as specified in section 2.13.2. The value MUST be compatible with the value of the **PropertyType** field.

2.13.4 TaggedPropertyValue

As a rule, property tags are not specified explicitly in **ROP** buffers. To save space, property tags are specified implicitly by a previous operation and only the property values are put in the buffer. But under some circumstances a **TaggedPropertyValue** is used to explicitly include the property type and ID in the buffer.

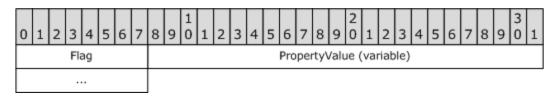


PropertyTag (32 bits): A **PropertyTag** structure giving the **PropertyId** and **PropertyType** for the property.

PropertyValue (variable size): A **PropertyValue** structure specifying the value of the property. Its syntax is specified by the **PropertyType** field of the tag, and its semantics by the **PropertyId** field of the tag.

2.13.5 FlaggedPropertyValue

The **FlaggedPropertyValue** structure includes a flag to indicate whether the value was successfully retrieved or not. Error conditions include a missing property or a failure at the server.



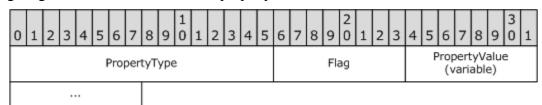
Flag (1 byte): An 8-bit unsigned integer. This flag MUST be set one of three possible values: "0x0", "0x1", or "0xA", which determines what is conveyed in the **PropertyValue** field. The following table summarizes the meanings of these three values.

Flag value	What it implies about the PropertyValue field
0x0	The PropertyValue field will be PropertyValue structure containing a value compatible with the property type implied the context.
0x1	The PropertyValue field is not present.
0xA	The PropertyValue field will be a PropertyValue structure containing an unsigned 32-bit integer. This value SHOULD be interpreted as a property error code (see section 2.4.2) indicating why the property value is not present.

PropertyValue (variable size): A PropertyValue structure (see section 2.13.2) unless the Flag field is "0x1".

2.13.6 FlaggedPropertyValueWithType

The **FlaggedPropertyValueWithType** structure includes both the property type and a flag giving more information about the property value.



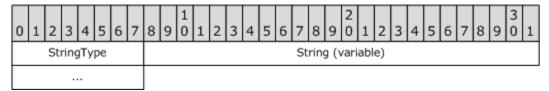
PropertyType (2 bytes): A 16-bit unsigned integer that specifies the data type of the property value, according to the table immediately below.

Flag (1 byte): An 8-bit unsigned integer. This flag MUST be set one of three possible values: "0x0", "0x1", or "0xA", which determines what is conveyed in the **PropertyValue** field. Refer to the table in section 2.13.5 for the interpretation of this flag.

PropertyValue (variable size): A **PropertyValue** structure (see section 2.13.2). The value MUST be compatible with the value of the **PropertyType** field.

2.13.7 TypedString

A **TypedString** structure is used in certain ROPs in order to compact the string representation on the wire as much as possible.



StringType (1 byte): 8-bit enumeration. The value MUST be one of the following:

- "0x00": There is no string present.
- "0x01": The string is empty.
- "0x02": Null-terminated 8-bit character string. The null terminator is one zero byte.
- "0x03": Null-terminated Reduced Unicode character string. The null terminator is one zero byte.
- "0x04": Null-terminated Unicode character string. The null terminator is 2 zero bytes.

String (variable, optional): If the **StringType** field is set to "0x02", "0x03", or "0x04", then this field MUST be present and in the format specified by the **Type** field. Otherwise, this field MUST NOT be present.

To produce a Reduced Unicode string from an original Unicode string, the server MUST first scan the original Unicode string and determine that every character has a value less than "0x100"; in other words, that the high-order byte of every character, including the null terminator, is zero. It MUST then produce a Reduced Unicode string that is exactly half the size of the original Unicode string by omitting all the high-order zero bytes, including that of the null terminator.

To reproduce the original Unicode string from a Reduced Unicode string, the server MUST insert a zero byte after each byte of the Reduced Unicode string, doubling its size.

2.14 Restrictions

Restrictions describe a filter for limiting the view of a table to particular set of rows. This filter represents a Boolean expression that is evaluated against each item of the table. The item will be included as a row of the restricted table if and only if the value of the Boolean expression evaluates to **TRUE**.

Restrictions are sent to the server with the **RopFindRow**, **RopRestrict**, **RopSetSearchCriteria**, and **RopSynchronizationConfigure** requests, and are returned from the **RopGetSetSearchCriteria** request.

There are 12 different restriction packet formats: Six of them (AndRestriction, OrRestriction, NotRestriction, SubRestriction, CommentRestriction, and

CountRestriction) are used to construct more complicated restrictions from one or more simpler ones. The other six types (ContentRestriction, PropertyRestriction, ComparePropertiesRestriction, BitMaskRestriction, SizeRestriction, and ExistRestriction) specify specific tests based on the properties of an item.

While the packet formats differ, the first 8 bits always stores **RestrictType**, an unsigned byte value specifying the type of restriction. The possible values for **RestrictType** are presented in the following table.

RestrictType	Hexadecimal value	Description	Alternate name
AndRestriction AndRestriction_r	0x00	Logical AND operation applied to a list of subrestrictions.	RES_AND
OrRestriction OrRestriction_r	0x01	Logical OR operation applied to a list of subrestrictions.	RES_OR
NotRestriction NotRestriction_r	0x02	Logical NOT applied to a subrestriction	RES_NOT
ContentRestriction ContentRestriction _r	0x03	Search a property value for specific content.	RES_CONTENT
PropertyRestriction PropertyRestriction _r	0x04	Compare a property value to a particular value.	RES_PROPERTY
CompareProperties Restriction ComparePropsRest riction_r	0x05	Compare the values of two properties.	RES_COMPAREPROPS
BitMaskRestriction BitMaskRestriction _r	0x06	Perform bitwise AND of a property value with a mask and compare to zero	RES_BITMASK

RestrictType	Hexadecimal value	Description	Alternate name
SizeRestriction SizeRestriction_r	0x07	Compare the size of a property value to a particular figure.	RES_SIZE
ExistRestriction ExistRestriction_r	0x08	Test whether a property has a value.	RES_EXIST
SubObjectRestricti on SubRestriction_r	0x09	Test whether any row of a message's attachment or recipient table satisfies a subrestriction.	RES_SUBRESTRICTIO N
CommentRestriction	0x0A	Associates a comment with a subrestriction.	RES_COMMENT
CountRestriction	0x0B	Limits the number of matches returned from a subrestriction.	RES_COUNT

The subsections which follow describe each packet format.

There is one variation in the way **Restriction** structures are serialized. In the context of **ROP** buffers, such as **RopRestrict** or **RopSetSearchCriteria**, all count fields (such as the number of subrestrictions of an **AndRestriction**) are 16 bits wide. But, in the context of Extended Rules, as specified in [MS-OXRULE], or Search Folder Definition Messages, as specified in [MS-OXOSRCH], these counts are 32 bits wide. Such fields are identified as **COUNT** fields throughout section 2.14.

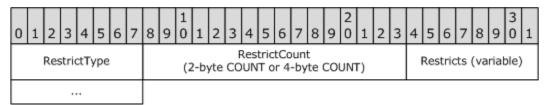
2.14.1 AndRestriction

The **AndRestriction** structure describes an AND restriction, which is used to join a group of restrictions using a logical AND operation.

The **AndRestriction_r** structure, as specified in [MS-NSPI], is an encoding of the **AndRestriction** data structure, as specified in section 2.14.1.1. The permissible number of **Restriction** structures in the **AndRestriction_r** data structure exceeds that of the

AndRestriction structure. The semantic meaning is otherwise unchanged from the **AndRestriction** data structure.

2.14.1.1 AndRestriction



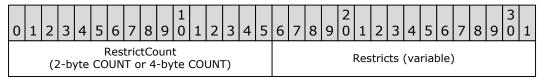
RestrictType (1 byte): Unsigned 8-bit integer. This value indicates the type of restriction and MUST be set to "0x00".

RestrictCount (COUNT): This value specifies how many **Restriction** structures are present in **Restricts**.

Restricts (variable): Array of **Restriction** structures. This field MUST contain **RestrictCount** structures.

The result of an **AndRestriction** is **TRUE** if all of its child restrictions evaluate to **TRUE**, and **FALSE** if any child restriction evaluates to **FALSE**.

2.14.1.2 AndRestriction_r



RestrictCount (COUNT bytes): Encodes the **RestrictCount** field of the **AndRestriction**. For more details, see section 2.14.1.1. This value MUST NOT exceed 100,000.

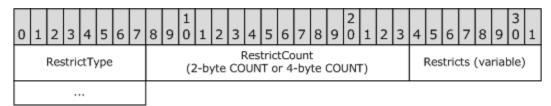
Restricts (variable size): Encodes the **Restricts** field of the **AndRestriction**. For more details, see section 2.14.1.1.

2.14.2 OrRestriction

The **OrRestriction** structure describes an OR restriction, which is used to join a group of restrictions using a logical OR operation.

The **OrRestriction_r** structure, as specified in [MS-NSPI], is an encoding of the **OrRestriction** data structure, as specified in section 2.14.2.1. The permissible number of **Restriction** structures in the **OrRestriction_r** data structure exceeds that of the **OrRestriction** structure. The semantic meaning is otherwise unchanged from the **OrRestriction** data structure.

2.14.2.1 OrRestriction



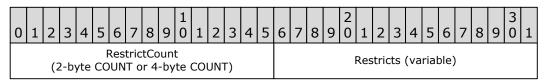
RestrictType (1 byte): Unsigned 8-bit integer. This value indicates the type of restriction and MUST be set to "0x01".

RestrictCount (COUNT): This value specifies how many **Restriction** structures are present in **Restricts**.

Restricts (variable): Array of **Restriction** structures. This field MUST contain **RestrictCount** structures.

The result of an **OrRestriction** is **TRUE** if at least one of its child restrictions evaluates to **TRUE**, and **FALSE** if all child restrictions evaluate to **FALSE**.

2.14.2.2 OrRestriction r



RestrictCount (COUNT bytes): Encodes the **RestrictCount** field of the **OrRestriction**. For more details, see section 2.14.2.1. This value MUST NOT exceed 100,000.

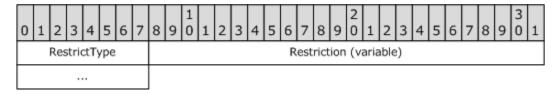
Restricts (variable size): Encodes the **Restricts** field of the **OrRestriction**. For more details, see section 2.14.1.

2.14.3 NotRestriction

The **NotRestriction** structure describes a NOT restriction, which is used to apply a logical NOT operation to a single restriction.

The **NotRestriction_r** structure, as specified in [MS-NSPI], is an encoding of the **NotRestriction** data structure, as specified in section 2.14.3.1. The semantic meaning is unchanged from the **NotRestriction** data structure.

2.14.3.1 NotRestriction



RestrictType (1 byte): Unsigned 8-bit integer. This value indicates the type of restriction and MUST be set to "0x02".

Restriction (variable): A **restriction** structure. This value specifies the restriction the logical NOT SHOULD be applied to.

The result of a **NotRestriction** is **TRUE** if the child restriction evaluates to **FALSE**, and **FALSE** if the child restriction evaluates to **TRUE**.

2.14.3.2 NotRestriction r



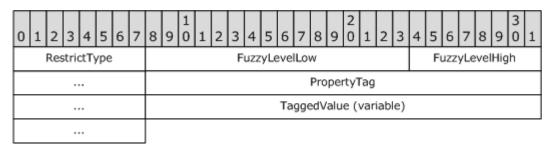
Restriction (variable size): Encodes the **Restriction** field of the **NotRestriction** structure. For more details, see section 2.14.3.1.

2.14.4 ContentRestriction

The **ContentRestriction** structure describes a content restriction, which is used to limit a table view to only those rows that include a column with contents matching a search string.

The ContentRestriction_r structure, as specified in [MS-NSPI], is an encoding of the ContentRestriction data structure, as specified in section 2.14.4.1. The semantic meaning is unchanged from the ContentRestriction data structure.

2.14.4.1 ContentRestriction



RestrictType (1 byte): Unsigned 8-bit integer. This value indicates the type of restriction and MUST be set to "0x03".

FuzzyLevelLow (2 bytes): Unsigned 16-bit integer. This field specifies the level of precision that the server SHOULD enforce when checking for a match against a **ContentRestriction**. The lower 16 bits of the **ulFuzzyLevel** member apply to both binary and string properties and MUST be set to one of the following values.

FuzzyLevelLow value	Description
0x0000	The value stored in TaggedValue and the value of

FuzzyLevelLow value	Description
FL_FULLSTRING	the column PropertyTag MUST match in their entirety.
0x0001 FL_SUBSTRING	The value stored in TaggedValue MUST match some portion of the value of the column PropertyTag .
0x0002 FL_PREFIX	The value stored in TaggedValue MUST match a starting portion of the value of the column PropertyTag .

FuzzyLevelHigh (2 bytes): This field applies only to string valued properties and can be set to the following bit values in any combination.

FuzzyLevelHigh values	Description
0x0001 FL_IGNORECASE	The comparison SHOULD be made without considering case.
0x0002 FL_IGNORENONSPACE	The comparison SHOULD ignore Unicode-defined nonspacing characters such as diacritical marks.
0x0004 FL_LOOSE	The comparison SHOULD result in a match whenever possible, ignoring case and nonspacing characters.

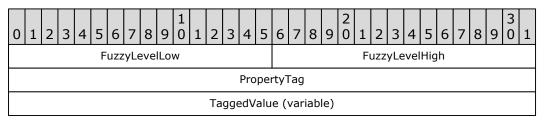
PropertyTag (4 bytes): Unsigned 32 bit integer. This value indicates the property tag of the column that whose value MUST be matched against the value specified by the **TaggedValue** field. The type of this property MUST NOT be multi-valued.

TaggedValue (Variable): A **TaggedPropertyValue** structure, as specified in section 2.13.4. This structure contains the value to be matched.

The property id portion of the **PropertyTag** field in **TaggedValue** is ignored. Its property type MUST match the property type of **PropTag**.

The result of a content restriction imposed against a property is undefined when the property does not exist. When a client requires well-defined behavior for such a restriction and is not sure whether the property exists, the client SHOULD create an **AndRestriction** to join the **ContentRestriction** with an **ExistRestriction**.

2.14.4.2 ContentRestriction r



FuzzyLevelLow (2 bytes): Encodes the **FuzzyLevelLow** field of the **ContentRestriction** structure. For more details, see section 2.14.4.1.

FuzzyLevelHigh (2 bytes): Encodes the FuzzyLevelHigh field of the ContentRestriction structure. For more details, see section 2.14.4.1.

PropertyTag (4 bytes): Encodes the **PropertyTag** field of the **ContentRestriction** structure. For more details, see section 2.14.4.1.

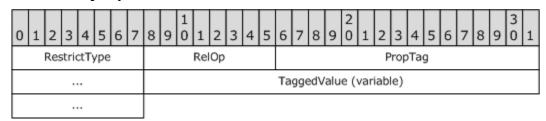
TaggedValue (variable size): Encodes **TaggedValue** field of the **ContentRestriction** structure. For more details, see section 2.14.4.1.

2.14.5 PropertyRestriction

The **PropertyRestriction** structure describes a property restriction that is used to match a constant with the value of a property.

The **PropertyRestriction_r** structure, as specified in [MS-NSPI], is an encoding of the **PropertyRestriction** data structure, as specified in section 2.14.5.1. The semantic meaning is unchanged from the **PropertyRestriction** data structure.

2.14.5.1 PropertyRestriction



RestrictType (1 byte): Unsigned 8-bit integer. This value indicates the type of restriction and MUST be set to "0x4".

RelOp (1 byte): Unsigned 8-bit integer. The value indicates the relational operator that SHOULD be used to compare the property on the object with **PropValue**. The value MUST be one the following.

Relational operator Hexadecimal value	Evaluation	Alternate name
---------------------------------------	------------	----------------

Relational operator	Hexadecimal value	Evaluation	Alternate name
RelationalOperatorL essThan	0x00	TRUE if the value of object's property is less than the given value	RELOP_LT
RelationalOperatorL essThanOrEqual	0x01	TRUE if the value of the object's property is less than or equal to the given value	RELOP_LE
RelationalOperatorG reaterThan	0x02	TRUE if the value of the object's property value is greater than the given value	RELOP_GT
RelationalOperatorG reaterThanOrEqual	0x03	TRUE if the value of the object's property value is greater than or equal to the given value	RELOP_GE
RelationalOperatorE qual	0x04	TRUE if the object's property value equals the given value	RELOP_EQ
RelationalOperatorN otEqual	0x05	TRUE if the object's property value does not equal the given value	RELOP_NE
RelationalOperator MemberOfDL	0x64	TRUE if the value of the object's property is in the DL membership of the specified property value. The value of the object's property MUST be an EntryId of a mail-enabled object in the Address Book. The specified property value MUST be an EntryId of a distribution list object in the Address Book.	RELOP_MEMBE R_OF_DL

Note: Another relational operator called RelationalOperatorRE (value 0x06) can be encountered. Servers MAY NOT implement this relational operator, and clients MUST NOT rely on server support for this operator.

PropTag (4 bytes): Unsigned 32 bit integer. This value indicates the property tag of the property that MUST be compared.

TaggedValue (Variable): TaggedValue structure (see section 2.13.4). This structure describes the property value to be compared against.

The **TaggedValue** field contains a property tag subfield which is distinct from the **PropTag** field of this structure. Only the property type portion of the **TaggedValue's** property tag subfield is used; the property id is ignored.

Multi-valued properties (when the bit **MultivalueFlag** is set) are supported for this type of restriction, but the base property types (obtained by masking off the bit **MultivalueFlag**) of both the **PropTag** field and property tag subfield of **TaggedValue** subfield MUST be the same in all cases.

The **MultivalueInstance** bit MUST be set in neither the **PropTag** field nor the property tag subfield of the **TaggedValue**.

The following table describes which cases are supported for multi-valued properties.

PropTag	TaggedVal ue	Support	Details
Single-valued	Single- valued	All RelOp values are supported	Simple comparison
Single-valued	Multi- valued	Only RelationalOperatorEqu al and RelationalOperatorNot Equal are supported	The value of property PropTag is compared with each value of TaggedValue. If there are any matches, RelationalOperatorEqu al is satisfied. If there are no matches, then RelationalOperatorNotE qual is satisfied.
Multi-valued and same as MultivalueInstance column of table	Single- valued	All RelOp values are supported	The single instance value of property PropTag on the row is compared with TaggedValue .

PropTag	TaggedVal ue	Support	Details
Multi-valued and same as MultivalueInstancecol umn of table	Multi- valued	Only RelationalOperatorEqu al and RelationalOperatorNot Equal supported	The single instance value of property PropTag on the row is compared with each value of TaggedValue . If there are any matches, then RelationalOperatorEqu al is satisfied. If there are no matches, then RelationalOperatorNotE qual is satisfied.
Multi-valued but not same as MultivalueInstance of table	Single- valued	All RelOp values supported	Each value of the property PropTag is compared with TaggedValue. For all RelOp values except RelationalOperatorNotE qual, one successful match means the restriction is satisfied. For RelationalOperatorNotE qual, the restriction is satisfied only when there are no matches
Multi-valued but not same as MultivalueInstance of table	Single- valued	Not supported	

In the context of a **RopFindRow** or **RopRestrict** call, the results are undefined if the property **PropTag** does not exist on the object being tested. By creating an **AndR**estriction that joins the property restriction with an **ExistRestriction**, a caller can be guaranteed accurate results. Only **RelationalOperatorEqual** and **RelationalOperatorNotEqual** are allowed for the **RelOp** field when the base type of **PropTag** is Boolean.

2.14.5.2 PropertyRestriction r

	0	1	2	3	4	5	6	7	8	9	1 0	1	2	3	4	5	6	7	8	9	2	1	2	3	4	5	6	7	8	9	3	1
RelOp										PropTag																						
																	Та	gge	edV	alu	e (var	iab	le)								

Relop (1 byte): Encodes the **Relop** field of the **PropertyRestriction** structure. For more details, see section 2.14.5.1.

PropTag (4 bytes): Encodes the **PropTag** field of the **PropertyRestriction** structure. For more details, see section 2.14.5.1.

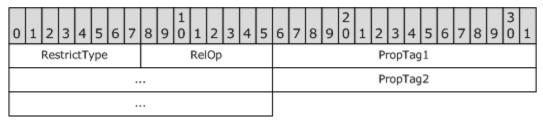
TaggedValue (variable size): Encodes the **TaggedValue** field of the **PropertyRestriction** structure. For more details, see section 2.14.5.1.

2.14.6 ComparePropertiesRestriction

The **ComparePropertiesRestriction** structure specifies a comparison between the values of two properties using a relational operator.

The ComparePropsRestriction_r structure, as specified in [MS-NSPI], is an encoding of the ComparePropsRestriction data structure, as specified in section 2.14.6.1. The semantic meaning is unchanged from the ComparePropsRestriction data structure.

2.14.6.1 ComparePropertiesRestriction



RestrictType (1 byte): Unsigned 8-bit integer. This value indicates the type of restriction and MUST be set to "0x05".

RelOp (1 byte): Unsigned 8-bit integer. The value indicates the relational operator used to compare the two properties. The value MUST be one the following.

Relational operator	Hexadecima l value	Evaluation	Alternate name
RelationalOperatorL essThan	0x00	TRUE if the value of object's property is less than the given value	RELOP_LT

Relational operator	Hexadecima l value	Evaluation	Alternate name
RelationalOperatorL essThanOrEqual	0x01	TRUE if the value of the object's property is less than or equal to the given value	RELOP_LE
RelationalOperatorG reaterThan	0x02	TRUE if the value of the object's property value is greater than the given value	RELOP_GT
RelationalOperatorG reaterThanOrEqual	0x03	TRUE if the value of the object's property value is greater than or equal to the given value	RELOP_GE
RelationalOperatorE qual	0x04	TRUE if the object's property value equals the given value	RELOP_EQ
RelationalOperatorN otEqual	0x05	TRUE if the object's property value does not equal the given value	RELOP_NE
RelationalOperator MemberOfDL	0x64	TRUE if the value of the object's property is in the DL membership of the specified property value. The value of the object's property MUST be an EntryId of a mail-enabled object in the Address Book. The specified property value MUST be an EntryId of a distribution list object in the Address Book.	RELOP_MEMBE R_OF_DL

PropTag1 (4 bytes): Unsigned 32 bit integer. This value is the **PropertyTag** of the first property that MUST be compared.

PropTag2 (4 bytes): Unsigned 32 bit integer. This value is the **PropertyTag** of the second property that MUST be compared.

The comparison order is *(property tag 1) (relational operator) (property tag 2)*.

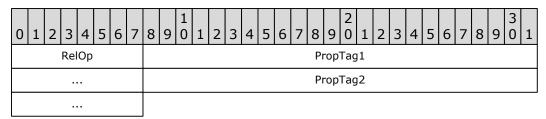
The properties to be compared MUST be of the same type.

The result of a compare property value restriction is undefined when one or both of the properties do not exist. When a client requires well-defined behavior for such a restriction and is not sure whether the property exists, for example, it is not a required column of a table, it SHOULD create an **AndRestriction** to join the compare property restriction with an Exists restriction.

The properties specified by **PropTag1** and **PropTag2** MUST be single-valued.

Only Equal and NotEqual operators are allowed field when the base types of **PropTag1** and **PropTag2** are Boolean.

2.14.6.2 ComparePropsRestriction r



Relop: Encodes the **Relop** field of the **ComparePropertiesRestriction** structure. For more details, see section 2.14.6.1.

PropTag1: Encodes the **PropTag1** field of the **ComparePropertiesRestriction** structure. For more details, see section 2.14.6.1.

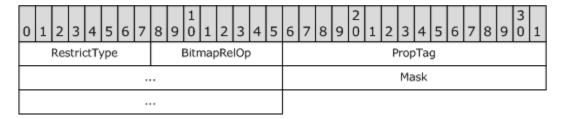
ProptTag2: Encodes the **PropTag2** field of the **ComparePropertiesRestriction** structure. For more details, see section 2.14.6.1.

2.14.7 BitMaskRestriction

The **BitMaskRestriction** structure describes a bitmask restriction, which performs a bitwise AND operation and compares the result with zero.

The **BitMaskRestriction_r** structure, as specified in [MS-NSPI], is an encoding of the **BitMaskRestriction** data structure, as specified in section 2.14.7.1. The semantic meaning is unchanged from the **BitMaskRestriction** data structure.

2.14.7.1 BitMaskRestriction



RestrictType (1 byte): Unsigned 8-bit integer. This value indicates the type of restriction and MUST be set to "0x06".

BitmapRelOp (1 byte): Unsigned 8-bit integer. The value specifies how the server MUST perform the masking operation. The value MUST be one of the following:

BMR EQZ ="
$$0x00$$
"

Perform a bitwise AND operation of the value of **Mask** with the value of the property **PropTag** and test for being equal to zero.

BMR NEZ = "
$$0x01$$
"

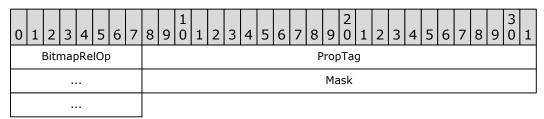
Perform a bitwise AND operation of the value of **Mask** with the value of the property **PropTag** and test for NOT being equal to zero.

PropTag (4 bytes): Unsigned 32 bit integer. This value is the **PropertyTag** of the property to be tested. Its property type MUST be single-valued Int32 (refer to section 2.4.2 for details about individual property types).

Mask (4 bytes): Unsigned 32 bit integer. The bitmask to use for the AND operation.

The **BitMaskRestriction** structure performs a bitwise AND operation using the bitmask **Mask** and the value of the property **PropTag**. If the result is zero, then BMR_EQZ is satisfied. If it's nonzero, that is, if the property value has at least one of the same bits set as **Mask**, then BMR_NEZ is satisfied.

2.14.7.2 BitMaskRestriction r



BitmapRelOp (1 byte): Encodes the **BitmapRelop** field of the **BitMaskRestriction** structure. For more details, see section 2.14.7.1.

PropTag (4 bytes): Encodes the **PropTag** field of the **BitMaskRestriction** structure. For more details, see section 2.14.7.1.

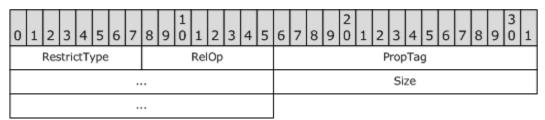
Mask (4 bytes): Encodes the Mask field of the BitMaskRestriction structure. For more details, see section 2.14.7.1.

2.14.8 SizeRestriction

The **SizeRestriction** structure describes a size restriction which compares the size (in bytes) of a property value with a given size.

The **SizeRestriction_r** structure, as specified in [MS-NSPI], is an encoding of the SizeRestriction data structure, as specified in section 2.14.8.1. The semantic meaning is unchanged from the **SizeRestriction** data structure

2.14.8.1 SizeRestriction



RestrictType (1 byte): Unsigned 8-bit integer. This value indicates the type of restriction and MUST be set to "0x07".

RelOp (1 byte): Unsigned 8-bit integer. The value indicates the relational operator used in the size comparison. The value MUST be one the following.

Relational operator	Hexadecimal value	Evaluation	Alternate name
RelationalOperatorL essThan	0x00	TRUE, if the value of object's property is less than the given value.	RELOP_LT
RelationalOperatorL essThanOrEqual	0x01	TRUE, if the value of the object's property is less than or equal to the given value.	RELOP_LE
RelationalOperatorG reaterThan	0x02	TRUE, if the value of the object's property value is greater than the given value.	RELOP_GT
RelationalOperatorG reaterThanOrEqual	0x03	TRUE, if the value of the object's property value is greater than or equal to the given value.	RELOP_GE

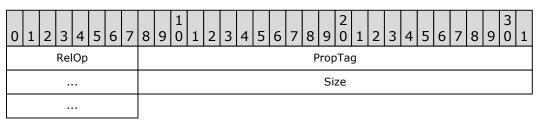
Relational operator	Hexadecimal value	Evaluation	Alternate name
RelationalOperatorE qual	0x04	TRUE, if the object's property value equals the given value.	RELOP_EQ
RelationalOperatorN otEqual	0x05	TRUE, if the object's property value does not equal the given value.	RELOP_NE

PropTag (4 bytes): Unsigned 32 bit integer. This value indicates the property tag of the property, the size of whose value we are testing.

Size (4 bytes): Unsigned 32 bit integer. This value indicates size, as a count of bytes, that is to be used in the comparison.

In the case where PropTag is multivalued, there are two cases. If it was specified as **MultivalueInstance** column of the table, the size restriction is evaluated for each row using the size of the single instance value of the row. If was not specified as an **MultivalueInstance** column of the table, the size restriction is evaluated for each multi-value. If one of the size restrictions succeeds, the restriction is satisfied.

2.14.8.2 SizeRestriction_r



Relop (1 byte): Encodes the **Relop** field of the **SizeRestriction** structure. For more details, see section 2.14.8.1.

PropTag (4 bytes): Encodes the **PropTag** field of the **SizeRestriction** structure. For more details, see section 2.14.8.1.

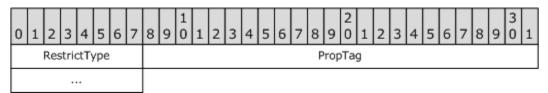
Size (4 bytes): Encodes the **Size** field of the **SizeRestriction** structure. For more details, see section 2.14.8.1.

2.14.9 ExistRestriction

The **ExistRestriction** structure tests whether a particular property value exists on a row of the table.

The **ExistRestriction_r** structure, as specified in [MS-NSPI], is an encoding of the **ExistRestriction** data structure, as specified in section 2.14.9.1. The semantic meaning is unchanged from the **ExistRestriction** data structure.

2.14.9.1 ExistRestriction

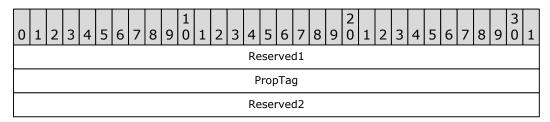


RestrictType (1 byte): Unsigned 8-bit integer. This value indicates the type of restriction and MUST be set to "0x08".

PropTag (4 bytes): Unsigned 32-bit integer. This value is the **PropertyTag** of the column to be tested for existence in each row.

The **ExistRestriction** is used to guarantee meaningful results for other types of restrictions that involve properties, such as property and content restrictions. The result of a restriction that involves a property which does not exist on a row is undefined. By creating an **AndRestriction** that joins the property restriction with an **ExistRestriction**, a client can be guaranteed accurate results.

2.14.9.2 ExistRestriction r



Reserved1 (4 bytes): All clients and servers MUST set this value to "0x000000000".

PropTag (4 bytes): Encodes the PropTag field of the ExistRestriction structures. For more details, see section .2.14.9.1.

Reserved2 (4 bytes): All clients and servers MUST set this value to "0x00000000".

2.14.10 SubObjectRestriction

The **SubObjectRestriction** structure applies its subrestriction to a **Message object**'s attachment table or recipients. If ANY row of the subobject satisfies the subrestriction, then the message satisfies the **SubObjectRestriction**.

The **SubRestriction_r** structure, as specified in [MS-NSPI], is an encoding of the **SubObjectRestriction** data structure, as specified in section 2.14.10.1. The semantic meaning is unchanged from the **SubObjectRestriction** data structure.

2.14.10.1SubObjectRestriction

	0	1	2	3	4	5	6	7	8	9	1 0	1	2	3	4	5	6	7	8	9	2	1	2	3	4	5	6	7	8	9	3	1
RestrictType									SubObject																							
																	R	est	rict	ion	(v	aria	ble	:)								
																																_

RestrictType (1 byte): Unsigned 8-bit integer. This value indicates the type of restriction and MUST be set to "0x09".

SubObject (4 byte): Unsigned 32-bit integer. This value is a **PropertyTag** that designates the target of the subrestriction **Restriction.** Only two values are supported:

PidTagMessageRecipients

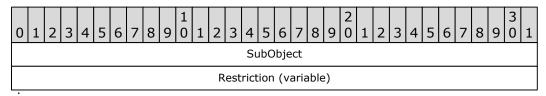
Apply the subrestriction to a message's recipiens.

PidTagMessageAttachments

Apply the subrestriction to a message's attachments.

Restriction (variable): A **restriction** structure. This subrestriction is applied to the rows of the subobject.

2.14.10.2SubRestriction r



SubObject (4 bytes): Encodes the **SubObject** field of the **SubObjectRestriction** structure. For more details, see section 2.14.10.1.

Restriction (variable size): Encodes the **Restriction** field of the **SubObjectRestriction** structure. For more details, see section 2.14.10.1.

2.14.11 CommentRestriction

The **CommentRestriction** structure describes a comment restriction, which is used to annotate a restriction.

0	1	2	3	4	5	6	7	8	9	1 0	1	2	3	4	5	6	7	8	9	2 0	1	2	3	4	5	6	7	8	9	3	1
		Res	stric	ctT	ype	:		٦	TaggedValuesCount					TaggedValues (variable)																	
	Res	stri	ctic	nP	res	ent			Restriction (variable)																						

RestrictType (1 byte): Unsigned 8-bit integer. This value indicates the type of restriction and MUST be set to "0x0A".

TagggedValuesCount (1 byte): Unsigned 8-bit integer. This value specifies how many **TaggedValue** structures are present in **TaggedValues**.

TaggedValues (variable): Array of **TaggedPropertyValue** (see section 2.13.4) structures. This field MUST contain **TaggedValuesCount** structures. The **TaggedPropertyValue** structures MUST NOT include any multi-valued properties.

RestrictionPresent (1 byte): Unsigned 8-bit integer. This field MUST contain either **TRUE** ("0x01") or **FALSE** ("0x00"). A **TRUE** value means that the **Restriction** field is present, while a **FALSE** value indicates the **Restriction** field is not present.

Restriction (variable): A **restriction** structure. This field is only present if **RestrictionPresent** is **TRUE**.

Clients MAY use a **CommentRestriction** structure to save associated comments together with a restriction they pertain to. The comments are formatted as an arbitrary array of **TaggedPropValue** structures, and servers MUST store and retrieve this information for the client. If the **Restriction** field is present, servers MUST evaluate it; if it is not present, then the **CommentRestriction** node will effectively evaluate as **TRUE**. In either case, the comments themselves have no effect on the evaluation of the restriction.

One scenario for using a **CommentRestriction** is when a restriction includes named properties. A client could store the property names corresponding to the **PropertyIds** in the comment area, so that if the restriction were later applied to a folder with a different mapping of names to **PropertyIds**, the names could be remapped to new **PropertyIds** that are valid for that folder.

2.14.12 CountRestriction

A **CountRestriction** structure limits the number of matches that SHOULD be returned from its subrestriction.

0	1	2	3	4	5	6	7	8	9	1 0	1	2	3	4	5	6	7	8	9	2	1	2	3	4	5	6	7	8	9	3	1
		Res	stric	ctT	ype														Cou	unt											
																Sut	Re	stri	ctic	on ((va	riat	ole)								

RestrictType (1 byte): Unsigned 8-bit integer. This value indicates the type of restriction and MUST be set to "0x0B".

Count (4 bytes): Unsigned 32-bit integer. This value specifies the limit on the number of matches to be returned when **SubRestriction** is evaluated.

SubRestriction (variable): A **restriction** structure. This field specifies the restriction to be limited.

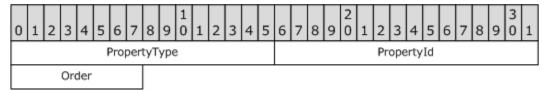
2.15 Sorting

Table sorting is performed by sending a **RopSortTable** operation to the server. The sort key is specified using a **SortOrderSet** structure. The **SortOrder** structure is part of a **SortOrderSet**. The format of these two structures is specified in the subsections which follow.

2.15.1 SortOrder

The **SortOrder** structure describes one column that is part of a sort key for sorting rows of a table. It gives both the column and the direction of the sort.

SortOrder structures are typically combined into a **SortOrderSet** structure to describe multiple sort keys and directions in a **RopSortTable** request.



PropertyType (bits 0-15): Identifies the data type of the column to sort on. If the property is multi-valued, for example, the **MultivalueFlag** bit ("0x1000") is set in the **PropertyType**, then clients MUST also set the **MultivalueInstance** bit to "0x2000". In this case the server MUST generate one row for each individual value of a multivalued column, and sort the table by individual values of that column.

PropertyId (bits 16-31): Identifies the column to sort on.

Order (1 byte): MUST be one of the following values.

Order name	Order value	Description
------------	----------------	-------------

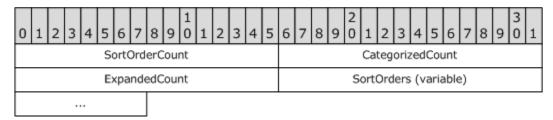
Order name	Order value	Description
Ascending	0x00	Sort by this column in ascending order.
Descending	0x01	Sort by this column in descending order.
MaximumCategory	0x04	Indicates this is an aggregated column in a categorized sort, whose maximum value (within the group of items with the same value of the previous category) is to be used as the sort key for the entire group.

If the MultivalueFlag bit is set, then the MultivalueInstance bit MUST also be set, and if the MultivalueInstance bit is set, then the MultivalueFlag bit MUST also be set. In other words, it is not possible to sort on all values of a multivalued column; one row per value MUST be generated and individual values used in the sort.

The **MaximumCategory** bit causes groups of messages in a categorized sort to be ordered by the maximum value of a column across an entire group. For example, a conversation view is grouped by **PidTagConversationTopic**; groups are sorted by the group's most recent (maximum) **PidTagMessageDeliveryTime** value, and within each group messages are sorted by **PidTagConversationIndex**.

2.15.2 SortOrderSet

The **SortOrderSet** structure describes a sort key consisting of one or more columns.



SortOrderCount (2 bytes): Unsigned 16-bit integer. This value specifies how many **SortOrder** structures are present in **SortOrders**.

CategorizedCount (2 bytes): Unsigned 16-bit integer. This value specifies that the first CategorizedCount columns SHOULD be categorized. This value MUST be in the range "0" to SortOrderCount.

ExpandedCount (2 bytes): Unsigned 16-bit integer. This value specifies that the first **ExpandedCount** of the categorized columns SHOULD start in an expanded state, where all

of the rows that apply to the category are visible in the table view. This value MUST be in the range "0" to **CategorizedCount**.

SortOrders (variable): Array of **SortOrder** structures. This field MUST contain **SortOrderCount** structures. At most one of the structures can specify a multi-valued property.

3 Structure Examples

This section provides two examples of how some of these structures would appear as a stream of bytes.

3.1 Restriction Example

The following restriction, described in high level terms, could be used to search for items with reminders set on them.

A restriction of the type **AndRestriction** with the following two sub-clauses:

- 1. A restriction of type **AndRestriction**, with the following eight sub-clauses:
 - A restriction of type PropertyRestriction with a relop value of RelationalOperatorNotEqual, comparing the value of PidTagParentEntryId property with the PidTagEntryId of the Deleted Items special folder (see [MS-OXOSFLD])
 - A restriction of type PropertyRestriction with a relop value of RelationalOperatorNotEqual, comparing the value of PidTagParentEntryId property with the PidTagEntryId of the Junk Mail special folder (see [MS-OXOSFLD])
 - A restriction of type PropertyRestriction with a relop value of RelationalOperatorNotEqual, comparing the value of PidTagParentEntryId property with the PidTagEntryId of the Drafts special folder (see [MS-OXOSFLD])
 - A restriction of type PropertyRestriction with a relop value of RelationalOperatorNotEqual, comparing the value of PidTagParentEntryId property with the PidTagEntryId of the Outbox special folder (see [MS-OXOSFLD])
 - 4. A restriction of type **PropertyRestriction** with a **relop** value of **RelationalOperatorNotEqual**, comparing the value of **PidTagParentEntryId** property with the **PidTagEntryId** of the Conflicts special folder (see [MS-OXOSFLD])
 - 5. A restriction of type **PropertyRestriction** with a **relop** value of **RelationalOperatorNotEqual**, comparing the value of

- **PidTagParentEntryId** property with the **PidTagEntryId** of the Local Failures special folder (see [MS-OXOSFLD])
- A restriction of type PropertyRestriction with a relop value of RelationalOperatorNotEqual, comparing the value of PidTagParentEntryId property with the PidTagEntryId of the Server Failures special folder (see [MS-OXOSFLD])
- 7. A restriction of type **PropertyRestriction** with a **relop** value of **RelationalOperatorNotEqual**, comparing the value of **PidTagParentEntryId** property with the **PidTagEntryId** of the Sync Issues special folder (see [MS-OXOSFLD])
- 2. A restriction of type **AndRestriction**, with the following three sub-clauses:
 - 1. A restriction of type **NotRestriction**, with the following sub-clause:
 - 1. A Restriction of type **AndRestriction**, with the following two sub-clauses:
 - 1. A Restriction of type **ExistRestriction** that specifies the **PidTagMessageClass** property.
 - A Restriction of type ContentRestriction with a FuzzyLevel of FL_PREFIX, comparing the value of PidTagMessageClass property to the string value "IPM.Schedule"
 - 2. A restriction of type **BitMaskRestriction** with a **BitmapRelOp** value of BMR_EQZ that compares the value of the **PidTagMessageFlags** property to the ULONG value MSGFLAG SUBMIT
 - 3. A restriction of type **OrRestriction**, with the following two subclauses:
 - A restriction of type PropertyRestriction with relop RelationalOperatorEqual, comparing the value of PidLidReminderSet property to the Boolean value "1"
 - 2. A restriction of type **AndRestriction**, with the following two sub-clauses:
 - 1. A Restriction of type **ExistRestriction** that specifies the **PidLidRecurring** property.
 - 2. A Restriction of type **PropertyRestriction** with **relop RelationalOperatorEqual**, comparing the value of **PidLidRecurring** property to the Boolean value "1".

The following describes how this corresponds to a byte stream that is passed between the client and server.

Before formatting this data structure to send to the server, the client would need to send a **RopGetPropertyIdsFromNames** request to the server to map the two named properties **PidLidReminderSet** and **PidLidRecurring** to actual property ids.

Bytes	Field	Meaning
00	RestrictType	AndRestriction
02 00	RestrictCount	2
00	RestrictType	AndRestriction
08 00	RestrictCount	8
04	RestrictType	PropertyRestriction
05	RelOp	RelationalOperatorNo tEqual
20 10 09 0E	PropTag	PidTagParentEntryId
0E 02	ByteCount	46
00 00 00 00	EntryId Flags	MUST be zero
EE C1 BD 78 61 11 D0 11 91 7B 00 00 00 00 00 01	EntryId Provider UID	UID for Mailbox store
01 00	EntryId Folder Type	eitLTPrivateFolder
(16 byte guid specific to database)	EntryId Message Database GUID	UID identifies database where folder was originally created
(6 bytes identifying Deleted Items folder)	EntryId Global Counter	UID identifies specific folder within database
00 00	EntryId Pad	MUST be zero

es	Field	Meaning
04	RestrictType	PropertyRestriction
05	RelOp	RelationalOperatorNo tEqual
20 10 09 0E	PropTag	PidTagParentEntryId
0E 02	ByteCount	46
00 00 00 00	EntryId Flags	MUST be zero
EE C1 BD 78 61 11 D0 11 91 7B 00 00 00 00 00 01	EntryId Provider UID	UID for Mailbox store
01 00	EntryId Folder Type	eitLTPrivateFolder
(16 byte guid specific to database)	EntryId Message Database GUID	UID identifies database where folder was originally created
(6 bytes identifying Junk Mail folder)	EntryId Global Counter	UID identifies specific folder within database
00 00	EntryId Pad	MUST be zero
04	RestrictType	PropertyRestriction
05	RelOp	RelationalOperatorNo tEqual
20 10 09 0E	PropTag	PidTagParentEntryId
0E 02	ByteCount	46
00 00 00 00	EntryId Flags	MUST be zero
EE C1 BD 78 61 11 D0 11 91 7B 00 00 00 00 00 01	EntryId Provider UID	UID for Mailbox store
01 00	EntryId Folder	eitLTPrivateFolder

tes	Field	Meaning
	Туре	
(16 byte guid specific to database)	EntryId Message Database GUID	UID identifies database where folder was originally created
(6 bytes identifying Drafts folder)	EntryId Global Counter	UID identifies specific folder within database
00 00	EntryId Pad	MUST be zero
04	RestrictType	PropertyRestriction
05	RelOp	RelationalOperatorN tEqual
20 10 09 0E	PropTag	PidTagParentEntryIo
0E 02	ByteCount	46
00 00 00 00	EntryId Flags	MUST be zero
EE C1 BD 78 61 11 D0 11 91 7B 00 00 00 00 00 00 01	EntryId Provider UID	UID for Mailbox store
01 00	EntryId Folder Type	eitLTPrivateFolder
(16 byte guid specific to database)	EntryId Message Database GUID	UID identifies database where folder was originally created
(6 bytes identifying Outbox folder)	Entryld Global Counter	UID identifies specific folder within database
00 00	EntryId Pad	MUST be zero
04	RestrictType	PropertyRestriction
05	RelOp	RelationalOperatorN tEqual

Byt	es	Field	Meaning
	20 10 09 0E	PropTag	PidTagParentEntryId
	0E 02	ByteCount	46
	00 00 00 00	EntryId Flags	MUST be zero
	EE C1 BD 78 61 11 D0 11 91 7B 00 00 00 00 00 01	EntryId Provider UID	UID for Mailbox store
	01 00	EntryId Folder Type	eitLTPrivateFolder
	(16 byte guid specific to database)	EntryId Message Database GUID	UID identifies database where folder was originally created
	(6 bytes identifying Conflicts folder)	EntryId Global Counter	UID identifies specific folder within database
	00 00	EntryId Pad	MUST be zero
	04	RestrictType	PropertyRestriction
	05	RelOp	RelationalOperatorNo tEqual
	20 10 09 0E	PropTag	PidTagParentEntryId
	0E 02	Byte Count	46
	00 00 00 00	EntryId Flags	MUST be zero
	EE C1 BD 78 61 11 D0 11 91 7B 00 00 00 00 00 01	EntryId Provider UID	UID for Mailbox store
	01 00	EntryId Folder Type	eitLTPrivateFolder
	(16 byte guid specific to database)	EntryId Message Database GUID	UID identifies database where folder was originally created

es	Field	Meaning
(6 bytes identifying Local Failures folder)	EntryId Global Counter	UID identifies specific folder within database
00 00	EntryId Pad	MUST be zero
04	RestrictType	PropertyRestriction
05	RelOp	RelationalOperatorNo tEqual
20 10 09 0E	PropTag	PidTagParentEntryId
0E 02	Byte Count	46
00 00 00 00	EntryId Flags	MUST be zero
EE C1 BD 78 61 11 D0 11 91 7B 00 00 00 00 00 01	EntryId Provider UID	UID for Mailbox store
01 00	Entryld Folder Type	eitLTPrivateFolder
(16 byte guid specific to database)	EntryId Message Database GUID	UID identifies database where folder was originally created
(6 bytes identifying Server Failures folder)	EntryId Global Counter	UID identifies specific folder within database
00 00	EntryId Pad	MUST be zero
04	RestrictType	PropertyRestriction
05	RelOp	RelationalOperatorN otEqual
20 10 09 0E	PropTag	PidTagParentEntryId
0E 02	Byte Count	46
00 00 00 00	EntryId Flags	MUST be zero

Bytes	Field	Meaning
EE C1 BD 78 61 11 D0 11 91 7B 00 00 00 00 00 01	EntryId Provider UID	UID for Mailbox store
01 00	EntryId Folder Type	eitLTPrivateFolder
(16 byte guid specific to database)	EntryId Message Database GUID	UID identifies database where folder was originally created
(6 bytes identifying Sync Issues folder)	EntryId Global Counter	UID identifies specific folder within database
00 00	EntryId Pad	MUST be zero
00	RestrictType	AndRestriction
03 00	RestrictCount	3
02	RestrictType	NotRestriction
00	RestrictType	AndRestriction
02 00	RestrictCount	2
08	RestrictType	ExistRestriction
1F 00 1A 00	PropTag	PidTagMessageClass
03	RestrictType	ContentRestriction
02 00	FuzzyLevelLow	FL_PREFIX
00 00	FuzzyLevelHig h	
1F 00 1A 00	PropertyTag	PidTagMessageClass
49 00 50 00 4D 00 2E 00 53 00 63 00 68 00 65 00 64 00 75 00 6C 00 65 00 00 00	PropValue	"IPM.Schedule"

Bytes	Field	Meaning			
06	RestrictType	BitMaskRestriction			
00	BitmapRelOp	BMR_EQZ			
03 00 07 0E	PropTag	PidTagMessageFlags			
04 00 00 00	Mask	MSGFLAG_SUBMIT			
01	RestrictType	OrRestriction			
02 00	RestrictCount	2			
04	RestrictType	PropertyRestriction			
04	RelOp	RelationalOperatorEq ual			
0B 00 + (2 byte mapped prop id)	PropTag	PidLidReminderSet			
01	PropValue	TRUE			
00	RestrictType	AndRestriction			
02 00	RestrictCount	2			
08	RestrictType	ExistRestriction			
0B 00 + (2 byte mapped prop ic	PropTag	PidLidRecurring			
04	RestrictType	PropertyRestriction			
04	RelOp	RelationalOperatorEq ual			
0B 00 + (2 byte mapped prop ic	l) PropTag	PidLidRecurring			
01	PropValue	TRUE			

3.2 PropertyRow Example

In this example, the client sends **RopGetPropertiesSpecific** to the server requesting the properties from an open **Message object**:

Hexadecimal value	Property ID	Property type
0E070003	PidTagMessageFlags	PtypInteger32
00370001	PidTagSubject	PtypUnspecified
1000001F	PidTagBody	PtypString

Additional assumptions used in this example:

- This message had been sent to this mailbox from a different user.
- The message contained an attachment.
- The message had been already read by the user but had not been modified.
- The subject of this message is "Hello".
- The body of the message is so large that the server requires the client to stream the body to the client.

Under these conditions, the PropertyRow data returned from the server would use the FlaggedPropertyRow structure variant (see section 2.13.5) to return the data from **RopGetPropertiesSpecific** with the following data:

Bytes	Field	Meaning
01	Flag for PropertyRow	There were either errors retrieving values or some values were not returned
00	Flag for FlaggedPropertyValue (see section 2.13.5)	The value for this property is returned
13 00 00 00	PtypInteger32 PropertyValue	MSGFLAG_READ MSGFLAG_UMODIFIED MSGFLAG_HASATTACH
1F 00	PropertyType for FlaggedPropertyValue WithType (see section 2.13.6)	PtypString

Bytes	Field	Meaning
00	Flag for FlaggedPropertyValue WithType	PropertyRestriction
48 00 65 00 6C 00 6C 00 6F 00 00 00	String PropertyValue	"Hello"
0A	Flag for FlaggedPropertyValue	The value for this property was not returned. RopOpenStream can be used to obtain the property value.
0E 00 07 80	32-bit SCODE	NotEnoughMemory error (see section 2.4)

4 Security Considerations

There are no special security considerations for this protocol over and above those specified in [MS-OXCRPC].

5 Appendix A: Office/Exchange Behavior

The information in this specification is applicable to the following versions of Office/Exchange:

- Office 2003 with Service Pack 3 applied
- Exchange 2003 with Service Pack 2 applied
- Office 2007 with Service Pack 1 applied
- Exchange 2007 with Service Pack 1 applied

Exceptions, if any, are noted below. Unless otherwise specified, any statement of optional behavior in this specification prescribed using the terms SHOULD or SHOULD NOT implies Office/Exchange behavior in accordance with the SHOULD or SHOULD NOT prescription. Unless otherwise specified, the term MAY implies Office/Exchange does not follow the prescription.

<1> Section 2.2.2: Exchange 2007 (all versions) does not support the obsolete NNTP newsgroup folder entry ID.

- <2> Section 2.2.4.3: Outlook 2003 SP3 and Outlook 2007 SP1 sometime leave 3 extra bytes not filled at the end of the Contact Address Entryld structure; in other words, the sum of all fields specified in this protocol can be 3 bytes less than the count of bytes of the entire Entryld. The value extra 3 bytes has no meaning to either the server or the client.
- <3> Section 2.2.4.4: Outlook 2003 SP3 and Outlook 2007 SP1 sometimes leaves 3 extra bytes not filled at the end of the Personal Distribution List Entryld structure; in other words, the sum of all fields specified in this protocol can be 3 bytes less than the count of bytes of the entire Entryld. The value extra 3 bytes has no meaning to either the server or the client.

Index

Address lists, 9 Applicability statement, 9 EntryId and related types, 10 EntryId lists, 24 Error codes, 25 Flat UID, 53 Glossary, 7 Informative references, 8 Introduction, 7 Normative references, 7 Notifications, 53 Office/Exchange behavior, 122 Property values, 81 PropertyName, 72 PropertyProblem, 73 PropertyProblemArray, 74 PropertyRow example, 120 PropertyRows, 74 PropertyTag, PropertyId, 80 PropertyTagArray, 80 References, 7 Informative references, 8 Normative references, 7 Relationship to protocols and other structures, 9 Restriction example, 112 Restrictions, 90 Security considerations, 122 Sorting, 110 Structure examples, 112 PropertyRow example, 120 Restriction example, 112 Structure Overview, 8 Structures, 9 Address Lists, 9 EntryId and related types, 10 EntryId lists, 24 Error codes, 25 Flat UID, 53

Notifications, 53

Property values, 81
PropertyName, 72
PropertyProblem, 73
PropertyProblemArray, 74
PropertyRows, 74
PropertyTag, PropertyId, 80
PropertyTagArray, 80
Restrictions, 90
Sorting, 110
Structure example, 112
Vendor-extensible fields, 9
Versioning and localization, 9

Copyright © 2008 Microsoft Corporation. Release: Wednesday, September 3, 2008