[MS-OFFCRYPTO]: Office Document Cryptography Structure Specification

Intellectual Property Rights Notice for Open Specifications Documentation

- **Technical Documentation.** Microsoft publishes Open Specifications documentation for protocols, file formats, languages, standards as well as overviews of the interaction among each of these technologies.
- **Copyrights.** This documentation is covered by Microsoft copyrights. Regardless of any other terms that are contained in the terms of use for the Microsoft website that hosts this documentation, you may make copies of it in order to develop implementations of the technologies described in the Open Specifications and may distribute portions of it in your implementations using these technologies or your documentation as necessary to properly document the implementation. You may also distribute in your implementation, with or without modification, any schema, IDL's, or code samples that are included in the documentation. This permission also applies to any documents that are referenced in the Open Specifications.
- No Trade Secrets. Microsoft does not claim any trade secret rights in this documentation.
- Patents. Microsoft has patents that may cover your implementations of the technologies described in the Open Specifications. Neither this notice nor Microsoft's delivery of the documentation grants any licenses under those or any other Microsoft patents. However, a given Open Specification may be covered by Microsoft Open Specification Promise or the Community Promise. If you would prefer a written license, or if the technologies described in the Open Specifications are not covered by the Open Specifications Promise or Community Promise, as applicable, patent licenses are available by contacting ipla@microsoft.com.
- **Trademarks.** The names of companies and products contained in this documentation may be covered by trademarks or similar intellectual property rights. This notice does not grant any licenses under those rights.
- **Fictitious Names.** The example companies, organizations, products, domain names, e-mail addresses, logos, people, places, and events depicted in this documentation are fictitious. No association with any real company, organization, product, domain name, email address, logo, person, place, or event is intended or should be inferred.

Reservation of Rights. All other rights are reserved, and this notice does not grant any rights other than specifically described above, whether by implication, estoppel, or otherwise.

Tools. The Open Specifications do not require the use of Microsoft programming tools or programming environments in order for you to develop an implementation. If you have access to Microsoft programming tools and environments you are free to take advantage of them. Certain Open Specifications are intended for use in conjunction with publicly available standard specifications and network programming art, and assumes that the reader either is familiar with the aforementioned material or has immediate access to it.

Revision Summary

Date	Revision History	Revision Class	Comments
04/04/2008	0.1		Initial Availability
06/27/2008	1.0	Major	Revised and edited the technical content
10/06/2008	1.01	Editorial	Revised and edited the technical content
12/12/2008	1.02	Editorial	Revised and edited the technical content
03/18/2009	1.03	Editorial	Revised and edited the technical content
07/13/2009	1.04	Major	Revised and edited the technical content
08/28/2009	1.05	Major	Updated and revised the technical content
11/06/2009	1.06	Editorial	Revised and edited the technical content
02/19/2010	2.0	Editorial	Revised and edited the technical content
03/31/2010	2.01	Editorial	Revised and edited the technical content
04/30/2010	2.02	Editorial	Revised and edited the technical content
06/07/2010	2.03	Editorial	Revised and edited the technical content
06/29/2010	2.04	Editorial	Changed language and formatting in the technical content.
07/23/2010	2.05	Minor	Clarified the meaning of the technical content.
09/27/2010	2.05	No change	No changes to the meaning, language, or formatting of the technical content.
11/15/2010	2.05	No change	No changes to the meaning, language, or formatting of the technical content.
12/17/2010	2.05	No change	No changes to the meaning, language, or formatting of the technical content.
03/18/2011	2.05	No change	No changes to the meaning, language, or formatting of the technical content.
06/10/2011	2.05	No change	No changes to the meaning, language, or formatting of the technical content.
01/20/2012	2.6	Minor	Clarified the meaning of the technical content.
04/11/2012	2.6	No change	No changes to the meaning, language, or formatting of the technical content.
07/16/2012	2.7	Minor	Clarified the meaning of the technical content.
10/08/2012	2.8	Minor	Clarified the meaning of the technical content.

Table of Contents

1 Introduction	
1.1 Glossary	
1.2 References	
1.2.1 Normative References	8
1.2.2 Informative References	. 10
1.3 Overview	. 10
1.3.1 Data Spaces	. 10
1.3.2 Information Rights Management Data Space	. 11
1.3.3 Encryption	
1.3.3.1 XOR Obfuscation	
1.3.3.2 40-bit RC4 Encryption	
1.3.3.3 CryptoAPI RC4 Encryption	
1.3.3.4 ECMA-376 Document Encryption	
1.3.4 Write Protection	
1.3.5 Digital Signatures	
1.3.6 Byte Ordering	
1.3.7 String Encoding	
1.3.8 OLE Compound File Path Encoding	
1.3.9 Pseudocode Standard Objects	
1.3.9.1 Array	
1.3.9.2 String	
1.3.9.3 Storage	
1.3.9.4 Stream	
1.4 Relationship to Protocols and Other Structures	
1.5 Applicability Statement	
1.5.1 Data Spaces	
1.5.2 Information Rights Management Data Space	16
1.5.3 Encryption	
1.6 Versioning and Localization	
1.7 Vendor-Extensible Fields	
1.7 Vendor Extensible Ficias	. 10
2 Structures	. 17
2.1 Data Spaces	
2.1.1 File	
2.1.2 Length-Prefixed Padded Unicode String (UNICODE-LP-P4)	
2.1.3 Length-Prefixed UTF-8 String (UTF-8-LP-P4)	
2.1.4 Version	
2.1.5 DataSpaceVersionInfo	
2.1.6 DataSpaceMap	
2.1.6.1 DataSpaceMapEntry Structure	
2.1.6.2 DataSpaceReferenceComponent Structure	
2.1.7 DataSpaceDefinition	
2.1.8 TransformInfoHeader	
2.1.9 EncryptionTransformInfo	
2.2 Information Rights Management Data Space	
2.2.1 \0x06DataSpaces\DataSpaceMap Stream	
2.2.2 \0x06DataSpaces\DataSpaceInfo Storage	
2.2.3 \0x06DataSpaces\TransformInfo Storage for Office Binary Documents	
2.2.4 \0x06DataSpaces\TransformInfo Storage for ECMA-376 Documents	
2.2.5 ExtensibilityHeader	
2.2.3 Extensibility reduct	. 4/

2 2 4 7 7 7 7 7 7		~-
	ransformInfo	
	er License Stream	
	ID	
	rLicenseHeader	
	ted Content Stream	
	Content Stream	
	ionHeaderFlags	
	ionHeader	
	ionVerifier	
	776 Document Encryption	
	06DataSpaces\DataSpaceMap Stream	
	06DataSpaces\DataSpaceInfo Storage	
	06DataSpaces\TransformInfo Storage	
	cryptedPackage Stream	
	cryptionInfo Stream (Standard Encryption)	
	cryptionInfo Stream (Extensible Encryption)	
	AA-376 Document Encryption Key Generation (Standard Encryption)	
	sword Verifier Generation (Standard Encryption)	
	sword Verification (Standard Encryption)	
	ncryptionInfo Stream (Agile Encryption)	
2.3.4.11 En	cryption Key Generation (Agile Encryption)	47
2.3.4.12 In	itialization Vector Generation (Agile Encryption)	48
	sswordKeyEncryptor Generation (Agile Encryption)	
	staIntegrity Generation (Agile Encryption)	
	ata Encryption (Agile Encryption)	
	inary Document RC4 CryptoAPI Encryption	
	CryptoAPI Encryption Header	
	CryptoAPI Encryption Key Generation	
	CryptoAPI EncryptedStreamDescriptor Structure	
	CryptoAPI Encrypted Summary Stream	
	sword Verifier Generation	
	sword Verification	
	inary Document RC4 Encryption	
	Fincryption Header	
	ryption Key Derivation	
	sword Verifier Generation	
	sword Verification	
	fuscation	
	ary Document Password Verifier Derivation Method 1	
	ary Document XOR Array Initialization Method 1	
2.3.7.3 Bina	ary Document XOR Data Transformation Method 1	61
	ary Document Password Verifier Derivation Method 2	
	ary Document XOR Array Initialization Method 2	
	ary Document XOR Data Transformation Method 2	
	sword Verification	
	Nrite Protection	
2.4.1 ECMA-3	76 Document Write Protection	64
	Document Write Protection	
	ary Document Write Protection Method 1	
	ary Document Write Protection Method 2	
2.4.2.3 Bina	ary Document Write Protection Method 3	64
2.4.2.4 ISO	Write Protection Method	65

	2.5 Binary Document Digital Signatures	. 66
	2.5.1 CryptoAPI Digital Signature Structures and Streams	. 66
	2.5.1.1 TimeEncoding Structure	
	2.5.1.2 CryptoAPI Digital Signature CertificateInfo Structure	
	2.5.1.3 CryptoAPI Digital Signature Structure	
	2.5.1.4 \signatures Stream	
	2.5.1.5 CryptoAPI Digital Signature Generation	
	2.5.2 Xmldsig Digital Signature Elements	
	2.5.2.1 SignedInfo Element	
	2.5.2.2 SignatureValue Element	
	2.5.2.3 KeyInfo Element	
	2.5.2.4 idPackageObject Object Element	
	2.5.2.5 idOfficeObject Object Element	
	2.5.2.6 XAdES Elements	
	2.5.3 _xmlsignatures Storage	. 77
3	Structure Examples	. 78
	3.1 Version Stream	
	3.2 DataSpaceMap Stream	
	3.2.1 DataSpaceMapEntry Structure	
	3.3 DRMEncryptedDataSpace Stream	
	3.4 0x06Primary Stream	. 82
	3.5 EUL-ETRHA1143ZLUDD412YTI3M5CTZ Stream	. 83
	3.5.1 EndUserLicenseHeader Structure	. 84
	3.5.2 Certificate Chain	
	3.6 EncryptionHeader Structure	
	3.7 EncryptionVerifier Structure	
	3.8 \EncryptionInfo Stream	
	3.9 \EncryptionInfo Stream (Third-Party Extensible Encryption)	
	3.10 Office Binary Document RC4 Encryption	
	3.10.1 Encryption Header	
	3.11 PasswordKeyEncryptor (Agile Encryption)	. 91
4	Security	96
	4.1 Security Considerations for Implementers	
	4.1.1 Data Spaces	
	4.1.2 Information Rights Management	
	4.1.3 Encryption	. 96
	4.1.3.1 ECMA-376 Document Encryption	
	4.1.3.2 Office Binary Document RC4 CryptoAPI Encryption	. 96
	4.1.3.3 Office Binary Document RC4 Encryption	. 97
	4.1.3.4 XOR Obfuscation	. 97
	4.1.4 Document Write Protection	
	4.1.5 Binary Document Digital Signatures	
	4.2 Index of Security Fields	. 98
5	Appendix A: Product Behavior	.99
6	Change Tracking	יחו
U	Change Tracking	LU/
7	Index 1	ه ۱

1 Introduction

The Office Document Cryptography Structure is relevant to documents that have Information Rights Management (IRM) policies, document encryption, or signing and write protection applied. More specifically, this file format describes the following:

- A structure that acts as a generic mechanism for storing data that has been transformed along with information about that data.
- A structure for storing rights management policies that have been applied to a particular document.
- Encryption, signing, and write protection structures.

Sections 1.7 and 2 of this specification are normative and can contain the terms MAY, SHOULD, MUST, MUST NOT, and SHOULD NOT as defined in RFC 2119. All other sections and examples in this specification are informative.

1.1 Glossary

The following terms are defined in [MS-GLOS]:

ASCII base64 certificate certificate chain Component Object Model (COM) **Coordinated Universal Time (UTC)** Cryptographic Application Programming Interface (CAPI) or CryptoAPI cryptographic service provider (CSP) **Data Encryption Standard (DES)** Distinguished Encoding Rules (DER) encryption key **GUID** Hash-based Message Authentication Code (HMAC) language code identifier (LCID) little-endian RC4 salt Unicode UTF-8 X.509

The following terms are defined in [MS-OFCGLOS]:

Advanced Encryption Standard (AES)
block cipher
cipher block chaining (CBC)
data space reader
data space updater
data space writer
Information Rights Management (IRM)
MD5
OLE compound file
protected content

SHA-1 storage stream transform Uniform Resource Identifier (URI) Uniform Resource Locator (URL) XOR obfuscation

The following terms are specific to this document:

data space: A series of transforms that operate on original document content in a specific order. The first transform in a data space takes untransformed data as input and passes the transformed output to the next transform. The last transform in the data space produces data that is stored in the compound file. When the process is reversed, each transform in the data space is applied in reverse order to return the data to its original state.

electronic codebook (ECB): A block cipher mode that does not use feedback and encrypts each block individually. Blocks of identical plaintext, either in the same message or in a different message that is encrypted with the same key, are transformed into identical ciphertext blocks. Initialization vectors cannot be used.

MAY, SHOULD, MUST, SHOULD NOT, MUST NOT: These terms (in all caps) are used as described in [RFC2119]]. All statements of optional behavior use either MAY, SHOULD, or SHOULD NOT.

1.2 References

References to Microsoft Open Specifications documentation do not include a publishing year because links are to the latest version of the technical documents, which are updated frequently. References to other documents include a publishing year when one is available.

1.2.1 Normative References

We conduct frequent surveys of the normative references to assure their continued availability. If you have any issue with finding a normative reference, please contact dochelp@microsoft.com. We will assist you in finding the relevant information. Please check the archive site, http://msdn2.microsoft.com/en-us/library/E4BD6494-06AD-4aed-9823-445E921C9624, as an additional source.

[BCMO800-38A] National Institute of Standards and Technology, "Recommendation for Block Cipher Modes of Operation: Methods and Techniques", NIST Special Publication 800-38A, December 2001, http://csrc.nist.gov/publications/nistpubs/800-38a/sp800-38a.pdf

[Can-XML-1.0] Boyer, J., "Canonical XML Version 1.0", W3C Recommendation, March 2001, http://www.w3.org/TR/2001/REC-xml-c14n-20010315

[DRAFT-DESX] Simpson, W.A. and Baldwin R., "The ESP DES-XEX3-CBC Transform", July 1997, http://tools.ietf.org/html/draft-ietf-ipsec-ciph-desx-00

[ECMA-376] ECMA International, "Office Open XML File Formats", 1st Edition, ECMA-376, December 2006, http://www.ecma-international.org/publications/standards/Ecma-376.htm

[ISO/IEC 10118] International Organization for Standardization, "Hash-functions -- Part 3: Dedicated hash-functions", March 2004,

http://www.iso.org/iso/iso catalogue/catalogue tc/catalogue detail.htm?csnumber=39876

[ITUX680-1994] ITU-T, "Information Technology—Abstract Syntax Notation One (ASN.1): Specification of Basic Notation", ITU-T Recommendation X.680, July 1994, http://www.itu.int/rec/T-REC-X.680-199407-S/en

[MS-CFB] Microsoft Corporation, "Compound File Binary File Format".

[MS-DOC] Microsoft Corporation, "Word Binary File Format (.doc) Structure Specification".

[MS-DTYP] Microsoft Corporation, "Windows Data Types".

[MS-OSHARED] Microsoft Corporation, "Office Common Data Types and Objects Structure Specification".

[MS-PPT] Microsoft Corporation, "PowerPoint Binary File Format (.ppt) Structure Specification".

[MS-RMPR] Microsoft Corporation, "Rights Management Services (RMS): Client-to-Server Protocol Specification".

[MS-UCODEREF] Microsoft Corporation, "Windows Protocols Unicode Reference".

[MS-XLS] Microsoft Corporation, "Excel Binary File Format (.xls) Structure Specification".

[MS-XLSB] Microsoft Corporation, "Excel Binary File Format (.xlsb) Structure Specification".

[RFC1319] Kaliski, B., "The MD2 Message-Digest Algorithm", RFC 1319, April 1992, http://www.ietf.org/rfc/1319.txt

[RFC1320] Rivest, R., "The MD4 Message-Digest Algorithm", RFC 1320, April 1992, http://www.ietf.org/rfc/1320.txt

[RFC1851] Karn, P., Metzger, P., and Simpson, W., "The ESP Triple DES Transform", RFC 1851, September 1995, http://www.rfc-editor.org/rfc/rfc1851.txt

[RFC2104] Krawczyk, H., Bellare, M., and Canetti, R., "HMAC: Keyed-Hashing for Message Authentication", RFC 2104, February 1997, http://www.ietf.org/rfc/rfc2104.txt

[RFC2119] Bradner, S., "Key words for use in RFCs to Indicate Requirement Levels", BCP 14, RFC 2119, March 1997, http://www.rfc-editor.org/rfc/rfc2119.txt

[RFC2268] Rivest, R., "A Description of the RC2(r) Encryption Algorithm", RFC 2268, March 1998, http://www.ietf.org/rfc/rfc2268.txt

[RFC2822] Resnick, P., Ed., "Internet Message Format", STD 11, RFC 2822, April 2001, http://www.ietf.org/rfc/rfc2822.txt

[RFC2898] Kaliski, B., "PKCS #5: Password-Based Cryptography Specification Version 2.0", RFC 2898, September 2000, http://www.rfc-editor.org/rfc/rfc2898.txt

[RFC3280] Housley, R., Polk, W., Ford, W., and Solo, D., "Internet X.509 Public Key Infrastructure Certificate and Certificate Revocation List (CRL) Profile", RFC 3280, April 2002, http://www.ietf.org/rfc/rfc3280.txt

[RFC3447] Jonsson, J., and Kaliski, B., "Public-Key Cryptography Standards (PKCS) #1: RSA Cryptography Specifications Version 2.1", RFC 3447, February 2003, http://www.ietf.org/rfc/rfc3447.txt

[RFC4634] Eastlake III, D., and Hansen, T., "US Secure Hash Algorithms (SHA and HMAC-SHA)", RFC 4634, July 2006, http://www.ietf.org/rfc4634.txt

[W3C-XSD] World Wide Web Consortium, "XML Schema Part 2: Datatypes Second Edition", October 2004, http://www.w3.org/TR/2004/REC-xmlschema-2-20041028

[XAdES] ETSI, "XML Advanced Electronic Signatures (XAdES)", ETSI TS 101 903 V1.3.2, http://uri.etsi.org/01903/v1.3.2/

[XMLDSig] Bartel, M., Boyer, J., Fox, B., et al., "XML-Signature Syntax and Processing", W3C Recommendation, February 2002, http://www.w3.org/TR/2002/REC-xmldsig-core-20020212/

1.2.2 Informative References

[ISO/IEC29500-1:2011] ISO/IEC, "Information Technology -- Document description and processing languages -- Office Open XML File Formats -- Part 1: Fundamentals and Markup Language Reference", ISO/IEC 29500-1:2011, 2011,

http://www.iso.org/iso/iso catalogue/catalogue tc/catalogue detail.htm?csnumber=59575

[MSDN-CAB] Microsoft Corporation, "Microsoft Cabinet SDK", March 1997, http://msdn.microsoft.com/en-us/library/ms974336.aspx

[MS-GLOS] Microsoft Corporation, "Windows Protocols Master Glossary".

[MS-OFCGLOS] Microsoft Corporation, "Microsoft Office Master Glossary".

1.3 Overview

1.3.1 Data Spaces

The data spaces structure describes a consistent method of storing content in **OLE compound files** that has been transformed in some way. The structure stores both the **protected content** and information about the **transforms** that have been applied to the content. By storing all of this information inside an OLE compound file, client software has all of the information required to read, write, or manipulate the content. A standard structure of **streams (1)** and **storages** allows various software components to interact with the data in a consistent manner.

The data spaces structure allows client applications to describe one or more arbitrary transforms. Each transform represents a single arbitrary operation to be performed on a set of storages or streams (1) in the original document content. One or more transforms can then be composited into a **data space** definition. Data space definitions can then be applied to arbitrary storages or streams (1) in the original document content in the data space map (section 2.1).

Because of the layers of indirection between transforms and document content, different transforms can be applied to different parts of the document content, and transforms can be composited in any order.

The following figure illustrates the relationships between the **DataSpaceMap** stream (1), the **DataSpaceInfo** storage, the **TransformInfo** storages, and the protected content. Note that other streams (1) and storages exist in this file format; this figure describes only the relationships between these storages and streams (1).

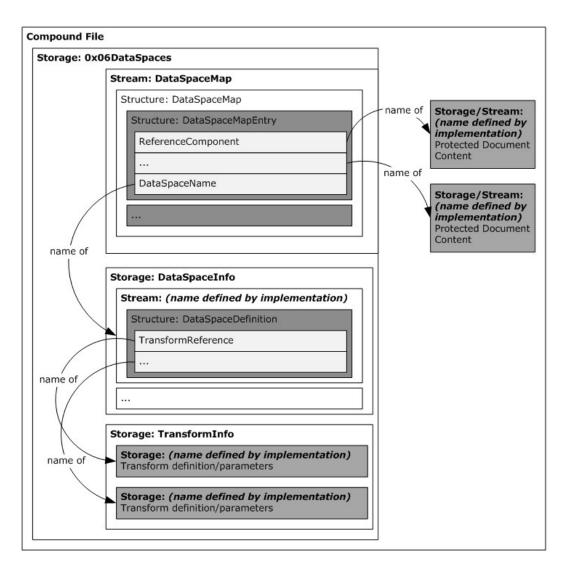


Figure 1: Relationships among the DataSpaceMap stream, the DataSpaceInfo storage, the TransformInfo storages, and the protected content

1.3.2 Information Rights Management Data Space

The Information Rights Management Data Space (IRMDS) structure is used to enforce a rights management policy applied to a document. The structure defines a transform that is used to encrypt document content, and it defines a second transform that can be used for certain document types to compress document content.

The original document content is transformed through encryption and placed in a storage not normally accessed by the application. When needed, the application uses the transforms defined in the document to decrypt the protected content.

This structure is an implementation of the data spaces structure. Therefore, implementing the structure implies storing document content in an OLE compound file.

Applications that implement this structure will typically store a second document in the OLE compound file called the *placeholder document*. The placeholder document is place into the streams (1) or storages normally identified by the application as containing document content, such that an application that does not detect the IRMDS structure will instead open the placeholder document.

Applications that implement this structure will typically try to follow the licensing limitations placed on a document. Typical licensing limitations include the right to view, print, edit, forward, or view rights data, as described in [MS-RMPR].

The following figure shows the specific storages, streams (1), structures, and relationships among them that are created when the IRMDS structure is used in an ECMA-376 document [ECMA-376].

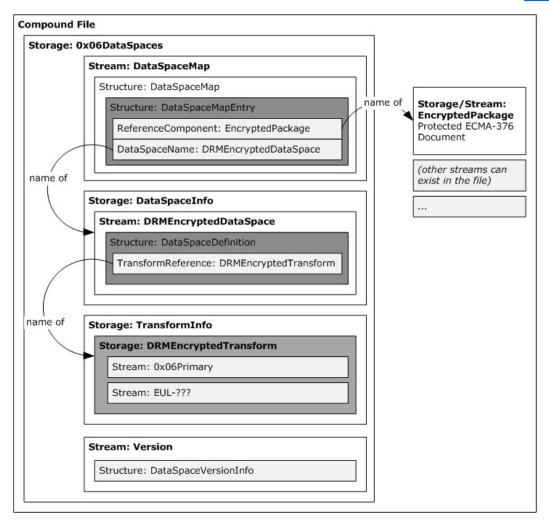


Figure 2: An ECMA-376 word processing document with the IRMDS structure applied

1.3.3 Encryption

Password-protected documents can be created by using one of four mechanisms:

XOR obfuscation.

- 40-bit **RC4** encryption.
- Cryptographic Application Programming Interface (CAPI) or CryptoAPI encryption.<1>
- ECMA-376 document encryption [ECMA-376], which can include one of three approaches:
 - •Standard encryption: This approach uses a binary EncryptionInfo structure. It uses Advanced Encryption Standard (AES) as an encryption algorithm and SHA-1 as a hashing algorithm.
 - •Agile encryption: This approach uses an XML EncryptionInfo structure. The encryption and hashing algorithms are specified in the structure and can be for any encryption supported on the host computer.
 - **Extensible encryption:** This approach uses an extensible mechanism to allow arbitrary cryptographic modules to be used.

1.3.3.1 XOR Obfuscation

XOR obfuscation is performed on portions of Office binary documents. The normal streams (1) contained within the document are modified in place. For more information about how an application can determine whether XOR obfuscation is being used and the placement of the password verifier see [MS-XLS] and [MS-DOC].

There are two methods for performing XOR obfuscation, known as Method 1 and Method 2. Method 1 specifies structures and procedures used by the Excel Binary File Format (.xls) Structure [MS-XLS], and Method 2 specifies structures and procedures used by the Word Binary File Format (.doc) Structure [MS-DOC].

1.3.3.2 40-bit RC4 Encryption

40-bit RC4 encryption is performed on portions of Office binary documents. For more information about how to determine whether 40-bit RC4 encryption is being used and the placement of the password verifier, see [MS-XLS] and [MS-DOC]. The same mechanisms for generating the password verifier, deriving the **encryption key**, and encrypting data are used for all file formats supporting 40-bit RC4 encryption.

1.3.3.3 CryptoAPI RC4 Encryption

CryptoAPI RC4 encryption is performed on portions of Office binary documents. The documents will contain a new stream (1) to contain encrypted information but can also encrypt other streams (1) in place. For more information about how to determine whether CryptoAPI RC4 encryption is being used and the placement of the password verifier, see [MS-XLS], [MS-DOC], and [MS-PPT]. The same mechanisms for generating the password verifier, storing data specifying the cryptography, deriving the encryption key, and encrypting data are used for all file formats supporting CryptoAPI RC4 encryption.

1.3.3.4 ECMA-376 Document Encryption

Encrypted ECMA-376 documents [ECMA-376] use the data spaces functionality (section $\underline{1.3.1}$) to contain the entire document as a single stream (1) in an OLE compound file. All ECMA-376 documents [ECMA-376] adhere to the approaches specified in this document and do not require knowledge of application-specific behavior to perform encryption operations. The overall approach is very similar to that used by IRMDS (section $\underline{1.3.2}$).

1.3.4 Write Protection

The application of password-based write protection for Office binary documents is specified in section <u>2.4.2</u>. Write-protected binary documents vary according to the file format. A summary of each type follows:

- The Excel Binary File Format (.xls) [MS-XLS]: The password is converted to a 16-bit password verifier, stored in the document as described in [MS-XLS], and the document is then encrypted as described in [MS-XLS] and in this specification. If the user does not supply an encryption password, a fixed password is used.
- The Word (.doc) Binary File Format [MS-DOC]: The password is stored in the clear, as described in [MS-DOC], and the document is not encrypted.
- The PowerPoint (.ppt) Binary File Format [MS-PPT]: The password is stored in the clear, as described in [MS-PPT], and the document can then be encrypted as described in [MS-PPT] and in this specification. If encryption is used and the user does not supply an encryption password, a fixed password is used.

1.3.5 Digital Signatures

Office binary documents can be signed by using one of the following methods:

- A binary format stored in a _signatures storage. This approach is described in section 2.5.1.
- A format that uses XML-Signature Syntax and Processing, as described in [XMLDSig], stored in an _xmlsignatures storage. This approach is described in sections 2.5.2 and 2.5.3.

1.3.6 Byte Ordering

All data and structures in this file format are assumed to be in little-endian format.

1.3.7 String Encoding

In this file format, several storages and stream (1) names include the strings "0x01", "0x05", "0x06", and "0x09". These strings are not literally included in the name. Instead, they represent the **ASCII** characters with hexadecimal values 0x01, 0x05, 0x06, and 0x09 respectively.

1.3.8 OLE Compound File Path Encoding

Paths to specific storages and streams (1) in an OLE compound file are separated by the backslash (\). The backslash is a delimiter between parts of the path and, therefore, is not part of the name of any specific storage or stream (1). Paths that begin with a backslash signify the root storage of the OLE compound file.

1.3.9 Pseudocode Standard Objects

The pseudocode in this document refers to several objects with associated properties. Accessing a property of an object is denoted with the following syntax: <code>Object.Property</code>. This section describes the properties of each object as it is used in this document.

1.3.9.1 Array

An array is a collection of zero or more child objects of uniform type, where each child is addressable by using an unsigned integer index. Referencing a child object of an array is denoted by using the following syntax: array[index].

Indexes are zero-based and monotonically increase by 1. Therefore, Index 0 references the first element in an array, and Index 1 references the second child in the array.

Arrays have the following property:

Length: The number of child objects in the array.

1.3.9.2 String

A string is an array of ASCII characters. As in arrays, individual characters in the string are addressable by using a zero-based index.

1.3.9.3 Storage

A storage is an OLE storage as described by [MS-CFB]. Storages have the following properties:

- Name: A unique identifier for the storage within its parent, as described in [MS-CFB].
- **GUID:** A 16-byte identifier associated with the storage, as described in [MS-CFB].
- Children: Zero or more child storages or streams (1). Each child is addressable by its name.

1.3.9.4 Stream

A stream (1) is an OLE storage as described in [MS-CFB]. Streams (1) have the following properties:

- Name: A unique identifier for the stream (1) within its parent, as described in [MS-CFB].
- Data: An array of zero or more unsigned 8-bit integers containing the data in the stream (1).

1.4 Relationship to Protocols and Other Structures

This file format builds on the file format as described in [MS-CFB].

Some structures in this specification reference structures described in [MS-RMPR]. In addition, the protocols described in [MS-RMPR] are necessary for obtaining the information required to understand the transformed data in a document with a rights management policy applied.

For encryption operations, this specification also requires an understanding of the file formats as described in [MS-XLS], [MS-PPT], or [MS-DOC].

1.5 Applicability Statement

1.5.1 Data Spaces

The data spaces structure specifies a set of storages and streams (1) within an OLE compound file, the structures contained in them, and relationships among them. OLE compound files that conform to the data spaces structure can also have other storages or streams (1) in them that are not specified by this file format.

15 / 113

1.5.2 Information Rights Management Data Space

The IRMDS structure is required when reading, modifying, or creating documents with rights management policies applied.

1.5.3 Encryption

The ECMA-376 [ECMA-376] encryption structure, streams (1), and storages are required when encrypting ECMA-376 documents. When binary file types are encrypted, either CryptoAPI RC4 encryption, RC4 encryption, or XOR obfuscation is required.

1.6 Versioning and Localization

None.

1.7 Vendor-Extensible Fields

The data spaces structure allows vendors to implement arbitrary transforms, data space definitions, and data space maps. In this way, the structure can be used to represent any arbitrary transformation to any arbitrary data.

The IRMDS structure does not contain any vendor-extensible fields.

ECMA-376 document encryption [ECMA-376] MAY be extended if either additional CryptoAPI providers are installed or extensible encryption is used.

2 Structures

2.1 Data Spaces

The data spaces structure consists of a set of interrelated storages and streams (1) in an OLE compound file as specified in [MS-CFB].

Software components that interact with data spaces MUST check the **DataSpaceVersionInfo** structure (section 2.1.5) contained in the **\0x06DataSpaces\Version** stream (1) for the appropriate version numbers and respect the following rules.

Data space readers:

- **Data space readers** MUST read the protected content when the reader version is less than or equal to the highest data spaces structure version understood by the software component.
- Readers MUST NOT read the protected content when the reader version is greater than the highest data spaces structure version understood by the software component.

Data space updaters:

- Data space updaters MUST preserve the format of the protected content when the updater version is less than or equal to the highest data spaces structure version understood by the software component.
- Updaters MUST NOT change the protected content when the updater version is greater than the highest data spaces structure version understood by the software component.

Data space writers:

- Data space writers MUST set the writer version to "1.0".
- Writers MUST set the updater version to "1.0".
- Writers MUST set the reader version to "1.0".

2.1.1 File

Every document that conforms to the data spaces structure (section $\underline{2.1}$) MUST be an OLE compound **File** structure as specified in [MS-CFB]. The **File** structure MUST contain the following storages and streams (1):

- **0x06DataSpaces storage:** A storage that contains all of the necessary information to understand the transforms applied to original document content in a given OLE compound file.
- \0x06DataSpaces\Version stream: A stream (1) containing the DataSpaceVersionInfo structure, as specified in section 2.1.5. This stream (1) specifies the version of the data spaces structure used in the file.
- \0x06DataSpaces\DataSpaceMap stream: A stream (1) containing a DataSpaceMap structure as specified in section 2.1.6. This stream (1) associates protected content with the data space definition used to transform it.
- \0x06DataSpaces\DataSpaceInfo storage: A storage containing the data space definitions used in the file. This storage MUST contain one or more streams (1), each of which contains a DataSpaceDefinition structure as specified in section 2.1.7. The storage MUST contain exactly one stream (1) for each DataSpaceMapEntry structure (section 2.1.6.1) in the

\0x06DataSpaces\DataSpaceMap stream (1) (section <u>2.2.1</u>). The name of each stream (1) MUST be equal to the **DataSpaceName** field of exactly one **DataSpaceMapEntry** structure contained in the **\0x06DataSpaces\DataSpaceMap** stream (1).

- Transformed content streams and storages: One or more storages or streams (1) containing protected content. The transformed content is associated with a data space definition by an entry in the \0x06DataSpaces\DataSpaceMap stream (1).
- \OxO6DataSpaces\TransformInfo storage: A storage containing definitions for the transforms used in the data space definitions stored in the \OxO6DataSpaces\DataSpaceInfo storage as specified in section 2.2.2. The stream (1) contains zero or more definitions for the possible transforms that can be applied to the data in content streams (1).

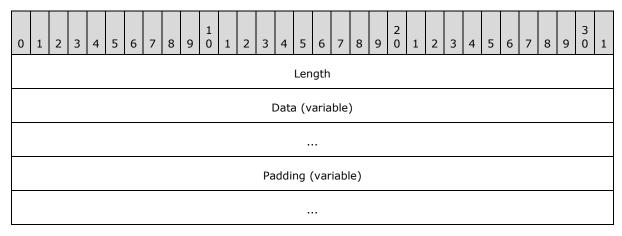
Every transform referenced from a data space MUST be defined in a child storage of the **\0x06DataSpaces\TransformInfo** storage (section <u>2.2.3</u>), each of which is called a *transform storage*. Transform storages MUST have a valid storage name.

Each transform storage identifies an algorithm used to transform data and any parameters needed by that algorithm. Transform storages do not contain actual implementations of transform algorithms but merely definitions and parameters. It is presumed that all software components that interact with the protected content have access to an existing implementation of the transform algorithm.

Every transform storage MUST contain a stream (1) named "0x06Primary". The 0x06Primary stream (1) MUST begin with a **TransformInfoHeader** structure (section 2.1.8). Transform storages can contain other streams (1) or storages if needed by a particular transform.

2.1.2 Length-Prefixed Padded Unicode String (UNICODE-LP-P4)

The Length-Prefixed Padded Unicode String structure (**UNICODE-LP-P4**) contains a length-prefixed **Unicode** string, padded to always use a multiple of 4 bytes.



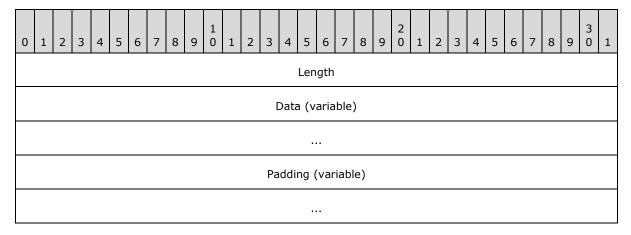
Length (4 bytes): An unsigned integer that specifies the size, in bytes, of the **Data** field. It MUST be a multiple of 2 bytes.

Data (variable): A Unicode string containing the value of the **UNICODE-LP-P4** structure. It MUST NOT be null-terminated.

Padding (variable): A set of bytes that MUST be of the correct size such that the size of the **UNICODE-LP-P4** structure is a multiple of 4 bytes. If **Padding** is present, it MUST be exactly 2 bytes long, and each byte MUST be 0x00.

2.1.3 Length-Prefixed UTF-8 String (UTF-8-LP-P4)

The Length-Prefixed UTF-8 String structure (**UTF-8-LP-P4**) contains a length-prefixed **UTF-8** string, padded to always use a multiple of 4 bytes.



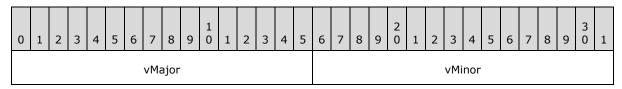
Length (4 bytes): An unsigned integer that specifies the size, in bytes, of the Data field.

Data (variable): A UTF-8 string that specifies the value of the **UTF-8-LP-P4** structure. It MUST NOT be null-terminated.

Padding (variable): A set of bytes that MUST be of correct size such that the size of the **UTF-8-LP-P4** structure is a multiple of 4 bytes. If **Padding** is present, each byte MUST be 0x00. If the length is exactly 0x00000000, this specifies a null string, and the entire structure uses exactly 4 bytes. If the length is exactly 0x00000004, this specifies an empty string, and the entire structure also uses exactly 4 bytes.

2.1.4 Version

The **Version** structure specifies the version of a product or feature. It contains a major and a minor version number. When comparing version numbers, **vMajor** MUST be considered the most significant component and **vMinor** MUST be considered the least significant component.



vMajor (2 bytes): An unsigned integer that specifies the major version number.

vMinor (2 bytes): An unsigned integer that specifies the minor version number.

2.1.5 DataSpaceVersionInfo

The **DataSpaceVersionInfo** structure indicates the version of the data spaces structure used in a given file.

19 / 113

[MS-OFFCRYPTO] — v20121003 Office Document Cryptography Structure Specification

Copyright © 2012 Microsoft Corporation.

Release: October 8, 2012

0	1	2	3	4	5	6	7	8	9	1 0	1	2	3	4	5	6	7	8	9	2 0	1	2	3	4	5	6	7	8	9	3 0	1
	FeatureIdentifier (variable)																														
	ReaderVersion																														
	UpdaterVersion																														
	WriterVersion																														

FeatureIdentifier (variable): A **UNICODE-LP-P4** structure (section <u>2.1.2</u>) that specifies the functionality for which the **DataSpaceVersionInfo** structure specifies version information. It MUST be "Microsoft.Container.DataSpaces".

ReaderVersion (4 bytes): A **Version** structure (section 2.1.4) that specifies the reader version of the data spaces structure (section 2.1). **ReaderVersion.vMajor** MUST be 1. **ReaderVersion.vMinor** MUST be 0.

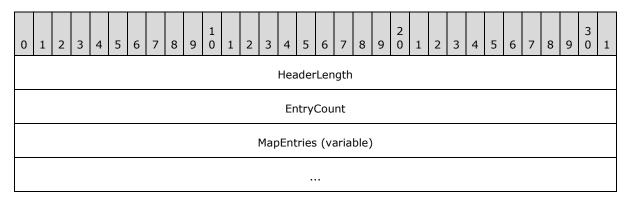
UpdaterVersion (4 bytes): A **Version** structure that specifies the updater version of the data spaces structure. **UpdaterVersion.vMajor** MUST be 1. **UpdaterVersion.vMinor** MUST be 0.

WriterVersion (4 bytes): A **Version** structure that specifies the writer version of the data spaces structure. **WriterVersion.vMajor** MUST be 1. **WriterVersion.vMinor** MUST be 0.

2.1.6 DataSpaceMap

The **DataSpaceMap** structure associates protected content with data space definitions. The data space definition, in turn, describes the series of transforms that MUST be applied to that protected content to restore it to its original form.

By using a map to associate data space definitions with content, a single data space definition can be used to define the transforms applied to more than one piece of protected content. However, a given piece of protected content can be referenced only by a single data space definition.



HeaderLength (4 bytes): An unsigned integer that specifies the number of bytes in the **DataSpaceMap** structure before the first entry in the **MapEntries** array. It MUST be equal to 0x0000008.


EntryCount (4 bytes): An unsigned integer that specifies the number of **DataSpaceMapEntry** items (section <u>2.1.6.1</u>) in the **MapEntries** array.

MapEntries (variable): An array of one or more DataSpaceMapEntry structures.

2.1.6.1 DataSpaceMapEntry Structure

The **DataSpaceMapEntry** structure associates protected content with a specific data space definition. It is contained within the **DataSpaceMap** structure (section 2.1.6).

Reference components MUST always be listed from the most general—that is, storages—to the most specific—that is, streams (1). For example, a stream (1) titled "Chapter 1" in a substorage called "Book" off the root storage of an OLE compound file would have two reference components: "Book" and "Chapter 1", in that order. The simplest content stream (1) reference is one with a single reference component indicating the name of a stream (1) in the root storage of the OLE compound file.



Length (4 bytes): An unsigned integer that specifies the size, in bytes, of the **DataSpaceMapEntry** structure.

ReferenceComponentCount (4 bytes): An unsigned integer that specifies the number of **DataSpaceReferenceComponent** items (section <u>2.1.6.2</u>) in the **ReferenceComponents** array.

ReferenceComponents (variable): An array of one or more


DataSpaceReferenceComponent structures. Each DataSpaceReferenceComponent

structure specifies the name of a storage or stream (1) containing protected content that is
associated with the data space definition named in the DataSpaceName field.

DataSpaceName (variable): A **UNICODE-LP-P4** structure (section <u>2.1.2</u>) that specifies the name of the data space definition associated with the protected content specified in the **ReferenceComponents** field. It MUST be equal to the name of a stream (1) in the **\0x06DataSpaces\DataSpaceInfo** storage as specified in section <u>2.2.2</u>.

2.1.6.2 DataSpaceReferenceComponent Structure

The **DataSpaceReferenceComponent** structure stores the name of a specific storage or stream (1) containing protected content. It is contained within the **DataSpaceMapEntry** structure (section 2.1.6.1).



ReferenceComponentType (4 bytes): An unsigned integer that specifies whether the referenced component is a stream (1) or storage. It MUST be 0x00000000 for a stream (1) or 0x00000001 for a storage.

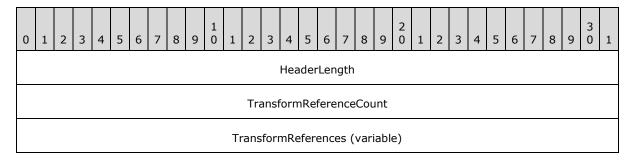
ReferenceComponent (variable): A UNICODE-LP-P4 structure (section 2.1.2) that specifies the name of the stream (1) or storage containing the protected content to be transformed. If ReferenceComponentType is 0x00000000, then ReferenceComponent MUST be equal to the name of a stream (1) contained in the root storage of the OLE compound file. If ReferenceComponentType is 0x00000001, then ReferenceComponent MUST be equal to the name of a storage contained in the root storage of the OLE compound file.

2.1.7 DataSpaceDefinition

Each **DataSpaceDefinition** structure stores a data space definition. A document can contain more than one data space definition—for example, if one content stream (1) is both compressed and encrypted while a second stream (1) is merely encrypted.

Each **DataSpaceDefinition** structure MUST be stored in a stream (1) in the **\0x06DataSpaces\DataSpaceInfo** storage (section <u>2.2.2</u>). The name of the stream (1) MUST be referenced by a **DataSpaceReferenceComponent** structure (section <u>2.1.6.2</u>) within a **DataSpaceMapEntry** structure (section <u>2.1.6.1</u>) stored in the **\0x06DataSpaces\DataSpaceMap** stream (1) (section <u>2.2.1</u>).

TransformReferences MUST be stored in the reverse order in which they have been applied to the protected content. When reversing the transformation, a software component will apply the transforms in the order specified in the **TransformReferences** array.



...

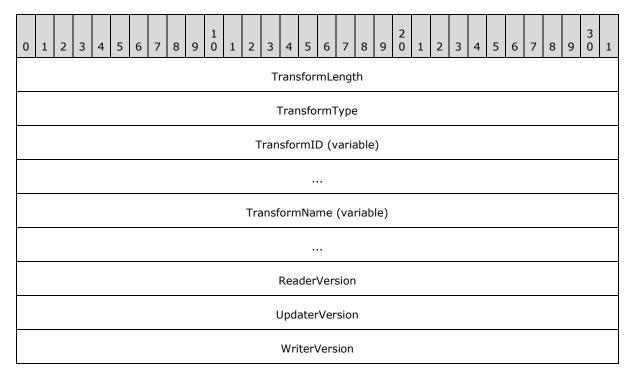
HeaderLength (4 bytes): An unsigned integer that specifies the number of bytes in the **DataSpaceDefinition** structure before the **TransformReferences** field. It MUST be 0x00000008.

TransformReferenceCount (4 bytes): An unsigned integer that specifies the number of items in the **TransformReferences** array.

TransformReferences (variable): An array of one or more **UNICODE-LP-P4** structures (section 2.1.2) that specify the transforms associated with this data space definition. Each transform MUST be equal to the name of a storage contained in the **0x06DataSpaces\TransformInfo** storage (section 2.2.3).

2.1.8 TransformInfoHeader

The **TransformInfoHeader** structure specifies the identity of a transform. Additional data or structures can follow this header in a stream (1). See section <u>2.2.6</u> for an example of the usage of additional data.



TransformLength (4 bytes): An unsigned integer that specifies the number of bytes in this structure before the **TransformName** field.

TransformType (4 bytes): An unsigned integer that specifies the type of transform to be applied. It MUST be 0x00000001.

TransformID (variable): A **UNICODE-LP-P4** structure (section <u>2.1.2</u>) that specifies an identifier associated with a specific transform.

Release: October 8, 2012

TransformName (variable): A **UNICODE-LP-P4** structure that specifies the friendly name of the transform.

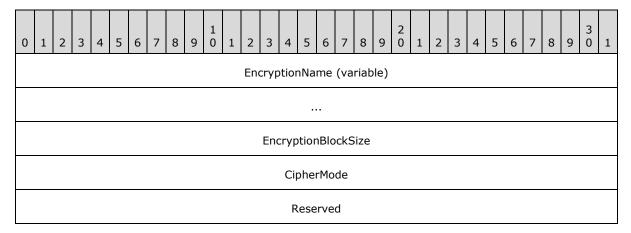
ReaderVersion (4 bytes): A **Version** structure (section <u>2.1.4</u>) that specifies the reader version.

UpdaterVersion (4 bytes): A **Version** structure that specifies the updater version.

WriterVersion (4 bytes): A Version structure that specifies the writer version.

2.1.9 EncryptionTransformInfo

The **EncryptionTransformInfo** structure specifies the encryption used for ECMA-376 document encryption [ECMA-376].



EncryptionName (variable): A **UTF-8-LP-P4** structure (section <u>2.1.3</u>) that specifies the name of the encryption algorithm. The name MUST be the name of an encryption algorithm, such as "AES 128", "AES 192", or "AES 256". When used with extensible encryption, this value is specified by the extensible encryption module.

EncryptionBlockSize (4 bytes): An unsigned integer that specifies the block size for the encryption algorithm specified by **EncryptionName**. It MUST be 0x00000010 as specified by the Advanced Encryption Standard (AES). When used with extensible encryption, this value is specified by the extensible encryption module.

CipherMode (4 bytes): A value that MUST be 0x00000000, except when used with extensible encryption. When used with extensible encryption, this value is specified by the extensible encryption module.

Reserved (4 bytes): A value that MUST be 0x00000004.

2.2 Information Rights Management Data Space

IRMDS defines several data space definitions used to enforce rights management policies that have been applied to a document. This structure is an extension of the data spaces structure specified in section 2.1.

IRMDS can be applied to the following types of documents:

Office binary documents

ECMA-376 documents [ECMA-376]

In each case, the protected content contains the original document transformed as specified by the IRMDS structure. <2>

2.2.1 \0x06DataSpaces\DataSpaceMap Stream

If the original document content is an Office binary document:

- The \0x06DataSpaces\DataSpaceMap stream (1) MUST contain a DataSpaceMap structure (section 2.1.6) containing at least one DataSpaceMapEntry structure (section 2.1.6.1). The DataSpaceMapEntry structure:
 - •MUST have a **DataSpaceName** equal to "0x09DRMDataSpace".
 - •MUST have exactly one **ReferenceComponents** entry with the name "0x09DRMContent" and the type 0x00000000, which signifies a stream (1).
- The \0x06DataSpaces\DataSpaceMap stream (1) MAY<3> contain a second DataSpaceMapEntry structure in the DataSpaceMap structure. The second DataSpaceMapEntry structure:
 - •MUST have a **DataSpaceName** equal to "0x09LZXDRMDataSpace".
 - •MUST have exactly one **ReferenceComponents** entry with the name "0x09DRMViewerContent" and the type 0x00000000, which signifies a stream (1).

If the original document content is an ECMA-376 document [ECMA-376]:

- The **\0x06DataSpaces\DataSpaceMap** stream (1) MUST contain a **DataSpaceMap** structure containing exactly one **DataSpaceMapEntry** structure.
- The DataSpaceMapEntry substructure:
 - •MUST have a **DataSpaceName** equal to "DRMEncryptedDataSpace".
 - •MUST have exactly one **ReferenceComponents** entry with the name "EncryptedPackage" and the type 0x00000000, which signifies a stream (1).

2.2.2 \0x06DataSpaces\DataSpaceInfo Storage

If the original document content is an Office binary document:

- The **\0x06DataSpaces\DataSpaceInfo** storage MUST contain a stream (1) named "0x09DRMDataSpace", which MUST contain a **DataSpaceDefinition** structure (section <u>2.1.7</u>):
 - •The **DataSpaceDefinition** structure MUST have exactly one **TransformReferences** entry, which MUST be "0x09DRMTransform".
- The \0x06DataSpaces\DataSpaceInfo storage MAY
 "0x09LZXDRMDataSpace". If this stream (1) exists, it MUST contain a DataSpaceDefinition structure:
 - •The **DataSpaceDefinition** structure MUST have exactly two **TransformReferences** entries.
 - •The first **TransformReferences** entry MUST be "0x09DRMTransform".
 - •The second **TransformReferences** entry MUST be "0x09LZXTransform".

If the original document content is an ECMA-376 document [ECMA-376]:

- The \0x06DataSpaces\DataSpaceInfo storage MUST contain a stream (1) named "DRMEncryptedDataSpace", which MUST contain a DataSpaceDefinition structure.
- The DataSpaceDefinition structure MUST have exactly one TransformReferences entry, which MUST be "DRMEncryptedTransform".

2.2.3 \0x06DataSpaces\TransformInfo Storage for Office Binary Documents

If the original document content is an Office binary document, the \\\ \OxO6DataSpaces\\TransformInfo\) storage MUST contain one storage named \"0x09DRMTransform". The "0x09DRMTransform" storage MUST contain a stream (1) named \"0x06Primary". The "0x06Primary" stream (1) MUST contain an IRMDSTransformInfo\) structure (section \(\frac{2.2.6}{2.2.6} \)). Within the IRMDSTransformInfo\) structure, the following values MUST be set:

- TransformInfoHeader.TransformType MUST be 0x00000001.
- TransformInfoHeader.TransformID MUST be "{C73DFACD-061F-43B0-8B64-0C620D2A8B50}".
- TransformInfoHeader.TransformName MUST be "Microsoft.Metadata.DRMTransform".
- TransformInfoHeader.ReaderVersion MUST be "1.0".
- TransformInfoHeader.UpdaterVersion MUST be "1.0".
- TransformInfoHeader.WriterVersion MUST be "1.0".

The 0x09DRMTransform storage MUST also contain one or more end-user license streams (1) as specified in section 2.2.7.

The \OxO6DataSpaces\TransformInfo storage MAY<5> contain a substorage named "0x09LZXTransform". If the 0x09LZXTransform storage exists, it MUST contain a stream (1) named "0x06Primary". The OxO6Primary stream (1) MUST contain a TransformInfoHeader structure (section 2.1.8). Within the TransformInfoHeader structure, the following values MUST be set:

- TransformType MUST be 0x00000001.
- TransformID MUST be "{86DE7F2B-DDCE-486d-B016-405BBE82B8BC}".
- **TransformName** MUST be "Microsoft.Metadata.CompressionTransform".
- ReaderVersion MUST be "1.0".
- UpdaterVersion MUST be "1.0".
- WriterVersion MUST be "1.0".

2.2.4 \0x06DataSpaces\TransformInfo Storage for ECMA-376 Documents

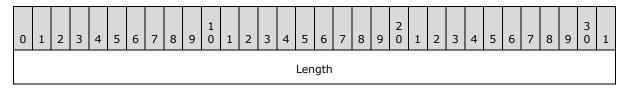
If the original document is an ECMA-376 document [ECMA-376] conforming to the IRMDS structure, the \OxO6DataSpaces\TransformInfo storage MUST contain one storage named "DRMEncryptedTransform". The "DRMEncryptedTransform" storage MUST contain a stream (1) named "0x06Primary". The "0x06Primary" stream (1) MUST contain an IRMDSTransformInfo structure (section 2.2.6). Within the IRMDSTransformInfo structure, the following values MUST be set:

- TransformInfoHeader.TransformType MUST be 0x00000001.
- TransformInfoHeader.TransformID MUST be "{C73DFACD-061F-43B0-8B64-0C620D2A8B50}".
- TransformInfoHeader.TransformName MUST be "Microsoft.Metadata.DRMTransform".
- TransformInfoHeader.ReaderVersion MUST be 1.0.
- TransformInfoHeader.UpdaterVersion MUST be 1.0.
- TransformInfoHeader.WriterVersion MUST be 1.0.

The DRMEncryptedTransform storage MUST also contain one or more end-user license streams (1) as specified in section 2.2.7.

2.2.5 ExtensibilityHeader

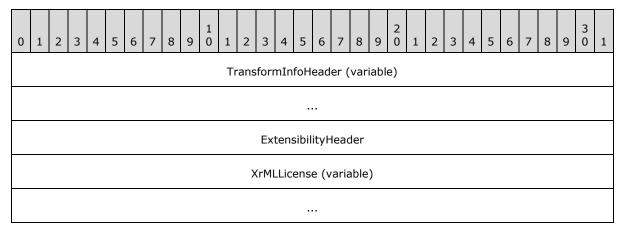
The **ExtensibilityHeader** structure provides a facility to allow an updated header with more information to be inserted into a larger structure in the future. This structure consists of a single element.



Length (4 bytes): An unsigned integer that specifies the size of the **ExtensibilityHeader** structure. It MUST be 0x00000004.

2.2.6 IRMDSTransformInfo

The **IRMDSTransformInfo** structure specifies a specific transform that has been applied to protected content to enforce rights management policies applied to the document.



TransformInfoHeader (variable): A **TransformInfoHeader** structure (section <u>2.1.8</u>) that specifies the identity of the transform applied.

ExtensibilityHeader (4 bytes): An ExtensibilityHeader structure (section 2.2.5).

XrMLLicense (variable): A **UTF-8-LP-P4** structure (section 2.1.3) containing a valid XrML signed issuance license as specified in [MS-RMPR] section 2.2.9.9. The signed issuance license MAY<6> contain the application-specific name-value attribute pairs **name** and **id**, as specified in [MS-RMPR] section 2.2.9.7.6, as part of the **AUTHENTICATEDDATA** element.

2.2.7 End-User License Stream

The end-user license stream (1) contains cached use licenses.

The end-user license stream (1) name MUST be prefixed with "EUL-", with a base-32-encoded **GUID** as the remainder of the stream (1) name.

The license stream (1) MUST consist of an **EndUserLicenseHeader** structure (section 2.2.9), followed by a **UTF-8-LP-P4** string (section 2.1.3) containing XML specifying a **certificate chain**. The certificate chain MUST include a use license with an **enablingbits** element containing the symmetric content key encrypted with the user's RAC public key, as specified in [MS-RMPR] section 2.2.9.1.13. The XML in this string is derived from a **certificatechain** element as specified in [MS-RMPR] section 2.2.3.2. Each XrML **certificate** (1) or license from a **certificate** element is encoded as a **base64**-encoded Unicode string.

The certificate chain has been transformed in the following manner:

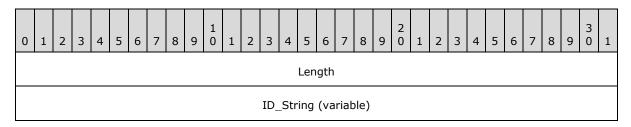
- 1. For each **certificate** element in the certificate chain:
 - 1. The XrML content of the **certificate** element is encoded as Unicode.
 - 2. Each resulting string is subsequently base64-encoded.
 - 3. Each resulting string is then placed in a **certificate** element.
- The resulting collection of new certificate elements is accumulated in a certificatechain element.
- 3. The XML header <?xml version="1.0"?> is prefixed to the resulting certificatechain element.
- 4. The resulting XML is stored in the stream (1) as a UTF-8-LP-P4 string.

2.2.8 LicenseID

A **LicenseID** specifies the identity of a user as a Unicode string. The string MUST be of the form "Windows:<*emailaddr*>" or "Passport:<*emailaddr*>", where *emailaddr* represents a valid email address as specified in [RFC2822].

2.2.9 EndUserLicenseHeader

The **EndUserLicenseHeader** structure is a container for a **LicenseID** (section $\underline{2.2.8}$) as specified in $\underline{[MS-RMPR]}$.



28 / 113

[MS-OFFCRYPTO] — v20121003 Office Document Cryptography Structure Specification

Copyright © 2012 Microsoft Corporation.

Release: October 8, 2012

...

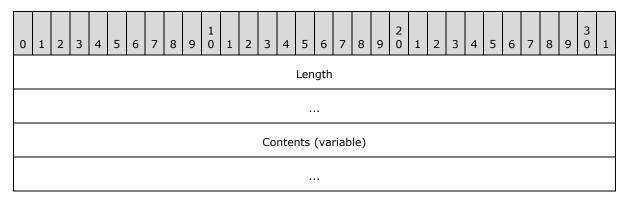
Length (4 bytes): An unsigned integer that specifies the size of the **EndUserLicenseHeader** structure.

ID_String (variable): A **UTF-8-LP-P4** structure (section <u>2.1.3</u>) that contains a base64-encoded Unicode **LicenseID**.

2.2.10 Protected Content Stream

The protected content stream (1) MUST be contained within the root storage. If the original document content is an ECMA-376 document [ECMA-376], the stream (1) MUST be named "EncryptedPackage". For all other original document content types, it MUST be named "\0x09DRMContent".

The protected content stream (1) has the following structure.



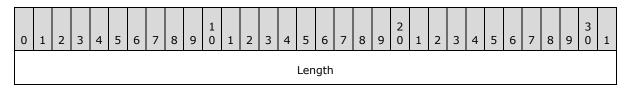
Length (8 bytes): An unsigned 64-bit integer that specifies the size, in bytes, of the plaintext data that is stored encrypted in the **Contents** field.

Contents (variable): Specifies the protected content. The protected content MUST be encrypted or decrypted with the content symmetric key encrypted for the user in the end-user license as specified in [MS-RMPR]. Protected content MUST be encrypted or decrypted using AES-128, a 16-byte block size, **electronic codebook (ECB)** mode, and an initialization vector of all zeros.

2.2.11 Viewer Content Stream

The viewer content stream (1) MAY<7> be present. The purpose of the viewer content stream (1) is to provide a MIME Encapsulation of Aggregate HTML Documents (MHTML) representation of the document to enable an application that cannot parse the protected content stream (1) (section 2.2.10) to present a read-only representation of the document to the user. If the viewer content stream (1) is present, the stream (1) MUST be named "\0x09DRMViewerContent".

The viewer content stream (1) has the following structure.

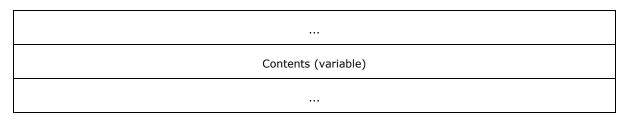


29 / 113

[MS-OFFCRYPTO] — v20121003 Office Document Cryptography Structure Specification

Copyright © 2012 Microsoft Corporation.

Release: October 8, 2012



Length (8 bytes): An unsigned 64-bit integer that specifies the size, in bytes, of the compressed plaintext data stored encrypted in the **Contents** field.

Contents (variable): The MHTML representation of the protected content. The protected content MUST be encrypted or decrypted as specified in [MS-RMPR]. Once decrypted, the plaintext MUST be decompressed with the LZX compression algorithm, as described in [MSDN-CAB].

2.3 Encryption

This section specifies encryption and obfuscation. The four different techniques are:

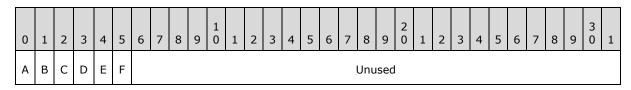
- ECMA-376 encryption [ECMA-376], which leverages the data spaces storages specified in section 2.1.
- CryptoAPI RC4 encryption.
- RC4 encryption.
- XOR obfuscation.

ECMA-376 encryption [ECMA-376] also includes encryption using a third-party cryptography extension, which will be called *extensible encryption* in the remainder of this document.

2.3.1 EncryptionHeaderFlags

The **EncryptionHeaderFlags** structure specifies properties of the encryption algorithm used. It is always contained within an **EncryptionHeader** structure (section 2.3.2).

If the **fCryptoAPI** bit is set and the **fAES** bit is not set, RC4 encryption MUST be used. If the **fAES** encryption bit is set, a **block cipher** that supports ECB mode MUST be used. For compatibility with current implementations, AES encryption with a key length of 128, 192, or 256 bits SHOULD<8> be used.




- A Reserved1 (1 bit): A value that MUST be 0 and MUST be ignored.
- **B Reserved2 (1 bit):** A value that MUST be 0 and MUST be ignored.
- C fCryptoAPI (1 bit): A flag that specifies whether CryptoAPI RC4 or ECMA-376 encryption [ECMA-376] is used. It MUST be 1 unless fExternal is 1. If fExternal is 1, it MUST be 0.

- **D fDocProps (1 bit):** A value that MUST be 0 if document properties are encrypted. The encryption of document properties is specified in section <u>2.3.5.4</u>.
- **E fExternal (1 bit):** A value that MUST be 1 if extensible encryption is used,. If this value is 1, the value of every other field in this structure MUST be 0.
- **F fAES (1 bit):** A value that MUST be 1 if the protected content is an ECMA-376 document [ECMA-376]. If the **fAES** bit is 1, the **fCryptoAPI** bit MUST also be 1.

Unused (26 bits): A value that is undefined and MUST be ignored.

2.3.2 EncryptionHeader

The **EncryptionHeader** structure is used by ECMA-376 document encryption [ECMA-376] and Office binary document RC4 CryptoAPI encryption to specify encryption properties for an encrypted stream (1).



Flags (4 bytes): An **EncryptionHeaderFlags** structure, as specified in section <u>2.3.1</u>, that specifies properties of the encryption algorithm used.

SizeExtra (4 bytes): A field that is reserved and for which the value MUST be 0x00000000.

AlgID (4 bytes): A signed integer that specifies the encryption algorithm. It MUST be one of the values described in the following table.

Value	Algorithm
0x00000000	Determined by Flags

Value	Algorithm
0x00006801	RC4
0x0000660E	128-bit AES
0x0000660F	192-bit AES
0x00006610	256-bit AES

The **Flags** field and **AlgID** field contain related values and MUST be set to one of the combinations in the following table.

Flags.fCryptoAPI	Flags.fAES	Flags.fExternal	AlgID	Algorithm
0	0	1	0x00000000	Determined by the application
1	0	0	0x00000000	RC4
1	0	0	0x00006801	RC4
1	1	0	0x00000000	128-bit AES
1	1	0	0x0000660E	128-bit AES
1	1	0	0x0000660F	192-bit AES
1	1	0	0x00006610	256-bit AES

AlgIDHash (4 bytes): A signed integer that specifies the hashing algorithm together with the **Flags.fExternal** bit. It MUST be one of the combinations in the following table.

AlgIDHash	Flags.fExternal	Algorithm
0x00000000	1	Determined by the application
0x00000000	0	SHA-1
0x00008004	0	SHA-1

KeySize (4 bytes): An unsigned integer that specifies the number of bits in the encryption key. It MUST be a multiple of 8 and MUST be one of the values in the following table.

Algorithm	Value	Comment
Any	0x0000000	Determined by Flags
RC4	0x00000028 - 0x00000080 (inclusive)	8-bit increments
AES	0x00000080, 0x000000C0, 0x00000100	128-bit, 192-bit, or 256-bit

If the **Flags** field does not have the **fCryptoAPI** bit set, the **KeySize** field MUST be 0x00000000. If RC4 is used, the value MUST be compatible with the chosen **cryptographic service provider (CSP)**.

ProviderType (4 bytes): An implementation-specific value that corresponds to constants accepted by the specified CSP. It MUST be compatible with the chosen CSP. It SHOULD<9> be one of the following values.

Algorithm	Value	Comment
Any	0x00000000	Determined by Flags
RC4	0x0000001	
AES	0x00000018	

If the **Flags** field does not have the **fCryptoAPI** bit set, the **ProviderType** field MUST be 0x00000000.

Reserved1 (4 bytes): A value that is undefined and MUST be ignored.

Reserved2 (4 bytes): A value that MUST be 0x00000000 and MUST be ignored.

CSPName (variable): A null-terminated Unicode string that specifies the CSP name.


2.3.3 EncryptionVerifier

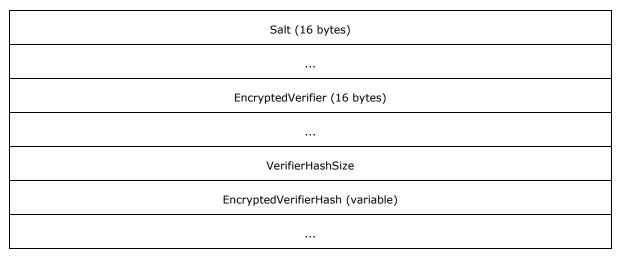
The **EncryptionVerifier** structure is used by Office Binary Document RC4 CryptoAPI Encryption (section <u>2.3.5</u>) and ECMA-376 Document Encryption (section <u>2.3.4</u>). Every usage of this structure MUST specify the hashing algorithm and encryption algorithm used in the **EncryptionVerifier** structure.

Verifier can be 16 bytes of data randomly generated each time the structure is created. **Verifier** is not stored in this structure directly.

The **EncryptionVerifier** structure MUST be set by using the following process:

- 1. Generate random data and write it into the Salt field.
- 2. Derive the encryption key from the password and **salt**, as specified in either section $\underline{2.3.4.7}$ or section $\underline{2.3.5.2}$, with block number 0.
- 3. Generate 16 bytes of additional random data as the Verifier.
- 4. Encrypt the result of step 3 and write it into the **EncryptedVerifier** field.
- 5. For the chosen hashing algorithm, obtain the size of the hash data and write this value into the **VerifierHashSize** field.
- 6. Obtain the hashing algorithm output by using as input the data generated in step 3.
- 7. Encrypt the hashing algorithm output from step 6 by using the chosen encryption algorithm, and write the output into the **EncryptedVerifierHash** field.





- **SaltSize (4 bytes):** An unsigned integer that specifies the size of the **Salt** field. It MUST be 0×00000010 .
- **Salt (16 bytes):** An array of bytes that specifies the salt value used during password hash generation. It MUST NOT be the same data used for the verifier stored encrypted in the **EncryptedVerifier** field.
- **EncryptedVerifier (16 bytes):** A value that MUST be the randomly generated **Verifier** value encrypted using the algorithm chosen by the implementation.
- **VerifierHashSize (4 bytes):** An unsigned integer that specifies the number of bytes needed to contain the hash of the data used to generate the **EncryptedVerifier** field.
- **EncryptedVerifierHash (variable):** An array of bytes that contains the encrypted form of the hash of the randomly generated **Verifier** value. The length of the array MUST be the size of the encryption block size multiplied by the number of blocks needed to encrypt the hash of the **Verifier**. If the encryption algorithm is RC4, the length MUST be 20 bytes. If the encryption algorithm is AES, the length MUST be 32 bytes. After decrypting the **EncryptedVerifierHash** field, only the first **VerifierHashSize** bytes MUST be used.

2.3.4 ECMA-376 Document Encryption

When an ECMA-376 document [ECMA-376] is encrypted as specified in [ECMA-376] Part 3 Annex C Table C-5 BIT 0, a structured storage utilizing the data spaces construct as specified in section 2.1 MUST be used. Unless exceptions are noted in the following subsections, streams (1) and storages contained within the **\0x06DataSpaces** storage MUST be present as specified in section 2.1.1.

2.3.4.1 \0x06DataSpaces\DataSpaceMap Stream

The data space map MUST contain the following structure:

- The **\0x06DataSpaces\DataSpaceMap** stream (1) MUST contain a **DataSpaceMap** structure (section <u>2.1.6</u>) containing exactly one **DataSpaceMapEntry** structure (section <u>2.1.6.1</u>).
- The DataSpaceMapEntry structure:
- MUST have a DataSpaceName equal to "StrongEncryptionDataSpace".

• MUST have exactly one **ReferenceComponents** entry with the name "EncryptedPackage" and the type 0x00000000, which signifes a stream (1).

2.3.4.2 \0x06DataSpaces\DataSpaceInfo Storage

The **DataSpaceInfo** storage MUST contain a stream (1) that is defined as follows:

- The \0x06DataSpaces\DataSpaceInfo storage MUST contain a stream (1) named "StrongEncryptionDataSpace", which MUST contain a DataSpaceDefinition structure (section 2.1.7).
- The DataSpaceDefinition structure MUST have exactly one TransformReferences entry, which MUST be "StrongEncryptionTransform".

2.3.4.3 \0x06DataSpaces\TransformInfo Storage

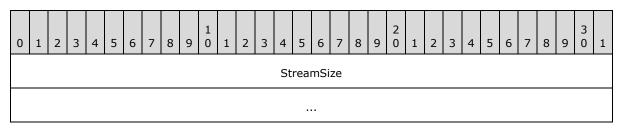
The \Ox06DataSpaces\TransformInfo storage MUST contain one storage named "StrongEncryptionTransform". The "StrongEncryptionTransform" storage MUST contain a stream (1) named "0x06Primary". The "0x06Primary" stream (1) MUST contain an IRMDSTransformInfo structure (section 2.2.6). Within the IRMDSTransformInfo structure, the following values MUST be set:

- TransformInfoHeader.TransformType MUST be 0x00000001.
- TransformInfoHeader.TransformID MUST be "{FF9A3F03-56EF-4613-BDD5-5A41C1D07246}".
- TransformInfoHeader.TransformName MUST be "Microsoft.Container.EncryptionTransform".
- TransformInfoHeader.ReaderVersion MUST be "1.0".
- TransformInfoHeader.UpdaterVersion MUST be "1.0".
- TransformInfoHeader.WriterVersion MUST be "1.0".

Following the **IRMDSTransformInfo** structure, an **EncryptionTransformInfo** structure (section 2.1.9) MUST exist that specifies the encryption algorithms to be used. However, if the algorithms specified in the **EncryptionTransformInfo** structure differ from the algorithms specified in the **EncryptionInfo** stream (1) MUST be considered authoritative. If the agile encryption method is used, the **EncryptionName** field of the **EncryptionTransformInfo** structure MUST be a null string (0x00000000).

2.3.4.4 \EncryptedPackage Stream

The **\EncryptedPackage** stream is an encrypted stream (1) of bytes containing the entire ECMA-376 source file [ECMA-376] in compressed form.





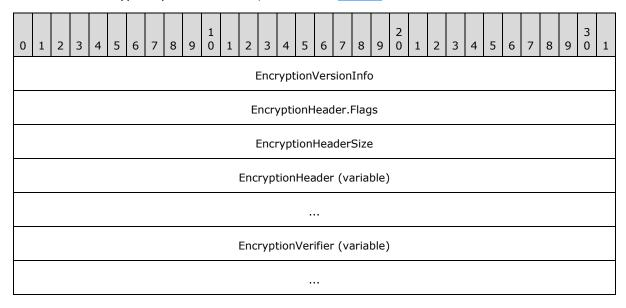
StreamSize (8 bytes): An unsigned integer that specifies the number of bytes used by data encrypted within the **EncryptedData** field, not including the size of the **StreamSize** field. Note that the actual size of the **\EncryptedPackage** stream (1) can be larger than this value, depending on the block size of the chosen encryption algorithm

EncryptedData (variable): A block of data that is encrypted by using the algorithm specified within the **\EncryptionInfo** stream (1) (section 2.3.4.5).

2.3.4.5 \EncryptionInfo Stream (Standard Encryption)

The **\EncryptionInfo** stream (1) contains detailed information that is used to initialize the cryptography used to encrypt the **\EncryptedPackage** stream (1), as specified in section <u>2.3.4.4</u>, when standard encryption is used.

If an external encryption provider is used, see section 2.3.4.6.



EncryptionVersionInfo (4 bytes): A Version structure (section 2.1.4) where Version.vMajor MUST be 0x0003 or 0x0004 < 10 >, and Version.vMinor MUST be 0x0002.

EncryptionHeader.Flags (4 bytes): A copy of the **Flags** stored in the **EncryptionHeader** field of this structure.

EncryptionHeaderSize (4 bytes): An unsigned integer that specifies the size, in bytes, of the **EncryptionHeader** field of this structure.

EncryptionHeader (variable): An **EncryptionHeader** structure (section 2.3.2) that specifies parameters used to encrypt data. The values MUST be set as specified in the following table.

Field	Value									
Flags	The fCryptoAPI and fAES bits MUST be set. The fDocProps bit MUST be 0.									
SizeExtra	This value MUST be 0x00000000.									
AlgID	This value MUST be 0x0000660E (AES-128), 0x0000660F (AES-192), or 0x00006610 (AES-256).									
AlgIDHash	This value MUST be 0x00008004 (SHA-1).									
KeySize	This value MUST be 0x00000080 (AES-128), 0x000000C0 (AES-192), or 0x00000100 (AES-256).									
ProviderType	This value SHOULD<11> be 0x00000018 (AES).									
Reserved1	This value is undefined and MUST be ignored.									
Reserved2	This value MUST be 0x00000000 and MUST be ignored.									
CSPName	This value SHOULD<12> be set to either "Microsoft Enhanced RSA and AES Cryptographic Provider" or "Microsoft Enhanced RSA and AES Cryptographic Provider (Prototype)" as a null-terminated Unicode string.									

EncryptionVerifier (variable): An **EncryptionVerifier** structure, as specified in section $\underline{2.3.3}$, that is generated as specified in section $\underline{2.3.4.8}$.

2.3.4.6 \EncryptionInfo Stream (Extensible Encryption)

ECMA-376 documents [ECMA-376] can optionally use user-provided custom (extensible) encryption modules. When extensible encryption is used, the **\EncryptionInfo** stream (1) MUST contain the structure described in the following table.

0	1	2	3	4	5	6	7	8	9	1 0	1	2	3	4	5	6	7	8	9	2 0	1	2	3	4	5	6	7	8	9	3	1
	EncryptionVersionInfo																														
	EncryptionHeader.Flags																														
		EncryptionHeaderSize																													
	EncryptionHeader (variable)																														
												E	ncry	ptio	onIr	nfo(var	iable	e)												
												Enc	ryp	tion	Ver	ifier	- (v	aria	ble))											

- **EncryptionVersionInfo (4 bytes):** A **Version** structure (section <u>2.1.4</u>) where **Version.vMajor** MUST be 0x0003 or 0x0004 and **Version.vMinor** MUST be 0x0003.
- **EncryptionHeader.Flags (4 bytes):** A copy of the **Flags** stored in the **EncryptionHeader** field of this structure as specified in section <u>2.3.1</u>. It MUST have the **fExternal** bit set to 1. All other bits in this field MUST be set to 0.
- **EncryptionHeaderSize (4 bytes):** An unsigned integer that specifies the size, in bytes, of the **EncryptionHeader** field of this structure, including the GUID specifying the extensible encryption module.

EncryptionHeader (variable): An **EncryptionHeader** structure (section <u>2.3.2</u>) used to encrypt the structure. The values MUST be set as described in the following table.

Field	Value
Flags	A value that MUST have the fExternal bit set to 1. All other bits MUST be set to 0.
SizeExtra	A value that MUST be 0x00000000.
AlgID	A value that MUST be 0x00000000.
AlgIDHash	A value that MUST be 0x00000000.
KeySize	A value that MUST be 0x00000000.
ProviderType	A value that MUST be 0x00000000.
Reserved1	A value that is undefined and MUST be ignored.
Reserved2	A value that MUST be 0x00000000 and MUST be ignored.
CSPName	A unique identifier of an encryption module.<13>

EncryptionInfo (variable): A Unicode string that specifies an **EncryptionData** element. The first Unicode code point MUST be 0xFEFF.

The **EncryptionData** XML element MUST conform to the following XMLSchema namespace as specified by [W3C-XSD].

```
<?xml version="1.0" encoding="utf-8"?>
<xs:schema targetNamespace="urn:schemas-microsoft-com:office:office"</pre>
xmlns:xs="http://www.w3.org/2001/XMLSchema"
elementFormDefault="qualified">
  <xs:element name="EncryptionData">
    <xs:complexType>
      <xs:sequence>
        <xs:element name="EncryptionProvider">
          <xs:complexType>
            <xs:sequence>
              <xs:element name="EncryptionProviderData">
                <xs:simpleType>
                  <xs:restriction base="xs:base64Binary"/>
                </xs:simpleType>
              </xs:element>
            </xs:sequence>
            <xs:attribute name="Id" use="required">
```

Element	Parent	Attribute	Value
EncryptionData		xmlns	urn:schemas-microsoft- com:office:office
EncryptionProvider	EncryptionData		
		Id	The GUID of the extensible encryption module, expressed as a string.
		Url	A URL where the extensible encryption module can be obtained.
EncryptionProviderData	EncryptionProvider		Base64-encoded data used by the extensible module.

EncryptionVerifier (variable): An **EncryptionVerifier** structure, as specified in section <u>2.3.3</u>, that is generated as specified in section <u>2.3.4.8</u>.

2.3.4.7 ECMA-376 Document Encryption Key Generation (Standard Encryption)

The encryption key for ECMA-376 document encryption [ECMA-376] MUST be generated by using the following method, which is derived from PKCS #5: Password-Based Cryptography Version 2.0 [RFC2898].

Let H() be a hashing algorithm as determined by the **EncryptionHeader.AlgIDHash** field, H_n be the hash data of the n^{th} iteration, and a plus sign (+) represent concatenation. This hashing algorithm MUST be SHA-1. The password MUST be provided as an array of Unicode characters. Limitations on the length of the password and the characters used by the password are implementation-dependent. The initial password hash is generated as follows:

• $H_0 = H(salt + password)$

The salt used MUST be generated randomly and MUST be 16 bytes in size. The salt MUST be stored in the **EncryptionVerifier.Salt** field contained within the **\EncryptionInfo** stream (1) as specified in section 2.3.4.5. The hash is then iterated by using the following approach:

• $H_n = H(iterator + H_{n-1})$

where **iterator** is an unsigned 32-bit value that is initially set to 0x00000000 and then incremented monotonically on each iteration until 50,000 iterations have been performed. The value of **iterator** on the last iteration MUST be 49,999.

After the final hash data has been obtained, the encryption key MUST be generated by using the final hash data, and the block number MUST be 0x00000000. The encryption algorithm MUST be specified in the **EncryptionHeader.AlgID** field. The encryption algorithm MUST use ECB mode. The method used to generate the hash data that is the input into the key derivation algorithm is as follows:

• $H_{final} = H(H_n + block)$

The encryption key derivation method is specified by the following steps:

- Let cbRequiredKeyLength be equal to the size, in bytes, of the required key length for the relevant encryption algorithm as specified by the EncryptionHeader structure. Note that cbRequiredKeyLength MUST be less than or equal to 40.
- 2. Let **cbHash** be the number of bytes output by the hashing algorithm H.
- 3. Form a 64-byte buffer by repeating the constant 0x36 64 times. XOR H_{final} into the first **cbHash** bytes of this buffer, and compute a hash of the resulting 64-byte buffer by using hashing algorithm H. This will yield a hash value of length **cbHash**. Let the resulting value be called **X1**.
- 4. Form another 64-byte buffer by repeating the constant 0x5C 64 times. XOR H_{final} into the first **cbHash** bytes of this buffer, and compute a hash of the resulting 64-byte buffer by using hash algorithm H. This yields a hash value of length **cbHash**. Let the resulting value be called **X2**.
- Concatenate X1 with X2 to form X3, which will yield a value twice the length of cbHash.
- 6. Let **keyDerived** be equal to the first **cbRequiredKeyLength** bytes of **X3**.

2.3.4.8 Password Verifier Generation (Standard Encryption)

The password verifier uses an **EncryptionVerifier** structure as specified in section <u>2.3.3</u>. The password verifier **Salt** field MUST be equal to the salt created during password key generation, as specified in section <u>2.3.4.7</u>. A randomly generated verifier is then hashed using the SHA-1 hashing algorithm specified in the **EncryptionHeader** structure, and encrypted using the key generated as specified in section <u>2.3.4.7</u>, with a block number of 0x00000000.

2.3.4.9 Password Verification (Standard Encryption)

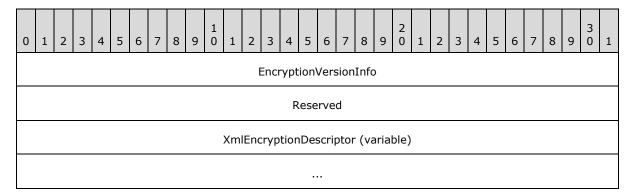
Passwords MUST be verified by using the following steps:

- 1. Generate an encryption key as specified in section 2.3.4.7.
- Decrypt the EncryptedVerifier field of the EncryptionVerifier structure as specified in section 2.3.3, and generated as specified in section 2.3.4.8, to obtain the Verifier value. The resulting Verifier value MUST be an array of 16 bytes.
- 3. Decrypt the **EncryptedVerifierHash** field of the **EncryptionVerifier** structure to obtain the hash of the **Verifier** value. The number of bytes used by the encrypted **Verifier** hash MUST be 32. The number of bytes used by the decrypted **Verifier** hash is given by the **VerifierHashSize** field, which MUST be 20.
- 4. Calculate the SHA-1 hash value of the **Verifier** value calculated in step 2.

5. Compare the results of step 3 and step 4. If the two hash values do not match, the password is incorrect.

2.3.4.10 \EncryptionInfo Stream (Agile Encryption)

The **\EncryptionInfo** stream (1) contains detailed information about the cryptography used to encrypt the **\EncryptedPackage** stream (1) (section 2.3.4.4) when agile encryption is used.



EncryptionVersionInfo (4 bytes): A Version structure (section 2.1.4), where Version.vMajor MUST be 0x0004 and Version.vMinor MUST be 0x0004.

Reserved (4 bytes): A value that MUST be 0x00000040.

XmlEncryptionDescriptor (variable): An XML element that MUST conform to the following XML schema namespace, as specified in [W3C-XSD]:

```
<?xml version="1.0" encoding="utf-8"?>
<xs:schema attributeFormDefault="unqualified" elementFormDefault="qualified"</pre>
   targetNamespace="http://schemas.microsoft.com/office/2006/encryption"
   xmlns="http://schemas.microsoft.com/office/2006/encryption"
   xmlns:xs="http://www.w3.org/2001/XMLSchema">
  <xs:simpleType name="ST SaltSize">
   <xs:restriction base="xs:unsignedInt">
      <xs:minInclusive value="1" />
      <xs:maxInclusive value="65536" />
    </xs:restriction>
  </xs:simpleType>
  <xs:simpleType name="ST BlockSize">
   <xs:restriction base="xs:unsignedInt">
      <xs:minInclusive value="2" />
      <xs:maxInclusive value="4096" />
   </xs:restriction>
  </xs:simpleType>
  <xs:simpleType name="ST KeyBits">
    <xs:restriction base="xs:unsignedInt">
      <xs:minInclusive value="8" />
    </xs:restriction>
  </xs:simpleType>
  <xs:simpleType name="ST HashSize">
    <xs:restriction base="xs:unsignedInt">
```

```
<xs:minInclusive value="1" />
      <xs:maxInclusive value="65536" />
   </xs:restriction>
  </xs:simpleType>
  <xs:simpleType name="ST SpinCount">
   <xs:restriction base="xs:unsignedInt">
     <xs:minInclusive value="0" />
     <xs:maxInclusive value="10000000" />
    </xs:restriction>
  </xs:simpleType>
  <xs:simpleType name="ST CipherAlgorithm">
   <xs:restriction base="xs:string">
      <xs:minLength value="1" />
    </xs:restriction>
  </xs:simpleType>
  <xs:simpleType name="ST_CipherChaining">
   <xs:restriction base="xs:string">
      <xs:minLength value="1" />
   </xs:restriction>
  </xs:simpleType>
  <xs:simpleType name="ST HashAlgorithm">
   <xs:restriction base="xs:string">
     <xs:minLength value="1" />
   </xs:restriction>
  </xs:simpleType>
  <xs:complexType name="CT KeyData">
   <xs:attribute name="saltSize" type="ST SaltSize" use="required" />
   <xs:attribute name="blockSize" type="ST BlockSize" use="required" />
   <xs:attribute name="keyBits" type="ST_KeyBits" use="required" />
   <xs:attribute name="hashSize" type="ST_HashSize" use="required" />
   <xs:attribute name="cipherAlgorithm" type="ST_CipherAlgorithm" use="required"</pre>
/>
   <xs:attribute name="cipherChaining" type="ST CipherChaining" use="required" />
   <xs:attribute name="hashAlgorithm" type="ST HashAlgorithm" use="required" />
   <xs:attribute name="saltValue" type="xs:base64Binary" use="required" />
  </xs:complexType>
  <xs:complexType name="CT DataIntegrity">
   <xs:attribute name="encryptedHmacKey" type="xs:base64Binary" use="required" />
    <xs:attribute name="encryptedHmacValue" type="xs:base64Binary" use="required"</pre>
/>
  </xs:complexType>
  <xs:complexType name="CT KeyEncryptor">
   <xs:sequence>
      <xs:any processContents="lax" />
   </xs:sequence>
   <xs:attribute name="uri" type="xs:token" />
  </xs:complexType>
  <xs:complexType name="CT KeyEncryptors">
     <xs:element name="keyEncryptor" type="CT_KeyEncryptor" minOccurs="1"</pre>
maxOccurs="unbounded" />
```

SaltSize: An unsigned integer that specifies the number of bytes used by a salt. It MUST be at least 1 and no greater than 65,536.

BlockSize: An unsigned integer that specifies the number of bytes used to encrypt one block of data. It MUST be at least 2, no greater than 4096, and a multiple of 2.

KeyBits: An unsigned integer that specifies the number of bits used by an encryption algorithm. It MUST be at least 8 and a multiple of 8.

HashSize: An unsigned integer that specifies the number of bytes used by a hash value. It MUST be at least 1, no greater than 65,536, and the same number of bytes as the hash algorithm emits.

SpinCount: An unsigned integer that specifies the number of times to iterate on a hash of a password. It MUST NOT be greater than 10,000,000.

CipherAlgorithm: A string that specifies the cipher algorithm. The values in the following table are defined.

Value	Cipher algorithm
AES	MUST conform to the AES algorithm.
RC2	MUST conform to the algorithm as specified in [RFC2268].<14>
RC4	MUST NOT be used.
DES	MUST conform to the DES algorithm. <a><15>
DESX	MUST conform to the algorithm as specified in [DRAFT-DESX].<16>
3DES	MUST conform to the algorithm as specified in [RFC1851].<17>
3DES_112	MUST conform to the algorithm as specified in [RFC1851].<18>

Values that are not defined MAY $\leq 19>$ be used, and a compliant implementation is not required to support all defined values. The string MUST be at least 1 character.

CipherChaining: A string that specifies the chaining mode used by **CipherAlgorithm**. For more details about chaining modes, see [BCMO800-38A]. It MUST be one of the values described in the following table.

Value	Chaining mode
ChainingModeCBC	Cipher block chaining (CBC)
ChainingModeCFB	Cipher feedback chaining (CFB), with an 8-bit window

HashAlgorithm: A string specifying a hashing algorithm. The values described in the following table are defined.

Value	Hash algorithm
SHA-1	MUST conform to the algorithm as specified in [RFC4634].
SHA256	MUST conform to the algorithm as specified in [RFC4634].
SHA384	MUST conform to the algorithm as specified in [RFC4634].
SHA512	MUST conform to the algorithm as specified in [RFC4634].
MD5	MUST conform to MD5.
MD4	MUST conform to the algorithm as specified in [RFC1320].
MD2	MUST conform to the algorithm as specified in [RFC1319].
RIPEMD-128	MUST conform to the hash functions specified in [ISO/IEC 10118].
RIPEMD-160	MUST conform to the hash functions specified in [ISO/IEC 10118].
WHIRLPOOL	MUST conform to the hash functions specified in [ISO/IEC 10118].

Values that are not defined MAY<20> be used, and a compliant implementation is not required to support all defined values. The string MUST be at least 1 character. For more information, see section $\underline{4}$.

KeyData: A complex type that specifies the encryption used within this element. The **saltValue** attribute is a base64-encoded binary value that is randomly generated. The number of bytes required to decode the **saltValue** attribute MUST be equal to the value of the **saltSize** attribute.

DataIntegrity: A complex type that specifies data used to verify whether the encrypted data passes an integrity check. It MUST be generated using the method specified in section 2.3.4.14. This type is composed of the following simple types:

- encryptedHmacKey: A base64-encoded value that specifies an encrypted key used in calculating the encryptedHmacValue.
- encryptedHmacValue: A base64-encoded value that specifies an HMAC derived from encryptedHmacKey and the encrypted data.

KeyEncryptor: A complex type that specifies the parameters used to encrypt an intermediate key, which is used to perform the final encryption of the document. To ensure extensibility, arbitrary elements can be defined to encrypt the intermediate key. The intermediate key MUST be the same for all **KeyEncryptor** elements. **PasswordKeyEncryptor** and **CertificateKeyEncryptor** are defined later in this section.

KeyEncryptors: A sequence of **KeyEncryptor** elements. Exactly one **KeyEncryptors** element MUST be present, and the **KeyEncryptors** element MUST contain at least one **KeyEncryptor**.

Encryption: A complex type composed of the following elements that specify the encryption properties:

- keyData: One KeyData element MUST be present.
- dataIntegrity: One DataIntegrity element MUST<21> be present.
- **keyEncryptors**: One **KeyEncryptors** sequence MUST be present.

The **KeyEncryptor** element, which MUST be used when encrypting password-protected agile encryption documents, is either a **PasswordKeyEncryptor** or a **CertificateKeyEncryptor**. Exactly one **PasswordKeyEncryptor** MUST be present. Zero or more **CertificateKeyEncryptor** elements are contained within the **KeyEncryptors** element. The **PasswordKeyEncryptor** is specified by the following schema:

```
<?xml version="1.0" encoding="utf-8"?>
<xs:schema attributeFormDefault="unqualified" elementFormDefault="qualified"</pre>
  targetNamespace="http://schemas.microsoft.com/office/2006/keyEncryptor/password"
   xmlns="http://schemas.microsoft.com/office/2006/keyEncryptor/password"
   xmlns:e="http://schemas.microsoft.com/office/2006/encryption"
   xmlns:xs="http://www.w3.org/2001/XMLSchema">
  <xs:import namespace="http://schemas.microsoft.com/office/2006/encryption"</pre>
schemaLocation="encryptionInfo.xsd" />
  <xs:simpleType name="ST PasswordKeyEncryptorUri">
    <xs:restriction base="xs:token">
     <xs:enumeration</pre>
value="http://schemas.microsoft.com/office/2006/keyEncryptor/password" />
    </xs:restriction>
  </xs:simpleType>
  <xs:complexType name="CT PasswordKeyEncryptor">
    <xs:attribute name="saltSize" type="e:ST SaltSize" use="required" />
    <xs:attribute name="blockSize" type="e:ST_BlockSize" use="required" />
    <xs:attribute name="keyBits" type="e:ST KeyBits" use="required" />
    <xs:attribute name="hashSize" type="e:ST HashSize" use="required" />
    <xs:attribute name="cipherAlgorithm" type="e:ST CipherAlgorithm" use="required"</pre>
   <xs:attribute name="cipherChaining" type="e:ST_CipherChaining" use="required"</pre>
    <xs:attribute name="hashAlgorithm" type="e:ST HashAlgorithm" use="required" />
    <xs:attribute name="saltValue" type="xs:base64Binary" use="required" />
    <xs:attribute name="spinCount" type="e:ST SpinCount" use="required" />
    <xs:attribute name="encryptedVerifierHashInput" type="xs:base64Binary"</pre>
use="required" />
    <xs:attribute name="encryptedVerifierHashValue" type="xs:base64Binary"</pre>
use="required" />
    <xs:attribute name="encryptedKeyValue" type="xs:base64Binary" use="required" />
  </xs:complexType>
  <xs:element name="encryptedKey" type="CT PasswordKeyEncryptor" />
</xs:schema>
```

saltSize: A SaltSize that specifies the size of the salt for a PasswordKeyEncryptor.

blockSize: A BlockSize that specifies the block size for a PasswordKeyEncryptor.

keyBits: A KeyBits that specifies the number of bits for a PasswordKeyEncryptor.

hashSize: A **HashSize** that specifies the size of the binary form of the hash for a **PasswordKeyEncryptor**.

cipherAlgorithm: A **CipherAlgorithm** that specifies the cipher algorithm for a **PasswordKeyEncryptor**. The cipher algorithm specified MUST be the same as the cipher algorithm specified for the **Encryption.keyData** element.

cipherChaining: A **CipherChaining** that specifies the cipher chaining mode for a **PasswordKeyEncryptor**.

hashAlgorithm: A HashAlgorithm that specifies the hashing algorithm for a PasswordKeyEncryptor. The hashing algorithm specified MUST be the same as the hashing algorithm specified for the Encryption.keyData element.

saltValue: A base64-encoded binary byte array that specifies the salt value for a **PasswordKeyEncryptor**. The number of bytes required by the decoded form of this element MUST be **saltSize**.

spinCount: A SpinCount that specifies the spin count for a PasswordKeyEncryptor.

encryptedVerifierHashInput: A base64-encoded value that specifies the encrypted verifier hash input for a **PasswordKeyEncryptor** used in password verification.

encryptedVerifierHashValue: A base64-encoded value that specifies the encrypted verifier hash value for a **PasswordKeyEncryptor** used in password verification.

encryptedKeyValue: A base64-encoded value that specifies the encrypted form of the intermediate key.

The **CertificateKeyEncryptor** is specified by the following schema:

```
<?xml version="1.0" encoding="utf-8"?>
<xs:schema attributeFormDefault="unqualified" elementFormDefault="qualified"</pre>
targetNamespace="http://schemas.microsoft.com/office/2006/keyEncryptor/certificate"
xmlns="http://schemas.microsoft.com/office/2006/keyEncryptor/certificate"
xmlns:e="http://schemas.microsoft.com/office/2006/encryption"
xmlns:xs="http://www.w3.org/2001/XMLSchema">
  <xs:import namespace="http://schemas.microsoft.com/office/2006/encryption"</pre>
schemaLocation="encryptionInfo.xsd" />
  <xs:simpleType name="ST PasswordKeyEncryptorUri">
    <xs:restriction base="xs:token">
      <xs:enumeration</pre>
value="http://schemas.microsoft.com/office/2006/keyEncryptor/certificate" />
   </xs:restriction>
  </xs:simpleType>
  <xs:complexType name="CT CertificateKeyEncryptor">
    <xs:attribute name="encryptedKeyValue" type="xs:base64Binary" use="required" />
    <xs:attribute name="X509Certificate" type="xs:base64Binary" use="required" />
    <xs:attribute name="certVerifier" type="xs:base64Binary" use="required" />
  </xs:complexType>
  <xs:element name="encryptedKey" type="CT CertificateKeyEncryptor" />
```

encryptedKeyValue: A base64-encoded value that specifies the encrypted form of the intermediate key, which is encrypted with the public key contained within the **X509Certificate** attribute.

X509Certificate: A base64-encoded value that specifies a **DER**-encoded **X.509** certificate (1) used to encrypt the intermediate key. The certificate (1) MUST contain only the public portion of the public-private key pair.

certVerifier: A base64-encoded value that specifies the HMAC of the binary data obtained by base64-decoding the **X509Certificate** attribute. The hashing algorithm used to derive the HMAC MUST be the hashing algorithm specified for the **Encryption.keyData** element. The secret key used to derive the HMAC MUST be the intermediate key.

If the intermediate key is reset, any **CertificateKeyEncryptor** elements are also reset to contain the new intermediate key, except that the **certVerifier** attribute MUST match the value calculated using the current intermediate key, to verify that the **CertificateKeyEncryptor** element actually encrypted the current intermediate key. If a **CertificateKeyEncryptor** element does not have a correct **certVerifier** attribute, it MUST be discarded.

2.3.4.11 Encryption Key Generation (Agile Encryption)

The encryption key for ECMA-376 document encryption [ECMA-376] using agile encryption MUST be generated by using the following method, which is derived from PKCS #5: Password-Based Cryptography Version 2.0 [RFC2898].

Let H() be a hashing algorithm as determined by the **PasswordKeyEncryptor.hashAlgorithm** element, H_n be the hash data of the n^{th} iteration, and a plus sign (+) represent concatenation. The password MUST be provided as an array of Unicode characters. Limitations on the length of the password and the characters used by the password are implementation-dependent. The initial password hash is generated as follows:

• $H_0 = H(salt + password)$

The salt used MUST be generated randomly. The salt MUST be stored in the **PasswordKeyEncryptor.saltValue** element contained within the **\EncryptionInfo** stream (1) as specified in section 2.3.4.10. The hash is then iterated by using the following approach:

• $H_n = H(iterator + H_{n-1})$

where **iterator** is an unsigned 32-bit value that is initially set to 0x00000000 and then incremented monotonically on each iteration until **PasswordKey.spinCount** iterations have been performed. The value of **iterator** on the last iteration MUST be one less than **PasswordKey.spinCount**.

The final hash data that is used for an encryption key is then generated by using the following method:

• $H_{final} = H(H_n + blockKey)$

where **blockKey** represents an array of bytes used to prevent two different blocks from encrypting to the same cipher text.

If the size of the resulting H_{final} is smaller than that of **PasswordKeyEncryptor.keyBits**, the key MUST be padded by appending bytes with a value of 0x36. If the hash value is larger in size than **PasswordKeyEncryptor.keyBits**, the key is obtained by truncating the hash value.

2.3.4.12 Initialization Vector Generation (Agile Encryption)

Initialization vectors are used in all cases for agile encryption. An initialization vector MUST be generated by using the following method, where H() is a hash function that MUST be the same as specified in section 2.3.4.11 and a plus sign (+) represents concatenation:

- 1. If a **blockKey** is provided, let **IV** be a hash of the **KeySalt** and the following value:
 - •blockKey:IV = H(KeySalt + blockKey)
- 2. If a **blockKey** is not provided, let **IV** be equal to the following value:
 - KeySalt:IV = KeySalt.
- 3. If the number of bytes in the value of **IV** is less than the the value of the **blockSize** attribute corresponding to the **cipherAlgorithm** attribute, pad the array of bytes by appending 0x36 until the array is **blockSize** bytes. If the array of bytes is larger than **blockSize** bytes, truncate the array to **blockSize** bytes.

2.3.4.13 PasswordKeyEncryptor Generation (Agile Encryption)

For agile encryption, the password key encryptor XML element specified in section $\underline{2.3.4.10}$ MUST be created as follows:

saltSize: Set this attribute to the number of bytes used by the binary form of the **saltValue** attribute. It MUST conform to a **SaltSize** type.

blockSize: Set this attribute to the number of bytes needed to contain an encrypted block of data, as defined by the **cipherAlgorithm** used. It MUST conform to a **BlockSize** type.

keyBits: Set this attribute to the number of bits needed to contain an encryption key, as defined by the **cipherAlgorithm** used. It MUST conform to a **KeyBits** type.

hashSize: Set this attribute to the number of bytes needed to contain the output of the hashing algorithm defined by the **hashAlgorithm** element. It MUST conform to a **HashSize** type.

cipherAlgorithm: Set this attribute to a string containing the cipher algorithm used to encrypt the **encryptedVerifierHashInput**, **encryptedVerifierHashValue**, and **encryptedKeyValue**. It MUST conform to a **CipherAlgorithm** type.

cipherChaining: Set this attribute to the cipher chaining mode used to encrypt **encryptedVerifierHashInput**, **encryptedVerifierHashValue**, and **encryptedKeyValue**. It MUST conform to a **CipherChaining** type.

hashAlgorithm: Set this attribute to the hashing algorithm used to derive the encryption key from the password and that is also used to obtain the **encryptedVerifierHashValue**. It MUST conform to a **HashAlgorithm** type.

saltValue: Set this attribute to a base64-encoded, randomly generated array of bytes. It MUST conform to a **SaltValue** type. The number of bytes required by the decoded form of this element MUST be **saltSize**.

spinCount: Set this attribute to the number of times to iterate the password hash when creating the key used to encrypt the **encryptedVerifierHashInput**, **encryptedVerifierHashValue**, and **encryptedKeyValue**. It MUST conform to a **SpinCount** type.

encryptedVerifierHashInput: This attribute MUST be generated by using the following steps:

- Generate a random array of bytes with the number of bytes used specified by the saltSize attribute.
- 2. Generate an encryption key as specified in section <u>2.3.4.11</u> by using the user-supplied password, the binary byte array used to create the **saltValue** attribute, and a **blockKey** byte array consisting of the following bytes: 0xfe, 0xa7, 0xd2, 0x76, 0x3b, 0x4b, 0x9e, and 0x79.
- 3. Encrypt the random array of bytes generated in step 1 by using the binary form of the **saltValue** attribute as an initialization vector as specified in section <u>2.3.4.12</u>. If the array of bytes is not an integral multiple of **blockSize** bytes, pad the array with 0x00 to the next integral multiple of **blockSize** bytes.
- 4. Use base64 to encode the result of step 3.

encryptedVerifierHashValue: This attribute MUST be generated by using the following steps:

- Obtain the hash value of the random array of bytes generated in step 1 of the steps for encryptedVerifierHashInput.
- 2. Generate an encryption key as specified in section <u>2.3.4.11</u> by using the user-supplied password, the binary byte array used to create the **saltValue** attribute, and a **blockKey** byte array consisting of the following bytes: 0xd7, 0xaa, 0x0f, 0x6d, 0x30, 0x61, 0x34, and 0x4e.
- 3. Encrypt the hash value obtained in step 1 by using the binary form of the **saltValue** attribute as an initialization vector as specified in section 2.3.4.12. If **hashSize** is not an integral multiple of **blockSize** bytes, pad the hash value with 0x00 to an integral multiple of **blockSize** bytes.
- 4. Use base64 to encode the result of step 3.

encryptedKeyValue: This attribute MUST be generated by using the following steps:

- 1. Generate a random array of bytes that is the same size as specified by the **Encryptor.KeyData.keyBits** attribute of the parent element.
- 2. Generate an encryption key as specified in section <u>2.3.4.11</u>, using the user-supplied password, the binary byte array used to create the **saltValue** attribute, and a **blockKey** byte array consisting of the following bytes: 0x14, 0x6e, 0x0b, 0xe7, 0xab, 0xac, 0xd0, and 0xd6.
- 3. Encrypt the random array of bytes generated in step 1 by using the binary form of the **saltValue** attribute as an initialization vector as specified in section 2.3.4.12. If the array of bytes is not an integral multiple of **blockSize** bytes, pad the array with 0x00 to an integral multiple of **blockSize** bytes.
- 4. Use base64 to encode the result of step 3.

2.3.4.14 DataIntegrity Generation (Agile Encryption)

The **DataIntegrity** element contained within an **Encryption** element MUST be generated by using the following steps:

- 1. Obtain the intermediate key by decrypting the **encryptedKeyValue** from a **KeyEncryptor** contained within the **KeyEncryptors** sequence. Use this key for encryption operations in the remaining steps of this section.
- Generate a random array of bytes, known as Salt, of the same length as the value of the KeyData.hashSize attribute.
- 3. Encrypt the random array of bytes generated in step 2 by using the binary form of the **KeyData.saltValue** attribute and a **blockKey** byte array consisting of the following bytes: 0x5f, 0xb2, 0xad, 0x01, 0x0c, 0xb9, 0xe1, and 0xf6 used to form an initialization vector as specified in section 2.3.4.12. If the array of bytes is not an integral multiple of **blockSize** bytes, pad the array with 0x00 to the next integral multiple of **blockSize** bytes.
- 4. Assign the **encryptedHmacKey** attribute to the base64-encoded form of the result of step 3.
- 5. Generate an HMAC, as specified in [RFC2104], of the encrypted form of the data (message), which the **DataIntegrity** element will verify by using the **Salt** generated in step 2 as the key. Note that the entire **EncryptedPackage** stream (1), including the **StreamSize** field, MUST be used as the message.
- 6. Encrypt the HMAC as in step 3 by using a **blockKey** byte array consisting of the following bytes: 0xa0, 0x67, 0x7f, 0x02, 0xb2, 0x2c, 0x84, and 0x33.
- 7. Assign the **encryptedHmacValue** attribute to the base64-encoded form of the result of step 6.

2.3.4.15 Data Encryption (Agile Encryption)

The **EncryptedPackage** stream (1) MUST be encrypted in 4096-byte segments to facilitate nearly random access while allowing CBC modes to be used in the encryption process.

The initialization vector for the encryption process MUST be obtained by using the zero-based segment number as a **blockKey** and the binary form of the **KeyData.saltValue** as specified in section 2.3.4.12. The block number MUST be represented as a 32-bit unsigned integer.

Data blocks MUST then be encrypted by using the initialization vector and the intermediate key obtained by decrypting the **encryptedKeyValue** from a **KeyEncryptor** contained within the **KeyEncryptors** sequence as specified in section <u>2.3.4.10</u>. The final data block MUST be padded to the next integral multiple of the **KeyData.blockSize** value. Any padding bytes can be used. Note that the **StreamSize** field of the **EncryptedPackage** field specifies the number of bytes of unencrypted data as specified in section <u>2.3.4.4</u>.

2.3.5 Office Binary Document RC4 CryptoAPI Encryption

The storages and streams (1) encrypted by Office binary document RC4 CryptoAPI encryption are specified in the documentation for the relevant application; for more information see [MS-DOC], [MS-XLS], and [MS-PPT]. The following subsections specify the structures and key generation methods used by the application.

2.3.5.1 RC4 CryptoAPI Encryption Header

The encryption header structure used for RC4 CryptoAPI encryption is specified as shown in the following diagram.

0	1	2	3	4	5	6	7	8	9	1 0	1	2	3	4	5	6	7	8	9	2 0	1	2	3	4	5	6	7	8	9	3	1
												E	Enci	ypt	ion\	Vers	sion	Info)												
	EncryptionHeader.Flags																														
	EncryptionHeaderSize																														
	EncryptionHeader (variable)																														
												Enc	ryp	tion	Ver	ifier	· (va	aria	ble))											

EncryptionVersionInfo (4 bytes): A **Version** structure (section <u>2.1.4</u>) that specifies the encryption version used to create the document and the encryption version required to open the document. **Version.vMajor** MUST be 0x0002, 0x0003, or 0x0004<<u>22></u> and **Version.vMinor** MUST be 0x0002.

EncryptionHeader.Flags (4 bytes): A copy of the **Flags** stored in the **EncryptionHeader** structure (section <u>3.10.1</u>) that is stored in this stream (1).

EncryptionHeaderSize (4 bytes): An unsigned integer that specifies the size, in bytes, of the **EncryptionHeader** structure.

EncryptionHeader (variable): An **EncryptionHeader** structure (section <u>2.3.2</u>) used to encrypt the structure. The values MUST be set as described in the following table.

Field	Value
Flags	The fCryptoAPI bit MUST be set. The fDocProps bit MUST be set if the document properties are not encrypted.
SizeExtra	MUST be 0x00000000.
AlgID	MUST be 0x00006801 (RC4 encryption).
AlgIDHash	MUST be 0x00008004 (SHA-1).
KeySize	MUST be greater than or equal to 0x00000028 bits and less than or equal to 0x00000080 bits, in increments of 8 bits. If set to 0x00000000, it MUST be interpreted as 0x00000028 bits. It MUST be compatible with the chosen cryptographic service provider (CSP).
ProviderType	MUST be 0x00000001.
Reserved1	Undefined and MUST be ignored.
Reserved2	MUST be 0x00000000 and MUST be ignored.
CSPName	MUST be set to a recognized CSP name that supports RC4 and SHA-1 algorithms

Field	Value
	with a key length compatible with the KeySize field value.<23>

EncryptionVerifier (variable): An **EncryptionVerifier** structure as specified in section <u>2.3.3</u> that is generated as specified in section <u>2.3.4.8</u>.

2.3.5.2 RC4 CryptoAPI Encryption Key Generation

The encryption key for RC4 CryptoAPI binary document encryption MUST be generated by using the following approach.

Let H() be a hashing algorithm as determined by the **EncryptionHeader.AlgIDHash** field, and a plus sign (+) represents concatenation. The password MUST be provided as an array of Unicode characters.

Limitations on the length of the password and the characters used by the password are implementation-dependent. For details about behavior variations, see [MS-DOC], [MS-XLS], and [MS-PPT]. Unless otherwise specified, the maximum password length MUST be 255 Unicode characters.

The password hash is generated as follows:

• $H_0 = H(salt + password)$

The **salt** used MUST be generated randomly and MUST be 16 bytes in size. The **salt** MUST be stored in the **EncryptionVerifier.Salt** field as specified in section 2.3.4.5. Note that the hash MUST NOT be iterated. See section 4 for additional notes.

After the hash has been obtained, the encryption key MUST be generated by using the hash data and a block number that is provided by the application. The encryption algorithm MUST be specified in the **EncryptionHeader.AlgID** field.

The method used to generate the hash data that is the input into the key derivation algorithm is as follows:

• $H_{final} = H(H_0 + block)$

The block number MUST be a 32-bit unsigned value provided by the application.

Let **keyLength** be the key length, in bits, as specified by the RC4 CryptoAPI Encryption Header **KeySize** field.

The first **keyLength** bits of H_{final} MUST be considered the derived encryption key, unless **keyLength** is exactly 40 bits long. An SHA-1 hash is 160 bits long, and the maximum RC4 key length is 128 bits; therefore, **keyLength** MUST be less than or equal to 128 bits. If **keyLength** is exactly 40 bits, the encryption key MUST be composed of the first 40 bits of H_{final} and 88 bits set to zero, creating a 128-bit key.

2.3.5.3 RC4 CryptoAPI EncryptedStreamDescriptor Structure

The RC4 CryptoAPI **EncryptedStreamDescriptor** structure specifies information about encrypted streams (1) and storages contained within an RC4 CryptoAPI Encrypted Summary stream (1) as specified in section 2.3.5.4. It is specified as shown in the following diagram.

0	1	2	3	4	5	6	7	8	9	1 0	1	2	3	4	5	6	7	8	9	2 0	1	2	3	4	5	6	7	8	9	3	1
	StreamOffset																														
	StreamSize																														
	Block															NameSize A B Unused															
														R	esei	vec	12														
												S	trea	amN	lam	e (\	/ari	able	e)												

StreamOffset (4 bytes): An unsigned integer that specifies the offset, in bytes, within the summary stream (1) where the encrypted stream (1) is written.

StreamSize (4 bytes): An unsigned integer that specifies the size, in bytes, of the encrypted stream (1).

Block (2 bytes): An unsigned integer that specifies the block number used to derive the encryption key for this encrypted stream (1).

NameSize (1 byte): An unsigned integer that specifies the number of characters used by the **StreamName** field, not including the terminating NULL character.

A – fStream (1 bit): A value that MUST be 1 if the encrypted data is a stream (1). It MUST be 0 if the encrypted data is a storage.

B - Reserved1 (1 bit): A value that MUST be 0 and MUST be ignored.

Unused (6 bits): A value that MUST be ignored.

Reserved2 (4 bytes): A value that MUST be ignored.

StreamName (variable): A null-terminated Unicode string specifying the name of the stream (1) (or storage) stored within the encrypted summary stream (1).

2.3.5.4 RC4 CryptoAPI Encrypted Summary Stream

When RC4 CryptoAPI encryption is used, an encrypted summary stream (1) MAY<a>24> be created. The name of the stream (1) MUST be specified by the application. If the encrypted summary stream (1) is present, the **\0x05DocumentSummaryInformation** stream (1) MUST be present, MUST conform to the details as specified in <a>[MS-OSHARED] section 2.3.3.2, and MUST contain no properties. The **\0x05SummaryInformation** stream (1) MUST NOT be present.

For details about the contents of the **\0x05SummaryInformation** and **\0x05DocumentSummaryInformation** streams (1), see [MS-OSHARED] section 2.3.3.2.1 and [MS-OSHARED] section 2.3.3.2.2.

For brevity, this section refers to the RC4 CryptoAPI Encrypted Summary stream (1) as the encrypted summary stream (1).

The stream (1) MUST have the format that is shown in the following diagram.

0	1	2	3	4	5	6	7	8	9	1 0	1	2	3	4	5	6	7	8	9	2 0	1	2	3	4	5	6	7	8	9	3	1
											Ś	Stre	aml	Des	crip	tor	Arra	ıyOf	fset	t											
	StreamDescriptorArraySize																														
	EncryptedStreamData (variable)																														
											En	cryp	oted	Str	eam	nDe:	scri	ptor	Cou	unt											
									Е	ncr	ypt	edS	trea	amE	esc	cript	torA	ırray	y (v	aria	ble)									

- **StreamDescriptorArrayOffset (4 bytes):** An unsigned integer that specifies the offset within the encrypted summary stream (1) where the first **EncryptedStreamDescriptor** structure is found.
- **StreamDescriptorArraySize (4 bytes):** An unsigned integer that specifies the number of bytes used by the **EncryptedStreamDescriptorArray** structure.
- **EncryptedStreamData (variable):** One or more encrypted streams (1) stored within the summary stream (1).
- **EncryptedStreamDescriptorCount (4 bytes):** An encrypted unsigned integer specifying the count of **EncryptedStreamDescriptor** structures (section 2.3.5.3).
- **EncryptedStreamDescriptorArray (variable):** One or more **EncryptedStreamDescriptor** structures that specify the offsets and names of the encrypted streams (1) and storages contained within the encrypted summary stream (1).

The encrypted summary stream (1) MUST be written as specified in the following steps:

- 1. Seek forward from the start of the encrypted summary stream (1) by 8 bytes to provide space for the **StreamDescriptorArrayOffset** and **StreamDescriptorArraySize** fields, which will be written in step 8. Let **BlockNumber** initially be 0x00000000.
- 2. If additional streams (1) or storages are provided by the application, for each stream (1) or storage the following steps MUST be performed:
 - 1. If the data is contained within a stream (1), retrieve the contents of the stream (1). Initialize the encryption key as specified in section 2.3.5.2, using a block number of 0x00000000, and encrypt the stream (1) data. Write the encrypted bytes into the encrypted summary stream (1).
 - 2. If the data is contained within a storage, convert the storage into a file as specified in [MS-CFB]. Initialize the encryption key as specified in section 2.3.5.2, using a block

- number of **BlockNumber**, and encrypt the storage data as a stream (1) of bytes. Write the encrypted bytes into the encrypted summary stream (1).
- 3. Set the fields within the associated **EncryptedStreamDescriptor** for the stream (1) or storage. Do not write it to the encrypted summary stream (1) yet.
- 4. Increment BlockNumber.
- 3. Generate or retrieve the entire contents of the \OxO5SummaryInformation stream (1). Initialize the encryption key as specified in section 2.3.5.2, using a block number of BlockNumber, and encrypt the \OxO5SummaryInformationStream data. Write the encrypted bytes into the encrypted summary stream (1). Increment BlockNumber.
- 4. Set the fields within the associated **EncryptedStreamDescriptor** for the **0x05SummaryInformation** stream (1). Do not write it to the encrypted summary stream (1) yet.
- 5. Generate or retrieve data contained within the **\0x05DocumentSummaryInformation** stream (1). Initialize the encryption key as specified in section <u>2.3.5.2</u>, using a block number of **BlockNumber**, and encrypt the **\0x05DocumentSummaryInformationStream** data. Write the encrypted bytes into the encrypted summary stream (1) immediately following the data written in step 2.
- 6. Set the fields within the associated **EncryptedStreamDescriptor** for the **\0x05DocumentSummaryInformation** stream (1). Do not write it to the encrypted summary stream (1) yet.
- 7. Write the EncryptedStreamDescriptorCount and EncryptedStreamDescriptorArray by initializing the encryption key as specified in section 2.3.5.2, using a block number of 0x0000000. Concatenate and encrypt the EncryptedStreamDescriptorCount and the EncryptedStreamDescriptor. Write the encrypted bytes into the encrypted summary stream (1).
- 8. Initialize the **StreamDescriptorArrayOffset** and **StreamDescriptorArraySize** fields to specify the encrypted location and size of the **EncryptedStreamDescriptorArray** within the encrypted summary stream (1). Initialize the encryption key as specified in section 2.3.5.2, using a block number of 0x00000000.

2.3.5.5 Password Verifier Generation

The password verifier uses an **EncryptionVerifier** structure, as specified in section 2.3.3. The password verifier **Salt** field MUST be populated with the salt created during password key generation, as specified in section 2.3.5.2. An additional 16-byte verifier is then hashed using the SHA-1 hashing algorithm specified in the encryption header structure, and encrypted using the key generated in section 2.3.5.2, with a block number of 0x00000000.

2.3.5.6 Password Verification

The password verification process is specified by the following steps:

- 1. Generate an encryption key as specified in section 2.3.3, using a block number of 0x00000000.
- 2. Decrypt the **EncryptedVerifier** field of the **EncryptionVerifier** structure to obtain the **Verifier** value. The resulting **Verifier** value MUST be an array of 16 bytes.

- Decrypt the EncryptedVerifierHash field of the EncryptionVerifier structure to obtain the hash of the Verifier value. The number of bytes used by the encrypted Verifier hash MUST be 20.
- 4. Calculate the SHA-1 hash value of the **Verifier** value calculated in step 2.
- 5. Compare the results of step 3 and step 4. If the two hash values do not match, the password is incorrect.

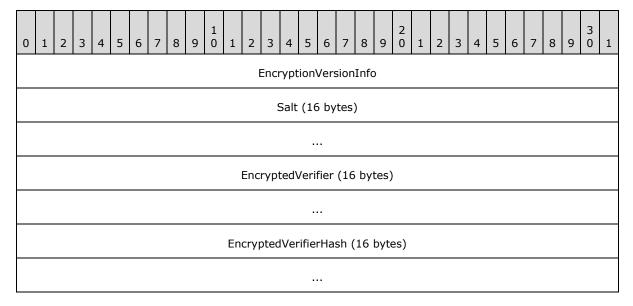
The RC4 decryption stream (1) MUST NOT be reset between the two decryption operations specified in steps 2 and 3.

2.3.6 Office Binary Document RC4 Encryption

Office binary document RC4 encryption does not alter the storages and streams (1) used. If a stream (1) is encrypted, it is encrypted in place. The following subsections specify the structures and key generation methods used by the application.

2.3.6.1 RC4 Encryption Header

The encryption header used for RC4 encryption is specified as shown in the following diagram.



EncryptionVersionInfo (4 bytes): A **Version** structure (section 2.1.4), where **Version.vMajor** MUST be 0x0001 and **Version.vMinor** MUST be 0x0001.

Salt (16 bytes): A randomly generated array of bytes that specifies the salt value used during password hash generation. It MUST NOT be the same data used for the verifier stored encrypted in the **EncryptedVerifier** field.

EncryptedVerifier (16 bytes): An additional 16-byte verifier encrypted using a 40-bit RC4 cipher initialized as specified in section <u>2.3.6.2</u>, with a block number of 0x00000000.

EncryptedVerifierHash (16 bytes): A 40-bit RC4 encrypted MD5 hash of the verifier used to generate the **EncryptedVerifier** field.

2.3.6.2 Encryption Key Derivation

The encryption key for Office binary document RC4 encryption is generated by using the following method: Let H() be the MD5 hashing algorithm, H_n be the hash data of the n^{th} iteration, and a plus sign (+) represent concatenation. The password MUST be provided as an array of Unicode characters.

Limitations on the length of the password and the characters used by the password are implementation-dependent. For details about behavior variations, see [MS-DOC] and [MS-XLS]. Unless otherwise specified, the maximum password length MUST be 255 Unicode characters.

The initial password hash is generated as follows.

• $H_0 = H(password)$

The salt used MUST be generated randomly and MUST be 16 bytes in size. The salt MUST be stored in the **Salt** field of the **BinaryRC4EncryptionHeader** structure (section <u>2.3.5.1</u>). The hash is then computed by using the following approach:

- 1. Let **TruncatedHash** be the first 5 bytes of H₀.
- 2. Let **IntermediateBuffer** be a 336-byte buffer.
- Form a 21-byte buffer by concatenating **TruncatedHash** plus the salt. Initialize
 IntermediateBuffer by copying the 21-byte buffer into **IntermediateBuffer** a total of 16 times.
- 4. Use the following: $H_1 = H(IntermediateBuffer)$.

After the final hash has been obtained, the encryption key MUST be generated by using the first 5 bytes of the final hash data and a block number that is provided by the application. The encryption algorithm MUST be RC4. The method used to generate the hash data that is the input into the key derivation algorithm is the following:

- Let TruncatedHash be the first 5 bytes of H₁.
- Use the following: H_{final} equals H(TruncatedHash + block).

The block number MUST be a 32-bit unsigned value provided by the application.

The first 128 bits of H_{final} MUST then be used as the derived encryption key.

2.3.6.3 Password Verifier Generation

The password verifier uses a **BinaryRC4EncryptionHeader** structure, as specified in section $\underline{2.3.6.1}$. The password verifier **Salt** field MUST be populated with the salt created during password key generation, as specified in section $\underline{2.3.6.2}$. An additional 16-byte verifier is then hashed by using the MD5 hashing algorithm and encrypted by using the key generated in section $\underline{2.3.6.2}$, with a block number of 0x00000000.

The RC4 decryption stream (1) MUST NOT be reset between decrypting **EncryptedVerifier** and **EncryptedVerifierHash**.

2.3.6.4 Password Verification

The password verification process is specified by the following steps:

57 / 113

[MS-OFFCRYPTO] — v20121003 Office Document Cryptography Structure Specification

Copyright © 2012 Microsoft Corporation.

- 1. Generate an encryption key as specified in section 2.3.6.2, using a block number of 0x00000000.
- 2. Decrypt the **EncryptedVerifier** field of the RC4 Encryption Header structure to obtain the **Verifier** value. The resuling **Verifier** value MUST be an array of 16 bytes.
- Decrypt the EncryptedVerifierHash field of the RC4 Encryption Header structure to obtain the hash of the Verifier value. The number of bytes used by the encrypted Verifier hash MUST be 16.
- 4. Calculate the MD5 hash value of the results of step 2.
- 5. Compare the results of step 3 and step 4. If the two hash values do not match, the password is incorrect.

The RC4 decryption stream (1) MUST NOT be reset between decrypting **EncryptedVerifier** and **EncryptedVerifierHash**.

2.3.7 XOR Obfuscation

XOR obfuscation is supported for backward compatibility with older file formats.

2.3.7.1 Binary Document Password Verifier Derivation Method 1

The **CreatePasswordVerifier_Method1** procedure specifies how a 16-bit password verifier is obtained from an ASCII password string. The password verifier is used in XOR obfuscation as well as for document write protection.

The **CreatePasswordVerifier_Method1** procedure takes the following parameter:

Password: An ASCII string that specifies the password to be used when generating the verifier.

```
FUNCTION CreatePasswordVerifier Method1
   PARAMETERS Password
   RETURNS 16-bit unsigned integer
   DECLARE Verifier AS 16-bit unsigned integer
   DECLARE PasswordArray AS array of 8-bit unsigned integers
   SET Verifier TO 0x0000
   SET PasswordArray TO (empty array of bytes)
   SET PasswordArray[0] TO Password.Length
   APPEND Password TO PasswordArray
   FOR EACH PasswordByte IN PasswordArray IN REVERSE ORDER
      IF (Verifier BITWISE AND 0x4000) is 0x0000
         SET Intermediate1 TO 0
      ELSE
         SET Intermediate1 TO 1
      ENDIF
      SET Intermediate2 TO Verifier MULTIPLED BY 2
      SET most significant bit of Intermediate2 TO 0
      SET Intermediate3 TO Intermediate1 BITWISE OR Intermediate2
      SET Verifier TO Intermediate3 BITWISE XOR PasswordByte
   ENDFOR
   RETURN Verifier BITWISE XOR 0xCE4B
```

For more information, see section $\underline{4}$.

2.3.7.2 Binary Document XOR Array Initialization Method 1

The **CreateXorArray_Method1** procedure specifies how a 16-byte XOR obfuscation array is initialized. The procedure takes the following parameter:

 Password: An ASCII string that specifies the password to be used to encrypt the data. Password MUST NOT be longer than 15 characters.

```
SET PadArray TO ( 0xBB, 0xFF, 0xFF, 0xBA, 0xFF, 0xFF, 0xB9, 0x80,
                  0x00, 0xBE, 0x0F, 0x00, 0xBF, 0x0F, 0x00)
SET InitialCode TO ( 0xE1F0, 0x1D0F, 0xCC9C, 0x84C0, 0x110C,
                     0x0E10, 0xF1CE, 0x313E, 0x1872, 0xE139,
                     0xD40F, 0x84F9, 0x280C, 0xA96A, 0x4EC3 )
SET XorMatrix TO ( 0xAEFC, 0x4DD9, 0x9BB2, 0x2745, 0x4E8A, 0x9D14, 0x2A09,
                   0x7B61, 0xF6C2, 0xFDA5, 0xEB6B, 0xC6F7, 0x9DCF, 0x2BBF,
                   0x4563, 0x8AC6, 0x05AD, 0x0B5A, 0x16B4, 0x2D68, 0x5AD0,
                   0x0375, 0x06EA, 0x0DD4, 0x1BA8, 0x3750, 0x6EA0, 0xDD40,
                   0xD849, 0xA0B3, 0x5147, 0xA28E, 0x553D, 0xAA7A, 0x44D5,
                   0x6F45, 0xDE8A, 0xAD35, 0x4A4B, 0x9496, 0x390D, 0x721A,
                   0xEB23, 0xC667, 0x9CEF, 0x29FF, 0x53FE, 0xA7FC, 0x5FD9,
                   0x47D3, 0x8FA6, 0x0F6D, 0x1EDA, 0x3DB4, 0x7B68, 0xF6D0,
                   0xB861, 0x60E3, 0xC1C6, 0x93AD, 0x377B, 0x6EF6, 0xDDEC,
                   0x45A0, 0x8B40, 0x06A1, 0x0D42, 0x1A84, 0x3508, 0x6A10,
                   0xAA51, 0x4483, 0x8906, 0x022D, 0x045A, 0x08B4, 0x1168,
                   0x76B4, 0xED68, 0xCAF1, 0x85C3, 0x1BA7, 0x374E, 0x6E9C,
                   0x3730, 0x6E60, 0xDCC0, 0xA9A1, 0x4363, 0x86C6, 0x1DAD,
                   0x3331, 0x6662, 0xCCC4, 0x89A9, 0x0373, 0x06E6, 0x0DCC,
                   0x1021, 0x2042, 0x4084, 0x8108, 0x1231, 0x2462, 0x48C4)
FUNCTION CreateXorArray Method1
   PARAMETERS Password
   RETURNS array of 8-bit unsigned integers
    DECLARE XorKey AS 16-bit unsigned integer
    DECLARE ObfuscationArray AS array of 8-bit unsigned integers
   SET XorKey TO CreateXorKey Method1 (Password)
   SET Index TO Password.Length
   SET ObfuscationArray TO (0x00, 0x00, 0x00, 0x00, 0x00, 0x00, 0x00, 0x00, 0x00,
                             0x00, 0x00, 0x00, 0x00, 0x00, 0x00, 0x00, 0x00)
    IF Index MODULO 2 IS 1
        SET Temp TO most significant byte of XorKey
        SET ObfuscationArray[Index] TO XorRor(PadArray[0], Temp)
       DECREMENT Index
       SET Temp TO least significant byte of XorKey
        SET PasswordLastChar TO Password[Password.Length MINUS 1]
```

```
SET ObfuscationArray[Index] TO XorRor(PasswordLastChar, Temp)
    END IF
    WHILE Index IS GREATER THAN to 0
        DECREMENT Index
        SET Temp TO most significant byte of XorKey
        SET ObfuscationArray[Index] TO XorRor(Password[Index], Temp)
        DECREMENT Index
        SET Temp TO least significant byte of XorKey
        SET ObfuscationArray[Index] TO XorRor(Password[Index], Temp)
    END WHILE
    SET Index TO 15
    SET PadIndex TO 15 MINUS Password. Length
    WHILE PadIndex IS greater than 0
        SET Temp TO most significant byte of XorKey
        SET ObfuscationArray[Index] TO XorRor(PadArray[PadIndex], Temp)
        DECREMENT Index
        DECREMENT PadIndex
        SET Temp TO least significant byte of XorKey
        SET ObfuscationArray[Index] TO XorRor(PadArray[PadIndex], Temp)
        DECREMENT Index
        DECREMENT PadIndex
    END WHILE
    RETURN ObfuscationArray
END FUNCTION
FUNCTION CreateXorKey Method1
    PARAMETERS Password
    RETURNS 16-bit unsigned integer
    DECLARE XorKey AS 16-bit unsigned integer
    SET XorKey TO InitialCode[Password.Length MINUS 1]
    SET CurrentElement TO 0x00000068
    FOR EACH Char IN Password IN REVERSE ORDER
        FOR 7 iterations
            IF (Char BITWISE AND 0x40) IS NOT 0
                SET XorKey TO XorKey BITWISE XOR XorMatrix[CurrentElement]
            END IF
            SET Char TO Char MULTIPLIED BY 2
            DECREMENT CurrentElement
        END FOR
    END FOR
   RETURN XorKey
END FUNCTION
FUNCTION XorRor
   PARAMETERS byte1, byte2
    RETURNS 8-bit unsigned integer
```

60 / 113

[MS-OFFCRYPTO] — v20121003 Office Document Cryptography Structure Specification

Copyright © 2012 Microsoft Corporation.

Release: October 8, 2012

```
RETURN Ror(byte1 XOR byte2)
END FUNCTION

FUNCTION ROr
PARAMETERS byte
RETURNS 8-bit unsigned integer

SET temp1 TO byte DIVIDED BY 2
SET temp2 TO byte MULTIPLIED BY 128
SET temp3 TO temp1 BITWISE OR temp2
RETURN temp3 MODULO 0x100

END FUNCTION
```

2.3.7.3 Binary Document XOR Data Transformation Method 1

Data transformed by Binary Document XOR Data Transformation Method 1 for encryption MUST be as specified in the **EncryptData_Method1** procedure. This procedure takes the following parameters:

- Password: An ASCII string that specifies the password to be used to encrypt the data.
- **Data:** An array of unsigned 8-bit integers that specifies the data to be encrypted.
- XorArrayIndex: An unsigned integer that specifies the initial index into the XOR obfuscation array to be used.

```
FUNCTION EncryptData_Method1
PARAMETERS Password, Data, XorArrayIndex
DECLARE XorArray as array of 8-bit unsigned integers

SET XorArray TO CreateXorArray_Method1(Password)

FOR Index FROM 0 TO Data.Length
    SET Value TO Data[Index]
    SET Value TO (Value rotate left 5 bits)
    SET Value TO Value BITWISE XOR XorArray[XorArrayIndex]
    SET DATA[Index] TO Value

INCREMENT XorArrayIndex
    SET XorArrayIndex TO XorArrayIndex MODULO 16
END FOR
END FUNCTION
```

Data transformed by the Binary Document XOR Data Transformation Method 1 for decryption MUST be as specified in the **DecryptData_Method1** procedure. This procedure takes the following parameters:

- Password: An ASCII string that specifies the password to be used to decrypt the data.
- **Data:** An array of unsigned 8-bit integers that specifies the data to be decrypted.
- XorArrayIndex: An unsigned integer that specifies the initial index into the XOR obfuscation array to be used.

```
FUNCTION DecryptData_Method1

PARAMETERS Password, Data, XorArrayIndex

DECLARE XorArray as array of 8-bit unsigned integers

SET XorArray TO CreateXorArray_Method1(Password)

FOR Index FROM 0 to Data.Length

SET Value TO Data[Index]

SET Value TO Value BITWISE XOR XorArray[XorArrayIndex]

SET Value TO (Value rotate right 5 bits)

SET Data[Index] TO Value

INCREMENT XorArrayIndex

SET XorArrayIndex TO XorArrayIndex MODULO 16

END FOR

END FUNCTION
```

2.3.7.4 Binary Document Password Verifier Derivation Method 2

The **CreatePasswordVerifier_Method2** procedure specifies how a 32-bit password verifier is obtained from a string of single-byte characters that has been transformed from a Unicode string. The password verifier is used in XOR obfuscation.

Two different approaches exist for preprocessing the password string to convert it from Unicode to single-byte characters:

- Using the current language code identifier (LCID), convert Unicode input into an ANSI string, as specified in [MS-UCODEREF]. Truncate the resulting string to 15 single-byte characters.
- For each input Unicode character, copy the least significant byte into the single-byte string, unless the least significant byte is 0x00. If the least significant byte is 0x00, copy the most significant byte. Truncate the resulting string to 15 characters.

When writing files, the second approach MUST be used. When reading files, both methods MUST be tried, and the password MUST be considered correct if either approach results in a match.

The **CreatePasswordVerifier_Method2** procedure takes the following parameter:

Password: A string of single-byte characters that specifies the password to be used to encrypt
the data. Password MUST NOT be longer than 15 characters. Password MUST be transformed
from Unicode to single-byte characters by using the method specified in this section.

```
FUNCTION CreatePasswordVerifier_Method2
PARAMETERS Password
RETURNS 32-bit unsigned integer

DECLARE Verifier as 32-bit unsigned integer
DECLARE KeyHigh as 16-bit unsigned integer
DECLARE KeyLow as 16-bit unsigned integer
SET KeyHigh TO CreateXorKey_Method1 (Password)
SET KeyLow TO CreatePasswordVerifier_Method1 (Password)
SET most significant 16 bits of Verifier TO KeyHigh
SET least significant 16 bits of Verifier TO KeyLow
```

62 / 113

[MS-OFFCRYPTO] — v20121003 Office Document Cryptography Structure Specification

Copyright © 2012 Microsoft Corporation.

Release: October 8, 2012

2.3.7.5 Binary Document XOR Array Initialization Method 2

The **CreateXorArray_Method2** procedure specifies how a 16-byte XOR obfuscation array is initialized. The procedure takes the following parameter:

Password: A string of single-byte characters that specifies the password to be used to encrypt
the data. Password MUST NOT be longer than 15 characters. Password MUST be transformed
from Unicode to single-byte characters by using the method specified in section 2.3.7.4, which
results in the password verifier matching.

```
FUNCTION CreateXorArray Method2
   PARAMETERS Password
   RETURNS array of 8-bit unsigned integers
   DECLARE Verifier as 32-bit unsigned integer
   DECLARE VerifierHighWord as 16-bit unsigned integer
   DECLARE KeyHigh as 8-bit unsigned integer
   DECLARE KeyLow as 8-bit unsigned integer
   SET Verifier TO CreatePasswordVerifier_Method2(Password)
   SET VerifierHighWord TO 16 most significant bits of Verifier
   SET KeyHigh TO 8 most significant bits of VerifierHighWord
   SET KeyLow TO 8 least significant bits of VerifierHighWord
   SET PadArray TO (0xBB, 0xFF, 0xFF, 0xBA, 0xFF, 0xFF, 0xB9, 0x80,
                     0x00, 0xBE, 0x0F, 0x00, 0xBF, 0x0F, 0x00)
   SET ObfuscationArray TO (0x00, 0x00, 0x00, 0x00, 0x00, 0x00, 0x00, 0x00, 0x00,
                             0x00, 0x00, 0x00, 0x00, 0x00, 0x00, 0x00, 0x00)
   SET Index TO 0
   WHILE Index IS LESS THAN Password. Length
        SET ObfuscationArray[Index] TO Password[Index]
       INCREMENT Index
   END WHILE
   WHILE Index IS LESS THAN 16
       SET ObfuscationArray[Index] TO PadArray[Index MINUS Password.Length]
       INCREMENT Index
   END WHILE
   SET Index TO 0
   WHILE Index IS LESS THAN 16
       SET Temp1 TO ObfuscationArray[Index] BITWISE XOR KeyLow
       SET ObfuscationArray[Index] TO Ror(Temp1)
       INCREMENT Index
       SET Temp1 TO ObfuscationArray[Index] BITWISE XOR KeyHigh
       SET ObfuscationArray[Index] TO Ror(Temp1)
       INCREMENT Index
   END WHILE
   RETURN ObfuscationArray
```

2.3.7.6 Binary Document XOR Data Transformation Method 2

Data transformed by Binary Document XOR data transformation method 2 takes the result of an XOR operation on each byte of input in sequence and the 16-byte XOR obfuscation array that is initialized as specified in section 2.3.7.2, except when the byte of input is 0x00 or the binary XOR of the input and the obfuscation array element is 0x00, in which case the byte of input is not modified. When the end of the XOR obfuscation array is reached, start again at the beginning.

2.3.7.7 Password Verification

Calculate the password verifier for the applicable password verifier derivation method, as specified in section 2.3.7.1 or section 2.3.7.4, depending on the document type. Compare the derived password verifier with the password verifier stored in the file. If the two do not match, the password is incorrect.

2.4 Document Write Protection

Document write protection is meant to discourage tampering with the file or sections of the file by users. See section 4.1.4 for more information.

Limitations on the length of the password and the characters used by the password are implementation-dependent. For more details about behavior variations, see [MS-DOC] and [MS-DOC">[MS-DOC] and [MS-DOC">[MS-DOC">[MS-DOC">[MS-DOC") and [MS-DOC">[MS-DOC">[MS-DOC") and [MS-DOC">[MS-DOC">[MS-DOC") and [MS-DOC">[MS-DOC">[MS-DOC") and [MS-DOC">[MS-DOC") and [MS-DOC">[MS-DOC">[MS-DOC") and [MS-DOC">[MS-DOC">[MS-DOC") and [MS-DOC">[MS-DOC">[MS-DOC") and [MS-DOC">[MS-DOC">[MS-DOC") and [MS-DOC">[MS-DOC") and [MS-DOC">[MS-DOC">[MS-DOC") and [MS-DOC">[MS-DOC">[MS-DOC") and [MS-DOC">[MS-DOC" and [MS-DOC">[MS-DOC" and [MS-DOC">[MS-DOC" and [MS-DOC">[MS-DOC" and [MS-DOC" and [MS-DOC" and [MS-DOC" and [MS-DOC" and [MS-DOC

2.4.1 ECMA-376 Document Write Protection

ECMA-376 document write protection [ECMA-376] is as specified in [ECMA-376] Part 4 Sections 2.15.1.28, 2.15.1.94, 3.2.12, and 4.3.1.17.<25>

2.4.2 Binary Document Write Protection

2.4.2.1 Binary Document Write Protection Method 1

Binary documents that conform to the file format as specified in [MS-DOC] MUST store the write protection password in the file in plaintext as specified in [MS-DOC] section 2.9.273.

2.4.2.2 Binary Document Write Protection Method 2

Binary documents that conform to the file format as specified in [MS-XLS] MUST store the write protection password verifier in the file, as specified in [MS-XLS] section 2.2.9 and created by using the method specified in section 2.3.7.1. When a binary document using write protection method 2 is write protected, the document can also be encrypted by using one of the methods specified in section 2.3.<26

2.4.2.3 Binary Document Write Protection Method 3

Binary documents that conform to the file format as specified in [MS-PPT] MUST store the write protection password in the file in plaintext, as specified in [MS-PPT] section 2.4.7. When a binary document using write protection method 3 is write protected, it SHOULD NOT<27> also be encrypted by using one of the methods specified in section 2.3.

If the user has not supplied an encryption password and the document is encrypted, the default encryption choice using the techniques specified in section 2.3 MUST be the following password: "\x2f\x30\x31\x48\x61\x6e\x6e\x65\x73\x20\x52\x75\x65\x73\x63\x68\x65\x72\x2f\x30\x31".

2.4.2.4 ISO Write Protection Method

Cases where binary documents use the following hashing algorithm, intended to be compatible with ISO/IEC 29500 (for more information, see [ISO/IEC29500-1:2011]), are specified in [MS-XLSB]. The ISO password hashing algorithm takes the following parameters:

• **Password:** An array of Unicode characters specifying the write protection password. The password MUST be a minimum of 1 and a maximum of 255 Unicode characters.

AlgorithmName: A Unicode string specifying the name of the cryptographic hash algorithm used to compute the password hash value. The values in the following table are reserved. (Values that are not defined MAY<28> be used, and a compliant implementation is not required to support all defined values. The string MUST be at least 1 character. See section 4 for additional information.)

Value	Hash algorithm
SHA-1	MUST conform to the details as specified in [RFC4634].
SHA-256	MUST conform to the details as specified in [RFC4634].
SHA-384	MUST conform to the details as specified in [RFC4634].
SHA-512	MUST conform to the details as specified in [RFC4634].
MD5	MUST conform to MD5.
MD4	MUST conform to the details as specified in [RFC1320].
MD2	MUST conform to the details as specified in [RFC1319].
RIPEMD-128	MUST conform to the details as specified in [ISO/IEC 10118].
RIPEMD-160	MUST conform to the details as specified in [ISO/IEC 10118].
WHIRLPOOL	MUST conform to the details as specified in [ISO/IEC 10118].

- **Salt:** An array of bytes that specifies the salt value used during password hash generation. When computing hashes for new passwords, this MUST be generated using an arbitrary pseudorandom function. When verifying a password, the salt value retrieved from the document MUST be used. The salt MUST NOT be larger than 65,536 bytes.
- **SpinCount:** A 32-bit unsigned integer that specifies the number of times to iterate on a hash of a password. It MUST NOT be greater than 10,000,000.

Let H() be an implementation of the hashing algorithm specified by **AlgorithmName**, iterator be an unsigned 32-bit integer, H_n be the hash data of the n^{th} iteration, and a plus sign (+) represent concatenation. The initial password hash is generated as follows.

• $H_0 = H(salt + password)$

The hash is then iterated using the following approach.

• $H_n = H(H_{n-1} + iterator)$

where **iterator** is initially set to 0 and is incremented monotonically on each iteration until **SpinCount** iterations have been performed. The value of **iterator** on the last iteration MUST be one less than **SpinCount**. The final hash is then $H_{final} = H_{SpinCount-1}$.

2.5 Binary Document Digital Signatures

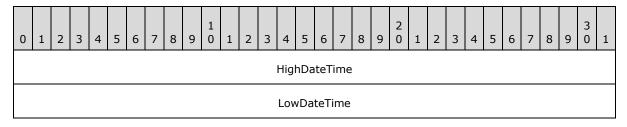
This section specifies the process used to create and store digital signatures within Office binary documents, and it specifies XML Advanced Electronic Signatures [XAdES] support for all documents using xmldsig digital signatures. There are two digital signature formats. The first is referred to as a CryptoAPI digital signature, and the second is referred to as an xmldsig digital signature.

The process used by ECMA-376 documents [ECMA-376] for xmldsig digital signatures is very similar to the process used by xmldsig digital signatures when applied to Office binary documents, as specified in [ECMA-376] Part 2 Section 12. Both document types use an XML signature format as specified in [XMLDSig]. For details about a schema reference, see [ECMA-376] Part 2 Section 12.2.4.

2.5.1 CryptoAPI Digital Signature Structures and Streams

2.5.1.1 TimeEncoding Structure

The **TimeEncoding** structure specifies a date and time in **Coordinated Universal Time (UTC)**, with the most significant 32 bits and the least significant 32 bits of the structure swapped. To be processed as a valid **UTC** time, **HighDateTime** and **LowDateTime** MUST be assigned to a **FILETIME** structure as specified in [MS-DTYP]. Because of the reverse ordering, the **HighDateTime** field MUST be assigned to the **dwHighDateTime** field of the **FILETIME** structure, and the **LowDateTime** field MUST be assigned to the **dwLowDateTime** field of the **FILETIME** structure. After the **HighDateTime** and **LowDateTime** fields are correctly assigned to a **FILETIME** structure, the UTC time can be obtained.




HighDateTime (4 bytes): An unsigned integer specifying the high order 32 bits of a **UTCTime**.

LowDateTime (4 bytes): An unsigned integer specifying the low order 32 bits of a **UTCTime**.

2.5.1.2 CryptoAPI Digital Signature CertificateInfo Structure

The CertificateInfo structure has the format that is shown in the following diagram.



66 / 113

[MS-OFFCRYPTO] — v20121003 Office Document Cryptography Structure Specification

Copyright © 2012 Microsoft Corporation.

Release: October 8, 2012

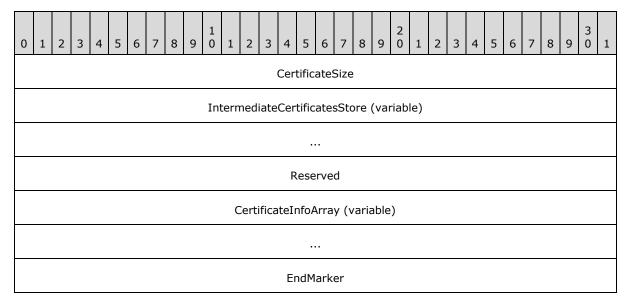
IssuerLength
ExpireTime
SignTime
AlgIDHash
SignatureSize
EncodedCertificateSize
Version
SerialNumberSize
IssuerBlobSize
Reserved
SignerName (variable)
IssuerName (variable)
Signature (variable)
EncodedCertificate (variable)
SerialNumber (variable)
IssuerBlob (variable)

...

- **CertificateInfoSize (4 bytes):** An unsigned integer specifying the number of bytes used by the remainder of this structure, not including **CertificateInfoSize**.
- **SignerLength (4 bytes):** An unsigned integer specifying the number of characters needed to store the **SignerName** field, not including the terminating null character.
- **IssuerLength (4 bytes):** An unsigned integer specifying the number of characters needed to store the **IssuerName** field, not including the terminating null character.
- **ExpireTime (8 bytes):** A **TimeEncoding** structure (section $\underline{2.5.1.1}$) specifying the expiration time of this signature.
- **SignTime (8 bytes):** A **TimeEncoding** structure specifying the time this signature was created.
- **AlgIDHash (4 bytes):** A signed integer specifying the algorithm identifier. It MUST be 0x00008003 (MD5).
- **SignatureSize (4 bytes):** An unsigned integer specifying the number of bytes used by the **Signature** field.
- **EncodedCertificateSize (4 bytes):** An unsigned integer specifying the number of bytes used by the **EncodedCertificate** field.
- **Version (4 bytes):** A value that MUST be 0x00000000.
- **SerialNumberSize (4 bytes):** An unsigned integer specifying the number of bytes used by the **SerialNumber** field.
- **IssuerBlobSize (4 bytes):** An unsigned integer specifying the number of bytes used by the **IssuerBlob** field.
- Reserved (4 bytes): A value that MUST be 0x00000000.
- SignerName (variable): A null-terminated Unicode string specifying the name of the signer.
- **IssuerName (variable):** A null-terminated Unicode string specifying the name of the issuer.
- **Signature (variable):** A binary representation of the signature, generated as specified in [RFC3280], except stored in little-endian form.
- **EncodedCertificate (variable):** An encoded representation of the certificate (1). MUST contain the ASN.1 [ITUX680-1994] DER encoding of an X.509 certificate (1). For more details, see [RFC3280].
- **SerialNumber (variable):** An array of bytes specifying the serial number of the certificate (1) as specified in [RFC3280], with the least significant byte first. Any leading 0x00 bytes MUST be truncated.
- **IssuerBlob (variable):** An ASN.1 structure as specified in IETF [RFC3280] section 4.1.2.4.

2.5.1.3 CryptoAPI Digital Signature Structure

A CryptoAPI digital signature structure MUST contain exactly one **IntermediateCertificatesStore** and MUST contain at least one CryptoAPI Digital Signature **CertificateInfo** structure (section <u>2.5.1.2</u>).



CertificateSize (4 bytes): An unsigned integer specifying the number of bytes in the **IntermediateCertificatesStore** field.

IntermediateCertificatesStore (variable): A binary representation of the certificates in the certificate chains of the certificates used to sign the document, excluding the self-signed root CA certificates and end-entity certificates. This store is generated as specified in [MS-OSHARED] section 2.3.9.1.

Reserved (4 bytes): A value that MUST be 0x00000000.

CertificateInfoArray (variable): An array that MUST contain a single **CertificateInfo** structure for every signature included in this stream (1).

EndMarker (4 bytes): A value that MUST be 0x00000000.

2.5.1.4 \ signatures Stream

A binary document containing a CryptoAPI digital signature MUST have a stream (1) named "_signatures" in the root storage. The contents of the **_signatures** stream (1) MUST contain exactly one CryptoAPI Digital Signature structure (section 2.5.1.3).

2.5.1.5 CryptoAPI Digital Signature Generation

The hash used to generate a document signature is created by recursively traversing the OLE compound file streams (1) and storages. Certain streams (1) and storages MUST NOT be used, as specified later in this section. A document MAY have more than one signature, each of which MUST be generated by using the **GenerateSignature** function. Each individual certificate (1) MUST be stored in the **CertificateInfoArray** of the CryptoAPI Digital Signature structure.

Let H() be a hashing function, which MUST be MD5, and a plus sign (+) represent concatenation. Let HashObject be an object that can be initialized, that can append data in blocks into the object, and that can finalize to extract the resultant hash value H_{final} .

Let **CISID** be the GUID identifier for an OLE compound file storage as specified in [MS-CFB].

Let **TimeStamp** be a **FILETIME** structure as specified in [MS-DTYP], containing the current system time, expressed in Coordinated Universal Time (UTC). **TimeStamp** MUST be stored in the CryptoAPI Digital Signature Structure **SignTime** field, as specified in section 2.5.1.3.

Let **ExcludedStorages** be defined as follows:

- 0x06DataSpaces
- 0x05Bagaagy23kudbhchAag5u2chNd

Let **ExcludedStreams** be defined as follows:

- _signatures
- 0x09DRMContent

```
FUNCTION GenerateSignature

PARAMETERS Storage, Certificate

RETURNS Signature

CALL HashObject.Initialize

CALL GenerateSignatureHash(Storage, HashObject, IsFiltered, AppFilter)

SET Hdata TO HashObject.Finalize

SET Hfinal TO H(Hdata + TimeStamp)

SET Signature TO RFC3447(Hfinal, Certificate)

RETURN Signature

END FUNCTION
```

In the **GenerateSignatureHash** function, **IsFiltered** MUST be **true** if the document conforms to the details as specified in [MS-XLS] and the stream (1) name is "Workbook" or if the document conforms to the details as specified in [MS-PPT] and the stream (1) name is "Current User". It MUST be **false** for all other document types and streams (1).

For documents that conform to the details as specified in [MS-XLS], let **AppFilter** be defined as the process specified in [MS-XLS] section 2.1.7.15, which appends data to **HashObject**, excluding a portion of the stream (1) from being used in the hashing operation.

For documents that conform to the details as specified in [MS-PPT], let **AppFilter** be defined as a process that returns without appending data to **HashObject**. The result is that the name of the **CurrentUser** stream (1) MUST be appended to the **HashObject**, but the data contained within the **CurrentUser** stream (1) MUST NOT be appended to the **HashObject**.

When stream (1) or storage names are appended to a **HashObject**, the terminating Unicode null character MUST NOT be included.

Let **SORT** be a string sorting method that is case sensitive and ascending and that skips any nonprintable characters, such that if two streams (1) named "Data" and "0x05DocumentSummaryInformation" are input, the stream (1) named "Data" is ordered first.

FUNCTION GenerateSignatureHash

70 / 113

[MS-OFFCRYPTO] — v20121003 Office Document Cryptography Structure Specification

Copyright © 2012 Microsoft Corporation.

Release: October 8, 2012

```
PARAMETERS Storage, HashObject, IsFiltered, AppFilter
   RETURNS VOID
   DECLARE StorageNameArray as (empty array of Unicode strings)
   DECLARE StreamNameArray as (empty array of Unicode strings)
   SET ClsID TO Storage.GUID
   CALL HashObject.AppendData(ClsID)
   FOR EACH Child IN Storage. Children
        IF Child IS a storage AND Child. Name NOT IN ExcludedStorages
           APPEND Child.Name to StorageNameArray
       END IF
        IF Child IS a stream AND Child.Name NOT IN ExcludedStreams
           APPEND Child.Name to StreamNameArray
        END IF
   END FOR
   SORT StorageNameArray
                             SORT StreamNameArray
   FOR EACH StreamName IN StreamNameArray
       CALL HashObject.AppendData(StreamName)
        SET ChildStream TO Storage.Children[StreamName]
        IF IsFiltered IS true
           CALL AppFilter(ChildStream, HashObject)
           CALL HashObject.AppendData(ChildStream.Data)
       ENDIF
   ENDFOR
   FOR EACH StorageName IN StorageNameArray
      CALL HashObject.AppendData(StorageName)
   SET ChildStorage TO Storage.Children[StorageName]
      CALL GenerateSignatureHash(ChildStorage, HashObject,
IsFiltered, AppFilter)
   END FOR
END FUNCTION
```

When signing H_{final} , the certificate (1) MUST be an RSA certificate (1) as specified in [RFC3447], and the signing operation MUST be performed as specified in [RFC3447] section 9.2.

If a document is protected as specified in section 2.2, the hash MUST be created by first appending the unencrypted form of the storage that is decrypted from the **0x09DRMContent** stream (1), followed by the entire original encrypted file storage with the **0x09DRMContent** stream (1) excluded as noted previously.

2.5.2 Xmldsig Digital Signature Elements

A binary document digital signature is specified as containing the elements that are specified in the following subsections. If not explicitly stated in each subsection, the content of an element MUST be generated as specified in [XMLDSig].

2.5.2.1 SignedInfo Element

The **SignedInfo** element MUST contain the following elements:

- CanonicalizationMethod, where the algorithm MUST be as specified in [Can-XML-1.0].
- Reference, where the URI attribute MUST be "#idPackageObject", and DigestMethod is provided by the application.
- Reference, where the URI attribute MUST be "#idOfficeObject", and DigestMethod is provided by the application.<30>

2.5.2.2 SignatureValue Element

The **SignatureValue** element contains the value of the signature, as specified in [XMLDSig].

2.5.2.3 KeyInfo Element

The **KeyInfo** element contains the key information, as specified in [XMLDSig].

2.5.2.4 idPackageObject Object Element

The **idPackageObject** element contains the following:

- A Manifest element as specified in [XMLDSig], which contains Reference elements corresponding to each stream (1) that is signed. Except for streams (1) and storages enumerated later in this section, all streams (1) and storages MUST be included in the Manifest element.
 DigestMethod is provided by the application. <31>
- A SignatureProperties element containing a SignatureProperty element with a time stamp, as specified in [ECMA-376] Part 2 Section 12.2.4.20.

When constructing the **Manifest** element, the following storages and any storages or streams (1) contained within listed storages MUST be excluded:

- 0x05Bagaaqy23kudbhchAaq5u2chNd
- 0x06DataSpaces
- Xmlsignatures
- MsoDataStore

The following streams (1) MUST also be excluded:

- 0x09DRMContent
- _signatures
- 0x05SummaryInformation
- 0x05DocumentSummaryInformation

If the document conforms to the details as specified in [MS-XLS], and the name of the stream (1) is Workbook, the stream (1) MUST be filtered as specified in [MS-XLS] section 2.1.7.21.

If the document conforms to the details as specified in [MS-PPT], the hash of the **CurrentUser** stream (1) MUST be calculated when verifying the signature as if the stream (1) were empty, which would be the result of hashing 0 bytes.

2.5.2.5 idOfficeObject Object Element

The idOfficeObject element contains the following:

A SignatureProperties element containing a SignatureProperty element, which MUST contain
a SignatureInfoV1 element that specifies the details of a digital signature in a document. The
following XML Schema specifies the contents of the SignatureProperty element:

```
<?xml version="1.0" encoding="utf-8"?>
<xsd:schema targetNamespace="http://schemas.microsoft.com/office/2006/digsig"</pre>
elementFormDefault="qualified" xmlns="http://schemas.microsoft.com/office/2006/digsig"
xmlns:xsd="http://www.w3.org/2001/XMLSchema">
    <xsd:simpleType name="ST PositiveInteger">
         <xsd:restriction base="xsd:int">
             <xsd:minExclusive value="0" />
         </xsd:restriction>
    </xsd:simpleType>
    <xsd:simpleType name="ST SignatureComments">
         <xsd:restriction base="xsd:string">
             <xsd:maxLength value="255" />
         </xsd:restriction>
    </xsd:simpleType>
    <xsd:simpleType name="ST SignatureProviderUrl">
         <xsd:restriction base="xsd:string">
             <xsd:maxLength value="2083" />
        </xsd:restriction>
    </xsd:simpleType>
    <xsd:simpleType name="ST SignatureText">
         <xsd:restriction base="xsd:string">
              <xsd:maxLength value="100" />
         </xsd:restriction>
    </xsd:simpleType>
    <xsd:simpleType name="ST SignatureType">
         <xsd:restriction base="xsd:int">
             <xsd:enumeration value="1"></xsd:enumeration>
             <xsd:enumeration value="2"></xsd:enumeration>
         </xsd:restriction>
    </xsd:simpleType>
    <xsd:simpleType name="ST Version">
         <xsd:restriction base="xsd:string">
             <xsd:maxLength value="64" />
         </xsd:restriction>
    </xsd:simpleType>
    <xsd:simpleType name="ST UniqueIdentifierWithBraces">
         <xsd:restriction base="xsd:string">
             $$ \times sd: pattern value = "\{[0-9a-fA-F]\{8\}\-[0-9a-fA-F]\{4\}\-[0-9a-fA-F]\{4\}\-[0-9a-fA-F]\{4\}\-[0-9a-fA-F]\{4\}\-[0-9a-fA-F]\{4\}\-[0-9a-fA-F]\{4\}\-[0-9a-fA-F]\{4\}\-[0-9a-fA-F]\{4\}\-[0-9a-fA-F]\{4\}\-[0-9a-fA-F]\{4\}\-[0-9a-fA-F]\{4\}\-[0-9a-fA-F]\{4\}\-[0-9a-fA-F]\{4\}\-[0-9a-fA-F]\{4\}\-[0-9a-fA-F]\{4\}\-[0-9a-fA-F]\{4\}\-[0-9a-fA-F]\{4\}\-[0-9a-fA-F]\{4\}\-[0-9a-fA-F]\{4\}\-[0-9a-fA-F]\{4\}\-[0-9a-fA-F]\{4\}\-[0-9a-fA-F]\{4\}\-[0-9a-fA-F]\{4\}\-[0-9a-fA-F]\{4\}\-[0-9a-fA-F]\{4\}\-[0-9a-fA-F]\{4\}\-[0-9a-fA-F]\{4\}\-[0-9a-fA-F]\{4\}\-[0-9a-fA-F]\{4\}\-[0-9a-fA-F]\{4\}\-[0-9a-fA-F]\{4\}\-[0-9a-fA-F]\{4\}\-[0-9a-fA-F]\{4\}\-[0-9a-fA-F]\{4\}\-[0-9a-fA-F]\{4\}\-[0-9a-fA-F]\{4\}\-[0-9a-fA-F]\{4\}\-[0-9a-fA-F]\{4\}\-[0-9a-fA-F]\{4\}\-[0-9a-fA-F]\{4\}\-[0-9a-fA-F]\{4\}\-[0-9a-fA-F]\{4\}\-[0-9a-fA-F]\{4\}\-[0-9a-fA-F]\{4\}\-[0-9a-fA-F]\{4\}\-[0-9a-fA-F]\{4\}\-[0-9a-fA-F]\{4\}\-[0-9a-fA-F]\{4\}\-[0-9a-fA-F]\{4\}\-[0-9a-fA-F]\{4\}\-[0-9a-fA-F]\{4\}\-[0-9a-fA-F]\{4\}\-[0-9a-fA-F]\{4\}\-[0-9a-fA-F]\{4\}\-[0-9a-fA-F]\{4\}\-[0-9a-fA-F]\{4\}\-[0-9a-fA-F]\{4\}\-[0-9a-fA-F]\{4\}\-[0-9a-fA-F]\{4\}\-[0-9a-fA-F]\{4\}\-[0-9a-fA-F]\{4\}\-[0-9a-fA-F]\{4\}\-[0-9a-fA-F]\{4\}\-[0-9a-fA-F]\{4\}\-[0-9a-fA-F]\{4\}\-[0-9a-fA-F]\{4\}\-[0-9a-fA-F]\{4\}\-[0-9a-fA-F]\{4\}\-[0-9a-fA-F]\{4\}\-[0-9a-fA-F]\{4\}\-[0-9a-fA-F]\{4\}\-[0-9a-fA-F]\{4\}\-[0-9a-fA-F]\{4\}\-[0-9a-fA-F]\{4\}\-[0-9a-fA-F]\{4\}\-[0-9a-fA-F]\{4\}\-[0-9a-fA-F]\{4\}\-[0-9a-fA-F]\{4\}\-[0-9a-fA-F]\{4\}\-[0-9a-fA-F]\{4\}\-[0-9a-fA-F]\{4\}\-[0-9a-fA-F]\{4\}\-[0-9a-fA-F]\{4\}\-[0-9a-fA-F]\{4\}\-[0-9a-fA-F]\{4\}\-[0-9a-fA-F]\{4\}\-[0-9a-fA-F]\{4\}\-[0-9a-fA-F]\{4\}\-[0-9a-fA-F]\{4\}\-[0-9a-fA-F]\{4\}\-[0-9a-fA-F]\{4\}\-[0-9a-fA-F]\{4\}\-[0-9a-fA-F]\{4\}\-[0-9a-fA-F]\{4\}\-[0-9a-fA-F]\{4\}\-[0-9a-fA-F]\{4\}\-[0-9a-fA-F]\{4\}\-[0-9a-fA-F]\{4\}\-[0-9a-fA-F]\{4\}\-[0-9a-fA-F]\{4\}\-[0-9a-fA-F]\{4\}\-[0-9a-fA-F]\{4\}\-[0-9a-fA-F]\{4\}\-[0-9a-fA-F]\{4\}\-[0-9a-fA-F]\{4\}\-[0-9a-fA-F]\{4\}\-[0-9a-fA-F]\{4\}\-[0-9a-fA-F]\{4\}\-[0-9a-fA-F]\{4\}\-[0-9a-fA-F]\{4\}\-[0-9a-fA-F]\{4\}\-[0-9a-fA-F]\{4\}\-[0-9a-fA-F]\{4\}\-[0-9a-fA-F]\{4\}\-[0-9a-fA-F]\{4\}\-[0-9a-fA-F]\{4\}\-[0-9a-fA-F]\{4\}\-[0-9a-fA-F]\{4\}\-[0-9a-fA-F]\{4\}\-[0-9a-fA-F]\{4\}\-[0-9a-fA-F]\{4\}\-[0-9a-fA-F]\{4\}\-[0-9a-fA-F]\{4\}\-[0-9a-fA-F]\{4\}\-[0-9a-fA-F]\{4\}\-
F]{4}\-[0-9a-fA-F]{12}\}|" />
         </xsd:restriction>
    </xsd:simpleType>
    <xsd:group name="EG RequiredChildren">
         <xsd:sequence>
              <xsd:element name="SetupID" type="ST UniqueIdentifierWithBraces"></xsd:element>
              <xsd:element name="SignatureText" type="ST_SignatureText"></xsd:element>
              <xsd:element name="SignatureImage" type="xsd:base64Binary"></xsd:element>
```

73 / 113

[MS-OFFCRYPTO] — v20121003 Office Document Cryptography Structure Specification

Copyright © 2012 Microsoft Corporation.

```
<xsd:element name="SignatureComments" type="ST SignatureComments"></xsd:element>
     <xsd:element name="WindowsVersion" type="ST Version"></xsd:element>
      <xsd:element name="OfficeVersion" type="ST Version"></xsd:element>
      <xsd:element name="ApplicationVersion" type="ST Version"></xsd:element>
      <xsd:element name="Monitors" type="ST PositiveInteger"></xsd:element>
      <xsd:element name="HorizontalResolution"</pre>
type="ST PositiveInteger"></xsd:element>
     <xsd:element name="VerticalResolution" type="ST PositiveInteger"></xsd:element>
     <xsd:element name="ColorDepth" type="ST PositiveInteger"></xsd:element>
     <xsd:element name="SignatureProviderId"</pre>
type="ST UniqueIdentifierWithBraces"></xsd:element>
      <xsd:element name="SignatureProviderUrl"</pre>
type="ST SignatureProviderUrl"></xsd:element>
     <xsd:element name="SignatureProviderDetails" type="xsd:int"></xsd:element>
     <xsd:element name="SignatureType" type="ST SignatureType"></xsd:element>
   </xsd:sequence>
 </xsd:group>
 <xsd:group name="EG_OptionalChildren">
   <xsd:sequence>
     <xsd:element name="DelegateSuggestedSigner" type="xsd:string"></xsd:element>
      <xsd:element name="DelegateSuggestedSigner2" type="xsd:string"></xsd:element>
     <xsd:element name="DelegateSuggestedSignerEmail"</pre>
type="xsd:string"></xsd:element>
     <xsd:element name="ManifestHashAlgorithm" type="xsd:anyURI"></xsd:element>
   </xsd:sequence>
 </xsd:group>
 <xsd:group name="EG OptionalChildrenV2">
   <xsd:sequence>
      <xsd:element name="Address1" type="xsd:string"></xsd:element>
      <xsd:element name="Address2" type="xsd:string"></xsd:element>
   </xsd:sequence>
 </xsd:group>
 <xsd:complexType name="CT SignatureInfoV1">
   <xsd:sequence>
     <xsd:group ref="EG RequiredChildren" />
     <xsd:group ref="EG OptionalChildren" minOccurs="0" />
   </xsd:sequence>
 </xsd:complexType>
 <xsd:complexType name="CT SignatureInfoV2">
                       <xsd:group ref="EG OptionalChildrenV2" minOccurs="0" />
   <xsd:sequence>
   </xsd:sequence>
 </xsd:complexType>
 <xsd:element name="SignatureInfoV1" type="CT SignatureInfoV1"></xsd:element>
 <xsd:element name="SignatureInfoV2" type="CT SignatureInfoV2"></xsd:element>
</xsd:schema>
```

The child elements of the **SignatureInfoV1** element are further specified as follows:

ApplicationVersion: The version of the application that created the digital signature.

ColorDepth: The color depth of the primary monitor of the computer on which the digital signature was created.

HorizontalResolution: The horizontal resolution of the primary monitor of the computer on which the digital signature was created.

ManifestHashAlgorithm: A URI that identifies the particular hash algorithm for the signature. The value of this element MUST be ignored.

74 / 113

[MS-OFFCRYPTO] — v20121003 Office Document Cryptography Structure Specification

Copyright © 2012 Microsoft Corporation.

Monitors: The count of monitors on the computer where the digital signature was created.

OfficeVersion: The version of the application suite that created the digital signature.

SetupID: A GUID that can be cross-referenced with the identifier of the signature line stored in the document content.

SignatureComments: The comments on the digital signature.

SignatureImage: An image for the digital signature.

SignatureProviderDetails: The details of the signature provider. The value MUST be an integer computed from a bitmask of the flags that are described in the following table.

Value	Description
0×00000000	Specifies that there are no restrictions on the provider's usage.
0x0000001	Specifies that the provider MUST only be used for the user interface (UI).
0x00000002	Specifies that the provider MUST only be used for invisible signatures.
0x00000004	Specifies that the provider MUST only be used for visible signatures.
0x00000008	Specifies that the application UI MUST be used for the provider.
0x00000010	Specifies that the application stamp UI MUST be used for the provider.

SignatureProviderId: The class identifier of the signature provider.<a><32>

SignatureProviderUrl: The URL of the software used to generate the digital signature.

SignatureText: The text of actual signature in the digital signature.

SignatureType: The type of the digital signature. Its value MUST be one of those in the following table.

Value	Description						
1	The digital signature MUST NOT be printed.						
2	The digital signature MUST be printed.						

If set to 2, there MUST be two additional objects in the signature with the following identifier values:

- idValidSigLnImg: The image of a valid signature.
- idInvalidSigLnImg: The image of an invalid signature.

VerticalResolution: The vertical resolution of the primary monitor of the computer on which the digital signature was created.

WindowsVersion: The version of the operating system on which the digital signature was created.

DelegateSuggestedSigner: The name of a person to whom the signature has been delegated.

DelegateSuggestedSigner2: The title of a person to whom the signature has been delegated.

DelegateSuggestedSignerEmail: The email address of a person to whom the signature has been delegated.

The child elements of the **SignatureInfoV2** element are specified as follows:

Address1: The location at which the signature was created.

Address2: The location at which the signature was created.

The optional **SignatureInfoV2** element is used to provide additional information to the **SignatureProductionPlace** element, which is specified in [XAdES] section 7.2.7.

2.5.2.6 XAdES Elements

XML Advanced Electronic Signatures [XAdES] extensions to xmldsig signatures MAY<33> be present in either binary or ECMA-376 documents [ECMA-376] when using xmldsig signatures. XAdES-EPES through XAdES-X-L extensions are specified within a signature. Unless otherwise specified, any optional elements as specified in [XAdES] are ignored.

The **Object** element containing the information as specified in [XAdES] has a number of optional elements, and many of the elements have more than one method specified. A document compliant with this file format uses the following options:

- The **SignedSignatureProperties** element MUST contain a **SigningCertificate** property as specified in [XAdES] section 7.2.2.
- A SigningTime element MUST be present as specified in [XAdES] section 7.2.1.
- A SignaturePolicyIdentifier element MUST be present as specified in [XAdES] section 7.2.3.
- If the information as specified in <a>[XAdES] contains a time stamp as specified by the requirements for XAdES-T, the time stamp information MUST be specified as an **EncapsulatedTimeStamp** element containing DER encoded ASN.1. data.
- If the information as specified in [XAdES] contains references to validation data, the certificates used in the certificate chain, except for the signing certificate (1), MUST be contained within the CompleteCertificateRefs element as specified in [XAdES] section 7.4.1. In addition, for the signature to be considered a well-formed XAdES-C signature, a CompleteRevocationRefs element MUST be present, as specified in [XAdES] section 7.4.2.
- If the information as specified in [XAdES] contains time stamps on references to validation data, the SigAndRefsTimestamp element as specified in [XAdES] section 7.5.1 and [XAdES] section 7.5.1.1 MUST be used. The SigAndRefsTimestamp element MUST specify the time stamp information as an EncapsulatedTimeStamp element containing DER encoded ASN.1. data.
- If the information as specified in [XAdES] contains properties for data validation values, the CertificateValues and RevocationValues elements MUST be constructed as specified in [XAdES] section 7.6.1 and [XAdES] section 7.6.2. Except for the signing certificate (1), all certificates used in the validation chain MUST be entered into the CertificateValues element.

There MUST be a **Reference** element specifying the digest of the **SignedProperties** element, as specified in [XAdES], section 6.2.1. A **Reference** element is placed in one of two parent elements, as specified in [XMLDSig]:

- The **SignedInfo** element of the top-level Signature XML.
- A **Manifest** element contained within an **Object** element.

A document compliant with this file format SHOULD<34> place the **Reference** element specifying the digest of the **SignedProperties** element within the **SignedInfo** element. If the **Reference** element is instead placed in a **Manifest** element, the containing **Object** element MUST have an **id** attribute set to "idXAdESReferenceObject".

2.5.3 _xmlsignatures Storage

Digital signatures MUST be stored as streams (1) contained in a storage named "_xmlsignatures", based on the root of the compound document. Streams (1) containing a signature MUST be named using a base-10 string representation of a random number. The name of the stream (1) MUST NOT be the same as an existing signature contained within the storage. A single signature is stored directly into each stream (1), as UTF-8 characters, with no leading header. The content of each stream (1) MUST be a valid signature as specified in [XMLDSig] and generated as specified in section 2.5.2. More than one signature can be present in the "_xmlsignatures" storage.

3 Structure Examples

This section provides examples of the following structures:

- An ECMA-376 document [ECMA-376] conforming to the **IRMDS** structure.
- Office binary data file structures with corresponding hexadecimal and graphical representation.

The example for the ECMA-376 document [ECMA-376] contains the following streams (1) and storages:

- 0x06DataSpaces storage:
 - •Version stream (1) containing a DataSpaceVersionInfo structure as specified in section 3.1.
 - •DataSpaceMap stream (1) containing a DataSpaceMap structure as specified in section 3.2.
 - •DataSpaceInfo storage:
 - DRMEncryptedDataSpace stream (1) containing a DataSpaceDefinition structure as described in section 3.3.
 - •TransformInfo storage:
 - 0x06Primary stream (1) containing an IRMDSTransformInfo structure as described in section 3.4.
 - EUL-ETRHA1143ZLUDD412YTI3M5CTZ stream (1) containing an
 EndUserLicenseHeader structure and a certificate chain as described in section 3.5.
- EncryptedPackage stream (1).
- **0x05SummaryInformation** stream (1).
- 0x05DocumentSummaryInformation stream (1).

Note that not all of the streams (1) and storages in the file, including the **0x05SummaryInformation** stream (1) and **0x05DocumentSummaryInformation** stream (1), are specified in the **IRMDS** structure, and examples are not provided for those streams (1) in this section. OLE compound files conforming to this structure frequently contain other storages and streams (1).

3.1 Version Stream

This section provides an example of a **Version** stream (1) that contains a **DataSpaceVersionInfo** structure (section 2.1.5).

```
000000000: 3C 00 00 4D 00 69 00 63 00 72 00 6F 00 73 00 00000010: 6F 00 66 00 74 00 2E 00 43 00 6F 00 6E 00 74 00 00000020: 61 00 69 00 6E 00 65 00 72 00 2E 00 44 00 61 00 00000030: 74 00 61 00 53 00 70 00 61 00 63 00 65 00 73 00 0000040: 01 00 00 01 00 00 00 01 00 00 00
```

0 1 2 3 4 5 6 7 8 9 0 1 2 3 4 5	6 7 8 9 0 1 2 3 4 5 6 7 8 9 0 1							
FeatureIdentifier (variable)								
ReaderVersion.vMajor	ReaderVersion.vMinor							
UpdaterVersion.vMajor	UpdaterVersion.vMinor							
WriterVersion.vMajor	WriterVersion.vMinor							

FeatureIdentifier (variable): "Microsoft.Container.DataSpaces" specifies the functionality for which this version information applies. This string is contained in a **UNICODE-LP-P4** structure (section 2.1.2); therefore, the first 4 bytes of the structure contain 0x0000003C, which specifies the length, in bytes, of the string. The string is not null-terminated.

ReaderVersion.vMajor (2 bytes): 0x0001 specifies the major component of the reader version of the software component that created this structure.

ReaderVersion.vMinor (2 bytes): 0x0000 specifies the minor component of the reader version of the software component that created this structure.

UpdaterVersion.vMajor (2 bytes): 0x0001 specifies the major component of the updater version of the software component that created this structure.

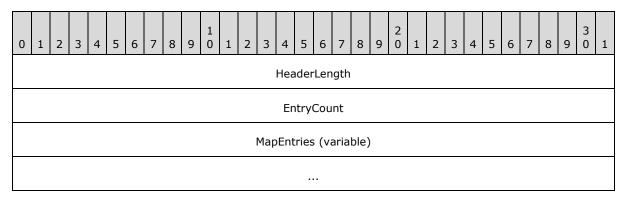
UpdaterVersion.vMinor (2 bytes): 0x0000 specifies the minor component of the updater version of the software component that created this structure.

WriterVersion.vMajor (2 bytes): 0x0001 specifies the major component of the writer version of the software component that created this structure.

WriterVersion.vMinor (2 bytes): 0x0000 specifies the minor component of the writer version of the software component that created this structure.

3.2 DataSpaceMap Stream

This section provides an example of a **DataSpaceMap** stream (1) that contains a **DataSpaceMap** structure (section 2.1.6). The **DataSpaceMap** structure, in turn, contains a **DataSpaceMapEntry** structure (section 2.1.6.1).



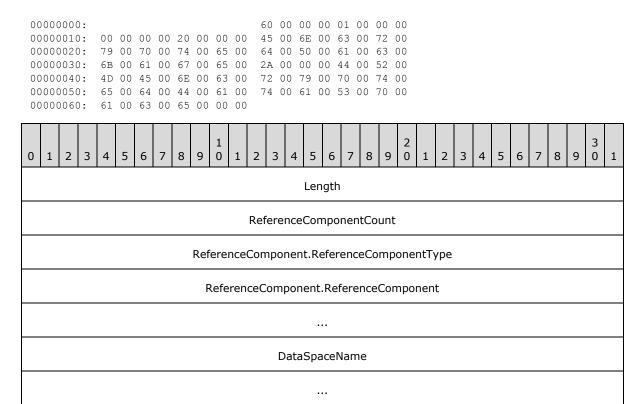
HeaderLength (4 bytes): 0x00000008 specifies the number of bytes in the **DataSpaceMap** structure before the first **MapEntry**.

EntryCount (4 bytes): 0x00000001 specifies the number of **DataSpaceMapEntry** items in the **MapEntries** array.

MapEntries (variable): The contents of the **MapEntries** array. For more information, see section 3.2.1.

3.2.1 DataSpaceMapEntry Structure

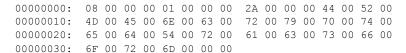
This section provides an example of a **DataSpaceMapEntry** structure (section $\underline{2.1.6.1}$).

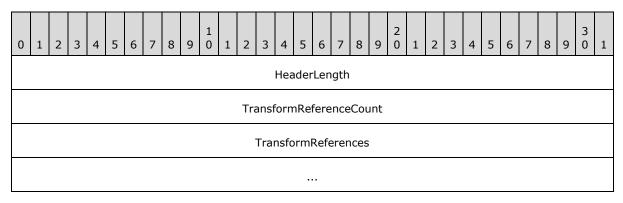


- **Length (4 bytes):** 0x00000060 specifies the size, in bytes, of the **DataSpaceMapEntry** structure.
- **ReferenceComponentCount (4 bytes):** 0x00000001 specifies the number of **DataSpaceReferenceComponent** items (section <u>2.1.6.2</u>) in the **ReferenceComponents** array.
- **ReferenceComponent.ReferenceComponentType (4 bytes):** 0x00000000 specifies that the referenced component is a stream (1).
- **ReferenceComponent.ReferenceComponent (variable):** "EncryptedPackage" specifies the functionality for which this version information applies. This string is contained in a **UNICODE-LP-P4** structure (section 2.1.2); therefore, the first 4 bytes of the structure contain 0x00000020, which specifies the length, in bytes, of the string. The string is not null-terminated. "EncryptedPackage" matches the name of the stream (1) in the OLE compound file that contains the protected contents.
- **DataSpaceName (variable):** "DRMEncryptedDataSpace" specifies the functionality that this version information applies to. This string is contained in a **UNICODE-LP-P4** structure; therefore, the first 4 bytes of the structure contain 0x0000002A, which specifies the length, in bytes, of the string. The string is not null-terminated; however, the structure is padded with 2 bytes to ensure that its length is a multiple of 4 bytes.

3.3 DRMEncryptedDataSpace Stream

This section provides an example of a stream (1) in the $\oldsymbol{\sc No.06DataSpaces}\DataSpaceInfo$ storage (section 2.2.2) that contains a **DataSpaceDefinition** structure (section 2.1.7).






- **HeaderLength (4 bytes):** 0x00000008 specifies the number of bytes in the **DataSpaceDefinition** before the **TransformReferences** field.
- **TransformReferenceCount (4 bytes):** 0x00000001 specifies the number of items in the **TransformReferences** array.
- **TransformReferences (variable):** "DRMEncryptedTransform" specifies the transform associated with this **DataSpaceDefinition** structure. This string is contained in a **UNICODE-LP-P4** structure (section 2.1.2); therefore, the first 4 bytes of the structure contain 0x000002A, which specifies the length, in bytes, of the string. The string is not null-

terminated; however, the structure is padded with 2 bytes to ensure that its length is a multiple of 4 bytes. "DRMEncryptedTransform" matches the name of the transform storage contained in the **\0x06DataSpaces\TransformInfo** storage (section <u>2.2.3</u>).

3.4 0x06Primary Stream

This section provides an example of a **0x06Primary** stream (1) that contains an **IRMDSTransformInfo** structure (section <u>2.2.6</u>). Note that the first portion of this structure consists of a **TransformInfoHeader** structure (section <u>2.1.8</u>).



- **TransformInfoHeader.TransformLength (4 bytes):** 0x00000058 specifies the number of bytes in this structure before **TransformInfoHeader.TransformName**.
- **TransformInfoHeader.TransformType (4 bytes):** 0x00000001 specifies the type of transform to be applied.
- **TransformInfoHeader.TransformID** (variable): "{C73DFACD-061F-43B0-8B64-0C620D2A8B50}" specifies a unique, invariant identifier associated with this transform. This string is contained in a **UNICODE-LP-P4** structure (section <u>2.1.2</u>); therefore, the first 4 bytes of the structure contain 0x0000004C, which specifies the length, in bytes, of the string. The string is not null-terminated.
- **TransformInfoHeader.TransformName (variable):** "Microsoft.Metadata.DRMTransform" specifies the logical name of the transform. This string is contained in a **UNICODE-LP-P4** structure; therefore, the first 4 bytes of the structure contain 0x0000003E, which specifies the length, in bytes, of the string. The string is not null-terminated; however, the structure is padded with 2 bytes to ensure that its length is a multiple of 4 bytes.
- **TransformInfoHeader.ReaderVersion.vMajor (2 bytes):** 0x0001 specifies the major component of the reader version of the software component that created this structure.
- **TransformInfoHeader.ReaderVersion.vMinor (2 bytes):** 0x0000 specifies the minor component of the reader version of the software component that created this structure.
- **TransformInfoHeader.UpdaterVersion.vMajor (2 bytes):** 0x0001 specifies the major component of the updater version of the software component that created this structure.
- **TransformInfoHeader.UpdaterVersion.vMinor (2 bytes):** 0x0000 specifies the minor component of the updater version of the software component that created this structure.
- **TransformInfoHeader.WriterVersion.vMajor (2 bytes):** 0x0001 specifies the major component of the writer version of the software component that created this structure.
- **TransformInfoHeader.WriterVersion.vMinor (2 bytes):** 0x0000 specifies the minor component of the writer version of the software component that created this structure.
- **ExtensibilityHeader (4 bytes):** 0x00000004 specifies that no further information exists in the **ExtensibilityHeader** structure (section 2.2.5).
- **XrMLLicense (variable):** An XrML license as described in [MS-RMPR]. This string is contained in a **UTF-8-LP-P4** structure (section 2.1.3); therefore, the first 4 bytes of the structure contain 0x00002F26, which specifies the length, in bytes, of the string. The string is not null-terminated; however, the structure is padded with 2 bytes to ensure that its length is a multiple of 4 bytes.

3.5 EUL-ETRHA1143ZLUDD412YTI3M5CTZ Stream

This section provides an example of an end-user license stream (1) (section $\underline{2.2.7}$), which contains an **EndUserLicenseHeader** structure (section $\underline{2.2.9}$) followed by a certificate chain containing one use license.

```
000000000: 48 00 00 40 00 00 00 56 77 42 70 41 47 34 41 00000010: 5A 41 42 76 41 48 63 41 63 77 41 36 41 48 55 41 00000020: 63 77 42 6C 41 48 49 41 51 41 42 6A 41 47 38 41 00000030: 62 67 42 30 41 47 38 41 63 77 42 76 41 43 34 41 00000040: 59 77 42 76 41 47 30 41 94 BE 00 00 3C 3F 78 6D 00000050: 6C 20 76 65 72 73 69 6F 6E 3D 22 31 2E 30 22 3F
```

83 / 113

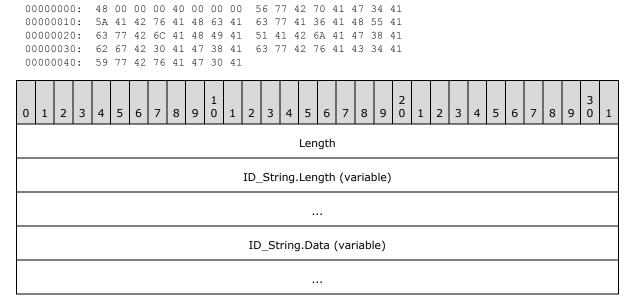
```
00000060: 3E 3C 43 45 52 54 49 46 49 43 41 54 45 43 48 41
00000070: 49 4E 3E 3C 43 45 52 54 49 46 49 43 41 54 45 3E
00000080: 50 41 42 59 41 48 49 41 54 51 42 4D 41 43 41 41
00000090: 64 67 42 6C 41 48 49 41
                                    63 77 42 70 41 47 38 41
000000a0: 62 67 41 39 41 43 49 41
                                    4D 51 41 75 41 44 49 41
000000b0: 49 67 41 67 41 48 67 41
                                    62 51 42 73 41 47 34 41
000000c0: 63 77 41 39 41 43 49 41
                                    49 67 41 67 41 48 41 41
000000d0: 64 51 42 79 41 48 41 41 62 77 42 7A 41 47 55 41
000000e0: 50 51 41 69 41 45 4D 41 62 77 42 75 41 48 51 41
000000f0: 5A 51 42 75 41 48 51 41 4C 51 42 4D 41 47 6B 41
00000100: 59 77 42 6C 41 47 34 41 63 77 42 6C 41 43 49 41
00000110: 50 67 41 38 41 45 49 41 54 77 42 45 41 46 6B 41
00000120: 49 41 42 30 41 48 6B 41 63 41 42 6C 41 44 30 41
00000130: 49 67 42 4D 41 45 6B 41 51 77 42 46 41 45 34 41
00000140: 55 77 42 46 41 43 49 41 49 41 42 32 41 47 55 41 00000150: 63 67 42 7A 41 47 6B 41 62 77 42 75 41 44 30 41
00000160: 49 67 41 7A 41 43 34 41 4D 41 41 69 41 44 34 41
00000170: 50 41 42 4A 41 46 4D 41 55 77 42 56 41 45 55 41
00000180: 52 41 42 55 41 45 6B 41 54 51 42 46
```

Bytes 0x00000000 through 0x000000047 specify an **EndUserLicenseHeader** structure (section 2.2.9). The contents of this section are illustrated in section 3.5.1.

Byte 0x00000048 through the end of this stream (1) specify a certificate chain stored in a **UTF-8-LP-P4** structure (section 2.1.3). The contents of this section are illustrated in section 3.5.2.

3.5.1 EndUserLicenseHeader Structure

This section provides an example of an **EndUserLicenseHeader** structure (section 2.2.9) containing one **LicenseId** (section 2.2.8).



Length (4 bytes): 0x00000048 specifies the size of the EndUserLicenseHeader structure.


ID_String.Length (variable): 0x00000040 specifies the size of the ASCII string that follows. Note that ID_String.Size and ID_String.Data together form a UTF-8-LP-P4 structure (section 2.1.3).

ID_String.Data (variable):

"VwBpAG4AZABvAHcAcwA6AHUAcwBlAHIAQABjAG8AbgB0AG8AcwBvAC4AYwBvAG0A" specifies a base64-encoded **LicenseId** that has the value "Windows:user@contoso.com".

3.5.2 Certificate Chain

This section provides an example of a certificate chain contained in an end-user license stream (1) (section 2.2.7).



Length (4 bytes): $0 \times 00000BE94$ specifies the size of the ASCII string that follows. Note that **Length** and **Data** together form a **UTF-8-LP-P4** structure (section 2.1.3).

Data (variable): <?xml version="1.0"?><CERTIFICATECHAIN><CERTIFICATE>PABYAH IATQBMACAAdgBlAHIAcwBp... specifies an encoded certificate chain.

The **Data** field has been transformed from the form of certificate chain, as described in [MS-RMPR], in the following way:

1. The original SOAP response contained the following certificate chain:

85 / 113

2. The body of the **Certificate** element was then base64-encoded to yield the following:

PABYAHIATQBMACAAdgBlAHIAcwBpAG8AbgA9ACIAMQAuADIAIgAgAHgAbQBsAG4AcwA9ACIAIgAgAHAAdQByAH AAbwBzAGUAPQAiAEMAbwBuAHQAZQBuAHQALQBMAGkAYwBlAG4AcwBlACIAPgA8AEIATwBEAFkAIAB0AHkAcABl AD0AIgBMAEkAQwBFAE4AUwBFACIAIAB2AGUAcgBzAGkAbwBuAD0AIgAzAC4AMAAiAD4APABJAFMAUwBVAEUARA BUAEkATQBF...

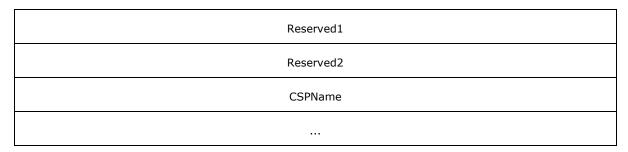
- The base64-encoded string was then placed in a Certificate element, again in a CertificateChain element, and finally prefixed with "<?xml version="1.0"?>".
- 4. The final value of **Data** is thus as follows:

<?xml version="1.0"?><CERTIFICATECHAIN><CERTIFICATE>PABYAHIATQBMACAAdgBlAH
IAcwBpAG8Abga9ACIAMQAuADIAIGAGAHGAbQBsAG4AcwA9ACIAIGAGAHAAdQByAHAAbwBzAGUAPQAiAEMAbwBu
AHQAZQBuAHQALQBMAGKAYwBlAG4AcwBlACIAPga8AEIATwBEAFKAIAB0AHKAcABlAD0AIGBMAEKAQwBFAE4AUw
BFACIAIAB2AGUAcgBzAGKAbwBuAD0AIGAzAC4AMAAiAD4APABJAFMAUwBVAEUARABUAEKATQBF...

3.6 EncryptionHeader Structure

This section provides an example of an **EncryptionHeader** structure (section $\underline{2.3.2}$) used by Office Binary Document RC4 CryptoAPI Encryption (section $\underline{2.3.5}$) to specify the encryption properties for an encrypted stream (1).

00001400: 00001410: 00001420: 00001430: 00001440: 00001450: 00001470:	01 63 42 70 69	00	00 72 61 74 63	00 00 00 00 00	6F 73 6F	0A 00 00 00	86 73 65 67 50	02 00 00 00	00 61 20 72 72	F 01 0 01 2 01 2 01	0 0 0 6 0 4 0 6	00 0 66 0 13 0 51 0	00 2	04 (28 (4D (74 (72 (70 (76 (2E (00 00 00 00 00 00 00 00 00 00 00 00 00	00 69 20 79 68	00 00 00 00 00											
0 1 2 3	4	5	6	7	8	9	1 0	1	2	3	4	5	6	7	8	9	2	1	2	3	4	5	6	7	8	9	3	1
	Flags																											
	SizeExtra																											
	AlgID																											
AlgIDHash																												
KeySize																												
ProviderType																												



Flags (4 bytes): 0x00000004 specifies that the encryption algorithm uses CryptoAPI encryption.

SizeExtra (4 bytes): 0x00000000 is the value in a reserved field.

AlgID (4 bytes): 0x00006801 specifies that the encryption algorithm used is RC4.

AlgIDHash (4 bytes): 0x00008004 specifies that SHA-1 is the hashing algorithm that is used.

KeySize (4 bytes): 0x00000028 specifies that the key is 40 bits long.

ProviderType (4 bytes): 0x00000001 specifies that RC4 is the provider type.

Reserved1 (4 bytes): 0x2860AB0 is the value in a reserved field.

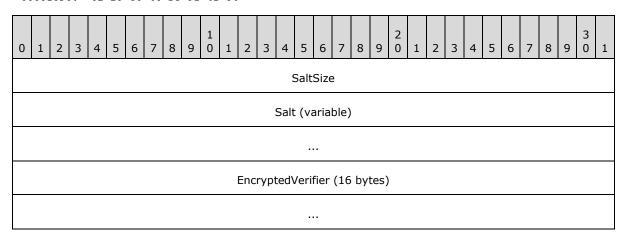
Reserved2 (4 bytes): 0x00000000 is the value in a reserved field.

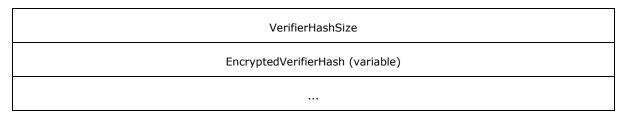
CSPName (variable): "Microsoft Base Cryptographic Provider v1.0" specifies the name of the cryptographic provider supplying the RC4 implementation that was used to encrypt the file.

3.7 EncryptionVerifier Structure

This section provides an example of an **EncryptionVerifier** structure (section $\underline{2.3.3}$) using AES encryption.

```
000018B0: 10 00 00 92 25 50 F6 B6 4F FE 5B D3 96 DF 5E 000018C0: E9 17 DA 3A BF 86 E1 8F 64 9D 17 D0 A5 41 D9 45 000018D0: CE FD 96 0C 14 00 00 00 12 FF DC 88 A1 BD 26 23 000018E0: 59 32 27 1F 73 0B 8F 79 4E 45 DA B3 AB 08 04 F4 000018F0: 0B B9 50 46 D3 91 41 84
```

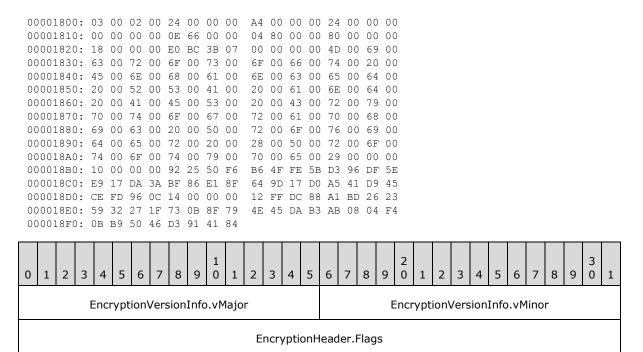


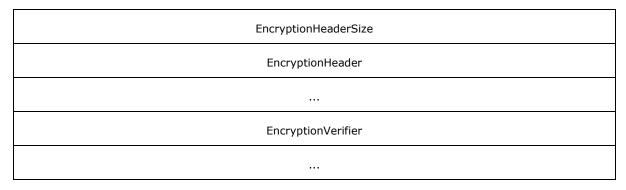


- **SaltSize (4 bytes):** 0x00000010 specifies the number of bytes used by the **Salt** field and the number of bytes used by **EncryptedVerifier** field.
- **Salt (variable):** "92 25 50 F6 B6 4F FE 5B D3 96 DF 5E E9 17 DA 3A" specifies a randomly generated value used when generating the encryption key.
- **EncryptedVerifier (16 bytes):** An encrypted form of a randomly generated, 16-byte verifier value, which is the randomly generated **Verifier** value encrypted using the algorithm chosen by the implementation—for example, "BF 86 E1 8F 64 9D 17 D0 A5 41 D9 45 CE FD 96 0C".
- **VerifierHashSize (4 bytes):** 0x00000014 specifies the number of bytes used by the hash of the randomly generated **Verifier**.
- **EncryptedVerifierHash (variable):** An array of bytes that contains the encrypted form of the hash of the randomly generated **Verifier** value—for example, "12 FF DC 88 A1 BD 26 23 59 32 27 1F 73 0B 8F 79 4E 45 DA B3 AB 08 04 F4 0B B9 50 46 D3 91 41 84".

3.8 \EncryptionInfo Stream

This section provides an example of an **\EncryptionInfo** stream (1) containing detailed information used to initialize the cryptography that is used to encrypt the **\EncryptedPackage** stream (1).





EncryptionVersionInfo.vMajor (2 bytes): 0x0003 specifies the major version.

EncryptionVersionInfo.vMinor (2 bytes): 0x0002 specifies the minor version.

EncryptionHeader.Flags (4 bytes): 0x00000024 specifies that the CryptoAPI implementation (0x0000004) of the ECMA-376 AES (0x00000020) algorithm [ECMA-376] was used to encrypt the file.

EncryptionHeaderSize (4 bytes): 0x000000A4 specifies the number of bytes used by the **EncryptionHeader** structure (section 2.3.2).

EncryptionHeader (variable): This field consists of the following:

- **Flags:** 0x00000024 is a bit flag that specifies that the CryptoAPI implementation (0x0000004) of the ECMA-376 AES (0x00000020) algorithm [ECMA-376] was used to encrypt the file.
- SizeExtra: 0x00000000 is unused.
- AlgID: 0x0000660E specifies that the file is encrypted using the AES-128 encryption algorithm.
- AlgIDHash: 0x00008004 specifies that the hashing algorithm used is SHA-1.
- **KeySize:** 0x00000080 specifies that the key size is 128 bits.
- **ProviderType:** 0x00000018 specifies that AES is the provider type.
- **Reserved1:** 0x073BBCE0 is a reserved value.
- **Reserved2:** 0x00000000 is a reserved value.
- **CSPName:** "Microsoft Enhanced RSA and AES Cryptographic Provider (Prototype)" specifies the name of the cryptographic provider.

Example

```
76 00 69 00 64 00 65 00 72 00 20 00 28 00 50 00 72 00 6F 00 74 00 6F 00 74 00 79 00 70 00 65 00 29 00 00 00
```

EncryptionVerifier (variable): This field consists of the following:

- SaltSize: 0x00000010 specifies the number of bytes that make up the Salt field.
- Salt: "92 25 50 F6 B6 4F FE 5B D3 96 DF 5E E9 17 DA 3A" specifies a randomly generated value used when generating the encryption key.
- EncryptedVerifier: "BF 86 E1 8F 64 9D 17 D0 A5 41 D9 45 CE FD 96 0C" specifies the encrypted form of the verifier.
- **VerifierHashSize**: 0x00000014 specifies the number of bytes needed to contain the hash of the verifier used to generate the **EncryptedVerifier** field.
- EncryptedVerifierHash: "12 FF DC 88 A1 BD 26 23 59 32 27 1F 73 0B 8F 79 4E 45 DA B3 AB 08 04 F4 0B B9 50 46 D3 91 41 84" specifies the encrypted hash of the verifier used to generate the EncryptedVerifier field.

Example

```
92 25 50 F6 B6 4F FE 5B D3 96 DF 5E E9 17 DA 3A BF 86 E1 8F 64 9D 17 D0 A5 41 D9 45 CE FD 96 0C 14 00 00 00 12 FF DC 88 A1 BD 26 23 59 32 27 1F 73 0B 8F 79 4E 45 DA B3 AB 08 04 F4 0B B9 50 46 D3 91 41 84
```

3.9 \EncryptionInfo Stream (Third-Party Extensible Encryption)

This section provides an example of the XML structure for an **EncryptionInfo** field as specified in section 2.3.4.6.

EncryptionData xmlns: "urn:schemas-microsoft-com:office:office" specifies the XML namespace for this XML fragment.

EncryptionProvider: Specifies the code module that contains the cryptographic functionality used in this document with the following attributes:

- **Id:** "{05F17A8A-189E-42CD-9B21-E8F6B730EC8A}" specifies a unique identifier for the encryption provider.
- **Url:** "http://www.contoso.com/DownloadProvider/" specifies the URL for the location of the **EncryptionProvider** code module.

90 / 113

[MS-OFFCRYPTO] — v20121003 Office Document Cryptography Structure Specification

Copyright © 2012 Microsoft Corporation.

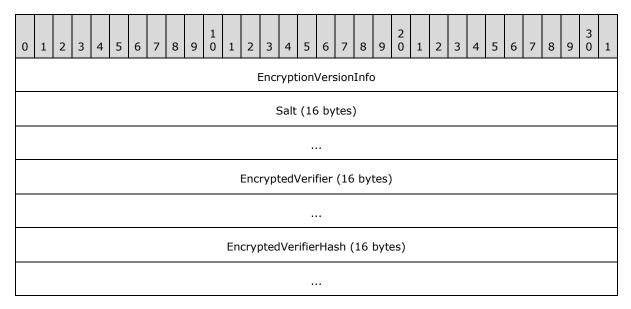
EncryptionProviderData: Data for consumption by the extensible encryption module specified in the **EncryptionProvider** node.

3.10 Office Binary Document RC4 Encryption

3.10.1 Encryption Header

This section provides an example of an RC4 encryption header structure (section 2.3.6.1) used by Office Binary Document RC4 Encryption (section 2.3.6) to specify the encryption properties for an encrypted stream (1).

```
00001200: 01 00 01 00 C4 DC 85 69 91 13 EC 1C F1 E5 29 06 00001210: 0E 49 00 B3 F3 53 BB 80 36 63 CD E3 DD F2 D1 CB 00001220: 10 23 9B 5A 39 8F EA C2 43 EC F4 4B 9A 62 29 1B 00001230: 1A 4C 9D CD
```



EncryptionVersionInfo (4 bytes): A value specifying that **Version.vMajor** is 0x0001 and **Version.vMinor** is 0x0001.

Salt (16 bytes): "C4 DC 85 69 91 13 EC 1C F1 E5 29 06 0E 49 00 B3" specifies a randomly generated value that is used when generating the encryption key.

EncryptedVerifier (16 bytes): "F3 53 BB 80 36 63 CD E3 DD F2 D1 CB 10 23 9B 5A" specifies that the verifier is encrypted using a 40-bit RC4 cipher initialized as specified in section 2.3.6.2, with a block number of 0x00000000.

EncryptedVerifierHash (16 bytes): "39 8F EA C2 43 EC F4 4B 9A 62 29 1B 1A 4C 9D CD" specifies an MD5 hash of the verifier used to create the **EncryptedVerifier** field.

3.11 PasswordKeyEncryptor (Agile Encryption)

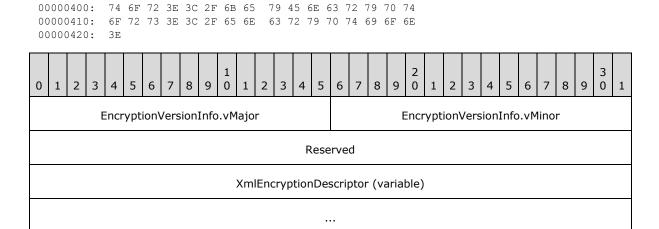
```
000000000: 04 00 04 00 40 00 00 00 3C 3F 78 6D 6C 20 76 65 00000010: 72 73 69 6F 6E 3D 22 31 2E 30 22 20 65 6E 63 6F 00000020: 64 69 6E 67 3D 22 55 54 46 2D 38 22 20 73 74 61 00000030: 6E 64 61 6C 6F 6E 65 3D 22 79 65 73 22 3F 3E 0D
```

91 / 113

[MS-OFFCRYPTO] — v20121003 Office Document Cryptography Structure Specification

Copyright © 2012 Microsoft Corporation.

```
00000040: 0A 3C 65 6E 63 72 79 70 74 69 6F 6E 20 78 6D 6C
00000050: 6E 73 3D 22 68 74 74 70 3A 2F 2F 73 63 68 65 6D
00000060: 61 73 2E 6D 69 63 72 6F
                                   73 6F 66 74 2E 63 6F 6D
00000070: 2F 6F 66 66 69 63 65 2F
                                   32 30 30 36 2F 65 6E
          72 79 70 74 69 6F 6E 22
                                   20 78 6D 6C 6E 73 3A 70
00000080:
00000090:
          3D 22 68 74 74 70 3A 2F
                                   2F 73 63 68 65 6D 61 73
000000A0: 2E 6D 69 63 72 6F 73 6F
                                  66 74 2E 63 6F 6D 2F 6F
                                  30 36 2F 6B 65 79 45 6E
000000B0: 66 66 69 63 65 2F 32 30
000000CO: 63 72 79 70 74 6F 72 2F
                                  70 61 73 73 77 6F 72 64
000000D0: 22 3E 3C 6B 65 79 44 61 74 61 20 73 61 6C 74 53
000000E0: 69 7A 65 3D 22 31 36 22 20 62 6C 6F 63 6B 53 69
000000F0: 7A 65 3D 22 31 36 22 20 6B 65 79 42 69 74 73 3D
00000100: 22 31 32 38 22 20 68 61 73 68 53 69 7A 65 3D 22
00000110: 32 30 22 20 63 69 70 68 65 72 41 6C 67 6F 72 69
00000120: 74 68 6D 3D 22 41 45 53
                                   22 20 63 69 70 68 65 72
00000130:
         43 68 61 69 6E 69 6E 67
                                   3D 22 43 68 61 69 6E 69
00000140: 6E 67 4D 6F 64 65 43 42
                                  43 22 20 68 61 73 68 41
00000150: 6C 67 6F 72 69 74 68 6D 3D 22 53 48 41 31 22 20
00000160: 73 61 6C 74 56 61 6C 75 65 3D 22 2F 61 34 69 57
00000170: 71 50 79 49 76 45 32 63 55 6F 6C 4A 4D 4B 72 49
00000180: 77 3D 3D 22 2F 3E 3C 64 61 74 61 49 6E 74 65 67
00000190: 72 69 74 79 20 65 6E 63 72 79 70 74 65 64 48 6D
000001A0: 61 63 4B 65 79 3D 22 75 77 70 41 45 46 57 31 68
000001B0: 51 79 44 32 4F 30 31 6B
                                   7A 31 6C 68 6A 65 76 4E
000001CO: 77 30 45 43 79 41 41 30
                                   75 32 4F 78 44 79 67 73
000001D0: 66 59 3D 22 20 65 6E 63
                                   72 79 70 74 65 64 48
000001E0:
          61 63 56 61 6C 75 65 3D
                                   22 75 66 36 48 62 4A
000001F0: 74 72 79 4A 4F 6A 53 46
                                   71 72 6B 71 6B 4E 51 59
00000200: 39 4E 6A 4E 51 55 50 49
                                   2B 78 63 6B 38 51 38 79
00000210: 34 6D 6B 6F 3D 22 2F 3E 3C 6B 65 79 45 6E 63 72
00000220: 79 70 74 6F 72 73 3E 3C
                                  6B 65 79 45 6E 63 72 79
00000230: 70 74 6F 72 20 75 72 69 3D 22 68 74 74 70 3A 2F
00000240: 2F 73 63 68 65 6D 61 73 2E 6D 69 63 72 6F 73 6F
00000250: 66 74 2E 63 6F 6D 2F 6F 66 66 69 63 65 2F 32 30
00000260: 30 36 2F 6B 65 79 45 6E 63 72 79 70 74 6F 72 2F
00000270:
          70 61 73 73 77 6F 72 64
                                   22 3E 3C 70 3A 65 6E 63
                                   79 20 73 70 69 6E 43 6F
00000280:
          72 79 70 74 65 64 4B 65
00000290: 75 6E 74 3D 22 31 30 30
                                   30 30 30 22 20 73 61 6C
000002A0: 74 53 69 7A 65 3D 22 31
                                  36 22 20 62 6C 6F 63 6B
000002B0: 53 69 7A 65 3D 22 31 36 22 20 6B 65 79 42 69 74
000002CO: 73 3D 22 31 32 38 22 20 68 61 73 68 53 69 7A 65
000002D0: 3D 22 32 30 22 20 63 69 70 68 65 72 41 6C 67 6F
000002E0: 72 69 74 68 6D 3D 22 41 45 53 22 20 63 69 70 68
000002F0: 65 72 43 68 61 69 6E 69 6E 67 3D 22 43 68 61 69
00000300: 6E 69 6E 67 4D 6F 64 65 43 42 43 22 20 68 61 73
00000310: 68 41 6C 67 6F 72 69 74 68 6D 3D 22 53 48 41 31
00000320: 22 20 73 61 6C 74 56 61
                                   6C 75 65 3D 22 70 70
00000330: 36 42 31 62 6D 71 43 46
                                   58 67 6F 70 73 6D 31 72
00000340: 57 6E 51 3D 3D 22 20 65
                                   6E 63 72 79 70 74 65 64
00000350: 56 65 72 69 66 69 65 72
                                  48 61 73 68 49 6E 70 75
00000360: 74 3D 22 4A 59 55 34 51
                                  30 75 32 42 68 71 7A 51
00000370: 41 35 44 34 4A 2F 76 6F
                                  41 3D 3D 22 20 65 6E 63
00000380: 72 79 70 74 65 64 56 65 72 69 66 69 65 72 48 61
00000390: 73 68 56 61 6C 75 65 3D 22 65 42 32 6A 58 35 6D
000003A0: 76 68 42 4A 2B 39 4F 37 66 66 43 2B 36 58 32 4D
000003B0: 79 64 7A 32 67 6C 48 4F 58 78 30 54 39 50 6E 36
000003CO: 6E 4B 2B 77 3D 22 20 65
                                  6E 63 72 79 70 74 65 64
000003D0: 4B 65 79 56 61 6C 75 65
                                   3D 22 32 46 38 36 48 47
000003E0: 2B 78 56 33 6E 47 61 32 37 44 45 6C 67 71 67 77
```



EncryptionVersionInfo.vMajor (2 bytes): 0x0004 specifies the major version.

EncryptionVersionInfo.vMinor (2 bytes): 0x0004 specifies the minor version.

Reserved (4 bytes): 0x00000040 is a reserved value.

000003F0: 3D 3D 22 2F 3E 3C 2F 6B 65 79 45 6E 63 72 79 70

XmlEncryptionDescriptor (variable): An XML block that specifies the encryption algorithms used and that contains the following XML:

```
<?xml version="1.0" encoding="UTF-8" standalone="yes"?>
<encryption</pre>
  xmlns="http://schemas.microsoft.com/office/2006/encryption"
  xmlns:p="http://schemas.microsoft.com/office/2006/keyEncryptor/password">
  <keyData
    saltSize="16"
   blockSize="16"
    keyBits="128"
   hashSize="20"
   cipherAlgorithm="AES"
    cipherChaining="ChainingModeCBC"
   hashAlgorithm="SHA-1"
    saltValue="/a4iWqPyIvE2cUolJMKrIw=="/>
  <dataIntegrity</pre>
    encryptedHmacKey="uwpAEFW1hQyD2001kz1lhjevNw0ECyAA0u20xDygsfY="
    encryptedHmacValue="uf6HbJjtryJOjSFqrkqkNQY9NjNQUPI+xck8Q8y4mko="/>
  <keyEncryptors>
    <keyEncryptor
uri="http://schemas.microsoft.com/office/2006/keyEncryptor/password">
      <p:encryptedKey</pre>
        spinCount="100000"
        saltSize="16"
        blockSize="16"
        keyBits="128"
        hashSize="20"
        cipherAlgorithm="AES"
        cipherChaining="ChainingModeCBC"
        hashAlgorithm="SHA-1"
```

```
saltValue="pps6B1bmqCFXgopsm1rWnQ=="
    encryptedVerifierHashInput="JYU4Q0u2BhqzQA5D4J/voA=="
    encryptedVerifierHashValue="eB2jX5mvhBJ+907ffC+6X2Mydz2g1HOXx0T9Pn6nK+w="
    encryptedKeyValue="2F86HG+xV3nGa27DElgqgw=="/>
    </keyEncryptor>
    </keyEncryptors>
</encryption>
```

keyData: The cryptographic attributes used to encrypt the data.

saltSize: 16 specifies that the salt value is 16 bytes in length.

blockSize: 16 specifies that 16 bytes were used to encrypt each block of data.

keyBits: 128 specifies that the key used to encrypt the data is 128 bits in length.

hashSize: 20 specifies that the hash size is 20 bytes in length.

cipherAlgorithm: "AES" specifies that the cipher algorithm used to encrypt the data is AES.

cipherChaining: "ChainingModeCBC" specifies that the chaining mode to encrypt the data is CBC.

hashAlgorithm: "SHA-1" specifies that the hashing algorithm used to hash the data is SHA-1.

SaltValue: "/a4iWqPyIvE2cUolJMKrIw==" specifies a randomly generated value used when generating the encryption key.

dataIntegrity: Specifies the encrypted copies of the salt and hash values used to help ensure that the integrity of the encrypted data has not been compromised.

encryptedHmacKey: "uwpAEFW1hQyD2O01kz1lhjevNw0ECyAA0u2OxDygsfY=" specifies the encrypted copy of the randomly generated value used when generating the encryption key.

encryptedHmacValue: "uf6HbJjtryJOjSFqrkqkNQY9NjNQUPI+xck8Q8y4mko=" specifies the encrypted copy of the hash value that is generated during the creation of the encryption key.

keyEncryptors: Specifies the key encryptors used to encrypt the data.

keyEncryptor: "http://schemas.microsoft.com/office/2006/keyEncryptor/password" specifies that the schema used by this encryptor is the schema specified in section $\underline{2.3.4.10}$ for password-based encryptors.

p:encryptedKey: The attributes used to generate the encrypting key.

spinCount: 100000 specifies that there are 100000 iterations on the hash of the password.

saltSize: 16 specifies that the salt value is 16 bytes long.

blockSize: 16 specifies that 16 bytes were used to encrypt each block of data.

keyBits: 128 specifies that the key is 128 bits in length.

hashSize: 20 specifies that the hash is 20 bytes in length.

cipherAlgorithm: "AES" specifies that the cipher used to encrypt the data is AES.

cipherChaining: "ChainingModeCBC" specifies that the chaining mode used for encrypting is CBC.

hashAlgorithm: "SHA-1" specifies that the hashing algorithm used is SHA-1.

saltValue: "pps6B1bmqCFXgopsm1rWnQ==" specifies the randomly generated value used for encrypting the data.

encryptedVerifierHashInput: "JYU4Q0u2BhqzQA5D4J/voA==" specifies the **VerifierHashInput** attribute encoded as specified in section 2.3.4.13.

encryptedVerifierHashValue: "eB2jX5mvhBJ+9O7ffC+6X2Mydz2glHOXx0T9Pn6nK+w=" specifies the **VerifierHashValue** encoded as specified in section <u>2.3.4.13</u>.

encryptedKeyValue: "2F86HG+xV3nGa27DElgqgw==" specifies the **KeyValue** encoded as specified in section 2.3.4.13.

4 Security

4.1 Security Considerations for Implementers

4.1.1 Data Spaces

None.

4.1.2 Information Rights Management

It is recommended that software components that implement the **Information Rights Management (IRM)** Data Space make a best effort to respect the licensing limitations applied to the protected content in the document.

Security considerations concerning rights management are as described in [MS-RMPR].

4.1.3 Encryption

4.1.3.1 ECMA-376 Document Encryption

ECMA-376 document encryption [ECMA-376] using standard encryption does not support CBC and does not have a provision for detecting corruption, although a block cipher (specifically, AES) is not known to be subject to bit-flipping attacks. ECMA-376 documents using agile encryption are required to use CBC and corruption detection, and are not subject to the issues noted for standard encryption.

When setting algorithms for agile encryption, the SHA-2 series of hashing algorithms is preferred. MD2, MD4, and MD5 are not recommended. Older cipher algorithms, such as DES, are also not recommended.

Passwords are limited to 255 Unicode code points.

4.1.3.2 Office Binary Document RC4 CryptoAPI Encryption

The Office binary document RC4 CryptoAPI encryption method is not recommended and ought to be used only when backward compatibility is required.

Passwords are limited to 255 Unicode characters.

Office binary document RC4 CryptoAPI encryption has the following known cryptographic weaknesses:

- The key derivation algorithm described in section 2.3.5.2 is weak because of the lack of a repeated iteration mechanism, and the password might be subject to rapid brute-force attacks.
- Encryption begins with the first byte and does not throw away an initial range as is recommended to overcome a known weakness in the RC4 pseudorandom number generator.
- No provision is made for detecting corruption within the encryption stream (1), which exposes encrypted data to bit-flipping attacks.
- When used with small key lengths (such as 40-bit), brute-force attacks on the key without knowing the password are possible.
- Some streams (1) are not encrypted.

96 / 113

- Key stream (1) reuse can occur in document data streams (1), potentially with known plaintext, implying that certain portions of encrypted data can be either directly extracted or trivially retrieved.
- Key stream (1) reuse occurs multiple times within the RC4 CryptoAPI Encrypted Summary stream (1).
- Document properties might not be encrypted, which could result in information leakage.

Because of the cryptographic weaknesses of the Office binary document RC4 CryptoAPI encryption, it is considered insecure, and therefore is not recommended when storing sensitive materials.

4.1.3.3 Office Binary Document RC4 Encryption

The Office binary document RC4 encryption method is not recommended, and ought to be used only when backward compatibility is required.

Passwords are limited to 255 Unicode characters.

Office binary document RC4 encryption has the following known cryptographic weaknesses:

- The key derivation algorithm is not an iterated hash, as described in <a>[RFC2898], which allows brute-force attacks against the password to be performed rapidly.
- Encryption begins with the first byte, and does not throw away an initial range as is recommended to overcome a known weakness in the RC4 pseudorandom number generator.
- No provision is made for detecting corruption within the encryption stream (1), which exposes encrypted data to bit-flipping attacks.
- While the derived encryption key is actually 128 bits, the input used to derive the key is fixed at 40 bits, and current hardware enables brute-force attacks on the encryption key without knowing the password in a relatively short period of time so that even if the password cannot easily be recovered, the information could still be disclosed.
- Some streams (1) might not be encrypted.
- Depending on the application, key stream (1) reuse could occur, potentially with known plaintext, implying that certain portions of encrypted data could be either directly extracted or easily retrieved.
- Document properties might not be encrypted, which could result in information leakage.

Because of the cryptographic weaknesses of the Office Binary Document RC4 Encryption, it is considered easily reversible and therefore is not recommended when storing sensitive materials.

4.1.3.4 XOR Obfuscation

XOR obfuscation is not recommended. Document data can easily be extracted. The document password could be retrievable.

Passwords are truncated to 15 characters. It is possible for multiple passwords to map to the same key.

4.1.4 Document Write Protection

Document write protection methods 1 (section 2.4.2.1) and 3 (section 2.4.2.3) both embed the password in plaintext into the file. Although method 3 subsequently encrypts the file, the encryption is flawed, and the password is described in section 2.4.2.3. In both cases, the password can be extracted with little difficulty. Document write protection is not considered to be a security mechanism, and the write protection can easily be removed by using a binary editor. Document write protection is meant to protect against accidental modification only.

Some file formats, such as those described in [MS-DOC] and [MS-XLS], restrict password length to 15 characters. It is possible for multiple passwords to map to the same key when using document write protection method 2 (section 2.4.2.2).

4.1.5 Binary Document Digital Signatures

Certain streams (1) and storages are not subject to signing. Tampering with these streams (1) or storages does not invalidate the signature.

4.2 Index of Security Fields

None.

5 Appendix A: Product Behavior

The information in this specification is applicable to the following Microsoft products or supplemental software. References to product versions include released service packs:

- Microsoft® Office 97
- Microsoft® Office 2000
- Microsoft® Office XP
- Microsoft® Office 2003
- The 2007 Microsoft® Office system
- Microsoft® Office 2010 suites
- Microsoft® Office 2013
- Microsoft® Office SharePoint® Server 2007
- Microsoft® SharePoint® Server 2010
- Microsoft® SharePoint® Server 2013

Exceptions, if any, are noted below. If a service pack or Quick Fix Engineering (QFE) number appears with the product version, behavior changed in that service pack or QFE. The new behavior also applies to subsequent service packs of the product unless otherwise specified. If a product edition appears with the product version, behavior is different in that product edition.

Unless otherwise specified, any statement of optional behavior in this specification that is prescribed using the terms SHOULD or SHOULD NOT implies product behavior in accordance with the SHOULD or SHOULD NOT prescription. Unless otherwise specified, the term MAY implies that the product does not follow the prescription.

<1> Section 1.3.3: Several of the cryptographic techniques specified in this document use the Cryptographic Application Programming Interface (CAPI) or CryptoAPI when implemented by Microsoft Office on the Windows operating systems. While an implementation is not required to use CryptoAPI, if an implementation is required to interoperate with Microsoft Office on the Windows operating systems, then the following are required:

Cryptographic service provider (CSP): A CSP refers to a library containing implementations of cryptographic algorithms. Several CSPs that support the algorithms required in this specification are present by default on the latest versions of Windows. Alternate CSPs can be used, if the CSP is installed on all systems consuming or producing a document.

AlgID: An integer representing an encryption algorithm in the CryptoAPI. Required **AlgID** values are specified in the remainder of this document. Alternate **AlgIDs** can be used if the CSP supporting the alternate **AlgID** is installed on all systems consuming or producing a document.

AlgIDHash: An integer representing a hashing algorithm in the CryptoAPI. Required **AlgIDHash** values are specified in the remainder of this document. For encryption operations, the hashing algorithm is fixed, and cannot vary from the algorithms specified.

The following cryptographic providers are recommended to facilitate interoperability across all supported versions of Windows:

- Microsoft Base Cryptographic Provider v1.0
- Microsoft Enhanced Cryptographic Provider v1.0
- Microsoft Enhanced RSA and AES Cryptographic Provider

Note that the following providers are equivalent:

- Microsoft Enhanced RSA and AES Cryptographic Provider (Prototype)
- Microsoft Enhanced RSA and AES Cryptographic Provider

The provider listed as "Microsoft Enhanced RSA and AES Cryptographic Provider (Prototype)" is found on Windows XP. An implementation needs to treat these providers as equivalent when attempting to resolve a CSP on a Windows system.

When using AES encryption for ECMA-376 documents [ECMA-376], the Microsoft Enhanced RSA and AES Cryptographic Provider is written into the header, unless AES encryption facilities are obtained from an alternate cryptographic provider as noted in the next paragraph. When using CryptoAPI RC4 encryption, be aware that the Microsoft Base Cryptographic Provider v1.0 is limited to 56-bit key lengths. The other providers listed support up to 128-bit key lengths.

Other cryptographic providers can be used, but documents specifying other providers will not open properly if the cryptographic provider is not present. On a non-Windows system, the cryptographic provider will be ignored when opening a file, and the algorithm and key length will be determined by the **EncryptionHeader.AlgID** and **EncryptionHeader.KeySize** fields. When writing a file from a non-Windows system, a correct cryptographic provider needs to be supplied in order for implementations on Windows systems to properly open the file.

Additionally, a **ProviderType** parameter is required for an **EncryptionHeader** structure that is compatible with the CSP and encryption algorithm chosen. To facilitate interoperability, the **ProviderTypes** listed in section <u>2.3.2</u> are recommended.

Additionally, see section 4.1.3 for additional information regarding the cryptography used.

<2> Section 2.2: Applications in Office 2003, the 2007 Office system, and Office 2010 encrypt the Office binary documents by persisting the entire document to a temporary OLE compound file and then transforming the physical representation of the OLE compound file as a single stream of bytes. Similarly, ECMA-376 documents [ECMA-376] are encrypted by adding the entire file package to a temporary file and then transforming the physical representation of the file as a single stream of bytes.

The following streams are also stored outside the protected content to preserve interoperability with applications that do not understand the IRMDS structure:

- _signatures
- 0x01CompObj
- Macros
- _VBA_PROJECT_CUR
- 0x05SummaryInformation
- 0x05DocumentSummaryInformation
- MsoDataStore

Applications in Office 2003, the 2007 Office system, and Office 2010 also create the streams and storages necessary to create a default document within the OLE compound file. This default document contains a short message to the user indicating that the actual document contents are encrypted. This allows versions of Microsoft Office that do not understand the IRMDS structure to open the default document instead of rejecting the file.

<3> Section 2.2.1: Office 2003, the 2007 Office system, and Office 2010 offer the user the option of creating a transformed MHTML representation of the document when applying a rights management policy to a document. This option is on by default in Office Excel 2003 and off by default in all other applications in Office 2003, and it is off by default in all applications in the 2007 Office system and Office 2010. If the transformed MHTML representation is created, the Ox09LZXDRMDataSpace data space definition is applied to it (which includes both LZX compression and encryption).

<4> Section 2.2.2: Office 2003, the 2007 Office system, and Office 2010 offer the user the option of creating a transformed MHTML representation of the document when applying a rights management policy to a document. This option is on by default in Office Excel 2003 and off by default in all other Office 2003 applications, and it is off by default in all applications in the 2007 Office system and Office 2010. If the transformed MHTML representation is created, the **0x09LZXDRMDataSpace** data space definition is applied to it (which includes both LZX compression and encryption).

<5> Section 2.2.3: Office 2003, the 2007 Office system, and Office 2010 offer the user the option of creating a transformed MHTML representation of the document when applying a rights management policy to a document. This option is on by default in Office Excel 2003 and off by default in all other Office 2003 applications, and it is off by default in all applications in the 2007 Office system and Office 2010. If the transformed MHTML representation is created, the Ox09LZXDRMDataSpace data space definition is applied to it (which includes both LZX compression and encryption).

<AUTHENTICATEDDATA id="Encrypted-Rights-Data">

Once decrypted, the XrML document contains an element named **AUTHENTICATEDDATA**, containing an attribute named **id** with a value of "APPSPECIFIC" and an attribute named **name** with a value of ListGUID with the contents of the ListGUID.

<7> Section 2.2.11: Office 2003, the 2007 Office system, and Office 2010 offer the user the option of creating a transformed MHTML representation of the document when applying a rights management policy to a document. This option is on by default in Office Excel 2003 and off by default in all other Office 2003 applications, and it is off by default in all applications in the 2007 Office system and Office 2010. If the transformed MHTML representation is created, the Ox09LZXDRMDataSpace data space definition is applied to it (which includes both LZX compression and encryption).

<8> Section 2.3.1: In the 2007 Office system and Office 2010, the default encryption algorithm for ECMA-376 standard encryption documents [ECMA-376] is 128-bit AES, and both 192-bit and 256-bit AES are also supported. It is possible to use alternate encryption algorithms, and for best results, a block cipher supporting ECB mode is recommended. Additionally, the algorithm ought to convert one block of plaintext to one block of encrypted data, where both blocks are the same size. This information is for guidance only, and it is possible that if alternate algorithms are used, the

applications in the 2007 Office system and Office 2010 might not open the document properly or that information leakage could occur.

<9> Section 2.3.2: Several of the cryptographic techniques specified in this document use the Cryptographic Application Programming Interface (CAPI) or CryptoAPI when implemented by Microsoft Office on the Windows operating systems. While an implementation is not required to use CryptoAPI, if an implementation is required to interoperate with Microsoft Office on the Windows operating systems, the following are required:

Cryptographic service provider (CSP): A library containing implementations of cryptographic algorithms. Several CSPs that support the algorithms required in this specification are present by default on the latest versions of Windows. Alternate CSPs can be used, if the CSP is installed on all systems consuming or producing a document.

AlgID: An integer representing an encryption algorithm in the CryptoAPI. Required **AlgID** values are specified in the remainder of this document. Alternate **AlgID** values can be used if the CSP supporting the alternate **AlgID** is installed on all systems consuming or producing a document.

AlgIDHash: An integer representing a hashing algorithm in the CryptoAPI. Required **AlgIDHash** values are specified in the remainder of this document. For encryption operations, the hashing algorithm is fixed and cannot vary from the algorithms specified.

The following cryptographic providers are recommended to facilitate interoperability across all supported versions of Windows:

- Microsoft Base Cryptographic Provider v1.0
- Microsoft Enhanced Cryptographic Provider v1.0
- Microsoft Enhanced RSA and AES Cryptographic Provider

Note that the following providers are equivalent:

- Microsoft Enhanced RSA and AES Cryptographic Provider (Prototype)
- Microsoft Enhanced RSA and AES Cryptographic Provider

The provider listed as "Microsoft Enhanced RSA and AES Cryptographic Provider (Prototype)" is found on Windows XP. An implementation needs to treat these providers as equivalent when attempting to resolve a CSP on a Windows system.

When using AES encryption for ECMA-376 documents [ECMA-376], the Microsoft Enhanced RSA and AES Cryptographic Provider is written into the header, unless AES encryption facilities are obtained from an alternate cryptographic provider as noted in the next paragraph. When using CryptoAPI RC4 encryption, be aware that the Microsoft Base Cryptographic Provider v1.0 is limited to 56-bit key lengths. The other providers listed support up to 128-bit key lengths.

Other cryptographic providers can be used, but documents specifying other providers will not open properly if the cryptographic provider is not present. On a non-Windows system, the cryptographic provider will be ignored when opening a file, and the algorithm and key length will be determined by the **EncryptionHeader.AlgID** and **EncryptionHeader.KeySize** fields. When writing a file from a non-Windows system, a correct cryptographic provider needs to be supplied for implementations on Windows systems to properly open the file.

Additionally, a **ProviderType** parameter is required for an **EncryptionHeader** structure that is compatible with the CSP and encryption algorithm chosen. To facilitate interoperability, the **ProviderTypes** listed in section <u>2.3.2</u> are recommended.

Additionally, see section 4.1.3 for additional information regarding the cryptography used.

- <10> Section 2.3.4.5: Applications in the 2007 Office system earlier than Service Pack 2 set a Version.vMajor value of 0x0003. Versions with Service Pack 2 and Office 2010 set a Version.vMajor value of 0x004. Office 2003 applications set a Version.vMajor version value of 0x0002.
- <11> Section 2.3.4.5: In the 2007 Office system and Office 2010, the default encryption algorithm for ECMA-376 standard encryption documents [ECMA-376] is 128-bit AES, and both 192-bit and 256-bit AES are also supported. It is possible to use alternate encryption algorithms, and for best results, a block cipher supporting ECB mode is recommended. Additionally, the algorithm ought to convert one block of plaintext to one block of encrypted data, where both blocks are the same size. This information is for guidance only, and it is possible that if alternate algorithms are used, the applications in the 2007 Office system and Office 2010 might not open the document properly or that information leakage could occur.
- <12> Section 2.3.4.5: In the 2007 Office system and Office 2010, the default encryption algorithm for ECMA-376 standard encryption documents [ECMA-376] is 128-bit AES, and both 192-bit and 256-bit AES are also supported. It is possible to use alternate encryption algorithms, and for best results, a block cipher supporting ECB mode is recommended. Additionally, the algorithm ought to convert one block of plaintext to one block of encrypted data, where both blocks are the same size. This information is for guidance only, and it is possible that if alternate algorithms are used, the applications in the 2007 Office system and Office 2010 might not open the document properly or that information leakage could occur.
- <13> Section 2.3.4.6: On Windows platforms, CSPName specifies the GUID of the extensible encryption module used for this file format. This GUID specifies the CLSID of the COM module containing cryptographic functionality. The CSPName is required to be a null-terminated Unicode string.
- <14> Section 2.3.4.10: The use of RC2 is not recommended. If RC2 is used with a key length of less than 128 bits, documents could interoperate incorrectly across different versions of Windows.
- <15> Section 2.3.4.10: The use of DES is not recommended. If DES is used, the key length specified in the **KeyBits** element is required to be set to 64 for 56-bit encryption, and the key decrypted from **encryptedKeyValue** of **KeyEncryptor** is required to include the DES parity bits.
- <16> Section 2.3.4.10: The use of DESX is not recommended. If DESX is used, documents could interoperate incorrectly across different versions of Windows.
- <17> Section 2.3.4.10: If 3DES or 3DES_112 is used, the key length specified in the **KeyBits** element is required to be set to 192 for 168-bit encryption and 128 for 112-bit encryption, and the key decrypted from **encryptedKeyValue** of **KeyEncryptor** is required to include the DES parity bits.
- <18> Section 2.3.4.10: If 3DES or 3DES_112 is used, the key length specified in the **KeyBits** element is required to be set to 192 for 168-bit encryption and 128 for 112-bit encryption, and the key decrypted from **encryptedKeyValue** of **KeyEncryptor** is required to include the DES parity bits.
- <19> Section 2.3.4.10: Any algorithm that can be resolved by name by the underlying operating system can be used for hashing or encryption. Only block algorithms are supported for encryption. AES-128 is the default encryption algorithm, and SHA-1 is the default hashing algorithm if no other algorithms have been configured.
- <20> Section 2.3.4.10: Any algorithm that can be resolved by name by the underlying operating system can be used for hashing or encryption. Only block algorithms are supported for encryption.

AES-128 is the default encryption algorithm, and SHA-1 is the default hashing algorithm if no other algorithms have been configured.

<21> Section 2.3.4.10: All ECMA-376 documents [ECMA-376] encrypted by Microsoft Office using agile encryption will have a **DataIntegrity** element present. The schema allows for a **DataIntegrity** element to not be present because the encryption schema can be used by applications that do not create ECMA-376 documents [ECMA-376].

<22> Section 2.3.5.1: Applications in the 2007 Office system earlier than Service Pack 2 set a Version.vMajor value of 0x0003. Versions with Service Pack 2 and Office 2010 set a Version.vMajor value of 0x004. Office 2003 applications set a Version.vMajor version of 0x0002.

<23> Section 2.3.5.1: Several of the cryptographic techniques specified in this document use the Cryptographic Application Programming Interface (CAPI) or CryptoAPI when implemented by Microsoft Office on the Windows operating systems. While an implementation is not required to use CryptoAPI, if an implementation is required to interoperate with Microsoft Office on the Windows operating systems, the following are required:

Cryptographic service provider (CSP): A CSP refers to a library containing implementations of cryptographic algorithms. Several CSPs that support the algorithms required in this specification are present by default on the latest versions of Windows. Alternate CSPs can be used, if the CSP is installed on all systems consuming or producing a document.

AlgID: An integer representing an encryption algorithm in the CryptoAPI. Required **AlgID** values are specified in the remainder of this document. Alternate **AlgIDs** can be used if the CSP supporting the alternate **AlgID** is installed on all systems consuming or producing a document.

AlgIDHash: An integer representing a hashing algorithm in the CryptoAPI. Required **AlgIDHash** values are specified in the remainder of this document. For encryption operations, the hashing algorithm is fixed and cannot vary from the algorithms specified.

The following cryptographic providers are recommended to facilitate interoperability across all supported versions of Windows:

- Microsoft Base Cryptographic Provider v1.0
- Microsoft Enhanced Cryptographic Provider v1.0
- Microsoft Enhanced RSA and AES Cryptographic Provider

Note that the following providers are equivalent:

- Microsoft Enhanced RSA and AES Cryptographic Provider (Prototype)
- Microsoft Enhanced RSA and AES Cryptographic Provider

The provider listed as "Microsoft Enhanced RSA and AES Cryptographic Provider (Prototype)" is found on Windows XP. An implementation needs to treat these providers as equivalent when attempting to resolve a CSP on a Windows system.

When using AES encryption for ECMA-376 documents [ECMA-376], the Microsoft Enhanced RSA and AES Cryptographic Provider is written into the header, unless AES encryption facilities are obtained from an alternate cryptographic provider as noted in the next paragraph. When using CryptoAPI RC4 encryption, be aware that the Microsoft Base Cryptographic Provider v1.0 is limited to 56-bit key lengths. The other providers listed support up to 128-bit key lengths.

Other cryptographic providers can be used, but documents specifying other providers might not open properly if the cryptographic provider is not present. On a non-Windows system, the cryptographic provider will be ignored when opening a file, and the algorithm and key length will be determined by the **EncryptionHeader.AlgID** and **EncryptionHeader.KeySize** fields. When writing a file from a non-Windows system, a correct cryptographic provider needs to be supplied for implementations on Windows systems to properly open the file.

Additionally, a **ProviderType** parameter is required for an **EncryptionHeader** structure that is compatible with the CSP and encryption algorithm chosen. To facilitate interoperability, the **ProviderTypes** listed in section <u>2.3.2</u> are recommended.

Additionally, see section 4.1.3 for additional information regarding the cryptography used.

<a href="mailto: <24> Section 2.3.5.4: Office 2003, the 2007 Office system, and Office 2010 allow the user to optionally encrypt the **\0x05SummaryInformation** and **\0x05DocumentSummaryInformation** streams. Additional streams and storages can also be encrypted within the RC4 CryptoAPI summary stream.

<25> Section 2.4.1: Documents generated by Microsoft Excel can be encrypted as specified in section 2.3 with the following password:

"\x56\x65\x6C\x76\x65\x74\x53\x77\x65\x61\x74\x73\x68\x6F\x70". The conditions under which this password is used are described in [MS-XLS] and [MS-XLSB].

<26> Section 2.4.2.2: Documents generated by Microsoft Excel can be encrypted as specified in section 2.3 with the following password:

"\x56\x65\x6C\x76\x65\x74\x53\x77\x65\x61\x74\x73\x68\x6F\x70". The conditions under which this password is used are described in [MS-XLS] and [MS-XLSB].

<27> Section 2.4.2.3: Documents created by versions of PowerPoint earlier than Office PowerPoint 2007 Service Pack 2 use the default password. Office PowerPoint 2007 does not use the default password. A document created without the default password can be opened in earlier versions. Due to security concerns, it is preferable not to use the default password.

<28> Section 2.4.2.4: Any algorithm that can be resolved by name by the underlying operating system can be used for hashing or encryption. Only block algorithms are supported for encryption. AES-128 is the default encryption algorithm, and SHA-1 is the default hashing algorithm if no other algorithms have been configured.

<29> Section 2.5.2.1: In the 2007 Office system, the SHA-1 hashing algorithm is required to be used for this purpose. Office 2010 requires only that the underlying operating system support the hashing algorithm.

<30> Section 2.5.2.1: In the 2007 Office system, the SHA-1 hashing algorithm is required to be used for this purpose. Office 2010 requires only that the underlying operating system support the hashing algorithm.

<31> Section 2.5.2.4: In the 2007 Office system, the SHA-1 hashing algorithm is required to be used for this purpose. Office 2010 requires only that the underlying operating system support the hashing algorithm.

<32> Section 2.5.2.5: Office 2010 and the 2007 Office system reserve the value of $\{00000000-0000-0000-0000-000000000000\}$ for their default signature providers and $\{000CD6A4-0000-0000-0000-00000000000000\}$ for their East Asian signature providers.

<33> Section 2.5.2.6: Office 2010 adds XML Advanced Electronic Signatures ([XAdES]) extensions to xmldsig signatures when configured to do so by the user. By default, XAdES-EPES signatures are used, as specified in [XAdES] section 4.4.2.

<34> Section 2.5.2.6: By default, Office 2010 places the reference to the SignedProperties element within the SignedInfo element. Versions of Office earlier than Office 2010 need an update to correctly validate a reference within the SignedInfo element that is not to a top-level Object element, and incorrectly rejects these signatures as invalid. To ensure compatibility with earlier versions of Office that have not been updated to validate the signature correctly, an implementation can place the Reference element within a manifest.

6 Change Tracking

This section identifies changes that were made to the [MS-OFFCRYPTO] protocol document between the July 2012 and October 2012 releases. Changes are classified as New, Major, Minor, Editorial, or No change.

The revision class **New** means that a new document is being released.

The revision class **Major** means that the technical content in the document was significantly revised. Major changes affect protocol interoperability or implementation. Examples of major changes are:

- A document revision that incorporates changes to interoperability requirements or functionality.
- An extensive rewrite, addition, or deletion of major portions of content.
- The removal of a document from the documentation set.
- Changes made for template compliance.

The revision class **Minor** means that the meaning of the technical content was clarified. Minor changes do not affect protocol interoperability or implementation. Examples of minor changes are updates to clarify ambiguity at the sentence, paragraph, or table level.

The revision class **Editorial** means that the language and formatting in the technical content was changed. Editorial changes apply to grammatical, formatting, and style issues.

The revision class **No change** means that no new technical or language changes were introduced. The technical content of the document is identical to the last released version, but minor editorial and formatting changes, as well as updates to the header and footer information, and to the revision summary, may have been made.

Major and minor changes can be described further using the following change types:

- New content added.
- Content updated.
- Content removed.
- New product behavior note added.
- Product behavior note updated.
- Product behavior note removed.
- New protocol syntax added.
- Protocol syntax updated.
- Protocol syntax removed.
- New content added due to protocol revision.
- Content updated due to protocol revision.
- Content removed due to protocol revision.
- New protocol syntax added due to protocol revision.

- Protocol syntax updated due to protocol revision.
- Protocol syntax removed due to protocol revision.
- New content added for template compliance.
- Content updated for template compliance.
- Content removed for template compliance.
- Obsolete document removed.

Editorial changes are always classified with the change type Editorially updated.

Some important terms used in the change type descriptions are defined as follows:

- **Protocol syntax** refers to data elements (such as packets, structures, enumerations, and methods) as well as interfaces.
- Protocol revision refers to changes made to a protocol that affect the bits that are sent over the wire.

The changes made to this document are listed in the following table. For more information, please contact protocol@microsoft.com.

Section	Tracking number (if applicable) and description	Major change (Y or N)	Change type
2.3.4.10 \EncryptionInfo Stream (Agile Encryption)	Added definition number for term "certificate".	N	Content updated.

7 Index

_signatures stream 69	Binary document password verifier derivation
\0x06DataSpaces\DataSpaceInfo storage -	Method 2 – encryption 62
encryption 35	Binary document write protection Method 1 64
\0x06DataSpaces\DataSpaceInfo storage - IRMDS 25	Binary document write protection Method 2 64
\0x06DataSpaces\DataSpaceMap stream -	Binary document write protection Method 3 64 Binary document XOR array initialization Method 1
encryption 34	- encryption 59
\0x06DataSpaces\DataSpaceMap stream - IRMDS	Binary document XOR array initialization Method 2
25	- encryption 63
\0x06DataSpaces\TransformInfo storage -	Binary document XOR data transformation Method
encryption 35	1 - encryption 61
\0x06DataSpaces\TransformInfo storage for ECMA-	Binary document XOR data transformation Method
376 documents – IRMDS 26	2 - encryption 64
\0x06DataSpaces\TransformInfo storage for Office	Byte ordering
<u>binary documents – IRMDS</u> 26	overview 14
\EncryptedPackage stream – encryption 35	
\EncryptionInfo stream (agile encryption) -	C
encryption 41	C 115 1 1 1 1 0 5
\EncryptionInfo stream (extensible encryption) -	Certificate chain example 85
encryption 37	Change tracking 107
\EncryptionInfo stream (standard encryption) – encryption 36	<u>CryptoAPI digital signature CertificateInfo structure</u> 66
\EncryptionInfo Stream (Third-Party Extensible	CryptoAPI digital signature generation 69
Encryption) example 90	CryptoAPI digital signature structure 69
\EncryptionInfo Stream example 88	CryptoAPI RC4 encryption overview 13
_xmlsignatures storage 77	<u> </u>
0x06Primary Stream example 82	D
40-bit RC4 encryption overview 13	
	<u>Data encryption (agile encryption) – encryption</u> 50
A	Data spaces
	applicability 15
Applicability overview	<u>DataSpaceDefinition structure</u> 22
data spaces 15	DataSpaceMap Structure 20
encryption 16 Array overview 15	<u>DataSpaceMapEntry structure</u> 21 <u>DataSpaceReferenceComponent structure</u> 22
Array overview 13	DataSpaceVersionInfo structure 19
В	EncryptionTransformInfo structure 24
	File 17
Binary document digital signatures	Length-Prefixed Padded Unicode String
\ signatures stream 69	(UNICODE-LP-P4) structure 18
xmlsignatures storage 77	Length-Prefixed UTF-8 String (UTF-8-LP-P4)
CryptoAPI digital signature CertificateInfo	structure 19
structure 66	overview 10
CryptoAPI digital signature generation 69	security
CryptoAPI digital signature structure 69	implementer considerations 96
idOfficeObject object element 73	<u>TransformInfoHeader structure</u> 23
idPackageObject object element 72	version structure 19
KeyInfo element 72 security	<u>Data spaces structure</u> 17 DataIntegrity generation (agile encryption) –
implementer considerations 98	encryption 49
SignatureValue element 72	<u>DataSpaceDefinition structure – data spaces</u> 22
SignedInfo element 72	DataSpaceMap Stream example 79
TimeEncoding structure 66	DataSpaceMap structure – data spaces 20
XAdES elements 76	DataSpaceMapEntry structure – data spaces 21
Xmldsig digital signature elements 71	DataSpaceMapEntry structure example 80
Binary document digital signatures structure 66	Dataspacer laptificity structure example
billary accument digital signatures structure	DataSpaceReferenceComponent structure – data
Binary document password verifier derivation	<u>DataSpaceReferenceComponent structure – data</u> <u>spaces</u> 22
	DataSpaceReferenceComponent structure - data

Details	ExtensibilityHeader structure 27
\ signatures stream 69	File structure 17
\0x06DataSpaces\DataSpaceInfo storage (section	idOfficeObject object element 73
2.2.2 25, section 2.3.4.2 35)	idPackageObject object element 72
\0x06DataSpaces\DataSpaceMap stream (section	Information Rights Management Data Space
2.2.1 25, section 2.3.4.1 34)	structure 24
\0x06DataSpaces\TransformInfo storage 35	initialization vector generation (agile encryption)
\0x06DataSpaces\TransformInfo storage for	48
ECMA-376 documents 26	IRMDSTransformInfo structure 27
\0x06DataSpaces\TransformInfo storage for	ISO write protection method 65
Office binary documents 26	KeyInfo element 72
\EncryptedPackage stream 35	Length-Prefixed Padded Unicode String
\EncryptionInfo stream (agile encryption) 41	(UNICODE-LP-P4) structure 18
\EncryptionInfo stream (extensible encryption)	Length-Prefixed UTF-8 String (UTF-8-LP-P4)
37	structure 19
\EncryptionInfo stream (standard encryption) 36	<u>LicenseID</u> 28
xmlsignatures storage 77	Office binary document RC4 CryptoAPI encryption
binary document digital signatures structure 66	50
binary document password verifier derivation	Office binary document RC4 encryption 56
Method 1 58	password verification - Office binary document
binary document password verifier derivation	RC4 CryptoAPI encryption 55
Method 2 62	password verification - Office binary document
binary document write protection Method 1 64	RC4 encryption 57
binary document write protection Method 2 64	password verification - XOR obfuscation 64
binary document write protection Method 3 64	password verification (standard encryption) 40
binary document XOR array initialization Method	password verifier generation - Office binary
<u>1</u> 59	document RC4 CryptoAPI encryption 55
binary document XOR array initialization Method	password verifier generation - Office binary
<u>2</u> 63	document RC4 encryption 57
binary document XOR data transformation	password verifier generation (standard
Method 1 61	encryption) 40
binary document XOR data transformation	PasswordKeyEncryptor generation (agile
Method 2 64	encryption) 48
<u>CertificateInfo structure - CryptoAPI digital</u>	protected content stream 29
signature 66	RC4 CryptoAPI encrypted summary stream 53
CryptoAPI digital signature CertificateInfo	RC4 CryptoAPI EncryptedStreamDescriptor
structure 66	structure 52
CryptoAPI digital signature generation 69	RC4 CryptoAPI encryption header 50
CryptoAPI digital signature structure 69	RC4 CryptoAPI encryption key generation 52
data encryption (agile encryption) 50	RC4 encryption header 56
data spaces structure 17	SignatureValue element 72
DataIntegrity generation (agile encryption) 49	SignedInfo element 72
DataSpaceDefinition structure 22	TimeEncoding structure 66
DataSpaceMap structure 20	TransformInfoHeader structure 23
DataSpaceMapEntry structure 21	version structure 19
DataSpaceReferenceComponent structure 22	viewer content stream 29
DataSpaceVersionInfo structure 19	XAdES elements 76
document write protection structure 64	Xmldsig digital signature elements 71
ECMA-376 document encryption 34	XOR obfuscation 58
ECMA-376 document encryption key generation	Digital signature elements - Xmldsig 71
(standard encryption) 39	Digital signatures
ECMA-376 document write protection 64	overview 14
encryption key derivation 57	Document write protection
encryption key generation (agile encryption) 47	binary document write protection Method 1 64
encryption structure 30	binary document write protection Method 2 64
EncryptionHeader structure 31	binary document write protection Method 2 64
EncryptionHeaderFlags structure 30	ECMA-376 64
EncryptionTransformInfo structure 24	ISO write protection method 65
EncryptionVerifier structure 33	security
end-user license stream 28	implementer considerations 98
EndUserLicenseHeader structure 28	<u>Document write protection structure</u> 64

DRMEncryptedDataSpace Stream example 81	password verification - Office binary document
_	RC4 CryptoAPI 55
E	password verification – XOR obfuscation 64
	password verification (standard encryption) 40
ECMA-376 document encryption	password verifier generation - Office binary
security	document RC4 57
<u>implementer considerations</u> 96	password verifier generation - Office binary
ECMA-376 document encryption – encryption 34	document RC4 CryptoAPI 55
ECMA-376 document encryption key generation	password verifier generation (standard
(standard encryption) - encryption 39	encryption) 40
ECMA-376 document encryption overview 13	PasswordKeyEncryptor generation (agile
ECMA-376 document write protection 64	encryption) 48
Elements	RC4 CryptoAPI encrypted summary stream 53
idOfficeObject object 73	RC4 CryptoAPI EncryptedStreamDescriptor
idPackageObject object 72	structure 52
KeyInfo 72	RC4 CryptoAPI encryption header 50
SignatureValue 72	RC4 CryptoAPI encryption key generation 52
SignedInfo 72	RC4 encryption header 56
XAdES 76	XOR obfuscation 58
Xmldsig digital signature 71	XOR obfuscation overview 13
Encryption	Encryption header example 91
\0x06DataSpaces\DataSpaceInfo storage 35	Encryption key derivation – encryption 57
\0x06DataSpaces\DataSpaceMap stream 34	Encryption key generation (agile encryption) –
\0x06DataSpaces\TransformInfo storage 35	encryption 47
\EncryptedPackage stream 35	Encryption structure 30
\EncryptionInfo stream (agile encryption) 41	EncryptionHeader structure – encryption 31
\EncryptionInfo stream (extensible encryption)	EncryptionHeader Structure example 86
37	EncryptionHeaderFlags structure – encryption 30
\EncryptionInfo stream (standard encryption) 36	
	EncryptionTransformInfo structure – data spaces 24
40-bit RC4 encryption overview 13 applicability 16	EncryptionVerifier structure – encryption 33
	EncryptionVerifier Structure example 87
binary document password verifier derivation	End-user license stream – IRMDS 28
Method 1 58	EndUserLicenseHeader structure – IRMDS 28
binary document password verifier derivation	EndUserLicenseHeader structure example 84
Method 2 62	EUL-ETRHA1143ZLUDD412YTI3M5CTZ Stream
binary document XOR array initialization Method	example 83
<u>1</u> 59	Examples 78
binary document XOR array initialization Method	\EncryptionInfo Stream 88
<u>2</u> 63	\EncryptionInfo Stream (Third-Party Extensible
binary document XOR data transformation	Encryption) 90
Method 1 61	<u>0x06Primary Stream</u> 82
binary document XOR data transformation	certificate chain 85
Method 2 64	<u>DataSpaceMap Stream</u> 79
CryptoAPI RC4 encryption overview 13	<u>DataSpaceMapEntry structure</u> 80
data encryption (agile encryption) 50	DRMEncryptedDataSpace Stream 81
<u>DataIntegrity generation (agile encryption)</u> 49	encryption header 91
ECMA-376 document 34	EncryptionHeader Structure 86
ECMA-376 document encryption key generation	EncryptionVerifier Structure 87
(standard encryption) 39	EndUserLicenseHeader structure 84
ECMA-376 document encryption overview 13	EUL-ETRHA1143ZLUDD412YTI3M5CTZ Stream 83
encryption key derivation 57	PasswordKeyEncryptor (Agile Encryption) 91
encryption key generation (agile encryption) 47	Version Stream 78
EncryptionHeader structure 31	Examples overview 78
EncryptionHeaderFlags structure 30	ExtensibilityHeader structure - IRMDS 27
EncryptionVerifier structure 33	
initialization vector generation (agile encryption)	F
48	-
Office binary document RC4 56	Fields - security index 98
Office binary document RC4 CryptoAPI 50	Fields - vendor-extensible 16
overview 12	File – data spaces 17
password verification - Office binary document	
RC4 57	
The state of the s	

G	N
Glossary 7	Normative references 8
I	0
idOfficeObject object element 73	Office binary document RC4 CryptoAPI encryption
idPackageObject object element 72	security
Implementer - security considerations	implementer considerations 96
binary document digital signatures 98	Office binary document RC4 CryptoAPI encryption -
data spaces 96	encryption 50
document write protection 98	Office binary document RC4 encryption
ECMA-376 document encryption 96	security
<u>Information Rights Management</u> 96	implementer considerations 97
Office binary document RC4 CryptoAPI encryption	Office binary document RC4 encryption – encryption
96	56
Office binary document RC4 encryption 97	OLE compound file path encoding
XOR obfuscation 97	overview 14
Index of security fields 98	Overview
Information Rights Management	40-bit RC4 encryption 13
security	array 15
implementer considerations 96	byte ordering 14
Information Rights Management Data Space	CryptoAPI RC4 encryption 13
applicability 16	data spaces - applicability 15
overview 11	data spaces - overview (synopsis) 10
Information Rights Management Data Space	digital signatures 14
structure 24	ECMA-376 document encryption 13
Informative references 10	encryption 12
<u>Initialization vector generation (agile encryption) –</u>	encryption - applicability 16
encryption 48	Information Rights Management Data Space 11
Introduction 7	OLE compound file path encoding 14
IRMDS	pseudocode standard objects 14
\0x06DataSpaces\DataSpaceInfo storage 25	storage 15
\0x06DataSpaces\DataSpaceMap stream 25	stream 15
\0x06DataSpaces\TransformInfo storage for	string 15
ECMA-376 documents 26	string encoding 14
\0x06DataSpaces\TransformInfo storage for	write protection 14
Office binary documents 26 end-user license stream 28	XOR obfuscation 13
EndUserLicenseHeader structure 28	P
ExtensibilityHeader structure 27	•
IRMDSTransformInfo structure 27	Password verification – Office binary document RC4
<u>LicenseID</u> 28	CryptoAPI encryption 55
protected content stream 29	Password verification – Office binary document RC4
viewer content stream 29	encryption 57
IRMDSTransformInfo structure – IRMDS 27	Password verification – XOR obfuscation 64
ISO write protection method 65	Password verification (standard encryption) –
	encryption 40
K	Password verifier generation - Office binary
	document RC4 CryptoAPI encryption 55
KeyInfo element 72	Password verifier generation – Office binary
	document RC4 encryption 57
L	Password verifier generation (standard encryption)
Longth Dunfived Dadded Uniceds Chilins (UNICODE	- encryption 40
Length-Prefixed Padded Unicode String (UNICODE-	PasswordKeyEncryptor (Agile Encryption) example
<u>LP-P4) structure – data spaces</u> 18 <u>Length-Prefixed UTF-8 String (UTF-8-LP-P4)</u>	91 PaccwordKovEncryptor generation (agile
structure – data spaces 19	PasswordKeyEncryptor generation (agile encryption) – encryption 48
LicenseID – IRMDS 28	Product behavior 99
Localization 16	Protected content stream – IRMDS 29
	Pseudocode standard objects
	•

array overview 15 overview 14 storage overview 15 stream overview 15 string overview 15	binary document digital signatures 66 data spaces 17 document write protection 64 encryption 30 Information Rights Management Data Space 2:
R	Т
RC4 CryptoAPI encrypted summary stream – encryption 53 RC4 CryptoAPI EncryptedStreamDescriptor structure – encryption 52	<u>TimeEncoding structure</u> 66 <u>Tracking changes</u> 107 <u>TransformInfoHeader structure – data spaces</u> 23
RC4 CryptoAPI encryption header – encryption 50 RC4 CryptoAPI encryption key generation –	U
encryption 52 RC4 encryption header – encryption 56 References 8	<u>UNICODE-LP-P4 structure – data spaces</u> 18 <u>UTF-8-LP-P4 structure – data spaces</u> 19
informative 10 normative 8	V
Relationship to protocols and other structures 15 S	<u>Vendor-extensible fields</u> 16 <u>Version Stream example</u> 78 <u>Version structure – data spaces</u> 19 <u>Versioning</u> 16
Security field index 98	<u>Viewer content stream – IRMDS</u> 29
implementer considerations binary document digital signatures 98 data spaces 96 document write protection 98 ECMA-376 document encryption 96 Information Rights Management 96 Office binary document RC4 CryptoAPI encryption 96	W Write protection overview 14 X XAdES elements 76
Office binary document RC4 encryption 97 XOR obfuscation 97 SignatureValue element 72 SignedInfo element 72	Xmldsig digital signature elements 71 XOR obfuscation security implementer considerations 97
Storage - xmlsignatures 77 Storage overview 15 Stream overview 15	XOR obfuscation – encryption 58 XOR obfuscation overview 13
String encoding overview 14 String overview 15 Structure overview	
40-bit RC4 encryption 13 array 15 byte ordering 14 CryptoAPI RC4 encryption 13	
data spaces 10 digital signatures 14 ECMA-376 document encryption 13 encryption 12 Information Rights Management Data Space 11	
OLE compound file path encoding 14 pseudocode standard objects 14 storage 15	
stream 15 string 15 string encoding 14 write protection 14 XOR obfuscation 13	
XOR obfuscation 13 Structures	